z/VM 7.4

OpenExtensions Callable Services Reference



SC24-6296-74

Note:

Before you use this information and the product it supports, read the information in <u>"Notices" on page</u> 563.

This edition applies to version 7, release 4 of IBM[®] z/VM[®] (product number 5741-A09) and to all subsequent releases and modifications until otherwise indicated in new editions.

Last updated: 2024-09-18

[©] Copyright International Business Machines Corporation 1993, 2024.

US Government Users Restricted Rights – Use, duplication or disclosure restricted by GSA ADP Schedule Contract with IBM Corp.

Contents

Figures	ix
Tables	xi
About This Document	xiii
Intended Audience	
Where to Find More Information	
Using the Online HELP Facility	
Links to Other Documents and Websites	
How to provide feedback to IBM	xv
Summary of Changes for z/VM: OpenExtensions Callable Services Reference.	
SC24-6296-74, z/VM 7.4 (September 2024)	xvii
SC24-6296-73, z/VM 7.3 (September 2023)	xvii
SC24-6296-73, z/VM 7.3 (September 2022)	xvii
SC24-6296-01, z/VM 7.2 (July 2021)	
SC24-6296-01, z/VM 7.2 (March 2021)	xvii
SC24-6296-01, z/VM 7.2 (September 2020)	xvii
Chapter 1. Invocation Details for Callable Services	
Establishing the OpenExtensions Environment	
Syntax Conventions for the Callable Services	
Linkage Conventions for the Callable Services	
Programming Language Binding Files	2
Invocation from REXX Procedures	
Parameter Descriptions for Callable Services	
Call Parameter Lists	
Mapping Macros	
Examples	
Callable Service Failures	
Authorization	10
Chapter 2. Callable Service Descriptions	
accept (BPX1ACP) — Accept a Connection Request from a Client Socket	12
access (BPX1ACC) — Determine If a File Can Be Accessed	
alarm (BPX1ALR) — Set an Alarm	
bind (BPX1BND) — Bind a Unique Local Name to a Socket Descriptor	
chaudit (BPX1CHA) — Change Audit Flags for a File by Path Name	
chdir (BPX1CHD) — Change the Working Directory	
chmod (BPX1CHM) — Change the Mode of a File or Directory by Path Name	
chown (BPX1CHO) — Change the Owner or Group of a File or Directory	
close (BPX1CLO) — Close a File or Socket	
closedir (BPX1CLD) — Close a Directory	
cmsprocclp (BPX1MPC) — Clean Up Kernel Resources	
cmssigsetup (BPX1MSS) — Set Up CMS Signals	
cmsunsigsetup (BPX1MSD) — Detach the Signal Setup	
cond_cancel (BPX1CCA) — Cancel Interest in Events	46
cond_post (BPX1CPO) — Post a Thread for an Event	

cond_setup (BPX1CSE) – Set Up to Receive Event Notifications		
cond, wait (BPX1CWA) — Suspend a Thread for an Event. 55 connect (BPX1CON) — Establish a Connection Between Two Sockets. 57 create_uhread_environment (BPX1CT) — Create a CMS External Link. 60 create_uhread_environment (BPX1CT) — Create POSIX Thread Environment. 65 DLL_dictel (BPX1DEL) — Load a Program into Storage. 67 exc (BPX1EXD) — End a Process and Bypass the Cleanup. 72 exit (BPX1EXD) — Change Audit Flags for a File by Descriptor. 81 fchown (BPX1FCA) — Change the Mode of a File or Directory by Descriptor. 84 fchown (BPX1FCA) — Control Open File Descriptors. 88 fork (BPX1FCA) — Control Open File Descriptors. 86 fork (BPX1FCA) — Control Open File Descriptors. 102 fstatvis (BPX1FCA) — Control open File Descriptors. 102 fstatvis (BPX1FCA) — Control open File Descriptor. 102 fstatvis (BPX1FCA) — Contracte a File. 103 gettative (BPX1GCU) — Get the Status Information about File System by Descriptor. 102 fstatvis (BPX1FCA) — Contracte a File. 103		
connect (BPX1CON) – Establish a Connection Between Two Sockets. 57 create_thread_environment (BPX1CTE) – Create POSIX Thread Environment. 60 create_thread_environment (BPX1CTE) – Create POSIX Thread Environment. 65 DLL_odelte (BPX1DEL) – Delete a Program from Storage. 67 exit (BPX1EX) – End a Program. 72 exit (BPX1EX) – Change the Mode of a File or Directory by Descriptor. 84 fchown (BPX1FCA) – Change the Mode of a File or Directory by Descriptor. 84 fchown (BPX1FCA) – Cohange the Mode of a File or Directory by Descriptor. 84 fchown (BPX1FCA) – Cohange the Mode of a File or Directory by Descriptor. 86 fork (BPX1FFC) – Control Open File Descriptors. 86 fork (BPX1FFX) – Create a New Process. 96 fpatconf (BPX1FFC) – Determine Configurable Path Name Variables Using a Descriptor. 102 fstat (BPX1FFX) – Get Status Information about File by Descriptor. 102 fstat(BPX1GEV) – Get Status Information about File by Descriptor. 104 fync (BPX1GEQ) – Other met and Sroup DI 113 getcid (BPX1GCU) – Othan the Calling Program's Identifier. 110 getcid (BPX1GEV) – Get the Fflective Group DI 114 getcodi (BPX1GEQ) – Get the Efflective User ID 114		
create_external_link (BPX1ELN) — Create a CMS External Link		
create_Thread_environment (BPX1CTE) — Create POSIX Thread Environment		
DLL_delete (BPX1DEL) – Delete a Program from Storage	Create_external_link (BPX1ELN) — Create a CMS External Link	
DLL Load (BPX1LOD) – Load a Program into Storage	create_thread_environment (BPX1CTE) — Create POSIX Thread Environment	65
exec (BPX1EXC) — Run a Program		
exit (BPX1EXI) - End a Process and Bypass the Cleanup		
fchaudit (BPX1FCA) – Change the Mode of a File or Directory by Descriptor. 84 fchown (BPX1FCO) – Change the Owner and Group of a File or Directory by Descriptor. 86 fork (BPX1FCT) – Control Open File Descriptors. 88 fork (BPX1FRK) – Create a New Process. 96 fpathconf (BPX1FTC) – Determine Configurable Path Name Variables Using a Descriptor. 102 fstards (BPX1FTX) – Get Status Information about a File by Descriptor. 104 fstyre (BPX1FTY) – Get Status Information about a File by Descriptor. 104 fsturos (BPX1FTY) – Get Status Information about a File by Descriptor. 104 fsturos (BPX1GEO) – Obtain the Calling Program's Identifier. 110 getclientid (BPX1GEO) – Get the Effective Group ID. 114 getegid (BPX1GEO) – Get the Effective Group ID. 115 getgid (BPX1GEO) – Get the Effective User ID. 115 getgid (BPX1GEO) – Get the Effective User ID. 117 getgram (BPX1GEO) – Get a List of Supplementary Group IDs. 121 getgroupsbyname (BPX1GEO) – Get a List of Supplementary Group IDs. 122 getpid (BPX1GEO) – Get the VSer Cogin Name. 128 getpid (BPX1GEO) – Get the Process ID. 129 getpid (BPX1GEO) – Get the Parent Process ID. 130 getpid (BPX1GE		
fchmd (BPX1FCM) – Change the Mode of a File or Directory by Descriptor. 84 fchown (BPX1FCD) – Control Open File Descriptors. 88 fork (BPX1FRTK) – Cerate a New Process. 96 fpathconf (BPX1FFC) – Get Status Information about a File by Descriptor. 102 fstatyfs (BPX1FTV) – Get Status Information about a File by Descriptor. 104 fsync (BPX1FTV) – Get Status Information about a File System by Descriptor. 104 fsync (BPX1FTV) – Get Status Information about File System by Descriptor. 104 fsync (BPX1FTV) – Get Status Information about File System by Descriptor. 104 fsync (BPX1FTP) – Turncate a File. 108 getclientid (BPX1GCU) – Obtain the Calling Program's Identifier. 110 getewid (BPX1GCU) – Get the Effective Group ID. 114 geteigid (BPX1GCU) – Get the Effective User ID. 115 getgid (BPX1GCU) – Get the Effective User ID. 116 getgroups (BPX1GGR) – Access the Group Database by ID. 117 getgroups (BPX1GGR) – Access the Group Database by Name. 123 getforoup (BPX1GCR) – Get the Process Group ID. 124 getgroups (BPX1GGR) – Get the Process Group ID. 128 getforgid (BPX1GCL) – Get the Process ID. 130 getprofid (BPX1GCR) – Get the Process ID.		
fchown (BPX1FCD) - Change the Owner and Group of a File or Directory by Descriptor. 86 fork (BPX1FRK) - Create a New Process. 96 fpathconf (BPX1FPC) - Determine Configurable Path Name Variables Using a Descriptor. 102 fstat (BPX1FTV) - Get Status Information about File System by Descriptor. 104 fsync (BPX1FTV) - Write Changes to Direct-Access Storage. 106 ftruncate (BPX1GCL) - Obtain the Calling Program's Identifier. 110 getcid (BPX1GEQ) - Get the Effective Group ID. 111 getegid (BPX1GEQ) - Get the Effective Group ID. 111 getgid (BPX1GEQ) - Get the Effective Group ID. 111 getgid (BPX1GEQ) - Get the Real Group Database by Name. 111 getgroupsbyname (BPX1GQG) - Get a List of Supplementary Group IDs. 121 getporupsbyname (BPX1GUG) - Get a List of Supplementary Group IDs. 121 getporupsbyname (BPX1GUG) - Get a List of Supplementary Group IDs. 121 getporupsbyname (BPX1GUG) - Get a List of Supplementary Group IDs. 122 getporupsbyname (BPX1GUG) - Get a List of Supplementary Group IDs. 122 getporupsbyname (BPX1GUG) - Get the Process Group ID. 129 getpid (BPX1GEP) - Get the Parent Process ID. 130 getpid (BPX1GPU) - Get the Parent Process ID. 131		
fork (BPX1FRK) - Control Öpen File Descriptors. 88 fork (BPX1FRK) - Create a New Process. 96 fpathcori (BPX1FPC) - Determine Configurable Path Name Variables Using a Descriptor. 102 fstatv5 (BPX1FRY) - Get Status Information about File System by Descriptor. 104 fsync (BPX1FR) - Truncate a File. 106 getclientid (BPX1GCU) - Obtain the Calling Program's Identifier. 110 getcw (BPX1GCW) - Get the Path Name of the Working Directory. 112 geteigid (BPX1GCU) - Get the Effective Group 1D. 114 geterigid (BPX1GGU) - Get the Effective User ID. 116 getgrigid (BPX1GGG) - Get the Effective User ID. 117 getgroups (BPX1GGR) - Access the Group Database by ID. 117 getgroups (BPX1GGR) - Access the Group Database by ID. 117 getgroups (BPX1GGR) - Get a List of Supplementary Group IDs by User Name. 121 getforgupsyname (BPX1GUG) - Get the Process ID. 122 getprops (BPX1GGR) - Get the Process ID. 123 getprops (BPX1GFQ) - Access the User Database by User Name. 122 getprof (BPX1GFQ) - Get the Process ID. 129 getprid (BPX1GFQ) - Get the Process ID. 130 getprid (BPX1GFQ) - Get the Process ID. 131 g		
fork (BPX1FRK) – Create a New Process. 96 fpathconf (BPX1FPC) – Determine Configurable Path Name Variables Using a Descriptor. 99 fstat (BPX1FTV) – Get Status Information about File by Descriptor. 102 fstync (BPX1FTV) – Get Status Information about File System by Descriptor. 104 fsync (BPX1FTV) – Get Status Information about File System by Descriptor. 104 fsync (BPX1GCU) – Orbit the Calling Program's Identifier. 110 getcid (BPX1GEQ) – Get the Effective Group ID. 111 getgid (BPX1GEQ) – Get the Effective Group ID. 111 getgrid (BPX1GEQ) – Get the Real Group Database by ID. 117 getgroups (BPX1GGR) – Access the Group Database by Name. 119 getgroups (BPX1GGR) – Get a List of Supplementary Group IDs. 121 getgroups (BPX1GGR) – Get the Vert Login Name. 122 getpogr (BPX1GGP) – Get the Process Group ID. 124 getpogr (BPX1GFR) – Get the Process ID. 130 getpogr (BPX1GFP) – Get the Process ID. 131 getpogr (BPX1GFP) – Get the Process ID. 133 getptogr (BP		
fpathconf (BPX1FPC) – Determine Configurable Path Name Variables Using a Descriptor. 99 fstat (BPX1FTV) – Get Status Information about File System by Descriptor. 102 fstatvis (BPX1FTV) – Get Status Information about File System by Descriptor. 104 fsync (BPX1FTV) – Write Changes to Direct-Access Storage. 106 ftruncate (BPX1GCU) – Obtain the Calling Program's Identifier. 110 getcilentid (BPX1GCU) – Oet the Path Name of the Working Directory. 112 geteigid (BPX1GEU) – Get the Effective Group ID. 114 getergid (BPX1GCU) – Get the Effective User ID. 115 getgrig (BPX1GGU) – Access the Group Database by ID. 117 getgroups (BPX1GGR) – Access the Group Database by Name. 119 getgroups (BPX1GGL) – Get a List of Supplementary Group IDs. 121 getgroups (BPX1GGL) – Get the User Login Name. 128 gethostid/gethostname (BPX1HST) – Get ID or Name Information about a Socket Host. 126 getingin (BPX1GPL) – Get the Process ID. 130 getprig (BPX1GPL) – Get the Process ID. 131 getpoyld (BPX1GPU) – Access the User Database by User Name. 132 getpoyld (BPX1GPU) – Access the User Database by User Name. 132 getpoyld (BPX1GPU) – Access the User Database by User ID. 134		
fstat (BPX1FST) Get Status Information about a File by Descriptor.102fstat/s (BPX1FTV) Get Status Information about File System by Descriptor.104fsync (BPX1FSY) Write Changes to Direct-Access Storage.106ftruncate (BPX1FR) Truncate a File.108getcuientid (BPX1GCL) Obtain the Calling Program's Identifier.110getewd (BPX1GCD) Get the Effective Group ID.114geteid (BPX1GEG) Get the Effective User ID.115getgid (BPX1GGD) Get the Real Group ID.116getgrig/d (BPX1GGD) Access the Group Database by In117getgroups (BPX1GRO) Access the Group Database by Name.112getgroups (BPX1GCR) Get a List of Supplementary Group IDs.121getporups (BPX1GCG) Get the User Login Name.128getporup (BPX1GCG) Get the Process ID.129getpid (BPX1GPC) Get the Process ID.130getpid (BPX1GPC) Get the Process ID.131getpownam (BPX1GN) Access the User Database by User Name.132getpid (BPX1GPC) Get the Process ID.133getpid (BPX1GPL) Access the User Database by User Name.132getpid (BPX1GPL) Get the Process ID.134getsockname/getpeername (BPX1GNM) Access the User Database by User Name.132getpwid (BPX1GPL) Get the Process ID.134getsockname/getpeername (BPX1GNM) Get Set Socket Options.138getpwid (BPX1GPL) Get the Real User ID.134getsockname/getpeername (BPX1GNM) Get Set Socket Options.138getword (BPX1GNL) Set a Socket to Another Program.		
fstatvfs (BPX1FTV) - Get Status Information about File System by Descriptor.104fsync (BPX1FSY) - Write Changes to Direct-Access Storage.106ftruncate (BPX1FSY) - Truncate a File.108getclientid (BPX1GCL) - Obtain the Calling Program's Identifier.110getegid (BPX1GEQ) - Get the Fath Name of the Working Directory.112getegid (BPX1GEU) - Get the Effective Group ID.114getegid (BPX1GED) - Get the Effective User ID.115getgid (BPX1GGN) - Access the Group Database by ID.117getgrgid (BPX1GGN) - Access the Group Database by Name.119getgroups (BPX1GGR) - Get a List of Supplementary Group IDs.121getforgid (BPX1GGR) - Get a List of Supplementary Group IDs by User Name.123gethostid/gethostname (BPX1HST) - Get ID or Name Information about a Socket Host.126getogin (BPX1GCI) - Get the Process Group ID.129getprig (BPX1GPD) - Get the Process ID.130getprid (BPX1GPD) - Get the Process ID.134getsockopt/setsockopt (BPX1GFV) - Get or Set Socket Options.138getsockopt/setsockopt (BPX1OFV) - Get or Set Socket Options.138getsotkil (BPX1GPU) - Get the Real User ID.144givesocket (BPX1GFV) - Get a Socket to Another Program.142kill (BPX1LFV) - Get a Signal to a Process.146likt (BPX1LFV) - Get a Signal to a Process.		
fsync (BPX1FSt) – Write Changes to Direct-Access Storage.106ftruncate (BPX1FTR) – Truncate a File.108getclientid (BPX1GCU) – Obtain the Calling Program's Identifier.110getcwid (BPX1GCU) – Get the Path Name of the Working Directory.112getegid (BPX1GEU) – Get the Effective Group ID.114getegid (BPX1GEU) – Get the Effective User ID.115getgid (BPX1GGN) – Access the Group Database by ID.116getgroups (BPX1GGR) – Access the Group Database by Name.119getgroups (BPX1GGR) – Access the Group Database by Name.121getgroups (BPX1GGR) – Get a List of Supplementary Group IDs by User Name.123getproups (BPX1GGG) – Get a List of Supplementary Group IDs by User Name.124getprogin (BPX1GGC) – Get the User Login Name.128getpgin (BPX1GPC) – Get the Process Group ID.129getprogin (BPX1GPC) – Get the Process ID.130getpid (BPX1GPD) – Get the Process ID.131getpwanm (BPX1GPN) – Access the User Database by User Name.132getpwid (BPX1GPD) – Get the Process ID.134getsockname/getpeername (BPX1GM) – Get or Set Socket Options.134getsockname/getpeername (BPX1GM) – Get or Set Socket Options.134getsockopt/setsockopt (BPX1GP) – Get or Set Socket Options.144istatt (BPX1LNL) – Send a Signal to a Process.146lik (BPX1LNL) – Send a Signal to a Process.146 </td <td></td> <td></td>		
ftruncate (BPX1FR) – Truncate a File. 108 getclientid (BPX1GCU) – Octhain the Calling Program's Identifier. 110 getexid (BPX1GEU) – Get the Effective Group ID. 114 getegid (BPX1GEU) – Get the Effective User ID. 115 getgid (BPX1GGN) – Access the Group DL. 116 getgroup (BPX1GGN) – Access the Group Database by ID. 117 getgroups (BPX1GGN) – Access the Group Database by Name. 119 getgroups (BPX1GGN) – Get a List of Supplementary Group IDs. 121 getgroups (BPX1GGC) – Get a List of Supplementary Group IDs by User Name. 123 gethostid/gethostname (BPX1GU) – Get the User Login Name 126 getpgin (BPX1GFC) – Get the Process Group ID. 129 getpid (BPX1GPC) – Get the Process ID. 130 getpymid (BPX1GPN) – Access the User Database by User Name. 132 getsockname/getpeername (BPX1GN) – Get the Name of a Socket or Peer. 136 getsockopt/setsockopt (BPX1GPN) – Get the Real User ID. 134 getsockopt/setsockopt (BPX1GN) – Get the Name of Socket or Peer. 136 getsockopt/setsockopt (BPX1GN) – Get the Process. 141 givesocket (BPX1GPU) – Get set Socket to Another Program. 142 getsockopt/setsockopt (BPX1GPU) – Get os Set Socket Options.		
getclientid (BPX1GCL) — Obtain the Calling Program's Identifier		
getexed (BPX1GCW) – Get the Path Name of the Working Directory.112getegid (BPX1GEG) – Get the Effective Group ID.114getegid (BPX1GEU) – Get the Effective User ID.115getgid (BPX1GGI) – Access the Group Database by ID.117getgramm (BPX1GGN) – Access the Group Database by Name.119getgroups (BPX1GGR) – Get a List of Supplementary Group IDs.121getgroups (BPX1GGR) – Get a List of Supplementary Group IDs by User Name.123gethostid/gethostname (BPX1GUG) – Get a List of Supplementary Group IDs by User Name.126getpgin (BPX1GFG) – Get the User Login Name.128getpgin (BPX1GFG) – Get the Process ID.129getpid (BPX1GPG) – Get the Process ID.130getpsid (BPX1GPU) – Access the User Database by User Name.131getpwid (BPX1GPU) – Access the User Database by User Name.132getpwid (BPX1GPU) – Get the Parent Process ID.131getpsid (BPX1GPU) – Get the Parent Process ID.134getsockname/getpeername (BPX1GNM) – Get or Set Socket Options.138getsockopt/setsockopt (BPX1OPT) – Get or Set Socket Options.138getsocklopt/setsockopt (BPX1OPT) – Get or Set Socket Options.144listn (BPX1KIL) – Get a Link to a File.144listn (BPX1LSN) – Create a Link to a Process.144listn (BPX1LSN) – Change the File Offset.154listn (BPX1LSN) – Create a Link to a File.154listn (BPX1LSN) – Create a Link to a File.154mkdir (BPX1MKD) – Make a FIFO or Character Special File.163mount (BPX1MKD) – Make a FIFO or Character Special Fi		
getegid (BPX1GEG) – Get the Effective Group ID	getculering (DFX1GCW) — Get the Path Name of the Working Directory	112
geteuid (BPX1GEU) - Get the Effective User ID.115getgid (BPX1GGI) - Get the Real Group ID.116getgram (BPX1GGN) - Access the Group Database by Name.117getgram (BPX1GGN) - Access the Group Database by Name.119getgroups (BPX1GGR) - Get a List of Supplementary Group IDs.121getgroups byname (BPX1GUG) - Get a List of Supplementary Group IDs by User Name.123gethostid/gethostname (BPX1HST) - Get ID or Name Information about a Socket Host.126getogin (BPX1GCG) - Get the User Login Name.128getpgrp (BPX1GPG) - Get the Process Group ID.129getpid (BPX1GPD) - Get the Process ID.130getpyid (BPX1GPU) - Get the Parent Process ID.131getpwid (BPX1GPU) - Access the User Database by User Name.132getpwid (BPX1GPU) - Access the User Database by User Name.133getsockopt/setsockopt (BPX1OPT) - Get to Ret ne Name of a Socket or Peer.136getuid (BPX1GUI) - Get the Real User ID.134givesocket (BPX1GV) - Give a Socket to Another Program.142isatty (BPX1LN) - Determine If a File Descriptor Represents a Terminal.145kill (BPX1LN) - Create a Link to a File.144listen (BPX1LN) - Change the File Offset.154list (BPX1MN) - Make a File Or Character Special File.164mknod (BPX1MNT) - Make a File Or Character Special File.163mount (BPX1MNT) - Make a File Or Character Special File.164msget (BPX1QCT) - Perform Message Queue Control Operations.169msget (BPX1QCT) - Perform Message Queue Control Operations.169m		
getgid (BPX1GID) - Get the Real Group ID.116getgrid (BPX1GGI) - Access the Group Database by ID.117getgroups (BPX1GGN) - Access the Group Database by Name.119getgroups (BPX1GGR) - Get a List of Supplementary Group IDs.121getgroups (BPX1GG) - Get a List of Supplementary Group IDs by User Name.123gethostid/gethostname (BPX1HST) - Get ID or Name Information about a Socket Host.126gettogin (BPX1GG) - Get the User Login Name.128getpgr (BPX1GP) - Get the Process Group ID.129getpid (BPX1GPI) - Get the Process ID.130getpynd (BPX1GPI) - Access the User Database by User Name.132getpwid (BPX1GPU) - Access the User Database by User Name.132getpwid (BPX1GPU) - Access the User Database by User Name.132getpwid (BPX1GPU) - Access the User Database by User Name.132getpwid (BPX1GPU) - Get the Real User Database by User ID.134getsockopt/setsockopt (BPX1OPT) - Get or Set Socket Options.138getuid (BPX1GU) - Get the Real User ID.141givesocket (BPX1GU) - Get a Socket to Another Program.142isatty (BPX1ITY) - Determine If a File Descriptor Represents a Terminal.145link (BPX1LNK) - Create a Link to a File.149listat (BPX1LSK) - Change the File Offset.154listat (BPX1LSK) - Change the File Offset.154listat (BPX1LSK) - Make a Directory.160mkdir (BPX1LNK) - Make a FIFO or Character Special File.163mount (BPX1QCT) - Perform Message Queue Control Operations.169msget (BPX1QCT) - Perform Messag		
getgrgid (BPX1GGI) - Access the Group Database by ID.117getgrnam (BPX1GGN) - Access the Group Database by Name.119getgroups (BPX1GRR) - Get a List of Supplementary Group IDs.121getgroups byname (BPX1GUG) - Get a List of Supplementary Group IDs by User Name.123gethostid/gethostname (BPX1HST) - Get ID or Name Information about a Socket Host.126getgroups (BPX1GPG) - Get the User Login Name.128getprgr (BPX1GPG) - Get the Process Group ID.129getpid (BPX1GPI) - Get the Process ID.130getpyid (BPX1GPU) - Access the User Database by User Name.132getpwnam (BPX1GPU) - Access the User Database by User Name.132getpwid (BPX1GPU) - Access the User Database by User Name.132getsockname/getpeername (BPX1GNM) - Get the Name of a Socket or Peer.136getsockname/getpeername (BPX1GNM) - Get the Name of a Socket or Peer.136givesocket (BPX1GIU) - Give a Socket to Another Program.141givesocket (BPX1GIV) - Give a Socket to Another Program.142listen (BPX1GIV) - Get a Link to a File.144listen (BPX1LNK) - Create a Link to a File.144listen (BPX1LNK) - Create a Link to a File.154listen (BPX1MKD) - Make a Directory.160mknod (BPX1MKN) - Make a File Or Character Special File.163mount (BPX1MKN) - Make a File Or Character Special File.163mount (BPX1MKN) - Make a File Or Character Special File.163mount (BPX1MKN) - Make a File Or Character Special File.164msget (BPX1QCT) - Perform Message Queue.175m	0	
getgrnam (BPX1GGN) — Access the Group Database by Name.119getgroups (BPX1GGR) — Get a List of Supplementary Group IDs.121getgroups (BPX1GGR) — Get a List of Supplementary Group IDs by User Name.123gethostid/gethostname (BPX1HST) — Get ID or Name Information about a Socket Host.126getlogin (BPX1GGG) — Get the User Login Name.128getpgip (BPX1GPG) — Get the Process Group ID.129getpid (BPX1GPG) — Get the Process ID.130getpyid (BPX1GPN) — Get the Parent Process ID.131getpwid (BPX1GPN) — Access the User Database by User Name.132getpwid (BPX1GPN) — Access the User Database by User ID.134getsockname/getpeername (BPX1GNN) — Get the Name of a Socket or Peer.136getsockname/getpeername (BPX1OPT) — Get or Set Socket Options.138getuid (BPX1GU) — Give a Socket to Another Program.142givesocket (BPX1IN) — Determine If a File Descriptor Represents a Terminal.145kill (BPX1LNK) — Create a Link to a File.149listen (BPX1LSK) — Create a Link to a File.140lister (BPX1LSK) — Create a Link to a File.141lister (BPX1LSK) — Create a Link to a File.142lister (BPX1LSK) — Create a Link to a File.143getor (BPX1GKD) — Get the Real User ID.141getor (BPX1LSK) — Create a Link to a File.145lister (BPX1LKL) — Send a Signal to a Process.144lister (BPX1LKL) — Send a Signal to a Process.145lister (BPX1LKD) — Create a Link to a File.146link (BPX1LKL) — Send a Signal to a Process.145<		
getgroups (BPX1GGR) — Get a List of Supplementary Group IDs.121getgroupsbyname (BPX1GUG) — Get a List of Supplementary Group IDs by User Name.123gethostid/gethostname (BPX1HST) — Get ID or Name Information about a Socket Host.126getlogin (BPX1GCG) — Get the User Login Name.129getpid (BPX1GPG) — Get the Process Group ID.129getpid (BPX1GPI) — Get the Process ID.130getpynu (BPX1GPU) — Access the User Database by User Name.132getpwnam (BPX1GPU) — Access the User Database by User Name.132getpwid (BPX1GPU) — Access the User Database by User ID.134getsockname/getpeername (BPX1GNM) — Get the Name of a Socket or Peer.136getsockopt/setsockopt (BPX1OPT) — Get or Set Socket Options.138getuid (BPX1GU) — Get the Real User ID.141givesocket (BPX1GU) — Give a Socket to Another Program.142isatty (BPX1ITY) — Determine If a File Descriptor Represents a Terminal.145kill (BPX1LNK) — Create a Link to a File.149listen (BPX1LSK) — Change the File Offset.154listat (BPX1LSK) — Change the File Offset.154listat (BPX1LSK) — Change the File Offset.154sect (BPX1MKD) — Make a File Orstarcter Special File.160mknot (BPX1MKD) — Make a File Orstarcter Special File.163mount (BPX1MKD) — Make a File Orstarcter Special File.163mount (BPX1MKD) — Nake a File System Available.166msgct (BPX1MKD) — Neate a File System Available.166msgct (BPX1MKD) — Open a File.172msgrod (BPX1MKD) — Dereform Amessage Queue		
getgroupsbyname (BPX1GUG) - Get a List of Supplementary Group IDs by User Name		
gethostid/gethostname (BPX1HST) — Get ID or Name Information about a Socket Host.126getogin (BPX1GEG) — Get the User Login Name.128getpgrp (BPX1GPG) — Get the Process ID.129getpid (BPX1GPI) — Get the Process ID.130getpyid (BPX1GPD) — Get the Parent Process ID.131getpwid (BPX1GPU) — Access the User Database by User Name.132getpwid (BPX1GPU) — Access the User Database by User ID.134getsockname/getpeername (BPX1GNM) — Get the Name of a Socket or Peer.136getsockopt/setsockopt (BPX1OPT) — Get or Set Socket Options.138getuid (BPX1GUI) — Get the Real User ID.141givesocket (BPX1GIV) — Get a Socket to Another Program.142isatty (BPX1ITY) — Determine If a File Descriptor Represents a Terminal.145kill (BPX1LNK) — Create a Link to a File.149listen (BPX1LSN) — Prepare a Server Socket to Queue Incoming Connection Requests from Clients 152lsek (BPX1LSK) — Change the File Offset.154lstat (BPX1LSK) — Make a Directory.160mkndr (BPX1MKD) — Make a FIFO or Character Special File.163mount (BPX1MKN) — Make a File System Available.166msgctt (BPX1QCT) — Perform Message Queue172msgrsd (BPX1QSN) — Send a Message from a Message Queue.173msgrsd (BPX1QSN) — Send a Message to a Message Queue.175msgrsd (BPX1QSN) — Send a Message to a Message Queue.175msgrsd (BPX1QSN) — Dene a File.181open (BPX1OPN) — Open a File.181open (BPX1OPN) — Open a File.181opendir (BPX1OPN) — Open a F		
getlogin (BPX1GLG) – Get the User Login Name.128getpgrp (BPX1GPG) – Get the Process Group ID.129getpid (BPX1GPI) – Get the Process ID.130getpynd (BPX1GPP) – Get the Parent Process ID.131getpwuid (BPX1GPV) – Access the User Database by User Name.132getpwuid (BPX1GPU) – Access the User Database by User ID.134getsockname/getpeername (BPX1GNM) – Get the Name of a Socket or Peer.136getsockopt/setsockopt (BPX1OPT) – Get or Set Socket Options.138getuid (BPX1GUI) – Give a Socket to Another Program.141givesocket (BPX1GIV) – Determine If a File Descriptor Represents a Terminal.145kill (BPX1IIT) – Determine If a File Descriptor Represents a Terminal.146link (BPX1LNK) – Create a Link to a File.149lister (BPX1LSN) – Prepare a Server Socket to Queue Incoming Connection Requests from Clients 152lseek (BPX1LSN) – Change the File Offset.154lstat (BPX1MKD) – Make a Directory.160mknod (BPX1MKN) – Make a File Or Character Special File.163mount (BPX1MKD) – Make a File System Available.166msget (BPX1QCT) – Perform Message Queue Control Operations.169msget (BPX1QSN) – Send a Message from a Message Queue.172msget (BPX1QN) – Open a File.181open (BPX1QND) – Open a File.181open (BPX1QND) – Open a File.181open (BPX1QND) – Open a Directory.185openvmf7 (BPX1VM5) – Perform OpenExtensions Platform Functions.187openvmf7 (BPX1VM7) – Perform ZVM NFS Client Functions.182 <td></td> <td></td>		
getpgrp (BPX1GPG) – Get the Process Group ID.129getpid (BPX1GPI) – Get the Process ID.130getppid (BPX1GPI) – Get the Parent Process ID.131getpwnam (BPX1GPN) – Access the User Database by User Name.132getpwuid (BPX1GPU) – Access the User Database by User ID.134getsockname/getpeername (BPX1GNM) – Get the Name of a Socket or Peer.136getsockopt/setsockopt (BPX1OPT) – Get or Set Socket Options.138getuid (BPX1GUI) – Get the Real User ID.141givesocket (BPX1GIV) – Give a Socket to Another Program.142isatty (BPX1ITY) – Determine If a File Descriptor Represents a Terminal.145kill (BPX1LSIN) – Create a Link to a File.149listen (BPX1LSN) – Prepare a Server Socket to Queue Incoming Connection Requests from Clients 152lseek (BPX1LSK) – Change the File Offset.154lstat (BPX1MKD) – Make a Directory.160mknod (BPX1MKN) – Make a FiFO or Character Special File.163mount (BPX1MKN) – Make a File Or Symbolic Link by Path Name.157mkdir (BPX1QCT) – Create or Find a Message Queue172msgrcv (BPX1QCT) – Create or Find a Message Queue.172msgrdv (BPX1QNK) – Open a File.181open (BPX1QNK) – Open a File.185open (BPX1QPK) – Open a File.181open (BPX1QPK) – Open a File.185openvmf (BPX1QPK) – Perform OpenExtensions Platform Functions.187openvmf (BPX1QPK) – Perform OpenExtensions Platform Functions.187openvmf (BPX1VM7) – Perform Z/VM NFS Client Functions.182		
getpid (BPX1GPI) - Get the Process ID.130getppid (BPX1GPP) - Get the Parent Process ID.131getpwam (BPX1GPN) - Access the User Database by User Name.132getpwuid (BPX1GPU) - Access the User Database by User ID.134getsockname/getpeername (BPX1GNM) - Get the Name of a Socket or Peer.136getsockopt/setsockopt (BPX1OPT) - Get or Set Socket Options.138getuid (BPX1GU) - Get the Real User ID.141givesocket (BPX1GIV) - Get a Socket to Another Program.142isatty (BPX1ITY) - Determine If a File Descriptor Represents a Terminal.145kill (BPX1KIL) - Send a Signal to a Process.146link (BPX1LNK) - Create a Link to a File.149listen (BPX1LSK) - Change the File Offset.154lstat (BPX1LSK) - Get Status Information about a File or Symbolic Link by Path Name.157mkdir (BPX1MKD) - Make a Directory.160mknod (BPX1MKN) - Make a FIFO or Character Special File.163mount (BPX1MKN) - Make a FIFO or Character Special File.166msget (BPX1QGT) - Create or Find a Message Queue.172msgrov (BPX1QRC) - Receive a Message from a Message Queue.172msgnd (BPX1QSN) - Send a Message to a Message Queue.178open (BPX1OPN) - Open a Directory.185open (BPX1OPN) - Open a Directory.185openvmf7 (BPX1VM5) - Perform Common Spectro Special File185openvmf7 (BPX1VM7) - Perform Spectro Special File185openvmf7 (BPX1VM7) - Perform Spectro Spectro Special File185openvmf7 (BPX1VM7) - Perform Comment Spectro Special File185	getpgrp (BPX1GPG) — Get the Process Group ID	
getppid (BPX1GPP) - Get the Parent Process ID.131getpwid (BPX1GPU) - Access the User Database by User Name.132getpwid (BPX1GPU) - Access the User Database by User ID.134getsockname/getpername (BPX1GNM) - Get the Name of a Socket or Peer.136getsockopt/setsockopt (BPX1OPT) - Get or Set Socket Options.138getuid (BPX1GUI) - Get the Real User ID.141givesocket (BPX1GIV) - Dive a Socket to Another Program.142isatty (BPX1ITY) - Determine If a File Descriptor Represents a Terminal.145kill (BPX1LIN) - Create a Link to a File.149listen (BPX1LSN) - Create a Link to a File.149listen (BPX1LSK) - Change the File Offset.154lstat (BPX1LSK) - Get Status Information about a File or Symbolic Link by Path Name.157mkdir (BPX1MKD) - Make a FIFO or Character Special File.160msget (BPX1QCT) - Perform Message Queue Control Operations.169msgget (BPX1QCT) - Perform Message Queue172msgrov (BPX1QCC) - Receive a Message from a Message Queue.178open (BPX1QCD) - Open a File.181open (BPX1QCD) - Open a File.181openvmf (BPX1VM5) - Perform OpenExtensions Platform Functions.187openvmf7 (BPX1VM7) - Perform Z/VM NFS Client Functions.182		
getpwnam (BPX1GPN) - Access the User Database by User Name.132getpwuid (BPX1GPU) - Access the User Database by User ID.134getsockname/getpeername (BPX1GNM) - Get the Name of a Socket or Peer.136getsockopt/setsockopt (BPX1OPT) - Get or Set Socket Options.138getuid (BPX1GUI) - Get the Real User ID.141givesocket (BPX1GIV) - Determine If a File Descriptor Represents a Terminal.142isatty (BPX1ITY) - Determine If a File Descriptor Represents a Terminal.145kill (BPX1LNK) - Create a Link to a File.149listen (BPX1LSK) - Create a Link to a File.149listen (BPX1LSK) - Get Status Information about a File or Symbolic Link by Path Name.152lseek (BPX1LSK) - Get Status Information about a File or Symbolic Link by Path Name.157mkdir (BPX1MKD) - Make a FIFO or Character Special File.163mount (BPX1MKN) - Make a File System Available.166msgctl (BPX1QCT) - Perform Message Queue Control Operations.169msgrev (BPX1QRC) - Receive a Message from a Message Queue.172msgrev (BPX1QRC) - Deen a File.181open (BPX10PN) - Open a File.181openvmf (BPX10PD) - Open a File.181openvmf7 (BPX10VD) - Perform OpenExtensions Platform Functions.187openvmf7 (BPX10VT) - Perform Z/VM NFS Client Functions.192		
getpwuid (BPX1GPU) - Access the User Database by User ID.134getsockname/getpeername (BPX1GNM) - Get the Name of a Socket or Peer.136getsockopt/setsockopt (BPX1OPT) - Get or Set Socket Options.138getuid (BPX1GUI) - Get the Real User ID.141givesocket (BPX1IIY) - Determine If a File Descriptor Represents a Terminal.142isatty (BPX1IIY) - Determine If a File Descriptor Represents a Terminal.146link (BPX1LNK) - Create a Link to a File.149listen (BPX1LSN) - Prepare a Server Socket to Queue Incoming Connection Requests from Clients 152lseek (BPX1LSK) - Change the File Offset.154lstat (BPX1LST) - Get Status Information about a File or Symbolic Link by Path Name.157mkdir (BPX1MKD) - Make a Directory.160mknod (BPX1MKN) - Make a FIFO or Character Special File.163mount (BPX1MN) - Make a File System Available.166msgget (BPX1QCT) - Perform Message Queue Control Operations.169msgget (BPX1QCR) - Receive a Message from a Message Queue.172msgrov (BPX1QRC) - Receive a Message to a Message Queue.178open (BPX1QN) - Open a File.181opendir (BPX1VM5) - Perform OpenExtensions Platform Functions.187openvmf (BPX1VM5) - Perform Z/VM NFS Client Functions.187		
getsockname/getpeername (BPX1GNM) — Get the Name of a Socket or Peer.136getsockopt/setsockopt (BPX1OPT) — Get or Set Socket Options.138getuid (BPX1GUI) — Get the Real User ID.141givesocket (BPX1GIV) — Give a Socket to Another Program.142isatty (BPX1ITY) — Determine If a File Descriptor Represents a Terminal.145kill (BPX1KIL) — Send a Signal to a Process.146link (BPX1LNK) — Create a Link to a File.149listen (BPX1LSN) — Prepare a Server Socket to Queue Incoming Connection Requests from Clients 152lseek (BPX1LSK) — Change the File Offset.154lstat (BPX1LSK) — Get Status Information about a File or Symbolic Link by Path Name.157mkdir (BPX1MKD) — Make a Directory.160mknod (BPX1MKN) — Make a FIFO or Character Special File.163mount (BPX1QCT) — Perform Message Queue Control Operations.169msgget (BPX1QGT) — Create or Find a Message Queue.172msgrov (BPX1QRC) — Receive a Message from a Message Queue.178open (BPX1OPN) — Open a File.181opendir (BPX1OPD) — Open a File.181openvmf (BPX10PD) — Open a Directory.185openvmf (BPX10PD) — Open a Control Perform Functions.187openvmf (BPX10PD) — Perform DepExtensions Platform Functions.187openvmf7 (BPX1VM7) — Perform ZVM NFS Client Functions.192		
getsockopt/setsockopt (BPX1OPT) - Get or Set Socket Options.138getuid (BPX1GUI) - Get the Real User ID.141givesocket (BPX1GIV) - Give a Socket to Another Program.142isatty (BPX1ITY) - Determine If a File Descriptor Represents a Terminal.145kill (BPX1KIL) - Send a Signal to a Process.146link (BPX1LNK) - Create a Link to a File.149listen (BPX1LSN) - Prepare a Server Socket to Queue Incoming Connection Requests from Clients 152lseek (BPX1LSK) - Change the File Offset.154lstat (BPX1LST) - Get Status Information about a File or Symbolic Link by Path Name.157mkdir (BPX1MKD) - Make a Directory.160mknod (BPX1MKN) - Make a FIFO or Character Special File.163mount (BPX1QCT) - Perform Message Queue Control Operations.169msgget (BPX1QGT) - Create or Find a Message Queue.172msgrov (BPX1QRC) - Receive a Message from a Message Queue.178open (BPX1OPN) - Open a File.181opendir (BPX1OPD) - Open a Directory.185openvmf (BPX1VM5) - Perform OpenExtensions Platform Functions.187openvmf7 (BPX1VM7) - Perform Z/VM NFS Client Functions.192		
getuid (BPX1GUI) - Get the Real User ID.141givesocket (BPX1GIV) - Give a Socket to Another Program.142isatty (BPX1ITY) - Determine If a File Descriptor Represents a Terminal.145kill (BPX1KIL) - Send a Signal to a Process.146link (BPX1LNK) - Create a Link to a File.149listen (BPX1LSN) - Prepare a Server Socket to Queue Incoming Connection Requests from Clients 152lseek (BPX1LSK) - Change the File Offset.154lstat (BPX1LST) - Get Status Information about a File or Symbolic Link by Path Name.157mkdir (BPX1MKD) - Make a Directory.160mknod (BPX1MKN) - Make a FIFO or Character Special File.163mount (BPX1MNT) - Make a File System Available.166msget (BPX1QCT) - Perform Message Queue Control Operations.169msgget (BPX1QRC) - Receive a Message from a Message Queue.172msgrov (BPX1QRC) - Receive a Message to a Message Queue.178open (BPX1OPN) - Open a File.181opendir (BPX1VM5) - Perform OpenExtensions Platform Functions.187openvmf7 (BPX1VM7) - Perform Z/VM NFS Client Functions.192		
isatty (BPX1ITY) — Determine If a File Descriptor Represents a Terminal		
kill (BPX1KIL) - Send a Signal to a Process.146link (BPX1LNK) - Create a Link to a File.149listen (BPX1LSN) - Prepare a Server Socket to Queue Incoming Connection Requests from Clients 152lseek (BPX1LSK) - Change the File Offset.154lstat (BPX1LST) - Get Status Information about a File or Symbolic Link by Path Name.157mkdir (BPX1MKD) - Make a Directory.160mknod (BPX1MKN) - Make a FIFO or Character Special File.163mount (BPX1MNT) - Make a File System Available.166msgctl (BPX1QCT) - Perform Message Queue Control Operations.169msgrcv (BPX1QGT) - Create or Find a Message Queue.172msgrov (BPX1QRC) - Receive a Message from a Message Queue.178open (BPX1OPN) - Open a File.181opendir (BPX1OPD) - Open a Directory.185openvmf (BPX1VM5) - Perform OpenExtensions Platform Functions.187openvmf7 (BPX1VM7) - Perform z/VM NFS Client Functions.192		
link (BPX1LNK) - Create a Link to a File.149listen (BPX1LSN) - Prepare a Server Socket to Queue Incoming Connection Requests from Clients 152lseek (BPX1LSK) - Change the File Offset.154lstat (BPX1LST) - Get Status Information about a File or Symbolic Link by Path Name.157mkdir (BPX1MKD) - Make a Directory.160mknod (BPX1MKN) - Make a FIFO or Character Special File.163mount (BPX1MNT) - Make a File System Available.166msgctl (BPX1QCT) - Perform Message Queue Control Operations.169msgrev (BPX1QGT) - Create or Find a Message Queue.172msgrov (BPX1QRC) - Receive a Message from a Message Queue.178open (BPX1OPN) - Open a File.181openvmf (BPX1VM5) - Perform OpenExtensions Platform Functions.187openvmf7 (BPX1VM7) - Perform Z/VM NFS Client Functions.192	isatty (BPX1ITY) — Determine If a File Descriptor Represents a Terminal	145
listen (BPX1LSN) — Prepare a Server Socket to Queue Incoming Connection Requests from Clients 152 lseek (BPX1LSK) — Change the File Offset	kill (BPX1KIL) — Send a Signal to a Process	
Iseek (BPX1LSK) - Change the File Offset.154Istat (BPX1LST) - Get Status Information about a File or Symbolic Link by Path Name.157mkdir (BPX1MKD) - Make a Directory.160mknod (BPX1MKN) - Make a FIFO or Character Special File.163mount (BPX1MNT) - Make a File System Available.166msgctl (BPX1QCT) - Perform Message Queue Control Operations.169msgget (BPX1QGT) - Create or Find a Message Queue.172msgrcv (BPX1QRC) - Receive a Message from a Message Queue.175msgsnd (BPX1QSN) - Send a Message to a Message Queue.178open (BPX1OPN) - Open a File.181opendir (BPX1OPD) - Open a Directory.185openvmf (BPX1VM5) - Perform OpenExtensions Platform Functions.187openvmf7 (BPX1VM7) - Perform z/VM NFS Client Functions.192		
Istat (BPX1LST) - Get Status Information about a File or Symbolic Link by Path Name.157mkdir (BPX1MKD) - Make a Directory.160mknod (BPX1MKN) - Make a FIFO or Character Special File.163mount (BPX1MNT) - Make a File System Available.166msgctl (BPX1QCT) - Perform Message Queue Control Operations.169msgget (BPX1QGT) - Create or Find a Message Queue.172msgrcv (BPX1QRC) - Receive a Message from a Message Queue.175msgsnd (BPX1QSN) - Send a Message to a Message Queue.178open (BPX1OPN) - Open a File.181opendir (BPX1OPD) - Open a Directory.185openvmf (BPX1VM5) - Perform OpenExtensions Platform Functions.187openvmf7 (BPX1VM7) - Perform z/VM NFS Client Functions.192	listen (BPX1LSN) — Prepare a Server Socket to Queue Incoming Connection Requests from C	lients 152
mkdir (BPX1MKD) – Make a Directory.160mknod (BPX1MKN) – Make a FIFO or Character Special File.163mount (BPX1MNT) – Make a File System Available.166msgctl (BPX1QCT) – Perform Message Queue Control Operations.169msgget (BPX1QGT) – Create or Find a Message Queue.172msgrcv (BPX1QRC) – Receive a Message from a Message Queue.175msgsnd (BPX1QSN) – Send a Message to a Message Queue.178open (BPX1OPN) – Open a File.181opendir (BPX1OPD) – Open a Directory.185openvmf (BPX1VM5) – Perform OpenExtensions Platform Functions.187openvmf7 (BPX1VM7) – Perform z/VM NFS Client Functions.192		
mknod (BPX1MKN) – Make a FIFO or Character Special File.163mount (BPX1MNT) – Make a File System Available.166msgctl (BPX1QCT) – Perform Message Queue Control Operations.169msgget (BPX1QGT) – Create or Find a Message Queue.172msgrcv (BPX1QRC) – Receive a Message from a Message Queue.175msgsnd (BPX1QSN) – Send a Message to a Message Queue.178open (BPX1OPN) – Open a File.181opendir (BPX1OPD) – Open a Directory.185openvmf (BPX1VM5) – Perform OpenExtensions Platform Functions.187openvmf7 (BPX1VM7) – Perform z/VM NFS Client Functions.192	lstat (BPX1LST) — Get Status Information about a File or Symbolic Link by Path Name	157
mount (BPX1MNT) - Make a File System Available.166msgctl (BPX1QCT) - Perform Message Queue Control Operations.169msgget (BPX1QGT) - Create or Find a Message Queue.172msgrcv (BPX1QRC) - Receive a Message from a Message Queue.175msgsnd (BPX1QSN) - Send a Message to a Message Queue.178open (BPX1OPN) - Open a File.181opendir (BPX1OPD) - Open a Directory.185openvmf (BPX1VM5) - Perform OpenExtensions Platform Functions.187openvmf7 (BPX1VM7) - Perform z/VM NFS Client Functions.192		
msgctl (BPX1QCT) - Perform Message Queue Control Operations.169msgget (BPX1QGT) - Create or Find a Message Queue.172msgrcv (BPX1QRC) - Receive a Message from a Message Queue.175msgsnd (BPX1QSN) - Send a Message to a Message Queue.178open (BPX1OPN) - Open a File.181opendir (BPX1OPD) - Open a Directory.185openvmf (BPX1VM5) - Perform OpenExtensions Platform Functions.187openvmf7 (BPX1VM7) - Perform z/VM NFS Client Functions.192		
msgget (BPX1QGT) - Create or Find a Message Queue.172msgrcv (BPX1QRC) - Receive a Message from a Message Queue.175msgsnd (BPX1QSN) - Send a Message to a Message Queue.178open (BPX1OPN) - Open a File.181opendir (BPX1OPD) - Open a Directory.185openvmf (BPX1VM5) - Perform OpenExtensions Platform Functions.187openvmf7 (BPX1VM7) - Perform z/VM NFS Client Functions.192		
msgrcv (BPX1QRC) - Receive a Message from a Message Queue.175msgsnd (BPX1QSN) - Send a Message to a Message Queue.178open (BPX1OPN) - Open a File.181opendir (BPX1OPD) - Open a Directory.185openvmf (BPX1VM5) - Perform OpenExtensions Platform Functions.187openvmf7 (BPX1VM7) - Perform z/VM NFS Client Functions.192		
msgsnd (BPX1QSN) - Send a Message to a Message Queue		
open (BPX1OPN) — Open a File		
opendir (BPX1OPD) — Open a Directory	• • • • • •	
openvmf (BPX1VM5) — Perform OpenExtensions Platform Functions		
openvmf7 (BPX1VM7) – Perform z/VM NFS Client Functions		
pathcont (BPXIPCF) — Determine Configurable Path Name Variables Using Path Name		
	pathcom (BPAIPCF) — Determine Configurable Path Name Variables Using Path Name	194

pause (BPX1PAS) — Suspend a Process Pending a Signal	
pipe (BPX1PIP) — Create an Unnamed Pipe	199
pthread_cancel (BPX1PTB) — Cancel a Thread	
pthread_create (BPX1PTC) — Create a Thread	203
pthread_detach (BPX1PTD) — Detach a Thread	207
pthread_exit_and_get (BPX1PTX) — Exit and Get a New Thread	
pthread_join (BPX1PTJ) — Wait on a Thread	
pthread_kill (BPX1PTK) — Send a Signal to a Thread	
pthread_self (BPX1PTS) — Query Thread ID	
pthread_setintr (BPX1PSI) — Examine and Change Interrupt State	
pthread_setintrtype (BPX1PST) — Examine and Change Interrupt Type	
pthread_testintr (BPX1PTI) — Cause a Cancellation Point to Occur	
queue_interrupt (BPX1SPB) — Return the Last Interrupt Delivered	
quiesce_threads (BPX1PTQ) — Quiesce Threads in a Process	
read (BPX1RED) — Read from a File or Socket	
readdir (BPX1RDD) — Read an Entry from a Directory	231
read_external_link (BPX1RXL) — Read the Contents of a CMS External Link	
readlink (BPX1RDL) – Read the Value of a Symbolic Link	
readv (BPX1RDV) – Read Data and Store It in a Set of Buffers	
realpath (BPX1RPH) — Find the Absolute Path Name	241
recv (BPX1RCV) — Receive Data on a Socket and Store It in a Buffer	
recvfrom (BPX1RFM) — Receive Data from a Socket and Store It in a Buffer	
recvmsg (BPX2RMS) – Receive Messages on a Socket and Store Them in Message Buffers	
rename (BPX1REN) — Rename a File or Directory	
rewinddir (BPX1RWD) — Reposition a Directory Stream to the Beginning	254
rmdir (BPX1RMD) — Remove a Directory	256
select/selectex (BPX1SEL) — Select on File Descriptors and Message Queues	258
semctl (BPX1SCT) – Perform Semaphore Control Operations	
semget (BPX1SGT) — Create or Find a Set of Semaphores	
semop (BPX1SOP) — Perform Semaphore Serialization Operations	
send (BPX1SND) — Send Data on a Socket	
sendmsg (BPX2SMS) — Send Messages on a Socket	
sendto (BPX1STO) — Send Data on a Socket	
setegid (BPX1SEG) — Set the Effective Group ID	
seteuid (BPX1SEU) — Set the Effective User ID	
setgid (BPX1SGI) – Set the Group ID	
setopen (BPX1VM6) — Perform OpenExtensions Platform Set Functions	
setpgid (BPX1SPG) — Set a Process Group ID for Job Control	
setsid (BPX1SSI) – Create a Session and Set the Process Group ID	
setuid (BPX1SUI) – Set User IDs	
shmat (BPX1MAT) — Attach a Shared Memory Segment	
shmctl (BPX1MCT) — Perform Shared Memory Segment Control Operations	
shmdt (BPX1MDT) — Detach a Shared Memory Segment	
shmget (BPX1MGT) — Create or Find a Shared Memory Segment	
shutdown (BPX1SHT) — Shut Down All or Part of a Duplex Socket Connection	
sigaction (BPX1SIA) — Examine or Change a Signal Action	
sigpending (BPX1SIP) — Examine Pending Signals	
sigprocmask (BPX1SPM) – Examine or Change a Thread's Signal Mask	321
sigsuspend (BPX1SSU) — Change the Signal Mask and Suspend the Thread Until a Signal Is	
Delivered	324
sigwait (BPX1SWT) — Wait for a Signal	326
sleep (BPX1SLP) – Suspend Execution of a Process for an Interval of Time	
socket (BPX1SOC) — Create a Socket	
spawn (BPX1SPN) — Spawn a Process	
stat (BPX1STA) Get Status Information about a File by Path Name	
statvfs (BPX1STV) — Get Status Information about a File System by Path Name	
symlink (BPX1SYM) — Create a Symbolic Link to a Path Name	
sysconf (BPX1SYC) — Determine System Configuration Options	
	540

takesocket (BPX1TAK) — Acquire a Socket from Another Program	
tcdrain (BPX1TDR) — Wait Until Output Has Been Transmitted	
tcflow (BPX1TFW) — Suspend or Resume Data Flow on a Terminal	
tcflush (BPX1TFH) — Flush Input or Output on a Terminal	
tcgetattr (BPX1TGA) — Get the Attributes for a Terminal	
tcgetpfx (BPX1TGX) — Get the Control Sequence Prefix	
tcgetpgrp (BPX1TGP) — Get the Foreground Process Group ID	
tcsendbreak (BPX1TSB) — Send a Break Condition to a Terminal	
tcsetattr (BPX1TSA) — Set the Attributes for a Terminal	
tcsetpfx (BPX1TSX) – Set the Control Sequence Prefix	
tcsetpgrp (BPX1TSP) — Set the Foreground Process Group ID	
times (BPX1TIM) — Get Process and Child Process Times	
ttyname (BPX1TYN) — Get the Name of a Terminal	
umask (BPX1UMK) — Set or Return the File Mode Creation Mask	
umount (BPX1UMT) – Remove a Virtual File System	
uname (BPX1UNA) — Display the Name of the Current Operating System	
unlink (BPX1UNL) – Remove a Directory Entry	
utime (BPX1UTI) Set File Access and Modification Times	
wait (BPX1WAT) — Wait for a Child Process to End	
wait-extension (BPX1WTE) — Obtain Status Information for Child Processes	
w_getipc (BPX1GET) — Query Interprocess Communications	
w_getpsent (BPX1GPS) Get Process Data	
w_ioctl (BPX1IOC) — Control I/O	
write (BPX1WRT) — Write to a File or Socket	401
writev (BPX1WRV) — Write Data from a Set of Buffers	404
w_statvfs (BPX1STF) — Get Status Information about a File System by File System N	lame 407
Chapter 3. Mapping Macro Descriptions	
Understanding the Macro Syntax Diagrams	
Coding Conventions	
Coding Conventions BPXYACC — Map Flag Values for the access Service	
Coding Conventions BPXYACC — Map Flag Values for the access Service BPXYAUDT — Map Flag Values for the chaudit and fchaudit Services	
Coding Conventions BPXYACC — Map Flag Values for the access Service BPXYAUDT — Map Flag Values for the chaudit and fchaudit Services BPXYBRLK — Map the Byte Range Lock Request for the fcntl Service	
Coding Conventions BPXYACC — Map Flag Values for the access Service BPXYAUDT — Map Flag Values for the chaudit and fchaudit Services BPXYBRLK — Map the Byte Range Lock Request for the fcntl Service BPXYCID — Map the Client ID Structure	
Coding Conventions BPXYACC — Map Flag Values for the access Service BPXYAUDT — Map Flag Values for the chaudit and fchaudit Services BPXYBRLK — Map the Byte Range Lock Request for the fcntl Service BPXYCID — Map the Client ID Structure BPXYCONS — Map Constants	
Coding Conventions BPXYACC — Map Flag Values for the access Service BPXYAUDT — Map Flag Values for the chaudit and fchaudit Services BPXYBRLK — Map the Byte Range Lock Request for the fcntl Service BPXYCID — Map the Client ID Structure BPXYCONS — Map Constants BPXYCW — Map Serialization Constants	
Coding Conventions BPXYACC — Map Flag Values for the access Service BPXYAUDT — Map Flag Values for the chaudit and fchaudit Services BPXYBRLK — Map the Byte Range Lock Request for the fcntl Service BPXYCID — Map the Client ID Structure BPXYCONS — Map Constants BPXYCW — Map Serialization Constants BPXYDIRE — Map Directory Entries for the readdir Service	
Coding Conventions BPXYACC — Map Flag Values for the access Service BPXYAUDT — Map Flag Values for the chaudit and fchaudit Services BPXYBRLK — Map the Byte Range Lock Request for the fcntl Service BPXYCID — Map the Client ID Structure BPXYCONS — Map Constants BPXYCONS — Map Constants BPXYCW — Map Serialization Constants BPXYDIRE — Map Directory Entries for the readdir Service BPXYERNO — Map Return Codes and Reason Codes	
Coding Conventions BPXYACC — Map Flag Values for the access Service BPXYAUDT — Map Flag Values for the chaudit and fchaudit Services BPXYBRLK — Map the Byte Range Lock Request for the fcntl Service BPXYCID — Map the Client ID Structure BPXYCONS — Map Constants BPXYCONS — Map Constants BPXYCW — Map Serialization Constants BPXYDIRE — Map Directory Entries for the readdir Service BPXYERNO — Map Return Codes and Reason Codes BPXYFCTL — Map Command Values and Flags for the fcntl Service	
Coding Conventions BPXYACC — Map Flag Values for the access Service BPXYAUDT — Map Flag Values for the chaudit and fchaudit Services BPXYBRLK — Map the Byte Range Lock Request for the fcntl Service BPXYCID — Map the Client ID Structure BPXYCONS — Map Constants BPXYCONS — Map Constants BPXYCW — Map Serialization Constants BPXYDIRE — Map Directory Entries for the readdir Service BPXYERNO — Map Return Codes and Reason Codes BPXYFCTL — Map Command Values and Flags for the fcntl Service BPXYFTYP — Map File Type Definitions	
Coding Conventions BPXYACC — Map Flag Values for the access Service BPXYAUDT — Map Flag Values for the chaudit and fchaudit Services BPXYBRLK — Map the Byte Range Lock Request for the fcntl Service BPXYCID — Map the Client ID Structure BPXYCONS — Map Constants BPXYCONS — Map Constants BPXYCW — Map Serialization Constants BPXYDIRE — Map Directory Entries for the readdir Service BPXYERNO — Map Return Codes and Reason Codes BPXYFCTL — Map Command Values and Flags for the fcntl Service BPXYFTYP — Map File Type Definitions BPXYGIDN — Map the Data Structure Returned for the getpwnam and getpwuid Service	
Coding Conventions BPXYACC — Map Flag Values for the access Service BPXYAUDT — Map Flag Values for the chaudit and fchaudit Services BPXYBRLK — Map the Byte Range Lock Request for the fcntl Service BPXYCID — Map the Client ID Structure BPXYCONS — Map Constants BPXYCONS — Map Constants BPXYCW — Map Serialization Constants BPXYDIRE — Map Directory Entries for the readdir Service BPXYERNO — Map Return Codes and Reason Codes BPXYFCTL — Map Command Values and Flags for the fcntl Service BPXYFTYP — Map File Type Definitions BPXYGIDN — Map the Data Structure Returned for the getpwnam and getpwuid Service BPXYGIDS — Map the Data Structure Returned for the getgrnam and getgrgid Service	
Coding Conventions BPXYACC — Map Flag Values for the access Service BPXYAUDT — Map Flag Values for the chaudit and fchaudit Services BPXYBRLK — Map the Byte Range Lock Request for the fcntl Service BPXYCID — Map the Client ID Structure BPXYCONS — Map Constants BPXYCONS — Map Constants BPXYDIRE — Map Directory Entries for the readdir Service BPXYERNO — Map Return Codes and Reason Codes BPXYFCTL — Map Command Values and Flags for the fcntl Service BPXYFTYP — Map File Type Definitions BPXYGIDN — Map the Data Structure Returned for the getpwnam and getpwuid Service BPXYGIDS — Map the Data Structure Returned for the getprinam and getprice Service BPXYFINHE — Map the Inheritance Structure for the spawn Service	
Coding Conventions BPXYACC — Map Flag Values for the access Service BPXYAUDT — Map Flag Values for the chaudit and fchaudit Services BPXYBRLK — Map the Byte Range Lock Request for the fcntl Service BPXYCID — Map the Client ID Structure BPXYCONS — Map Constants BPXYCONS — Map Constants BPXYDIRE — Map Directory Entries for the readdir Service BPXYERNO — Map Return Codes and Reason Codes BPXYFCTL — Map Command Values and Flags for the fcntl Service BPXYFTYP — Map File Type Definitions BPXYGIDN — Map the Data Structure Returned for the getpwnam and getpwuid Servic BPXYGIDS — Map the Data Structure Returned for the getgrnam and getgrgid Servic BPXYINHE — Map the Inheritance Structure for the spawn Service BPXYIOCC — Map Command Constants for the w_ioctl Service	411 412 413 414 415 417 419 420 421 420 421 422 423 vices424 es425 426 427
Coding Conventions BPXYACC — Map Flag Values for the access Service BPXYAUDT — Map Flag Values for the chaudit and fchaudit Services BPXYBRLK — Map the Byte Range Lock Request for the fcntl Service BPXYCID — Map the Client ID Structure BPXYCONS — Map Constants BPXYCONS — Map Constants BPXYCW — Map Serialization Constants BPXYDIRE — Map Directory Entries for the readdir Service BPXYERNO — Map Return Codes and Reason Codes BPXYFCTL — Map Command Values and Flags for the fcntl Service BPXYFTYP — Map File Type Definitions BPXYGIDN — Map the Data Structure Returned for the getpwnam and getpwuid Servic BPXYGIDS — Map the Data Structure Returned for the getgrnam and getgrgid Servic BPXYINHE — Map the Inheritance Structure for the spawn Service BPXYIOCC — Map Command Constants for the w_ioctl Service BPXYIOV — Map the I/O Vector Structure	411 412 413 414 415 417 419 420 421 422 423 vices424 es425 425 426 427 430
Coding Conventions BPXYACC — Map Flag Values for the access Service BPXYAUDT — Map Flag Values for the chaudit and fchaudit Services BPXYBRLK — Map the Byte Range Lock Request for the fcntl Service BPXYCID — Map the Client ID Structure BPXYCONS — Map Constants BPXYCW — Map Serialization Constants BPXYDIRE — Map Directory Entries for the readdir Service BPXYERNO — Map Return Codes and Reason Codes BPXYFCTL — Map Command Values and Flags for the fcntl Service BPXYFTYP — Map File Type Definitions BPXYGIDN — Map the Data Structure Returned for the getpwnam and getpwuid Servic BPXYGIDS — Map the Data Structure Returned for the getgrnam and getgrgid Servic BPXYIOLC — Map the Inheritance Structure for the spawn Service BPXYIOCC — Map Command Constants for the w_ioctl Service BPXYIOV — Map the I/O Vector Structure BPXYIOV — Map Interprocess Communications Permissions	411 412 413 414 415 417 419 420 420 421 422 423 vices424 es425 424 es425 426 427 430 431
Coding Conventions BPXYACC — Map Flag Values for the access Service BPXYAUDT — Map Flag Values for the chaudit and fchaudit Services BPXYBRLK — Map the Byte Range Lock Request for the fcntl Service BPXYCID — Map the Client ID Structure BPXYCONS — Map Constants BPXYCONS — Map Constants BPXYCW — Map Serialization Constants BPXYDIRE — Map Directory Entries for the readdir Service BPXYERNO — Map Return Codes and Reason Codes BPXYFCTL — Map Command Values and Flags for the fcntl Service BPXYFTYP — Map File Type Definitions BPXYGIDN — Map the Data Structure Returned for the getpmnam and getpwuid Servic BPXYGIDS — Map the Data Structure Returned for the getgrnam and getgrgid Servic BPXYIOCC — Map the Inheritance Structure for the spawn Service BPXYIOCC — Map Command Constants for the w_ioctl Service BPXYIOC — Map the I/O Vector Structure. BPXYIOV — Map the I/O Vector Structure. BPXYIPCP — Map Interprocess Communications Permissions BPXYIPCQ — Map the Data Structure and Constants for the w_getipc Service	411 412 413 414 415 417 419 420 420 421 422 423 vices424 es425 424 es425 426 427 430 431 432
Coding Conventions BPXYACC — Map Flag Values for the access Service BPXYAUDT — Map Flag Values for the chaudit and fchaudit Services BPXYBRLK — Map the Byte Range Lock Request for the fcntl Service BPXYCID — Map the Client ID Structure BPXYCONS — Map Constants BPXYCW — Map Serialization Constants BPXYDIRE — Map Directory Entries for the readdir Service BPXYERNO — Map Return Codes and Reason Codes BPXYFCTL — Map Command Values and Flags for the fcntl Service BPXYFTYP — Map File Type Definitions BPXYGIDN — Map the Data Structure Returned for the getpwnam and getpwuid Servic BPXYGIDS — Map the Data Structure Returned for the getgrnam and getgrgid Servic BPXYINHE — Map the Inheritance Structure for the spawn Service BPXYIOCC — Map Command Constants for the w_ioctl Service BPXYIOC — Map the I/O Vector Structure BPXYIPCP — Map the I/O Vector Structure BPXYIPCQ — Map the Data Structure and Constants for the w_getipc Service BPXYIPCQ — Map the Data Structure and Constants for the w_getipc Service BPXYIPCQ — Map the Data Structure and Constants for the w_getipc Service BPXYIPCQ — Map the File System Parameters for the mount Service	411 412 413 414 415 417 417 419 420 421 422 423 vices424 es425 424 es425 426 427 430 431 432 435
Coding Conventions BPXYACC — Map Flag Values for the access Service BPXYAUDT — Map Flag Values for the chaudit and fchaudit Services BPXYBRLK — Map the Byte Range Lock Request for the fcntl Service BPXYCID — Map the Client ID Structure BPXYCONS — Map Constants BPXYCW — Map Serialization Constants BPXYDIRE — Map Directory Entries for the readdir Service BPXYERNO — Map Return Codes and Reason Codes BPXYFCTL — Map Command Values and Flags for the fcntl Service BPXYFTYP — Map File Type Definitions BPXYGIDN — Map the Data Structure Returned for the getpwnam and getpguid Servic BPXYGIDS — Map the Data Structure Returned for the getgrnam and getgrgid Servic BPXYIDIS — Map the Inheritance Structure for the spawn Service BPXYIOCC — Map Command Constants for the w_ioctl Service BPXYIOCC — Map the I/O Vector Structure BPXYIOC — Map the I/O Vector Structure BPXYIPCP — Map the Data Structure and Constants for the w_getipc Service BPXYIPCQ — Map the Data Structure and Constants for the w_getipc Service BPXYIPCQ — Map the Data Structure and Constants for the w_getipc Service BPXYMODE — Map the File System Parameters for the mount Service BPXYMODE — Map Mode Constants	411 412 413 414 415 417 419 420 421 420 421 422 423 vices424 es425 426 427 426 427 430 431 432 435 437
Coding Conventions BPXYACC — Map Flag Values for the access Service BPXYAUDT — Map Flag Values for the chaudit and fchaudit Services BPXYBRLK — Map the Byte Range Lock Request for the fcntl Service BPXYCID — Map the Client ID Structure BPXYCONS — Map Constants BPXYCONS — Map Constants BPXYCW — Map Serialization Constants BPXYERNO — Map Return Codes and Reason Codes BPXYFERNO — Map Return Codes and Reason Codes BPXYFCTL — Map Command Values and Flags for the fcntl Service BPXYFTYP — Map File Type Definitions BPXYGIDN — Map the Data Structure Returned for the getpwnam and getpwuid Servic BPXYGIDS — Map the Data Structure Returned for the getgrnam and getgrgid Servic BPXYIOLS — Map the Inheritance Structure for the spawn Service BPXYIOCC — Map Command Constants for the w_ioctl Service BPXYIOCC — Map the I/O Vector Structure BPXYIOC — Map the I/O Vector Structure BPXYIPCP — Map the Data Structure and Constants for the w_getipc Service BPXYIPCP — Map the Data Structure and Constants for the w_getipc Service BPXYIPCQ — Map the Data Structure and Constants for the w_getipc Service BPXYMODE — Map the File System Parameters for the mount Service BPXYMODE — Map Mode Constants BPXYMODE — Map Interprocess Communications Message Queues	411 412 413 414 415 417 419 420 421 420 421 422 423 vices424 es425 424 es425 426 427 430 431 432 435 437 439
Coding Conventions BPXYACC — Map Flag Values for the access Service BPXYAUDT — Map Flag Values for the chaudit and fchaudit Services BPXYBRLK — Map the Byte Range Lock Request for the fcntl Service BPXYCID — Map the Client ID Structure BPXYCONS — Map Constants BPXYCONS — Map Constants BPXYCW — Map Serialization Constants BPXYERNO — Map Directory Entries for the readdir Service BPXYERNO — Map Return Codes and Reason Codes BPXYFCTL — Map Command Values and Flags for the fcntl Service BPXYFTYP — Map File Type Definitions BPXYGIDN — Map the Data Structure Returned for the getpwnam and getpwuid Service BPXYGIDS — Map the Data Structure Returned for the getgrnam and getgrgid Servic BPXYINHE — Map the Inheritance Structure for the spawn Service BPXYIOCC — Map Command Constants for the w_ioctl Service BPXYIOC — Map the I/O Vector Structure BPXYIOC — Map the I/O Vector Structure BPXYIPCP — Map Interprocess Communications Permissions BPXYIPCQ — Map the Data Structure and Constants for the w_getipc Service BPXYMODE — Map the File System Parameters for the mount Service BPXYMODE — Map Interprocess Communications Message Queues BPXYMOGF — Map Interprocess Communications Message Queues BPXYMSG — Map Interprocess Communications Message Queues BPXYMSGF — Map the Message Flags	411 412 413 414 415 417 419 420 421 422 423 vices424 es425 424 es425 426 427 430 431 432 435 437 439 441
Coding Conventions BPXYACC — Map Flag Values for the access Service BPXYAUDT — Map Flag Values for the chaudit and fchaudit Services BPXYBRLK — Map the Byte Range Lock Request for the fcntl Service BPXYCID — Map the Client ID Structure BPXYCONS — Map Constants BPXYCONS — Map Constants BPXYCONS — Map Directory Entries for the readdir Service BPXYERNO — Map Return Codes and Reason Codes BPXYFERIL — Map Directory Entries for the readdir Service BPXYFTYP — Map Return Codes and Reason Codes BPXYFTYP — Map File Type Definitions BPXYFTYP — Map File Type Definitions BPXYGIDN — Map the Data Structure Returned for the getpmam and getpwuid Servic BPXYGIDS — Map the Data Structure Returned for the getgrnam and getgrgid Servic BPXYIOLS — Map the Inheritance Structure for the spawn Service BPXYIOC — Map Command Constants for the w_ioctl Service BPXYIOV — Map the I/O Vector Structure BPXYIPCP — Map Interprocess Communications Permissions BPXYIPCQ — Map the Data Structure and Constants for the w_getipc Service BPXYMNT — Map the File System Parameters for the mount Service BPXYMODE — Map Interprocess Communications Message Queues BPXYMODE — Map Interprocess Communications Message Queues BPXYMSG — Map the Message Flags BPXYMSGH — Map the Message Headers	411 412 413 414 415 417 419 420 420 421 422 423 vices424 es425 424 es425 426 427 430 431 432 435 437 439 441 439
Coding Conventions BPXYACC — Map Flag Values for the access Service BPXYAUDT — Map Flag Values for the chaudit and fchaudit Services BPXYBRLK — Map the Byte Range Lock Request for the fcntl Service BPXYCID — Map the Client ID Structure BPXYCONS — Map Constants BPXYCONS — Map Constants BPXYCW — Map Serialization Constants BPXYERNO — Map Directory Entries for the readdir Service BPXYERNO — Map Return Codes and Reason Codes BPXYFCTL — Map Command Values and Flags for the fcntl Service BPXYFTYP — Map File Type Definitions BPXYGIDN — Map the Data Structure Returned for the getpwnam and getpwuid Service BPXYGIDS — Map the Data Structure Returned for the getgrnam and getgrgid Servic BPXYIOLS — Map the Inheritance Structure for the spawn Service BPXYIOC — Map the Inheritance Structure for the spawn Service BPXYIOC — Map the I/O Vector Structure BPXYIOC — Map the I/O Vector Structure BPXYIPCP — Map Interprocess Communications Permissions BPXYIPCQ — Map the Data Structure and Constants for the w_getipc Service BPXYMODE — Map the File System Parameters for the mount Service BPXYMODE — Map Interprocess Communications Message Queues BPXYMSG — Map Interprocess Communications Message Queues BPXYMSG — Map Interprocess Communications Message Queues BPXYMSGF — Map the Message Flags	411 412 413 414 415 417 419 420 420 421 422 423 vices424 es425 424 es425 426 427 430 431 432 435 437 439 441 439
Coding Conventions BPXYACC — Map Flag Values for the access Service BPXYAUDT — Map Flag Values for the chaudit and fchaudit Services BPXYBRLK — Map the Byte Range Lock Request for the fcntl Service BPXYCID — Map the Client ID Structure BPXYCONS — Map Constants BPXYCONS — Map Constants BPXYCONS — Map Directory Entries for the readdir Service BPXYERNO — Map Return Codes and Reason Codes BPXYFERIL — Map Directory Entries for the readdir Service BPXYFTYP — Map Return Codes and Reason Codes BPXYFTYP — Map File Type Definitions BPXYFTYP — Map File Type Definitions BPXYGIDN — Map the Data Structure Returned for the getpmam and getpwuid Servic BPXYGIDS — Map the Data Structure Returned for the getgrnam and getgrgid Servic BPXYIOLS — Map the Inheritance Structure for the spawn Service BPXYIOC — Map Command Constants for the w_ioctl Service BPXYIOV — Map the I/O Vector Structure BPXYIPCP — Map Interprocess Communications Permissions BPXYIPCQ — Map the Data Structure and Constants for the w_getipc Service BPXYMNT — Map the File System Parameters for the mount Service BPXYMODE — Map Interprocess Communications Message Queues BPXYMODE — Map Interprocess Communications Message Queues BPXYMSG — Map the Message Flags BPXYMSGH — Map the Message Headers	411 412 413 414 415 417 419 420 420 421 422 423 vices424 es425 424 es425 426 427 430 431 432 435 437 439 441 443
Coding Conventions BPXYACC — Map Flag Values for the access Service BPXYAUDT — Map Flag Values for the chaudit and fchaudit Services BPXYBRLK — Map the Byte Range Lock Request for the fcntl Service BPXYCID — Map the Client ID Structure BPXYCONS — Map Constants BPXYCONS — Map Constants BPXYCONS — Map Constants BPXYCW — Map Serialization Constants. BPXYDIRE — Map Directory Entries for the readdir Service. BPXYERNO — Map Return Codes and Reason Codes BPXYFETL — Map Command Values and Flags for the fcntl Service BPXYFTYP — Map File Type Definitions BPXYFGIDN — Map the Data Structure Returned for the getpwnam and getpwuid Servic BPXYGIDS — Map the Data Structure Returned for the getgrnam and getgrgid Servic BPXYIOLS — Map the Inheritance Structure for the spawn Service BPXYIOC — Map Command Constants for the w_ioctl Service BPXYIOV — Map the I/O Vector Structure. BPXYIOV — Map the I/O Vector Structure. BPXYIPCP — Map Interprocess Communications Permissions BPXYIPCQ — Map the Data Structure and Constants for the w_getipc Service BPXYMODE — Map Interprocess Communications Message Queues BPXYMODE — Map Interprocess Communications Message Queues BPXYMSG — Map the Message Flags BPXYMSGH — Map the Message Headers BPXYMSGH — Map the Modes for the mount and umount Services	411 412 413 414 415 417 419 420 421 422 423 vices424 es425 425 426 427 430 431 432 435 437 439 441 441 443
Coding Conventions BPXYACC — Map Flag Values for the access Service BPXYAUDT — Map Flag Values for the chaudit and fchaudit Services BPXYBRLK — Map the Byte Range Lock Request for the fcntl Service BPXYOD — Map the Client ID Structure BPXYCONS — Map Constants BPXYCW — Map Serialization Constants BPXYDIRE — Map Directory Entries for the readdir Service BPXYFERNO — Map Return Codes and Reason Codes BPXYFCTL — Map Command Values and Flags for the fcntl Service BPXYFGIDN — Map the Data Structure Returned for the getpwnam and getpwuid Ser BPXYGIDN — Map the Data Structure Returned for the getpmnam and getpgid Servic BPXYIOCC — Map the Inheritance Structure for the spawn Service BPXYIOCC — Map the Inheritance Structure for the spawn Service BPXYIOCC — Map the Inheritance Structure for the spawn Service BPXYIOCC — Map the I/O Vector Structure. BPXYIOCC — Map the I/O Vector Structure BPXYIPCQ — Map the I/O Vector Structure BPXYIPCQ — Map the I/O Vector Structure BPXYIPCQ — Map the Data Structure and Constants for the w_getipc Service BPXYIPCQ — Map the Data Structure and Constants for the w_getipc Service BPXYIPCD — Map the Rile System Parameters for the mount Service BPXYMODE — Map Mode Constants BPXYMODE — Map Interprocess Communications Message Queues BPXYMOS — Map the Message Flags BPXYMSG — Map the Message Headers BPXYMSG — Map the Message Headers BPXYMTM — Map the Modes for the mount and umount Services BPXYMOPNF — Map Flag Values for the open and fcntl Services	411 412 413 414 415 417 419 420 421 422 423 vices424 es425 424 es425 426 427 430 431 432 435 437 439 441 443 443

BPXYPTAT — Map Attributes for the pthread_create Service BPXYPTXL — Map the Parameter List for the pthread_exit_and_get Service	
BPXYSEEK – Map Constants for the Iseek Service	
BPXYSEL — Map Options for the select/selectex Service	
BPXYSELT — Map the Timeout Value for the select/selectex Service	
BPXYSEM – Map Interprocess Communications Semaphores	
BPXYSHM — Map Interprocess Communications Shared Memory Segments	
BPXYSIGH — Map Signal Constants	
BPXYSINF - Map the Siginfo_t Structure for the wait-extensions Service	
BPXYSOCK — Map the SOCKADDR Structure and Constants for Socket-Related S	ervices 465
BPXYSSTF — Map the File System Status Structure	
BPXYSTAT — Map the File Status Structure for the stat Service	
BPXYTIMS — Map the Processor Time Structure for the times Service	
BPXYTIOS – Map the termios Structure	
BPXYUTSN — Map the System Information Structure for the uname Service	
BPXYVM5 – Map Function Code Values for the openvmf Service	
BPXYVM6 – Map the Function Code Values for the setopen Service	
BPXYVM7 — Map the Function Code Values and Buffer for the openvmf7 Service BPXYWAST — Map the Wait Status Word	
Appondix A. Boturn Codes	A07
Appendix A. Return Codes	
OpenExtensions Return Codes Listed by Numeric Value OpenExtensions Return Codes Listed by Symbolic Name	
OpenExtensions Return Codes Listed by Symbolic Name	
Appendix B. Reason Codes	
OpenExtensions Reason Codes Listed by Numeric Value	
	530
Special CMS File Pool Server and BFS Client Reason Codes	
Special CMS File Pool Server and BFS Client Reason Codes OpenExtensions Reason Codes Listed by Symbolic Name	
Special CMS File Pool Server and BFS Client Reason Codes OpenExtensions Reason Codes Listed by Symbolic Name Appendix C. System Control Offsets to Callable Services	534 547
Special CMS File Pool Server and BFS Client Reason Codes OpenExtensions Reason Codes Listed by Symbolic Name Appendix C. System Control Offsets to Callable Services	534
Special CMS File Pool Server and BFS Client Reason Codes OpenExtensions Reason Codes Listed by Symbolic Name Appendix C. System Control Offsets to Callable Services Appendix D. Reentrant and Nonreentrant Linkage Examples	
Special CMS File Pool Server and BFS Client Reason Codes OpenExtensions Reason Codes Listed by Symbolic Name Appendix C. System Control Offsets to Callable Services Appendix D. Reentrant and Nonreentrant Linkage Examples Reentrant Entry Linkage	
Special CMS File Pool Server and BFS Client Reason Codes OpenExtensions Reason Codes Listed by Symbolic Name Appendix C. System Control Offsets to Callable Services Appendix D. Reentrant and Nonreentrant Linkage Examples Reentrant Entry Linkage Reentrant Return Linkage	
Special CMS File Pool Server and BFS Client Reason Codes OpenExtensions Reason Codes Listed by Symbolic Name Appendix C. System Control Offsets to Callable Services Appendix D. Reentrant and Nonreentrant Linkage Examples Reentrant Entry Linkage Reentrant Return Linkage Nonreentrant Entry Linkage Nonreentrant Entry Linkage High-Level-Language Signal Interfaces	534
Special CMS File Pool Server and BFS Client Reason Codes OpenExtensions Reason Codes Listed by Symbolic Name Appendix C. System Control Offsets to Callable Services Appendix D. Reentrant and Nonreentrant Linkage Examples Reentrant Entry Linkage Reentrant Return Linkage Nonreentrant Entry Linkage Nonreentrant Entry Linkage How High-Level Language Signal Interfaces	534
Special CMS File Pool Server and BFS Client Reason Codes OpenExtensions Reason Codes Listed by Symbolic Name Appendix C. System Control Offsets to Callable Services Appendix D. Reentrant and Nonreentrant Linkage Examples Reentrant Entry Linkage Reentrant Return Linkage Nonreentrant Entry Linkage Nonreentrant Entry Linkage How Figh-Level Language Signal Interfaces How High-Level Languages Use Signals Signal Setup When Linking to Callable Services	534
Special CMS File Pool Server and BFS Client Reason Codes OpenExtensions Reason Codes Listed by Symbolic Name Appendix C. System Control Offsets to Callable Services Appendix D. Reentrant and Nonreentrant Linkage Examples Reentrant Entry Linkage Reentrant Return Linkage Nonreentrant Entry Linkage Nonreentrant Entry Linkage How reentrant Entry Linkage High-Level-Language Signal Interfaces How High-Level Languages Use Signals Signal Setup When Linking to Callable Services VMERROR Event Handling and the SIGILL, SIGFPE, and SIGSEGV Signals	534
Special CMS File Pool Server and BFS Client Reason Codes OpenExtensions Reason Codes Listed by Symbolic Name	534
 Special CMS File Pool Server and BFS Client Reason CodesOpenExtensions Reason Codes Listed by Symbolic Name Appendix C. System Control Offsets to Callable Services Appendix D. Reentrant and Nonreentrant Linkage Examples Reentrant Entry Linkage Reentrant Return Linkage Nonreentrant Entry Linkage Appendix E. The Relationship of OpenExtensions Signals to Callable High-Level-Language Signal Interfaces How High-Level Languages Use Signals	534
Special CMS File Pool Server and BFS Client Reason Codes OpenExtensions Reason Codes Listed by Symbolic Name	534
Special CMS File Pool Server and BFS Client Reason Codes OpenExtensions Reason Codes Listed by Symbolic Name	534 547 551 551 553 le Services557 557 558 559 559 559 559 559 559 550 559 559 550 550 559 550 550 550 557 557 558 559 550 550 550 557 557 558 559 559 550 550 550 557 557 558 559 559 550 550 559 550 550 557 557 558 559 559 559 559 559 559 559 559 559 559 559
Special CMS File Pool Server and BFS Client Reason Codes OpenExtensions Reason Codes Listed by Symbolic Name	534 547 551 551 553 le Services557 557 558 559 559 559 559 560 560 560 561
Special CMS File Pool Server and BFS Client Reason Codes OpenExtensions Reason Codes Listed by Symbolic Name	534 547 551 551 553 le Services557 557 557 558 559 559 559 560 560 561 561
Special CMS File Pool Server and BFS Client Reason Codes OpenExtensions Reason Codes Listed by Symbolic Name	534 547 551 551 553 le Services557 558 559 559 559 560 560 561 563
Special CMS File Pool Server and BFS Client Reason Codes OpenExtensions Reason Codes Listed by Symbolic Name	534 547 551 551 553 le Services557 558 559 559 559 560 560 561 561 563 564
Special CMS File Pool Server and BFS Client Reason Codes OpenExtensions Reason Codes Listed by Symbolic Name	534 547 551 551 553 le Services557 557 559 559 559 560 560 561 561 563 564 564
Special CMS File Pool Server and BFS Client Reason Codes OpenExtensions Reason Codes Listed by Symbolic Name	534 547 551 551 553 le Services557 557 557 559 559 559 560 560 561 563 564 564
Special CMS File Pool Server and BFS Client Reason Codes OpenExtensions Reason Codes Listed by Symbolic Name Appendix C. System Control Offsets to Callable Services Appendix D. Reentrant and Nonreentrant Linkage Examples Reentrant Entry Linkage Reentrant Return Linkage Nonreentrant Entry Linkage Appendix E. The Relationship of OpenExtensions Signals to Callab High-Level-Language Signal Interfaces How High-Level Languages Use Signals. Signal Setup When Linking to Callable Services. VMERROR Event Handling and the SIGILL, SIGFPE, and SIGSEGV Signals When Signals Cannot Be Delivered Signals cannot Be Delivered Signals and Multiple Threads Created by ThreadCreate Signals and Multiple Threads Created by pthread_create Signal Defaults Notices Programming Interface Information Trademarks Terms and Conditions for Product Documentation IBM Online Privacy Statement	534 547 551 551 553 le Services557 558 557 558 559 559 560 561 561 564 564 564 565
Special CMS File Pool Server and BFS Client Reason Codes OpenExtensions Reason Codes Listed by Symbolic Name Appendix C. System Control Offsets to Callable Services Appendix D. Reentrant and Nonreentrant Linkage Examples Reentrant Entry Linkage Reentrant Return Linkage Nonreentrant Entry Linkage Nonreentrant Entry Linkage How High-Level Language Signal Interfaces How High-Level Languages Use Signals Signal Setup When Linking to Callable Services. VMERROR Event Handling and the SIGILL, SIGFPE, and SIGSEGV Signals When Signals Are Supported and Not Supported. Delayed Signal Delivery When Signals Cannot Be Delivered Signals and Multiple Threads Created by ThreadCreate. Signals and Multiple Threads Created by pthread_create. Signal Defaults Notices Programming Interface Information Trademarks Terms and Conditions for Product Documentation	534 547 551 551 553 le Services557 557 558 559 559 560 560 560 561 561 563 564 564 564 565

571
570
570
570
568

Figures

1. Call Parameter List	6
2. Parameter list passed to the module	75
3. Program Flow of cmssigsetup and sigaction with Signal Interface Routine (SIR)	558

Tables

1. OpenExtensions Assembler Macros	3
2. open() Request Access Mode with Characters &&	61
3. Contents of value_or_address Parameter	265
4. Formats of the UTSNAMERELEASE and UTSNAMEVERSION Fields	481
5. OpenExtensions Return Codes by Numeric Value	487
6. OpenExtensions Return Codes by Symbolic Name	.490
7. Location of Return Information	495
8. OpenExtensions Reason Codes by Numeric Value	496
9. File pool server internal reason codes	533
10. OpenExtensions Reason Codes by Symbolic Name	534
11. Support of Signal Calls	559

About This Document

This document describes the IBM z/VM OpenExtensions callable services and the mapping macros related to the callable services. These services are interfaces between the z/VM operating system and the functions specified in the POSIX.1 standard (ISO/IEC 9945-1:1990[E] IEEE Std 1003.1-1990: First edition 1990-12-07; Information Technology—Portable Operating System Interface [POSIX] Part 1; System Application Program Interface [API] [C Language]). These functions are used by z/VM POSIX support. This document also describes callable services that are not specified in the standards.

Intended Audience

This information is for assembler programmers who want to use the z/VM POSIX support interface.

Where to Find More Information

More detailed information on the z/VM POSIX support can be found in the following documents:

- z/VM: OpenExtensions POSIX Conformance Document
- z/VM: OpenExtensions User's Guide
- z/VM: OpenExtensions Commands Reference

Other documents you might need to develop application programs are listed in the <u>"Bibliography" on</u> page 567.

Using the Online HELP Facility

You can receive online information about the OpenExtensions callable services and macros described in this book by using the VM HELP Facility. For example, to display a menu of OpenExtensions callable services, enter:

help oroutine menu

To display a menu of OpenExtensions macros, enter:

```
help omacro menu
```

To display information about a specific OpenExtensions service (such as access, BPX1ACC), enter one of the following commands:

```
help oroutine access
help oroutine bpx1acc
```

Because of the length of some of the routine names, typing the first eight characters of a routine's name (omitting the underscores) may not provide help for the desired routine. For example, entering:

```
help oroutine pthreadc
```

could mean you would like help for pthread_cancel or pthread_create. In this case, you can try an abbreviation for the routine name. For example, to request help on pthread_cancel, enter:

help oroutine pthcance

Of course, you can always request help on a routine by using its BPX name. To request help on pthread_create (BPX1PTC), enter:

help oroutine bpx1ptc

For more information about using the HELP Facility, see the <u>z/VM: CMS User's Guide</u>. To display the main HELP Task Menu, enter:

help

For more information about the HELP command, see the *z/VM: CMS Commands and Utilities Reference* or enter:

help cms help

Links to Other Documents and Websites

The PDF version of this document contains links to other documents and websites. A link from this document to another document works only when both documents are in the same directory or database, and a link to a website works only if you have access to the Internet. A document link is to a specific edition. If a new edition of a linked document has been published since the publication of this document, the linked document might not be the latest edition.

We welcome any feedback that you have, including comments on the clarity, accuracy, or completeness of the information. See How to send feedback to IBM for additional information.

xvi z/VM: 7.4 OpenExtensions Callable Services Reference

Summary of Changes for z/VM: OpenExtensions Callable Services Reference

This information includes terminology, maintenance, and editorial changes. Technical changes or additions to the text and illustrations for the current edition are indicated by a vertical line (**I**) to the left of the change.

SC24-6296-74, z/VM 7.4 (September 2024)

This edition supports the general availability of z/VM 7.4. Note that the publication number suffix (-74) indicates the z/VM release to which this edition applies.

SC24-6296-73, z/VM 7.3 (September 2023)

This edition includes terminology, maintenance, and editorial changes.

SC24-6296-73, z/VM 7.3 (September 2022)

This edition supports the general availability of z/VM 7.3. Note that the publication number suffix (-73) indicates the z/VM release to which this edition applies.

SC24-6296-01, z/VM 7.2 (July 2021)

This edition includes terminology, maintenance, and editorial changes.

SC24-6296-01, z/VM 7.2 (March 2021)

This edition includes terminology, maintenance, and editorial changes.

SC24-6296-01, z/VM 7.2 (September 2020)

This edition supports the general availability of z/VM 7.2.

xviii z/VM: 7.4 OpenExtensions Callable Services Reference

Chapter 1. Invocation Details for Callable Services

As an interface between the z/VM operating system and the functions specified in the POSIX.1 standard, OpenExtensions provides access to a set of assembler callable services known as the OpenExtensions callable services. These callable services have a standard set of syntax and linkage requirements as well as parameter specification details necessary for successful invocation.

Establishing the OpenExtensions Environment

The OpenExtensions callable services are provided to enable language run-time environments to implement the POSIX interface and to provide system programmers access to a language-neutral subset of the POSIX functions. Because this is essentially an interface for the writer of a language run-time environment, the following guidelines apply to its use.

The create_thread_environment (BPX1CTE) service should be called before calling any of the other OpenExtensions callable services. The create_thread_environment (BPX1CTE) service causes the initialization of the POSIX process environment in the CMS session, including the establishment of a caller-specified language environment manager to handle language-specific threading conditions.

If any other OpenExtensions callable service is called before create_thread_environment (BPX1CTE), POSIX process initialization is implicitly performed, but the default assembler language environment manager is established for the process.

Syntax Conventions for the Callable Services

A callable service is a programming interface that uses the CALL macro to access system services. To code a callable service, code the CALL macro followed by the name of the callable service and a parameter list. A syntax diagram for a callable service follows.

function_name			
parm_1			
parm_2			
return_value			
return_code			
reason_code			

This format does not show the assembler column dependance (columns 1, 10, 16, and 72) or parameter list options (VL and MF). The exact syntax is shown in the examples in <u>"Reentrant Entry Linkage" on page</u> 551.

Considerations for coding callable services are:

- You must code all the parameters in the parameter list because parameters are positional in a callable service interface. That is, the function of each parameter is determined by its position with respect to the other parameters in the list. Omitting a parameter, therefore, assigns the omitted parameter's function to the next parameter in the list.
- You must place values explicitly into all supplied parameters, because callable services do not set defaults.

Function_Name

The name that assembler understands is the name of an entry point in the form BPX1xxx, where xxx is a three-character symbol unique to the service.

This entry point is a stub routine, bound into your program at module build time, for a CMS Callable Services Library (CSL) routine.

Parm Parameters

The parameters *parm_1*, *parm_2*, and so on, are placeholders for variables that may be part of a service's syntax.

Return_Value

The *return_value* parameter is a common parameter to many callable services. It indicates the success or failure of the service. If the callable service fails, it returns a -1 in the *return_value*. For most successful calls to OpenExtensions services, the return value is set to 0. However, some services, such as <u>"getgrgid (BPX1GGI) – Access the Group Database by ID" on page 117</u> and <u>"getgrnam (BPX1GGN) – Access the Group Database by Name" on page 119</u>, return zeros instead of -1 when the service fails.

Some callable services, such as spawn (BPX1SPN), return a positive return value to indicate success. Other services are unique, such as <u>"_exit (BPX1EXI) — End a Process and Bypass the Cleanup" on page 79</u>, in that they do not return when successful.

Some services do not have a return value, because the services do not fail under normal conditions. System failures, however, may cause those services to fail. In this case, the process that issues the call abends. See "getegid (BPX1GEG) — Get the Effective Group ID" on page 114 for an example.

Return_Code

The *return_code* parameter is referred to as the **errno** in the POSIX C interface. The *return_code* is returned only if the service fails.

In the callable service description, some of the possible return codes are listed for services that have return codes. The return codes are described in each service if they help describe its function.

Reason codes are listed with the return code that they describe.

All the return codes and their descriptions are found in Appendix A, "Return Codes," on page 487.

Some *return_code* values may occur for any callable service: the OpenExtensions unique return codes. They are not always listed under each callable service. See <u>Appendix A</u>, "Return Codes," on page 487 for a description of each of these.

Reason_Code

The *reason_code* parameter usually accompanies the *return_code* value when the callable service fails. It further defines the return code. Reason codes do not have a POSIX equivalent.

All the reason codes and their descriptions are found in <u>Appendix B</u>, "Reason Codes," on page 495. Reason codes are listed both alphabetically by name and numerically by value. The value is the lower half of the reason code.

Linkage Conventions for the Callable Services

Callers must use the following linkage conventions for all OpenExtensions callable services:

- Register 1 is set up by the CALL macro with the address of a parameter list, which is a list of consecutive words, each containing the address of a parameter to be passed. The last word in this list must have a 1 in the high-order (sign) bit.
- Register 14 is set up by the CALL macro; it contains the return address.
- Register 15 is set up by the CALL macro; it contains the entry point address of the service stub being called.

The OpenExtensions callable services do not use the contents of any registers other than 1, 14, and 15.

Programming Language Binding Files

CMS provides language binding files that define function entry points and constants used by the OpenExtensions callable services.

VMASMOVM MACRO is the binding file for Assembler. It contains definitions for the VMPOSGNL system event and includes the macros listed in <u>Table 1 on page 3</u>.

Macro	Function
BPXYACC	Maps flag values for the access (BPX1ACC) service
BPXYAUDT	Maps flag values for the chaudit (BPX1CHA) and fchaudit (BPX1FCA) services
BPXYBRLK	Maps the byte range lock request for the fcntl (BPX1FCT) service
BPXYCID	Maps the response structure for the getclientid (BPX1GCL) service
BPXYCONS	Defines constants used by OpenExtensions services
BPXYCW	Defines serialization constants used by OpenExtensions services
BPXYDIRE	Maps directory entries for the readdir (BPX1RDD) service
BPXYERNO	Defines component return and reason codes
BPXYFCTL	Maps command values and flags for the fcntl (BPX1FCT) service
BPXYFTYP	Defines file types
BPXYGIDN	Maps data returned for the getpwnam (BPX1GPN) and getpwuid (BPX1GPU) services
BPXYGIDS	Maps data returned for the getgrnam (BPX1GGN) and getgrgid (BPX1GGI) services
BPXYINHE	Maps the spawn (BPX1SPN) inheritance structure
BPXYIOCC	Maps command constants for the w_ioctl (BPX1IOC) service
BPXYIOV	Maps the I/O vector structure used by the readv (BPX1RDV), writev (BPX1WRV), sendmsg (BPX2SMS), and recvmsg (BPX2RMS) services
BPXYIPCP	Maps interprocess communications permissions
BPXYIPCQ	Maps the w_getipc (BPX1GET) data structure
BPXYMNT	Maps the modes for the mount (BPX1MNT) service
BPXYMODE	Maps the mode constants of the file services
BPXYMSG	Maps interprocess communications message queues
BPXYMSGF	Maps the message flags used by the send (BPX1SND), recv (BPX1RCV), sendmsg (BPX2SMS), and recvmsg (BPX2RMS) services
BPXYMSGH	Maps the message header used by the sendmsg (BPX2SMS) and recvmsg (BPX2RMS) services
BPXYMTM	Maps the modes for the mount (BPX1MNT) and umount (BPX1UMT) services
BPXYOPNF	Maps flag values for the fcntl (BPX1FCT) and open (BPX1OPN) services
BPXYPCF	Defines command values for the pathconf (BPX1PCF) and fpathconf (BPX1FPC) services
BPXYPGPS	Maps the response structure for the w_getpsent (BPX1GPS) service
BPXYPPSD	Maps signal delivery data
BPXYPTAT	Maps attributes for the pthread services
BPXYPTXL	Maps the parameter list for the pthread services

Table 1. OpenExtensions Assembler Macros

Macro	Function
BPXYSEEK	Defines constants for the lseek (BPX1LSK) service
BPXYSEL	Maps data structures and constants for the select/selectex (BPX1SEL) service
BPXYSELT	Maps the timeout value for the select/selectex (BPX1SEL) service
BPXYSEM	Maps interprocess communications semaphores
BPXYSHM	Maps interprocess communications shared memory segments
BPXYSIGH	Defines signal constants
BPXYSINF	Maps the wait-extension (BPX1WTE) Siginfo_t structure
BPXYSOCK	Maps the SOCKADDR data structure and constants used by socket-related services
BPXYSSTF	Maps the response structure for the fstatvfs (BPX1FTV), statvfs (BPX1STV), and w_statvfs (BPX1STF) services
BPXYSTAT	Maps the response structure for the stat (BPX1STA) service
BPXYTIMS	Maps the response structure for the times (BPX1TIM) service
BPXYTIOS	Maps the termios structure
BPXYUTSN	Maps the response structure for the uname (BPX1UNA) service
BPXYVM5	Defines function code values for the openvmf (BPX1VM5) service
BPXYVM6	Defines function code values for the setopen (BPX1VM6) service
BPXYVM7	Defines function code values for the openvmf7 (BPX1VM7) service
BPXYWAST	Maps the wait status word

Table 1. OpenExtensions Assembler Macros (continued)

VMREXOVM COPY is the binding file for REXX. It includes the definitions for the VMPOSGNL system event as well as the constants defined by the macros listed for VMASMOVM MACRO. However, no equivalent to the DSECT mappings defined by those macros is provided in VMREXOVM. REXX applications should use the parse and substr instructions to interpret the contents of buffers returned by OpenExtensions callable services.

The **VMCOVM H** file is also provided for C. It contains definitions for the VMPOSGNL system event, but it does not include bindings for the OpenExtensions callable services. The POSIX bindings can be used for C applications.

Invocation from REXX Procedures

Callers from REXX must use the REXX mechanism for calling routines from a Callable Services Library (CSL). A subcommand environment called OPENVM is provided to make invocation of these callable services look like other requests for host functions. After addressing the OPENVM subcommand environment, the services are invoked by specifying the routine name followed by the parameters. In addition, the OPENVM language binding file that defines REXX variables used by the OpenExtensions services should be included by using the APILOAD function. An example of a REXX invocation of one of the callable services follows.

```
trace R /* *** Show results of each command. *** */
call apiload 'VMREXOVM'
/* Change the working directory */
pathname = '/home/myfiles'
plength = length(pathname)
address OPENVM
```

Parameter Descriptions for Callable Services

All the parameters of the OpenExtensions callable services described in this book are **required** positional parameters. When you call the service, you must specify all the parameters in the order listed.

Note: Some parameters do not require values and allow you to substitute zeros for the parameter. The descriptions of the parameters identify those that can be replaced by zeros, and when to do so.

The description of each parameter begins with the three-part notation:

(usage,type,length)

In this notation:

usage

is one of the following, indicating how the variable is used by the called function:

input

You must supply a value for the parameter in the call.

output

The service returns a value in the parameter when the call is finished.

input/output

The same parameter is used to supply a value to the service and return a value from the service.

type

is one of the following, indicating the type of data the parameter contains:

INT

Signed binary integer

CHAR

Character string

PTR

Pointer to the data described by the next parameter

length

is the length of the variable, specified as one of the following:

- The number of bytes or characters (depending on the data type)
- The number of equal-length elements in an array
- The name of another parameter that specifies the number of bytes, characters, or elements.

Call Parameter Lists

Every callable service is called with a parameter list. As shown in Figure 1 on page 6, when a service is called:

- Register 1 points to a parameter address list.
- Each field in the parameter address list points to a field containing a parameter.
- The "parameter list" is the set of those parameters, however they are arranged in storage. The last parameter pointer in the list must have the high-order bit set to 1.

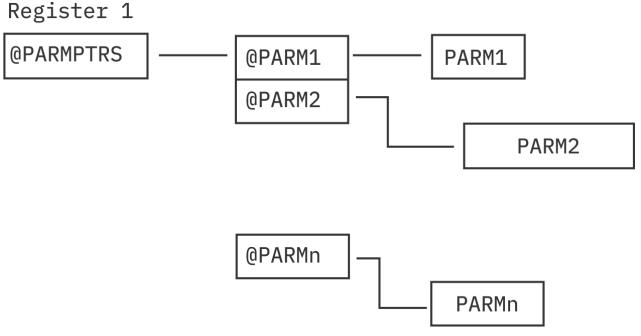


Figure 1. Call Parameter List

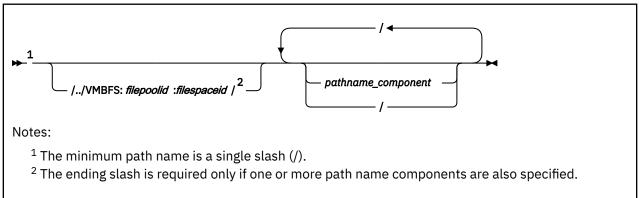
Understanding Byte File System (BFS) Path Name Syntax

All OpenExtensions Byte File System (BFS) objects (files, directories, and so on) are identified through path names. A path name has an optional beginning slash, followed by one or more path name components separated by slashes. A path name component is a string of characters used to identify a BFS object.

A BFS path name may represent a file system accessed through the Network File System (NFS). The NFS file system may be on a remote or local system, which may be VM or non-VM. The mount (BPX1MNT) service or the OPENVM MOUNT command links an NFS file system to a BFS path name, enabling it to be used on most commands and interfaces that accept BFS path names.

The BFS path name identifier is shown as one word, *pathname*, when it depicts a specific path name variable.

Format



Parameters

/../VMBFS

is a keyword string that indicates a **fully qualified VM byte file system root**, which identifies the byte file system in which the specified object resides. The VMBFS keyword is not case sensitive.

: (colon)

is a separator that must be specified following the VMBFS keyword and the *filepoolid*.

filepoolid

is the name of the file pool that contains the byte file system. The file pool name can be up to eight characters long. The first character must be alphabetic, but the remaining characters can be alphabetic or numeric. This name is not case sensitive.

filespaceid

is the name of the file space in which the byte file system resides. The file space ID can be up to eight characters long. This name is not case sensitive.

/ (slash)

is a separator that must be specified after the *filespaceid* if path name components are specified. The slash must also be specified between path name components.

When / is specified as a single-character path name, it indicates the root (top) directory of the currently-mounted byte file system.

pathname_component

is the name of an object in the BFS hierarchy. A path name component may be 1-255 characters in length. The slash character (/) and the null character (X'00') are not valid within a path name component. If multiple path name components are specified, they must be separated by slashes. All path name components prior to the last one specified are interpreted as directory names in the hierarchy. The last path name component, if not followed by a slash, may or may not be a directory. When the last path name component is followed by a slash, it is always interpreted as a directory.

Path name component names are case sensitive.

Usage Notes

- 1. A byte file system may be enrolled in the same file pool as other byte file systems and SFS users.
- 2. In the OpenExtensions environment, all byte file systems are uniquely identified with the / . . / vmbfs: *filepoolid*: *filespaceid* construct.
- 3. Path names can be specified in several ways:
 - When the first character of the path name is not a slash, the path name is known as a **relative path name**. The search for the file starts at the working directory. To establish the working directory, use the chdir (BPX1CHD) service or the OPENVM SET DIRECTORY command. To find the value of the current working directory, use the getcwd (BPX1GCW) service or the OPENVM QUERY DIRECTORY command.
 - When / . . / vmbfs: *filepoolid*: *filespaceid* is specified at the start of a path name, it is referred to as a **fully qualified path name**. The file is searched for in the byte file system, which is defined as file space *filespaceid* in file pool *filepoolid*. The byte file system does not need to be explicitly mounted.
 - When the path name starts with a slash (but not / . . / vmbfs: *filepoolid*: *filespaceid*), the path name is known as an **absolute path name**. The search for the file starts from the root of the currently mounted byte file system. The root directory can be established by using the mount (BPX1MNT) service or the OPENVM MOUNT command, or by the POSIXINFO FSROOT statement in your CP directory entry. To find the value of the root directory, use the uname (BPX1UNA) service or the OPENVM QUERY MOUNT command.

See z/VM: OpenExtensions Commands Reference for more information on OPENVM commands.

- 4. The entire path name must be in the range of 1-1023 characters. Individual path name components cannot exceed 255 characters. All characters are valid within a path name, with the following restrictions:
 - The null character (X'00') is not permitted within a path name.
 - A slash (/) is interpreted as the delineator of a path name component.

For an application to be portable to the broadest set of environments, POSIX standards suggest that the application restrict the path name as follows:

- Do not exceed 14 characters for any path name component.
- Use only these characters:

A-Z

Uppercase alphabetic

a-z

Lowercase alphabetic

0-9

Numeric

Period

_____ Underscore

-

Dash

- 5. Path name components are case sensitive. Note that Abc, abC, and ABC are valid unique path name components.
- 6. Specifying a path name that begins with exactly two slashes (//) is not permitted; the request will be rejected. A path name that begins with a single slash or three or more slashes is accepted.
- 7. There are two path name components (file names) that have special meaning during path name resolution. These are:

The path name component consisting of the single dot character (.). When dot is encountered in the path name, it refers to the directory specified by the preceding path name component.

Some dot (.) examples:

a. If you specified a path name of:

/joes/recipes/./pie

It would be equivalent to:

/joes/recipes/pie

b. If you specified a path name of:

./joes

It would be equivalent to:

joes

The path name component consisting of two dot characters (..). When dot dot is encountered in the path name, it refers to the parent directory of its predecessor. As a special case, in the root directory, dot dot refers to the root directory itself. The construct /../vmbfs:*filepoolid:filespaceid*, as described above, is the only exception.

Some dot dot (..) examples:

a. If you had previously set your working directory (using chdir or OPENVM SET DIRECTORY) to:

/joes/recipes/

and you specified a relative path name of .../tools, this would be equivalent to specifying an absolute path name of:

/joes/tools

b. If you are working in /bin/util/src, and you want to go to /bin/util, you can enter:

openvm set directory ..

c. If you are working in /u/rexx/prog/src, and you want to refer to the file test in the directory /u/rexx/appl/examples, you could use the following path name to refer to that file:

../../appl/examples/test

Understanding Network File System (NFS) Path Name Syntax

The Network File System (NFS) path name identifies a file system or directory accessed through NFS. It may be on a remote or local system, which may be VM or non-VM.

Format

► //NFS: foreign_host directory_name		
	,serveroptions	

Parameters

/../NFS

is a keyword string that indicates the specified path name is a fully-qualified remote file system, accessed by way of a Network File System server. The NFS keyword is not case sensitive.

: (colon)

is a separator that must be specified following the NFS keyword.

foreign_host

identifies the name of the foreign host. Specify *foreign_host* using an internet host name or a dotted-decimal address. This name is not case sensitive.

/ (slash)

is a separator that must be specified following the *foreign_host*.

directory_name

identifies the file system or directory to be mounted. The format of *directory_name* is dependent upon the operating system running at the site identified by *foreign_host*. This name may be case sensitive.

serveroptions

are NFS server MOUNT options, which depend upon the NFS server at *foreign_host*.

The delimiter between *directory_name* and *serveroptions* is defined by the remote host. Typically a comma is used.

Unexpected results may occur if the user name, UID, or GID information you specify in *serveroptions* is not consistent with what the NFS client uses. See the NETRC, USERID, and ANONYMOUS parameters of the OPENVM MOUNT command in the *z/VM: OpenExtensions Commands Reference* for information about how the NFS client determines which UNIX-style credentials are used on the request. If those credentials are not consistent with what the NFS server is using, you may have problems with some operations such as file creation.

Usage Notes

1. The *directory_name* portion of the NFS path name is generally case sensitive. VM's minidisk file system and Shared File System are exceptions to this rule.

Mapping Macros

Mapping macros map the parameter options, constants, and data returned in many OpenExtensions callable services. Most of the mapping macros can be expanded with or without a DSECT statement. The invocation operand DSECT=YES is the default. The macros are described in <u>Chapter 3, "Mapping Macro</u> Descriptions," on page 409.

Examples

The description of each callable service includes an invocation example. These examples follow the rules of reentrancy. They use DSECT=NO and place the variables in the program's dynamic storage DSECT, which is allocated upon entry. The declaration for all local variables used in an example follows the example.

Reentrant Coding versus Nonreentrant Coding: See <u>"Example" on page 395</u> for an example of the w_getpsent (BPX1GPS) service using reentrant code. Compare this example with an example of nonreentrant code for the same service in <u>"Nonreentrant Entry Linkage" on page 553</u>, and note the following:

- · Placement of the standard 18-word register save area
- Use of program/dynamic storage base registers
- @DYNAM DSECT in the reentrant version
- Different forms of the CALL macro
- Several variables (such as, PGPSCONTTYBLEN) that are initialized by the assembler in the nonreentrant version (see <u>"BPXYPGPS Map the Response Structure for the w_getpsent Service" on page 449</u> for the *DC*s), and at execution time with moves and stores in the reentrant version.

Callable Service Failures

When a typical application receives an unexpected return code from a callable service, it usually exits the application. If an application is written to handle or manage unexpected errors, you need to understand the following information.

Services can fail for a number of reasons: bugs in the system, user code causing failure return codes, or abend conditions. Depending on when the failure occurs in the service path, the requested function may or may not have been performed. For example, if the application provides an address for a file descriptor that does not exist, the open service (BPX1OPN) completes the open processing and then fails on the return path when trying to set the file descriptor. If an EFAULT return code is returned, the user may assume the file was not opened, even though it is.

If the return value parameter is not in valid storage, the services can complete successfully yet not return normally to the caller. Since the service cannot set the return value, it abends. It is possible for the C runtime library to convert the return value into a **SIGABND** or **SIGSEGV** signal that can be caught and handled by the user signal action defined in sigaction. The user needs to be aware that functions that abend in this way may have completed their processing. For example, a call to sigaction could modify the state of signal information and then fail on the return to the caller; in this case, the caller should not make any assumptions about the state of the signal environment.

Authorization

Users authorized to perform special functions are defined as having *appropriate privileges*, and they are called *superusers*. This corresponds to the user's process having an effective user ID of zero or the user's virtual machine having file pool administration authority for the applicable file pool server. For more information about POSIX user database concepts, see *z/VM: OpenExtensions User's Guide*.

Chapter 2. Callable Service Descriptions

This section describes each of the OpenExtensions callable services. The services are arranged in alphabetical order.

If you are unfamiliar with the conventions used to describe the system calls, refer to <u>Chapter 1</u>, "Invocation Details for Callable Services," on page 1.

accept (BPX1ACP) — Accept a Connection Request from a Client Socket

BPX1ACP

socket_descriptor sockaddr_length sockaddr return_value return_code reason_code

Purpose

Use the accept (BPX1ACP) service to allow a server to accept a connection request from a client. The service extracts the first connection on the queue of pending connections, creates a new socket with the same properties as the specified socket, and allocates a new descriptor for that socket. If there are no connections pending, the service either blocks until a connection request is received, or fails with an EWOULDBLOCK return code, depending on whether the specified socket is marked as blocking or nonblocking.

Parameters

socket_descriptor

(input,INT,4) is a variable for specifying the descriptor of the accepting (server) socket.

sockaddr_length

(input/output,INT,4) is a variable for specifying the length of the *sockaddr* parameter. The length should be less than 4096 bytes (4KB). On output, the service updates this field with the length of the client address returned in *sockaddr*. If you do not want the client address, specify 0 for this parameter.

sockaddr

(output,CHAR,*sockaddr_length*) is a variable where the service returns the SOCKADDR structure containing the socket address of the connecting client. The format of the socket address is determined by the domain in which the client resides. This field is mapped by the BPXYSOCK macro. See <u>"BPXYSOCK – Map the SOCKADDR Structure and Constants for Socket-Related Services" on page 465.</u>

return_value

(output,INT,4) is a variable where the service returns the new socket descriptor if the request is successful, or -1 if it is not successful.

return_code

(output,INT,4) is a variable where the service stores the return code. A return code is returned only if *return_value* is -1.

reason_code

(output,INT,4) is a variable where the service stores the reason code. A reason code is returned only if *return_value* is -1.

Usage Notes

1. The socket descriptor passed as input refers to a socket that was created with the socket (BPX1SOC) service, bound to an address with the bind (BPX1BND) service, and has successfully issued a call to the listen (BPX1LSN) service.

Before calling accept (BPX1ACP), you can find out if the socket has any connections pending by doing a read select with the select (BPX1SEL) service.

2. In order for a socket address to be returned for a UNIX domain socket, the client application doing the connect must bind a unique local name to the socket using the bind (BPX1BND) service before running the connect (BPX1CON) service.

Example

The following code accepts a connect request from a client. SOCKDESC was previously set by a call to socket (BPX1SOC). A bind (BPX1BND) and a listen (BPX1LSN) must also have been previously done. The SOCKADDR structure was built by the call to bind (BPX1BND). This example follows the rules of reentrancy. For linkage information, see <u>Appendix D</u>, "Reentrant and Nonreentrant Linkage Examples," on page 551. For the data structure, see <u>"BPXYSOCK – Map the SOCKADDR Structure and Constants for Socket-Related Services</u>" on page 465.

CALL	BPX1ACP,	Accept a socket connect request	+
	(SOCKDESC,	Input: Socket descriptor	+
	=A(SOCK#LEN+SOCK_SUN#	LEN), Input: Length - Sockaddr	+
	SOCKADDR,	Output: Sockaddr structure	+
	RETVAL,	Return value: Socket descr or -1	+
	RETCODE,	Return code	+
	RSNCODE),	Reason code	+
	VL,MF=(E,PLIST)		-
L R2	,RETVAL		
ST R2	,SOCKDES2	Store the new socket descriptor	

Return Codes and Reason Codes

This service can return the following return codes:

Return Code	Explanation
EBADF	An incorrect file descriptor was specified. The following reason codes can accompany this return code: JRFileDesNotInUse, JRFileNotOpen.
ECMSPFSPERM	The physical file system encountered a system error. The following reason code can accompany this return code: JRInvalidVnode.
EINTR	A signal interrupted the accept service before any connections were available. The following reason code can accompany this return code: JRSignalReceived.
EINVAL	One of the input parameters was incorrect. The following reason codes can accompany this return code: JRNegativeValueInvalid, JRSocketCallParmError.
	The socket is not accepting connections. A listen must be done prior to the accept. The following reason code can accompany this return code: JRListenNotDone.
EIO	There has been a network or transport failure. The following reason code can accompany this return code: JRPrevSockError.
ENOBUFS	A buffer could not be obtained.
ENOTSOCK	<i>socket_descriptor</i> does not refer to a valid socket descriptor. The following reason code can accompany this return code: JRMustBeSocket.
EOPNOTSUPP	The socket type of the specified socket does not support accepting connections.
EWOULDBLOCK	The socket file descriptor is marked nonblocking, and no connections are present to be accepted.

For a complete list of return codes for OpenExtensions callable services, see <u>Appendix A</u>, "<u>Return Codes</u>," <u>on page 487</u>. For a complete list of reason codes for OpenExtensions callable services, with explanations and required actions, see <u>Appendix B</u>, "<u>Reason Codes</u>," on page 495.

Related Services

Other callable services related to this service are:

- "bind (BPX1BND) Bind a Unique Local Name to a Socket Descriptor" on page 20
- "connect (BPX1CON) Establish a Connection Between Two Sockets" on page 57
- <u>"listen (BPX1LSN) Prepare a Server Socket to Queue Incoming Connection Requests from Clients" on</u>
 <u>page 152</u>
- "select/selectex (BPX1SEL) Select on File Descriptors and Message Queues" on page 258
- "socket (BPX1SOC) Create a Socket" on page 330

access (BPX1ACC) - Determine If a File Can Be Accessed

BPX1ACC

pathname_length pathname access_mode return_value return_code reason code

Purpose

Use the access (BPX1ACC) service to determine whether you can access a file. You identify the file by its path name.

Parameters

pathname_length

(input,INT,4) is a variable for specifying the length of the *pathname* parameter.

pathname

(input,CHAR,*pathname_length*) is a variable for specifying the path name of the file to be checked for accessibility. See "Understanding Byte File System (BFS) Path Name Syntax" on page 6.

access_mode

(input,INT,4) is a variable for specifying the accessibility to be tested. This variable is mapped by the BPXYACC macro. See <u>"BPXYACC – Map Flag Values for the access Service" on page 412</u>. The values for the variable are:

Value	Meaning
ACC_F_OK	Test for file existence.
ACC_R_OK	Test for permission to read.
ACC_W_OK	Test for permission to write.
ACC_X_OK	Test for permission to execute or search

return_value

(output,INT,4) is a variable where the service returns 0 if the request completes successfully (the file exists or access is permitted), or -1 if the request is not successful or the file cannot be accessed in the specified way.

return_code

(output,INT,4) is a variable where the service stores the return code. A return code is returned only if *return_value* is -1.

reason_code

(output,INT,4) is a variable where the service stores the reason code. A reason code is returned only if *return_value* is -1.

Usage Notes

- 1. Testing for file permissions is based on the real user ID (UID) and real group ID (GID), not the effective UID or effective GID of the calling process.
- 2. The caller can test for the existence of a file, or for access to the file, but not both.

- 3. In testing for permission, the caller can test for any combination of read, write, and execute permission. If the caller is testing a combination of permissions, the return value indicates failure if any one of the accesses is not permitted.
- 4. If the caller has appropriate privileges, the access test is successful even if the permission bits are off, except when testing for execute permission. When the caller tests for execute permission, at least one of the execute permission bits must be on for the test to be successful.

Example

The following code determines if file **/usr/inv/network.t** can be accessed. This example follows the rules of reentrancy. For linkage information, see <u>Appendix D</u>, "Reentrant and Nonreentrant Linkage Examples," <u>on page 551</u>. For the data structure, see <u>"BPXYACC – Map Flag Values for the access Service" on page 412</u>.

```
BUFFERA(18),=CL18'/usr/inv/network.t'
BUFLENA,=F'18'
ACC(ACC#LENGTH),ACC
MVC
MVC
XC
MVI
      ACCINTENTFLAGS, ACC_R_OK+ACC_W_OK Read & write access
SPACE
                     Determine accessibility of a file +
Input: Pathname length +
Input: Pathname +
Input: Access, BPXYACC +
Return value: 0 or -1 +
Return code +
CALL BPX1ACC.
        (BUFLENA,
        BUFFERA,
        ACC,
        RETVAL,
        RETCODE, Return code
RSNCODE), Reason code
VL,MF=(E,PLIST) ------
                                                                                      +
                                                     SPACE
        ,
R15,B'1111',RETVAL Set condition code for RETVAL
PSEUDO Branch if RETVAL is zero
ICM
B7
        RETCODE, =A(EACCES)
CLC
                                      Compare RETCODE to EACCES
ΒE
        PSEUD0
                                      Branch if access denied
```

Return Codes and Reason Codes

This service can return the following return codes:

Return Code	Explanation
EACCES	The calling process does not have appropriate permissions to access the file in the ways specified by the <i>access_mode</i> parameter, or the process does not have search permission for some component of the path name.
EINVAL	The <i>access_mode</i> parameter is incorrect.
	Consult the reason code to determine the exact reason the error occurred. The following reason code can accompany this return code: JRInvalidAmode.
ELOOP	A loop exists in symbolic links encountered during resolution of the <i>pathname</i> argument. This error is issued if more than 8 symbolic links are detected in the resolution of the path name.
ENAMETOOLONG	The path name is longer than 1023 characters, or some component of the path name is longer than 255 characters. CMS does not support name truncation.
ENOENT	No file named <i>pathname</i> was found, or no path name was specified.
	Consult the reason code to determine the exact reason the error occurred. The following reason code can accompany this return code: JRFileNotThere.
ENOTDIR	Some component of the path name is not a directory.

Return Code Explanation EROFS The access_mode parameter is testing for write access to a read-only file system. Consult the reason code to determine the exact reason the error occurred. The following reason code can accompany this return code: JRReadOnlyFS.

For a complete list of return codes for OpenExtensions callable services, see <u>Appendix A</u>, "Return Codes," <u>on page 487</u>. For a complete list of reason codes for OpenExtensions callable services, with explanations and required actions, see Appendix B, "Reason Codes," on page 495.

Related Services

Other callable services related to this service are:

- "chmod (BPX1CHM) Change the Mode of a File or Directory by Path Name" on page 28
- "open (BPX1OPN) Open a File" on page 181
- "stat (BPX1STA) -- Get Status Information about a File by Path Name" on page 340.

alarm (BPX1ALR) — Set an Alarm

BPX1ALR

seconds

return_value

Purpose

Use the alarm (BPX1ALR) service to generate a SIGALRM signal after a specified number of seconds have elapsed. The SIGALRM signal delivery is directed to the calling thread.

Parameters

seconds

(input,INT,4) is a variable for specifying an unsigned value which is the minimum number of seconds to pass between receipt of this request and generation of the SIGALRM signal. If zero is specified, any outstanding alarm request is canceled; no new alarm interval is set. Processor scheduling delays can cause the delivery of the SIGALRM signal to occur after the desired time.

return_value

(output,INT,4) is a variable where the service stores an unsigned return value. If there is a previous alarm request with time remaining, the service returns a nonzero value that is the number of seconds until the previous request would have generated a SIGALRM signal. The return value is rounded to the nearest second except when the time remaining is less than a half second. When the remaining time is less than a half second and greater than zero, the return value is set to 1. If there is no previous alarm request with time remaining, the return value is set to 0.

Usage Notes

- 1. The access (BPX1ACC) service is always successful, and no return value is reserved to indicate an error.
- 2. An abend is generated when failures are encountered that prevent the access (BPX1ACC) service from completing successfully.
- 3. Alarm requests are not stacked; only one SIGALRM generation is scheduled in this manner. If SIGALRM was not generated, the call reschedules the time that SIGALRM is generated.

Characteristics and Restrictions

See Appendix E, "The Relationship of OpenExtensions Signals to Callable Services," on page 557.

Example

The following code schedules an alarm in 5 seconds. This example follows the rules of reentrancy. For linkage information, see Appendix D, "Reentrant and Nonreentrant Linkage Examples," on page 551.

```
MVC SECONDS,=F'5'
SPACE,
CALL BPX1ALR,
(SECONDS,
RETVAL),
VL,MF=(E,PLIST)
```

Schedule Alarm + Input: Time before SIGALRM + Return value: 0 or -1 +

VM-Related Information

Both the alarm service, BPX1ALR, and the sleep service, BPX1SLP, use CMS Application Multitasking Timer Services. If the task invokes TimerStopAll, any outstanding timers set by the alarm or sleep service will also be canceled.

If a timer set by the alarm or sleep service is canceled (using TimerStopAll) or expires, both a SIGALRM signal is generated and a VMTIMER event is signalled. See <u>z/VM: CMS Application Multitasking</u> for more information on TimerStopAll and the VMTIMER event.

Related Services

- <u>"exec (BPX1EXC) Run a Program" on page 72</u>
- "sigaction (BPX1SIA) Examine or Change a Signal Action" on page 315
- "sigprocmask (BPX1SPM) Examine or Change a Thread's Signal Mask" on page 321
- "sleep (BPX1SLP) Suspend Execution of a Process for an Interval of Time" on page 328
- "spawn (BPX1SPN) Spawn a Process" on page 333.

bind (BPX1BND) — Bind a Unique Local Name to a Socket Descriptor

BPX1BND

socket_descriptor sockaddr_length sockaddr return_value return_code reason_code

Purpose

Use the bind (BPX1BND) service to bind a unique local name to a socket descriptor.

Parameters

socket_descriptor

(input,INT,4) is a variable for specifying the descriptor of the socket to be bound.

sockaddr_length

(input,INT,4) is a variable for specifying the length of the *sockaddr* parameter.

sockaddr

(input,CHAR,*sockaddr_length*) is a variable for specifying the SOCKADDR structure that contains the name to be bound to the socket descriptor. The format of SOCKADDR is determined by the domain in which the socket descriptor was created. SOCKADDR is mapped by the BPXYSOCK macro. See <u>"BPXYSOCK – Map the SOCKADDR Structure and Constants for Socket-Related Services" on page</u> 465.

return_value

(output,INT,4) is a variable where the service returns 0 if the request is successful, or -1 if it is not successful.

return_code

(output,INT,4) is a variable where the service stores the return code. A return code is returned only if *return_value* is -1.

reason_code

(output,INT,4) is a variable where the service stores the reason code. A reason code is returned only if *return_value* is -1.

Usage Notes

- 1. An application can retrieve the assigned socket name with the getsockname service.
- 2. Sockets in the AF_UNIX domain create a name in the file system that must be deleted by the application (using unlink) when it is no longer needed.
- 3. For SOCKADDR to be returned on an accept request for an AF_UNIX domain socket, the client application doing the connect must bind a unique local SOCKADDR to the socket with the bind request before issuing the connect request.
- 4. Server applications issue the bind request to register their addresses with the system. Both connection and connectionless servers must do this before accepting requests from clients.
- 5. For AF_INET or AF_INET6, the user must have appropriate privileges to bind to a port in the range from 1 to 1023.

6. For AF_IUCV, the local socket name must be unique within the virtual machine. Only one socket can be bound to a given name. The recommended form of the name contains eight characters, padded with blanks to the right. The eight characters for a connect call executed by a client must exactly match the eight characters passed in the bind call executed by the server.

Example

The following code does a bind to associate a name with a socket. SOCKDESC was previously set by a call to socket (BPX1SOC). This example follows the rules of reentrancy. For linkage information, see <u>Appendix</u> D, "Reentrant and Nonreentrant Linkage Examples," on page 551. For the data structure, see <u>BPXYSOCK</u> — Map the SOCKADDR Structure and Constants for Socket-Related Services" on page 465.

SPACE	,			
MVI	SOCK LEN,12	Store the length of the address		
MVI	SOCK_FAMILY,AF_UNIX	Set the domain to AF_UNIX		
MVC	SOCK_SUN_NAME(12),=CL12	2'/tmp/socket1' Set the name		
CALL	BPX1BND,	Bind a name to a socket	+	
	(SOCKDESC,	Input: Socket Descriptor	+	
	SOCK#LEN+SOCK_SUN#LEN,	Input: Length - Sockaddr	+	
	SOCKADDR,	Input: Sockaddr structure	+	
	RETVAL,	Return value: 0 or -1	+	
	RETCODE,	Return code	+	
	RSNCODE),	Reason code	+	
	VL,MF=(E,PLIST)			

Return Codes and Reason Codes

This service can return the following return codes:

Return Code	Explanation
EACCES	For AF_UNIX, the process does not have search permission on a component of the path prefix, or it does not have write access to the directory of the requested name.
	For AF_INET or AF_INET6, permission denied. A user that is not in the obeylist attempts to bind to a port between 0-1023 when RESTRICTLOWPORTS has been specified on the ASSORTEDPARMS statement. Or, a user attempts to bind to a port that has previously been reserved using a PORT statement in the TCP/IP configuration file or through obeyfile processing.
EADDRINUSE	For AF_INET, AF_INET6, and AF_IUCV, the specified address is already in use.
EAFNOSUPPORT	The address family specified in the address structure is not supported.
EBADF	The socket descriptor is incorrect. The following reason codes can accompany this return code: JRFileDesNotInUse, JRFileNotOpen.
EDESTADDRREQ	A destination address is required. The following reason code can accompany this return code: JRSocketCallParmError.
EINVAL	One of the input parameters is incorrect. The following reason codes can accompany this return code: JRSocketCallParmError, JRSockNoname.For AF_UNIX, the following reason codes can accompany this return code: JREndingSlashExtLink, JRNFSNotallowed, JRInvalidExtLinkLen
EIO	There has been a network or transport failure. The following reason code can accompany this return code: JRPrevSockError.
ENOBUFS	A buffer could not be obtained.
ENOTSOCK	<i>socket_descriptor</i> does not refer to a valid socket descriptor. The following reason code can accompany this return code: JRMustBeSocket.
EPERM	The user is not permitted to bind to the specified port. The following reason code can accompany this return code: JRUserNotPrivileged.

bind (BPX1BND)

The following are for AF_UNIX only:

Return Code	Explanation
EEXIST	The file or socket already exists. The following reason code can accompany this return code: JRExtFileAlreadyExists
EIO	An I/O error occurred.
ELOOP	Too many symbolic links were encountered in translating the path name in <i>sockaddr</i> .
ENAMETOOLONG	A component of a path name exceeded NAME_MAX characters, or an entire path name exceeded PATH_MAX characters.
ENOENT	The AF_UNIX path name is not valid. The following reason code can accompany this return code: JRFileNotThere
ENOTDIR	A component of the path prefix of the path name in <i>sockaddr</i> is not a directory.
EROFS	The name would reside on a read-only file system. The following reason code can accompany this return code: JRReadOnlyFS

For a complete list of return codes for OpenExtensions callable services, see <u>Appendix A</u>, "Return Codes," <u>on page 487</u>. For a complete list of reason codes for OpenExtensions callable services, with explanations and required actions, see Appendix B, "Reason Codes," on page 495.

Related Services

- "accept (BPX1ACP) Accept a Connection Request from a Client Socket" on page 12
- "connect (BPX1CON) Establish a Connection Between Two Sockets" on page 57
- "getsockname/getpeername (BPX1GNM) Get the Name of a Socket or Peer" on page 136
- <u>"listen (BPX1LSN) Prepare a Server Socket to Queue Incoming Connection Requests from Clients" on</u> page 152
- "socket (BPX1SOC) Create a Socket" on page 330

chaudit (BPX1CHA) — Change Audit Flags for a File by Path Name

BPX1CHA

pathname_length pathname audit_flags option_code return_value return_code reason_code

Purpose

Use the chaudit (BPX1CHA) service to change the types of access to a file to be audited for the external security manager (ESM). You identify the file by its path name.

For the corresponding service using a file descriptor, see <u>"fchaudit (BPX1FCA)</u> — Change Audit Flags for a File by Descriptor" on page 81.

Parameters

pathname_length

(input,INT,4) is a variable for specifying the length of the *pathname* parameter.

pathname

(input,CHAR,*pathname_length*) is a variable for specifying the path name of the file for which auditing is to be changed. See "Understanding Byte File System (BFS) Path Name Syntax" on page 6.

audit_flags

(input,INT,4) is a variable for specifying the access to be audited. This variable is mapped by the BPXYAUDT macro. See <u>"BPXYAUDT – Map Flag Values for the chaudit and fchaudit Services" on page</u> 413. Valid values for this variable include any combination of the following:

Value	Meaning
AUDTREADFAIL	Audit failing read requests.
AUDTREADSUCCESS	Audit successful read requests.
AUDTWRITEFAIL	Audit failing write requests.
AUDTWRITESUCCESS	Audit successful write requests.
AUDTEXECFAIL	Audit failing execute or search requests.
AUDTEXECSUCCESS	Audit successful execute or search requests.

option_code

(input,INT,4) is a variable for specifying whether you are changing the auditing for the user or for the security auditor. This variable can have the following values:

0

The user's auditing is being changed.

1

The security auditor's auditing is being changed.

return_value

(output,INT,4) is a variable where the service returns 0 if the request is successful, or -1 if it is not successful.

return_code

(output,INT,4) is a variable where the service stores the return code. A return code is returned only if *return_value* is -1.

reason_code

(output,INT,4) is a variable where the service stores the reason code. A reason code is returned only if *return_value* is -1.

Usage Notes

- Audit flags are stored with every object in the Byte File System. They are intended for use by an External Security Manager (ESM) and are not used by native BFS server security or auditing functions. You can use the chaudit (BPX1CHA) service to change any of the audit flags, even when there is no ESM installed. However, because native BFS does not use the audit flags, they have no effect on security or auditing if no ESM is installed.
- 2. When no ESM is installed, the authority required to use this service is defined as follows:
 - To change the user audit flags, the user must be either a superuser or the owner of the file.
 - To change the auditor audit flags, the user must be a superuser.
- 3. When an ESM is installed, the authority requirements to use this service are defined by the ESM. For example, the ESM could define a level of authority called auditor authority, and further declare that auditor authority is required to change the auditor audit flags.

Example

The following code changes the audit flags for the file identified by path name. This example follows the rules of reentrancy. For linkage information, see <u>Appendix D</u>, "Reentrant and Nonreentrant Linkage <u>Examples</u>," on page 551. For the data structure, see <u>"BPXYAUDT – Map Flag Values for the chaudit and fchaudit Services</u>" on page 413.

MVC MVC	BUFFERA(18),=CL18'/usi BUFLENA,=F'18'	r/inv/ne	etwork.t'	
MVI	AUDTREADACCESS, AUDTREA	ADFAIL		
MVI	AUDTWRITEACCESS, AUDTWR			
	AUDTEXECACCESS, AUDTEXE			
	AUDTRSRV,0			
SPACE	,			
CALL	BPX1CHA,	Change	audit	+
	(BUFLENA,	Input:	Pathname length	+
	BUFFERA,	Input:	Pathname	+
	AUDT,	Input:	Audit flags, BPXYAUDT	+
	=F'0',	Input:	0 user, 1 security auditor	+
	RETVAL,	Return	value: 0 or -1	+
	RETCODE,	Return	code	+
	RSNCODE),	Reason	code	+
	VL,MF=(E,PLIST)			-

Return Codes and Reason Codes

Return Code

This service can return the following return codes:

Explanation

540050	
EACCES	The calling process does not have search permission for some component of
	the path name.

Return Code	Explanation
EINVAL	The <i>option_code</i> parameter is incorrect.
	Consult the reason code to determine the exact reason the error occurred. The following reason code can accompany this return code: JRBadAuditOption
ELOOP	A loop exists in symbolic links encountered during resolution of the <i>pathname</i> argument. This error is issued if more than 8 symbolic links are detected in the resolution of the path name.
ENAMETOOLONG	The path name is longer than 1023 characters, or a component of the path name is longer than 255 characters. CMS does not support name truncation.
ENOENT	No file named <i>pathname</i> was found, or no path name was specified.
	Consult the reason code to determine the exact reason the error occurred. The following reason code can accompany this return code: JRFileNotThere.
ENOTDIR	A component of the path name is not a directory.
EPERM	The effective UID of the calling process does not match the file's owner UID; or the calling process does not have appropriate privileges; or, if <i>option_code</i> indicated that the auditor audit flags were to be changed, the user does not have auditor authority.
EROFS	The file exists on a read-only file system.
	Consult the reason code to determine the exact reason the error occurred. The following reason code can accompany this return code: JRReadOnlyFS.

For a complete list of return codes for OpenExtensions callable services, see <u>Appendix A</u>, "Return Codes," <u>on page 487</u>. For a complete list of reason codes for OpenExtensions callable services, with explanations and required actions, see Appendix B, "Reason Codes," on page 495.

Related Services

- "fchaudit (BPX1FCA) Change Audit Flags for a File by Descriptor" on page 81
- "stat (BPX1STA) -- Get Status Information about a File by Path Name" on page 340.

chdir (BPX1CHD) – Change the Working Directory

BPX1CHD

pathname_length pathname return_value return_code reason_code

Purpose

Use the chdir (BPX1CHD) service to change your working directory from the current one to a new one. The working directory is the starting point for path searches of path names not beginning with a slash. You identify the new directory by its path name.

Parameters

pathname_length

(input,INT,4) is a variable for specifying the length of the *pathname* parameter.

pathname

(input,CHAR,*pathname_length*) is a variable for specifying the path name of the directory you want to become your new working directory. See <u>"Understanding Byte File System (BFS) Path Name Syntax"</u> on page 6.

return_value

(output,INT,4) is a variable where the service returns 0 if the request is successful, or -1 if it is not successful.

return_code

(output,INT,4) is a variable where the service stores the return code. A return code is returned only if *return_value* is -1.

reason_code

(output,INT,4) is a variable where the service stores the reason code. A reason code is returned only if *return_value* is -1.

+

+

+

+

Example

The following code changes the working directory for the task. This example follows the rules of reentrancy. For linkage information, see <u>Appendix D</u>, "Reentrant and Nonreentrant Linkage Examples," on page 551.

```
BUFFERA(8),=CL8'/usr/inv'
BUFLENA,=F'8'
MVC
MVC
SPACE
CALL BPX1CHD,
                               Change working directory
       (BUFLENA,
                               Input: Pathname length
      BUFFERA,
                             Input: Pathname
      RETVAL,
                              Return value: 0 or -1
      RETCODE
                              Return code
      RSNCODE),
VL,MF=(E,PLIST)
                              Reason code
```

Return Codes and Reason Codes

This service can return the following return codes:

Return Code	Explanation
EACCES	The calling process does not have permission to search one of the components of the path name.
EINVAL	The <i>pathname</i> parameter is not valid; it contains nulls.
ELOOP	A loop exists in symbolic links encountered during resolution of the <i>pathname</i> argument. This error is issued if more than 8 symbolic links are detected in the resolution of the path name.
ENAMETOOLONG	The path name is longer than 1023 characters, or a component of the path name is longer than 255 characters. CMS does not support name truncation.
ENOENT	No directory named <i>pathname</i> was found, or no path name was specified.
	Consult the reason code to determine the exact reason the error occurred. The following reason codes can accompany this return code: JRChdNoEnt and JRQuiescing.
ENOTDIR	Some component of the path name is not a directory.
	Consult the reason code to determine the exact reason the error occurred. The following reason code can accompany this return code: JRChdNotDir.

For a complete list of return codes for OpenExtensions callable services, see <u>Appendix A</u>, "Return Codes," <u>on page 487</u>. For a complete list of reason codes for OpenExtensions callable services, with explanations and required actions, see <u>Appendix B</u>, "Reason Codes," on page 495.

Related Services

- "closedir (BPX1CLD) Close a Directory" on page 36
- "getcwd (BPX1GCW) Get the Path Name of the Working Directory" on page 112
- "mkdir (BPX1MKD) Make a Directory" on page 160
- "opendir (BPX10PD) Open a Directory" on page 185
- "readdir (BPX1RDD) Read an Entry from a Directory" on page 231
- "rmdir (BPX1RMD) Remove a Directory" on page 256
- <u>"unlink (BPX1UNL) Remove a Directory Entry" on page 379.</u>

chmod (BPX1CHM) — Change the Mode of a File or Directory by Path Name

BPX1CHM

pathname_length pathname mode return_value return_code reason_code

Purpose

Use the chmod (BPX1CHM) service to modify the permission bits that control the owner access, group access, and general access to the file. You can use this service to set flags that modify the user ID (UID) and group ID (GID) of the file when it is executed. You can also use this service to set the sticky bit to indicate from where the file should be fetched. You identify the file by its path name.

For the corresponding service using a file descriptor, see <u>"fchmod (BPX1FCM) – Change the Mode of a</u> File or Directory by Descriptor" on page 84.

Parameters

pathname_length

(input,INT,4) is a variable for specifying the length of the *pathname* parameter.

pathname

(input,CHAR,*pathname_length*) is a variable for specifying the path name of the file whose mode you want to change. See "Understanding Byte File System (BFS) Path Name Syntax" on page 6.

mode

(input,INT,4) is a variable for specifying the new mode of the file. This parameter, which is mapped by the BPXYMODE macro, specifies the file type and the permissions you grant to yourself, to your group, and to any user. See "BPXYMODE – Map Mode Constants" on page 437 for the parameter options.

return_value

(output,INT,4) is a variable where the service returns 0 if the request is successful, or -1 if it is not successful.

return_code

(output,INT,4) is a variable where the service stores the return code. A return code is returned only if *return_value* is -1.

reason_code

(output,INT,4) is a variable where the service stores the reason code. A reason code is returned only if *return_value* is -1.

Usage Notes

- 1. File descriptors that are open when the chmod (BPX1CHM) service is called retain the access permission they had when the file was opened.
- 2. For mode bits to be changed, the effective UID of the calling process must match the file's owner UID, or the caller must have appropriate privileges.
- 3. When the mode is changed successfully, the file's change time is updated as well.

4. Setting the set-group-ID-on-execution permission means that when this file is run, through the exec service, the effective GID of the caller is set to the file's owner GID, so that the caller seems to be running under the GID of the file, rather than that of the actual invoker.

The set-group-ID-on-execution permission is set to zero if both of the following are true:

- The caller does not have appropriate privileges.
- The GID of the file's owner does not match the effective GID or one of the supplementary GIDs of the caller.
- 5. Setting the set-user-ID-on-execution permission means that when this file is run, the process's effective UID is set to the file's owner UID, so that the process seems to be running under the UID of the file's owner, rather than that of the actual invoker.

Example

The following code changes the file mode for the file identified by path name. This example follows the rules of reentrancy. For linkage information, see <u>Appendix D</u>, "Reentrant and Nonreentrant Linkage Examples," on page 551. For the data structure, see "BPXYMODE – Map Mode Constants" on page 437.

```
MVC
      BUFFERA(26),=CL26'newprogs/path/eightfold.c'
MVC
      BUFLENA, =F'26'
      S_MODE,S_MODE
S_MODE2,S_IRUSR
XC
MVI
      S_MODE2,S_IRUSR All read and write
S_MODE3,S_IWUSR+S_IRGRP+S_IWGRP+S_IROTH+S_IWOTH
MVI
SPACE
      BPX1CHM,
CALL
                               Change File Modes
       (BUFLENA,
                               Input: Pathname length
                               Input: Pathname
      BUFFERA,
      S_MODE,
                               Input: Mode, mapped by BPXYMODE
      RETVAL,
                               Return value: 0 or -1
      RETCODE,
                               Return code
      RSNCODE)
                               Reason code
      VL, MF=(É, PLIST)
```

Return Codes and Reason Codes

This service can return the following return codes:

Return Code	Explanation
EACCES	The calling process does not have permission to search some component of the path name.
ELOOP	A loop exists in symbolic links encountered during resolution of the <i>pathname</i> argument. This error is issued if more than 8 symbolic links are detected in the resolution of the path name.
ENAMETOOLONG	The path name is longer than 1023 characters, or a component of the path name is longer than 255 characters. CMS does not support filename truncation.
ENODEV	An attempt was made to use a character special file for a device not supported by OpenExtensions.
ENOENT	No file named <i>pathname</i> was found, or no path name was specified.
	Consult the reason code to determine the exact reason the error occurred. The following reason code can accompany this return code: JRFileNotThere.
ENOTDIR	Some component of the path name is not a directory.
EPERM	The effective UID of the calling process does not match the owner of the file, and the calling process does not have appropriate privileges.

+

+

+

+

Return Code	Explanation
EROFS	The <i>pathname</i> parameter specifies a file that is on a read-only file system.
	Consult the reason code to determine the exact reason the error occurred. The following reason code can accompany this return code: JRReadOnlyFS.

For a complete list of return codes for OpenExtensions callable services, see <u>Appendix A</u>, "Return Codes," <u>on page 487</u>. For a complete list of reason codes for OpenExtensions callable services, with explanations and required actions, see Appendix B, "Reason Codes," on page 495.

Related Services

- "chown (BPX1CHO) Change the Owner or Group of a File or Directory" on page 31
- "fchmod (BPX1FCM) Change the Mode of a File or Directory by Descriptor" on page 84
- "mkdir (BPX1MKD) Make a Directory" on page 160
- <u>"open (BPX10PN) Open a File" on page 181</u>
- "stat (BPX1STA) -- Get Status Information about a File by Path Name" on page 340.

chown (BPX1CHO) — Change the Owner or Group of a File or Directory

BPX1CHO

pathname_length pathname owner_UID group_ID return_value return_code reason_code

Purpose

Use the chown (BPX1CHO) service to change a file's owner, group, or both. You identify the file by its path name.

For the corresponding service using a file descriptor, see <u>"fchown (BPX1FCO) — Change the Owner and</u> Group of a File or Directory by Descriptor" on page 86.

Parameters

pathname_length

(input,INT,4) is a variable for specifying the length of the *pathname* parameter.

pathname

(input,CHAR,*pathname_length*) is a variable for specifying the path name of the file for which you wish to change the owner or group or both. See <u>"Understanding Byte File System (BFS) Path Name Syntax"</u> on page 6.

owner_UID

(input,INT,4) is a variable for specifying the new owner UID assigned to the file, or the present value if there is no change. This parameter must be specified.

group_ID

(input,INT,4) is a variable for specifying the new group ID assigned to the file, or the present value if there is no change. This parameter must be specified.

return_value

(output,INT,4) is a variable where the service returns 0 if the request is successful, or -1 if it is not successful.

return_code

(output,INT,4) is a variable where the service stores the return code. A return code is returned only if *return_value* is -1.

reason_code

(output,INT,4) is a variable where the service stores the reason code. A reason code is returned only if *return_value* is -1.

Usage Notes

- 1. The chown (BPX1CHO) service changes the owner UID and owner GID of a file. Only a superuser can change the owner UID of a file.
- 2. The owner GID of a file can be changed by a caller if the caller has appropriate privileges, or if a caller meets all of these conditions:

- The effective UID of the caller matches the file's owner UID.
- The owner_UID value specified in the change request matches the file's owner UID.
- The *group_ID* value specified in the change request is the effective GID, or one of the supplementary GIDs, of the caller.
- 3. The set-user-ID-on-execution and set-group-ID-on-execution permissions of the file mode are automatically turned off.
- 4. If the change request is successful, the change time for the file is updated.
- 5. Values for both *owner_UID* and *group_ID* must be specified as they are to be set. If it is desired to change only one of these values, the other must be set to its present value to remain unchanged.

Example

The following code changes the owner of **/somedir/somefile.c** from the current owner to that specified by USERID and GROUPID. This example follows the rules of reentrancy. For linkage information, see Appendix D, "Reentrant and Nonreentrant Linkage Examples," on page 551.

```
BUFFERA(20),=CL20'/somedir/somefile.c'
BUFLENA,=F'20'
MVC
MVC
MVC
         USERID,..
                                          New owner UID from stat
MVC
        GROUPID,..
                                         New owner GID from stat
                        Change OWNEL
Input: Pathname lengun
Input: Pathname
Input: New owner UID
Input: New owner GID
Return value: 0 or -1
Return code
Reason code
SPACE
CALL
        Β́РХ1СНО,
                                         Change owner and group of a file +
         (BUFLENA,
         BUFFERA,
                                                                                              +
         USERID,
                                                                                              +
         GROUPID,
                                                                                              +
        RSNCODÉ,
RSNCODE),
VL,MF=(E,PLIST)
                                                                                              +
```

Return Codes and Reason Codes

This service can return the following return codes:

Return Code	Explanation
EACCES	The calling process does not have permission to search some component of the path name.
EINVAL	The owner_UID or group_ID parameter is incorrect
ELOOP	A loop exists in symbolic links encountered during resolution of the <i>pathname</i> argument. This error is issued if more than 8 symbolic links are detected in the resolution of the path name.
ENAMETOOLONG	The path name is longer than 1023 characters, or a component of the path name is longer than 255 characters. CMS does not support name truncation.
ENODEV	An attempt was made to use a character special file for a device not supported by OpenExtensions.
ENOENT	No file named <i>pathname</i> was found, or no path name was specified.
	Consult the reason code to determine the exact reason the error occurred. The following reason code can accompany this return code: JRFileNotThere.
ENOTDIR	Some component of the path name is not a directory.
EPERM	The calling process does not have appropriate privileges.
EROFS	The <i>pathname</i> parameter specifies a file on a read-only file system.
	Consult the reason code to determine the exact reason the error occurred. The following reason code can accompany this return code: JRReadOnlyFS.

For a complete list of return codes for OpenExtensions callable services, see <u>Appendix A</u>, "Return Codes," <u>on page 487</u>. For a complete list of reason codes for OpenExtensions callable services, with explanations and required actions, see Appendix B, "Reason Codes," on page 495.

Related Services

- "fchown (BPX1FCO) Change the Owner and Group of a File or Directory by Descriptor" on page 86
- "fstat (BPX1FST) -- Get Status Information about a File by Descriptor" on page 102
- "Istat (BPX1LST) Get Status Information about a File or Symbolic Link by Path Name" on page 157
- "stat (BPX1STA) -- Get Status Information about a File by Path Name" on page 340.

close (BPX1CLO) - Close a File or Socket

BPX1CLO

file_descriptor return_value return_code reason_code

Purpose

Use the close (BPX1CLO) service to close a file or socket.

Parameters

file_descriptor

(input,INT,4) is a variable for specifying the descriptor of the file or socket you want to close.

return_value

(output,INT,4) is a variable where the service returns 0 if the request is successful, or -1 if it is not successful.

return_code

(output,INT,4) is a variable where the service stores the return code. A return code is returned only if *return_value* is -1.

reason_code

(output,INT,4) is a variable where the service stores the reason code. A reason code is returned only if *return_value* is -1.

Usage Notes

- 1. Closing a file closes, or frees, the file descriptor by which the file was known to the process. The system can then reassign the file descriptor to the same file or to another file when it is opened.
- 2. Closing a file descriptor also unlocks all outstanding byte range locks that a process has on the associated file.
- 3. If a file has been opened by more than one process, each process has a file descriptor. When the last open file descriptor is closed, the file itself is closed. If the file's link count is zero at that time, the file's space is freed and the file becomes inaccessible. When the last open file descriptor for a pipe or FIFO special file is closed, any data remaining in the file is discarded.

Example

The following code closes the standard input file. This example follows the rules of reentrancy. For linkage information, see Appendix D, "Reentrant and Nonreentrant Linkage Examples," on page 551.

+

+

CALL BPX1CLO, Close a file (=A(STDIN_FILENO), Input: File descriptor RETVAL, Return value: 0 or -1 RETCODE, Return code RSNCODE), Reason code VL,MF=(E,PLIST)

Return Codes and Reason Codes

This service can return the following return codes:

Return Code	Explanation
EAGAIN	The service did not complete, because the file descriptor specified is currently in use by another thread in the same process.
EBADF	The <i>file_descriptor</i> parameter does not identify a valid, open file.
	Consult the reason code to determine the exact reason the error occurred. The following reason codes can accompany this return code: JRClNeedClose and JRNotForDir.
EINTR	The service was interrupted by a signal while it was processing the close request. The file may or may not be closed.

For a complete list of return codes for OpenExtensions callable services, see <u>Appendix A</u>, "Return Codes," <u>on page 487</u>. For a complete list of reason codes for OpenExtensions callable services, with explanations and required actions, see <u>Appendix B</u>, "Reason Codes," on page 495.

Related Services

- "exec (BPX1EXC) Run a Program" on page 72
- "fcntl (BPX1FCT) Control Open File Descriptors" on page 88
- "fork (BPX1FRK) Create a New Process" on page 96
- "open (BPX10PN) Open a File" on page 181
- "pipe (BPX1PIP) Create an Unnamed Pipe" on page 199
- "socket (BPX1SOC) Create a Socket" on page 330
- "spawn (BPX1SPN) Spawn a Process" on page 333
- "unlink (BPX1UNL) Remove a Directory Entry" on page 379.

closedir (BPX1CLD) — Close a Directory

BPX1CLD

directory_file_descriptor return_value return_code reason_code

Purpose

Use the closedir (BPX1CLD) service to close a directory. You identify the directory by its directory file descriptor.

Parameters

directory_file_descriptor

(input,INT,4) is a variable for specifying the directory file descriptor of the directory you want to close. This value was returned when the directory was opened.

return_value

(output,INT,4) is a variable where the service returns 0 if the request is successful, or -1 if it is not successful.

return_code

(output,INT,4) is a variable where the service stores the return code. A return code is returned only if *return_value* is -1.

reason_code

(output,INT,4) is a variable where the service stores the reason code. A reason code is returned only if *return_value* is -1.

Example

The following code closes the directory identified by FILEDESC. This example follows the rules of reentrancy. For linkage information, see <u>Appendix D</u>, "Reentrant and Nonreentrant Linkage Examples," on page 551.

```
MVC FILEDESC,..
SPACE ,
CALL BPX1CLD,
(FILEDESC,
RETVAL,
RETCODE,
RSNCODE),
VL,MF=(E,PLIST)
```

```
Directory descriptor from opendir

Close a directory +

Input: Directory file descriptor +

Return value: 0 or -1 +

Return code +

Reason code +
```

Return Codes and Reason Codes

This service can return the following return codes:

Return Code	Explanation
EBADF	The <i>directory_file_descriptor</i> parameter does not represent an open directory.
EINTR	The service was interrupted by a signal while it was processing the request. The directory may or may not be closed.

For a complete list of return codes for OpenExtensions callable services, see <u>Appendix A</u>, "Return Codes," <u>on page 487</u>. For a complete list of reason codes for OpenExtensions callable services, with explanations and required actions, see Appendix B, "Reason Codes," on page 495.

Related Services

- "opendir (BPX10PD) Open a Directory" on page 185
- "readdir (BPX1RDD) Read an Entry from a Directory" on page 231
- "rewinddir (BPX1RWD) Reposition a Directory Stream to the Beginning" on page 254.

cmsprocclp (BPX1MPC) - Clean Up Kernel Resources

BPX1MPC

status_field return_value return_code reason_code

Purpose

Use the cmsprocclp (BPX1MPC) service to clean up the OpenExtensions-related resources for an entire process or on a thread-by-thread basis.

Parameters

status_field

(input,INT,4) is a variable for specifying exit status values. If the invocation of this service causes a full process cleanup to occur, and the contents of the status field conform to the allowable exit status values, the contents are made available to the parent when the wait service is issued. For the mapping of this parameter and a description of the allowable exit status values, see <u>"BPXYWAST – Map the</u> Wait Status Word" on page 486.

return_value

(output,INT,4) is a variable where the service returns one of the following values:

Value	Explanation
0	OpenExtensions thread-related resources were cleaned up for the calling thread.
1	OpenExtensions process-related resources were cleaned up for the calling process.
-1	The service failed to clean up process resources.
return_code	

(output,INT,4) is a variable where the service stores the return code. A return code is returned only if *return_value* is -1.

reason_code

(output,INT,4) is a variable where the service stores the reason code. A reason code is returned only if *return_value* is -1.

Usage Note

The cmsprocclp (BPX1MPC) service normally cleans up just the thread-related data for the calling thread. The following two situations, however, cause full process cleanup to occur:

- If the call is made from the initial thread of the process and no other threads exist in the process.
- If the call is made from the last thread that is left in the process, and that thread is not the initial thread, and the initial thread has not performed any OpenExtensions system calls.

In these two cases, both the OpenExtensions thread-related and process-related resources are cleaned up and OpenExtensions process termination is performed. See the _exit (BPX1EXI) service for a description of ending an OpenExtensions process.

Example

The following code causes all OpenExtensions related resources to be released for this thread, and if this is the last OpenExtensions thread in the process, for the process. This example follows the rules of reentrancy. For linkage information, see <u>Appendix D</u>, "Reentrant and Nonreentrant Linkage Examples," on page 551. For the data structure, see "BPXYWAST – Map the Wait Status Word" on page 486.

```
WAST(WAST#LENGTH),WAST
XC
    WASTEXITCODE, 57
MVI
                              User defined exit code
SPACE ,
CALL BPX1MPC,
                              CMS Process cleanup
                             Input: Ending status code 0-255
Return value: 0, -1 or 1
       (WAST,
                                                                     +
      RETVAL,
                                                                     +
      RETCODE,
                               Return code
                                                                     +
      RSNCODE),
                              Reason code
      VL,MF=(E,PLIST)
```

Return Codes and Reason Codes

This service can return the following return code:

Return	Explanation
Code	

ECMSERR The call was unsuccessful due to a CMS environmental or internal error.

Consult the reason code to determine the exact reason the error occurred. The following reason code can accompany this return code: JRInvTermStat.

For a complete list of return codes for OpenExtensions callable services, see <u>Appendix A</u>, "Return Codes," <u>on page 487</u>. For a complete list of reason codes for OpenExtensions callable services, with explanations and required actions, see Appendix B, "Reason Codes," on page 495.

Related Services

- "_exit (BPX1EXI) End a Process and Bypass the Cleanup" on page 79
- "wait (BPX1WAT) Wait for a Child Process to End" on page 385.

cmssigsetup (BPX1MSS) — Set Up CMS Signals

BPX1MSS

signal_interface_routine_address user_data default_override_signal_set default_terminate_signal_set return_value return_code reason_code

Purpose

Use the cmssigsetup (BPX1MSS) service to catch or intercept signals. This service also allows you to intercept cancellation and quiesce interrupts. Only one cmssigsetup (BPX1MSS) service can be active in a process. If you must perform a second cmssigsetup (BPX1MSS) service in a process, you must first use the cmsunsigsetup (BPX1MSD) service on the thread that issued the cmssigsetup (BPX1MSS) service request before you call the cmssigsetup (BPX1MSS) service again. Both CMS thread termination and the cmsprocclp (BPX1MPC) service perform the cmsunsigsetup (BPX1MSD) service.

Parameters

signal_interface_routine_address

(input,PTR,4) is a variable for specifying the address of the user-supplied signal interface routine (SIR) that gets control when a signal handler needs to be invoked. The signal handler is defined by the sigaction (BPX1SIA) call. You can also invoke the SIR to process a default signal action, depending on the values specified for *default_override_signal_set*.

user_data

(input,CHAR,4) is a variable for specifying 4 bytes of user-supplied data to be passed to the signal interrupt routine on invocation from signal processing.

default_override_signal_set

(input,CHAR,8) is a variable for specifying a 64-bit mask of signals that the SIR processes when their respective default actions take place. The leftmost bit represents signal number 1 and the rightmost bit represents signal number 64. The signals SIGKILL and SIGSTOP cannot be intercepted. The bit positions that represent these signals are ignored. Signal 64 represents cancellation or quiesce requests.

default_terminate_signal_set

(input,CHAR,8) is a variable for specifying a 64-bit mask of signals specified in the *default_override_signal_set* parameter that also causes the process to end. The leftmost bit represents signal number 1 and the rightmost bit represents signal number 64. When a signal bit is set to 1, the signal that it represents interrupts a task that is either stopped or in a wait state. It is up to the signal interrupt routine to end the process. The bit that represents signal 64 of this mask is reserved.

return_value

(output,INT,4) is a variable where the service returns 0 if the request is successful, or -1 if it is not successful.

return_code

(output,INT,4) is a variable where the service stores the return code. A return code is returned only if *return_value* is -1.

reason_code

(output,INT,4) is a variable where the service stores the reason code. A reason code is returned only if *return_value* is -1.

Usage Notes

- 1. A process image that results after the exec (BPX1EXC) service is not set up for signals.
- 2. The signal delivery data structure is mapped by the BPXYPPSD macro. See <u>"BPXYPPSD Map the</u> Signal Delivery Data Structure" on page 451.
- 3. The SIR receives control with the following register interface:

Register	Contents
Reg 0	Θ
Reg 1	Address of standard parameter list. PARM1= address of BPXYPPSD; Reg 1 = ADDR(PpsdSirPARMS).
Regs 2–12	0
Reg 13	0 No save area for registers is provided to the SIR. The SIR does not save caller's registers.
Reg 14	0 No return address.
Reg 15	Set to address of the SIR.

4. The SIR receives control in the following system states:

Amode:

31-bit

ASC mode:

Primary mode

Interrupt status:

Enabled for interrupts

Signal Mask:

All signals that may be blocked by the signal mask are blocked.

- 5. Following are the steps that a user-supplied SIR must perform.
 - a. The SIR must obtain local storage for a local copy of the BPXYPPSD and copy the BPXYPPSD information into this local storage.
 - b. The PPSD contains the information necessary for the SIR to determine the reason for the interruption. The interruption can be the result of a signal, cancellation, or quiesce request.
 - c. If the interrupt cannot be processed at this time, possibly due to general register 13 not currently containing the address of a program stack, or the last service called on the current thread was cond_setup, then the queue_interrupt (BPX1SPB) service request is issued. (See <u>"queue_interrupt</u> (BPX1SPB) Return the Last Interrupt Delivered" on page 223.) Then go to step <u>"5.h" on page 42</u>.
 - d. If the interrupt is a signal and the default action is to be performed by the SIR, write the appropriate messages to the terminal and end the process. For more information on how to end the process, see "_exit (BPX1EXI) End a Process and Bypass the Cleanup" on page 79.
 - e. If the interrupt is a cancellation or a terminating quiesce request, cleanup any necessary thread related resources and end the thread. To end the thread issue the pthread_exit service with *options_field* set to PTEXITTHREAD. If the interrupt is because of a cancellation, issue the pthread_exit service with *status_field* set to -1. For more information on how to end the thread, see "pthread_exit_and_get (BPX1PTX) Exit and Get a New Thread" on page 209. The SIR will receive these types of interrupts only if bit 64 of *default_override_signal_set* is set on.
 - f. Obtain language stack storage for the signal handler.

- g. Set the signal processor mask to the appropriate value before invoking the signal handler. This mask is formed by taking the union of the current signal mask and the value of *sa_mask* specified on the signation call for the signal being delivered, and then including the signal being delivered. The signal processor mask is set by calling the sigprocmask service. Recursive calls to the SIR can occur after calling the BPX1SPM service here to unblock signals. Therefore, the SIR cannot use the BPXYPPSD macro after calling the BPX1SPM service.
- h. Conform to the language-dependent requirements for invoking signal-handlers.
- i. On return from the signal handler, call the BPX1SPM service to set the signal processor mask to the interrupted value that was saved in the BPXYPPSD macro on entry to this SIR.
- j. Use the CSRL16J CMS service to load 16 registers and jump to the address that was interrupted by the signal.
- 6. The use of the *default_terminate_signal_set* is to indicate to the OpenExtensions kernel which signals intercepted by the SIR cause the process to end. An example of usage might be that a user wishes to intercept the SIGUSR1 signal, but instead of performing the OpenExtensions default of termination, it wishes to issue a message and then throw the signal away (ignore it). In this case, the user would turn the corresponding bit on in the *default_override_signal_set* and off in the *default_terminate_signal_set*. This bit set combination tells the kernel not to interrupt functions that return an EINTR.

Characteristics and Restrictions

See Appendix E, "The Relationship of OpenExtensions Signals to Callable Services," on page 557.

Example

The following code allows the invoker to catch signals. This example follows the rules of reentrancy. For linkage information, see Appendix D, "Reentrant and Nonreentrant Linkage Examples," on page 551.

```
* Each bit of the mask represents a signal 1-64.
               INTMASK(8),=XL8'F000000000000000'
TERMMASK(8),=XL8'F000000000000000'
                                                         Default sig 1-4
          MVC
          MVC
                                                         Terminate sig 1-4
                R15, BUFFERA
          LA
                R15, USERWORD
          ST
          SPACE
          CALL
                BPX1MSS
                                        Register CMS signals, this task
                (=V(SIRTN),
                                        Input: Signal interrupt routine
                                                                              +
                USERWORD,
                                        Input: User data
                                                                              +
                INTMASK.
                                        Input: Default override signals
                TERMMASK,
                                        Input: Default terminate signals
                                                                              +
                RETVAL,
                                        Return value: 0 or -1
                RETCODE
                                        Return code
                                                                              +
                RSNCODE),
                                        Reason code
                                                                              +
                VL,MF=(E,PLIST)
```

Return Codes and Reason Codes

This service can return the following return code:

Return Code	Explanation
ECMSINITIAL	The service failed.
	Consult the reason code to determine the exact reason the error occurred. The following reason code can accompany this return code: JRAlreadySigSetup.

For a complete list of return codes for OpenExtensions callable services, see <u>Appendix A</u>, "Return Codes," <u>on page 487</u>. For a complete list of reason codes for OpenExtensions callable services, with explanations and required actions, see <u>Appendix B</u>, "Reason Codes," on page 495.

Related Services

- "alarm (BPX1ALR) Set an Alarm" on page 18
- <u>"exec (BPX1EXC) Run a Program" on page 72</u>
- "kill (BPX1KIL) Send a Signal to a Process" on page 146
- <u>"pthread_cancel (BPX1PTB) Cancel a Thread" on page 201</u>
- <u>"sigaction (BPX1SIA) Examine or Change a Signal Action" on page 315</u>
- <u>"sigprocmask (BPX1SPM)</u> Examine or Change a Thread's Signal Mask" on page 321
- <u>"sigsuspend (BPX1SSU) Change the Signal Mask and Suspend the Thread Until a Signal Is Delivered"</u> on page 324.

cmsunsigsetup (BPX1MSD) — Detach the Signal Setup

BPX1MSD

signal_interface_routine_address user_data default_override_signal_set default_terminate_signal_set return_value return_code reason_code

Purpose

Use the cmsunsigsetup (BPX1MSD) service to delete the signal setup established by the cmssigsetup (BPX1MSS) service. The parameters specified in the cmssigsetup (BPX1MSS) service are returned by the cmsunsigsetup (BPX1MSD) service. The signal actions for all signals in the process set by the sigaction (BPX1SIA) service are set to default action SIG_DFL.

Parameters

signal_interface_routine_address

(output,PTR,4) is a variable where the *signal_interface_routine_address* set by the cmssigsetup (BPX1MSS) service is returned.

user_data

(output,INT,4) is a variable where the *user_data* set by the cmssigsetup (BPX1MSS) service is returned.

default_override_signal_set

(output,CHAR,8) is a variable where the *default_override_signal_set* set by the cmssigsetup (BPX1MSS) service is returned.

default_terminate_signal_set

(output,CHAR,8) is a variable where the *default_terminate_signal_set* set by the cmssigsetup (BPX1MSS) service is returned.

return_value

(output,INT,4) is a variable where the service returns 0 if the request is successful, or -1 if it is not successful.

return_code

(output,INT,4) is a variable where the service stores the return code. A return code is returned only if *return_value* is -1.

reason_code

(output,INT,4) is a variable where the service stores the reason code. A reason code is returned only if *return_value* is -1.

Characteristics and Restrictions

See Appendix E, "The Relationship of OpenExtensions Signals to Callable Services," on page 557.

Example

The following code detachs the invoker from being able to catch signals. This example follows the rules of reentrancy. For linkage information, see <u>Appendix D</u>, "Reentrant and Nonreentrant Linkage Examples," on page 551.

CALL	BPX1MSD, (SIRTNA, USERWORD	Reregister CMS signals, this task Signal interface routine address User data	+ +
	INTMASK,	Default override signal set	+
	TERMMASK,	Default terminate signal set	+
	RETVAL,	Return value: 0 or -1	+
	RETCODE,	Return code	+
	RSNCODE),	Reason code	+
	VL,MF=(E,PLIST)		-

Return Codes and Reason Codes

This service can return the following return code:

Return Code	Explanation
ECMSINITIAL	The service failed.
	Consult the reason code to determine the exact reason the error occurred. The following reason code can accompany this return code: JRNotSigSetup.

For a complete list of return codes for OpenExtensions callable services, see <u>Appendix A</u>, "Return Codes," <u>on page 487</u>. For a complete list of reason codes for OpenExtensions callable services, with explanations and required actions, see <u>Appendix B</u>, "Reason Codes," on page 495.

Related Services

Another callable service related to this service is:

• "cmssigsetup (BPX1MSS) – Set Up CMS Signals" on page 40

cond_cancel (BPX1CCA) — Cancel Interest in Events

BPX1CCA

return_value return_code reason_code

Purpose

Use the cond_cancel (BPX1CCA) service to cancel the interest in event notifications. This call cancels the effects of a previous call to the cond_setup (BPX1CSE) service.

Parameters

return_value

(output,INT,4) is a variable where the service returns 0 if the request is successful, or -1 if it is not successful.

return_code

(output,INT,4) is a variable where the service stores the return code. A return code is returned only if *return_value* is -1.

reason_code

(output,INT,4) is a variable where the service stores the reason code. A reason code is returned only if *return_value* is -1.

Usage Notes

- 1. The intended use of cond_cancel is for a program to clean up when it has used the cond_setup service, but does not call cond_wait or cond_timed_wait. The cond_setup service causes the thread to be eligible to receive event notifications. If the program running on the thread is no longer interested in these events, it should call cond_cancel to tell the system that event notifications are no longer required.
- 2. If you intend at some later time to call cond_wait or cond_timed_wait to wait until some event occurs, use the cond_setup service to make your program eligible to receive event notifications. The system notes that your program will be waiting for some other thread to either send it a signal or else to use the cond_post service to send an event notification. Both of these require use of CMS services. If CMS determines that it has become impossible to send a signal or event notification to your program, it checks whether your program is or will be calling either of the cond_wait or cond_timed_wait services. If so, CMS abnormally terminates your program to prevent it from waiting for something that cannot occur. For this reason, if your program uses the cond_setup service but does not subsequently call either cond_wait or cond_timed_wait, it should use the cond_cancel service to cancel the setup to receive event notifications.
- 3. When the program cannot determine whether cond_wait or cond_timed_wait has been called, it should call cond_cancel to ensure that the thread is not eligible to receive event notifications.

Example

The following code demonstrates how to cancel a program's interest in events that were selected by a call to the cond_setup service. This example follows the rules of reentrancy. For linkage information, see Appendix D, "Reentrant and Nonreentrant Linkage Examples," on page 551.

CALL	BPX1CCA,	Cancel cond_setup	+
	(RETVAL,	Return value: 0 or -1	+
	RETCODE,	Return code	+
	RSNCODE),	Reason code	+

VL,MF=(E,PLIST) The return value (RETVAL) does not matter. When your program receives control following the call to cond_cancel, it is no longer eligible to receive event notifications using cond_post.

Return Codes and Reason Codes

This service can return the following return code:

Return Code	Explanation
ECMSERR	The call was unsuccessful due to a CMS environmental or internal error.

For a complete list of return codes for OpenExtensions callable services, see <u>Appendix A</u>, "Return Codes," <u>on page 487</u>. For a complete list of reason codes for OpenExtensions callable services, with explanations and required actions, see <u>Appendix B</u>, "Reason Codes," on page 495.

Related Services

*

- "cond_setup (BPX1CSE) Set Up to Receive Event Notifications" on page 50
- "cond_timed_wait (BPX1CTW) Suspend a Thread for a Limited Time or for an Event" on page 52
- <u>"cond_wait (BPX1CWA) Suspend a Thread for an Event"</u> on page 55.

cond_post (BPX1CPO) - Post a Thread for an Event

BPX1CP0

thread_ID event return_value return_code reason_code

Purpose

Use the cond_post (BPX1CPO) service to notify another thread in the process that an event has occurred.

Parameters

thread_ID

(input,CHAR,8) is a variable for specifying the thread ID for the thread that is to be notified of the event. The target thread must be in the same process as the caller.

event

(input,INT,4) is a variable for specifying an integer value that determines which event notification is to be sent to the target thread. This value represents an event for which the thread identified by *thread_ID* may be waiting. If the target thread is waiting, the service notifies it that the event has occurred.

The event parameter must be one of the following two event values, defined by the BPXYCW macro:

CW_CONDVAR

This value causes the target thread to resume processing if it is waiting for a CW_CONDVAR event.

CW_TIMEOUT

This value causes the target thread to resume processing if it is waiting for a timeout notification.

See "BPXYCW – Map Serialization Constants" on page 419.

Notes:

1. You must specify exactly one event.

2. Use of cond_post (BPX1CPO) to send a CW_TIMEOUT notification is restricted to programs that run in supervisor state with protect key 0.

return_value

(output,INT,4) is a variable where the service returns 0 if the request is successful, or -1 if it is not successful.

return_code

(output,INT,4) is a variable where the service stores the return code. A return code is returned only if *return_value* is -1.

reason_code

(output,INT,4) is a variable where the service stores the reason code. A reason code is returned only if *return_value* is -1.

Usage Notes

1. When the target thread is not cond_setup, cond_wait, or cond_timed_wait, cond_post does not post the thread and *return_value* is set to 0.

2. The cond_post service attempts to send an event notification to the target thread. Event notifications are delivered to a target thread only when that thread is set up to receive them. A thread that is not set up to receive an event notification is discarded. The cond_post service does not check whether the target thread is set up to receive the event, so the cond_post service can return a value of 0 even though the event notification was discarded. Therefore, if you use the cond_wait and cond_post services to synchronize threads, you must be certain that the target thread is waiting for the event before you use cond_post to send the notification.

Characteristics and Restrictions

The target thread must be in the same process as the caller.

Example

The following code demonstrates how to send an event notification to a thread waiting in the cond_wait or cond_timed_wait service. This example follows the rules of reentrancy. For linkage information, see Appendix D, "Reentrant and Nonreentrant Linkage Examples," on page 551.

```
The following code notifies thread (THID) that a CW_CONDVAR event
has occurred.
CALL BPX1CPO, Send condition event notification +
(THID, Input: Thread ID of target pgm +
=A(CW_CONDVAR), Input: Event in BPXYCW +
RETVAL, Return value: 0 or -1 +
RETCODE, Return code +
RSNCODE), Reason code +
VL,MF=(E,PLIST)
```

Return Codes and Reason Codes

This service can return the following return codes:

Return Code	Explanation
EINVAL	The <i>thread_ID</i> parameter is not valid. It contains a value that is inconsistent with the thread IDs managed by the system.
	Consult the reason code to determine the exact reason the error occurred. The following reason codes can accompany this return code: JRLightWeightThID, JRNoEvents, JRTooMany, JRUndefEvents.
ESRCH	The system determined that the <i>thread_ID</i> value does not refer to a thread that currently exists in the caller's process.
	Consult the reason code to determine the exact reason the error occurred. The following reason codes can accompany this return code: JRThreadNotFound, JRAlreadyTerminated.

For a complete list of return codes for OpenExtensions callable services, see <u>Appendix A</u>, "Return Codes," <u>on page 487</u>. For a complete list of reason codes for OpenExtensions callable services, with explanations and required actions, see Appendix B, "Reason Codes," on page 495.

Related Services

- "cond_timed_wait (BPX1CTW) Suspend a Thread for a Limited Time or for an Event" on page 52
- "cond_wait (BPX1CWA) Suspend a Thread for an Event" on page 55.

cond_setup (BPX1CSE) — Set Up to Receive Event Notifications

BPX1CSE

event_list return_value return_code reason_code

Purpose

Use the cond_setup (BPX1CSE) service to make the calling thread eligible to receive event notifications from other threads.

Parameters

event_list

(input,INT,4) is a variable for specifying a value that indicates which events are of interest to the thread. This value is the inclusive OR of one or more of the following event values, defined by the BPXYCW macro:

CW_INTRPT

The program running on the thread needs to know about signals sent to the thread.

CW_CONDVAR

The program running on the thread needs to suspend processing until some other thread uses the cond_post service to send this thread a notification of a CW_CONDVAR event.

Note: The C/C++ functions pthread_cond_signal() and pthread_cond_broadcast() use this value to send condition notifications.

You must specify at least one event; you may specify both. See <u>"BPXYCW – Map Serialization</u> Constants" on page 419.

return_value

(output,INT,4) is a variable where the service returns 0 if the request is successful, or -1 if it is not successful.

return_code

(output,INT,4) is a variable where the service stores the return code. A return code is returned only if *return_value* is -1.

reason_code

(output,INT,4) is a variable where the service stores the reason code. A reason code is returned only if *return_value* is -1.

Usage Notes

1. The scope of the effect of the cond_setup service is just until the next service is requested. The intended use of cond_setup is to set up for a subsequent call to cond_wait or cond_timed_wait. Other callable services that the program invokes between cond_setup and cond_wait or cond_timed_wait may fail with a return value of -1, a reason code of EINVAL, and a reason code of JRNotSetup.

The only exception to this is the queue_interrupt service. You can use the queue_interrupt service to "put back" the last signal delivered to the signal interrupt routine.

2. If you use cond_setup to specify the events that cause the thread to resume processing, you must repeat the setup before each call to cond_wait or cond_timed_wait.

- 3. If you use cond_setup with cond_timed_wait, do not specify the CW_TIMEOUT condition on the call to cond_setup. The cond_timed_wait service provides setup for the CW_TIMEOUT event.
- 4. Calling the cond_setup servide before the cond_wait and cond_timed_wait services is optional.
- 5. If a thread has called cond_setup but has not called cond_wait or cond_timed_wait, any cond_post service to it are pending. When the cond_wait or cond_timed_wait service is called, the pending cond_post prevents the caller from waiting.

Characteristics and Restrictions

The program running on the thread should eventually call one of the cond_wait, cond_timed_wait, or cond_cancel services.

Example

The following code sets up the invoker to suspend processing until any of the specified events (CW_INTRPT or CW_CONDVAR) occurs. The BPX1CTW (cond_timed_wait) or BPX1CWA (cond_wait) service is used to actually suspend processing. This example follows the rules of reentrancy. For linkage information, see Appendix D, "Reentrant and Nonreentrant Linkage Examples," on page 551.

MVC	EVENTLIST, =A(CW_INTRP]	F+CW_CONDVAR)	
CALL	BPX1CSE,	Condition setup	+
		Input: Event list	BPXYCW +
	RETVAL,	Return value: 0 or -1	+
	RETCODE,	Return code	+
	RSNCODE),	Reason code	+
	VL,MF=(É,PLIST)		

Return Codes and Reason Codes

This service can return the following return code:

Return Code	Explanation
EINVAL	The system determined that the event list passed to the service is in error.
	Consult the reason code returned to determine the exact reason the error occurred. The following reason codes can accompany this return code: JRAlreadySetup, JRNoEvents, JRUndefEvents.

For a complete list of return codes for OpenExtensions callable services, see <u>Appendix A</u>, "Return Codes," <u>on page 487</u>. For a complete list of reason codes for OpenExtensions callable services, with explanations and required actions, see Appendix B, "Reason Codes," on page 495.

Related Services

- "cond_cancel (BPX1CCA) Cancel Interest in Events" on page 46
- "cond_post (BPX1CPO) Post a Thread for an Event" on page 48
- "cond_timed_wait (BPX1CTW) Suspend a Thread for a Limited Time or for an Event" on page 52
- "cond_wait (BPX1CWA) Suspend a Thread for an Event" on page 55
- "queue_interrupt (BPX1SPB) Return the Last Interrupt Delivered" on page 223.

cond_timed_wait (BPX1CTW) — Suspend a Thread for a Limited Time or for an Event

BPX1CTW

seconds nanoseconds event_list seconds_remaining nanoseconds_remaining return_value return_code reason_code

Purpose

Use the cond_timed_wait (BPX1CTW) service to suspend the calling thread until any one of a set of events has occurred or until a specified amount of time has passed.

Parameters

seconds

(input,INT,4) is a variable for specifying an unsigned integer that is the maximum number of seconds the calling program is willing to wait for one of the specified events to occur.

Notes:

1. The seconds parameter can be any value from 0 to 4,294,967,295, inclusive.

2. The seconds and nanoseconds values are combined to determine the timeout value.

nanoseconds

(input,INT,8) is a variable for specifying an unsigned integer that is the number of nanoseconds to be added to the value specified by the *seconds* parameter.

Notes:

1. The *nanoseconds* parameter can be any value from 0 to 1,000,000,000, inclusive.

2. The seconds and nanoseconds values are combined to determine the timeout value.

event_list

(input,INT,4) is a variable for specifying a value that determines which events will cause the thread to resume processing.

The value contained in this variable is the inclusive OR of one or more of the following event values, defined by the BPXYCW macro:

CW_INTRPT

Suspends processing until a signal is sent to the thread. This is a cancellation point that is described in the usage notes of <u>"pthread_setintr (BPX1PSI) — Examine and Change Interrupt</u> State" on page 217.

CW_CONDVAR

Suspends processing until some other thread in the process sends this one a CW_CONDVAR notification.

See "BPXYCW – Map Serialization Constants" on page 419.

When the event list is zero, it means the caller has used the cond_setup service to specify the events, and the thread is already eligible to be notified of events. In this case, the cond_timed_wait service sets the timer for the specified interval and suspends thread processing until an event occurs, a signal arrives, or the time limit is reached.

seconds_remaining

(input/output,INT,4) is a variable where the service returns an unsigned value that is the number of seconds of unexpired time remaining in the time interval.

Note: This value is valid only when *return_value* is 0, or when *return_value* is -1 and the return code is EINTR.

nanoseconds_remaining

(input/output,INT,4) is a variable where the service returns an unsigned value that is the number of nanoseconds of unexpired time remaining in the time interval.

Notes:

- 1. The nanoseconds_remaining parameter can be any value from 0 to 1,000,000,000, inclusive.
- 2. This value is valid only when *return_value* is 0, or when *return_value* is -1 and the return code is EINTR.

return_value

(output,INT,4) is a variable where the service returns a 0 if a CW_CONDVAR event occurred, or -1 otherwise.

return_code

(output,INT,4) is a variable where the service stores the return code. A return code is returned only if *return_value* is -1.

reason_code

(output,INT,4) is a variable where the service stores the reason code. A reason code is returned only if *return_value* is -1.

Usage Notes

- 1. The cond_timed_wait service is substantially similar to the POSIX function nanosleep(). (Refer to the POSIX standard for a description of nanosleep().) If you need the nanosleep() function, you can use cond_timed_wait to implement your own version.
- 2. If your program uses cond_timed_wait to wait for events that it specified by calling cond_setup, it must not call any other CMS services between the calls to cond_setup and cond_timed_wait. If the program invokes other callable services between cond_setup and cond_timed_wait, then the cond_timed_wait callable service fails with a return value of -1, a return code of EINVAL, and a reason code of JRNotSetup.

The only exception to this is the queue_interrupt service. You can use the queue_interrupt service to "put back" the last signal delivered to the signal interrupt routine. A signal can arrive after the program running on the thread has called cond_setup and before it gets a chance to call cond_timed_wait. The program may choose to "put back" the signal to defer handling of it until a later time.

- 3. If you use cond_setup to specify the events that will cause the thread to resume processing, you must repeat the setup before each call to cond_wait or cond_timed_wait.
- 4. If you do not include the CW_INTRPT event when you use cond_timed_wait, some services used by other threads or processes cannot cause the waiting thread to resume processing. In particular, the following services do not cause an event notification unless CW_INTRPT is specified in the event list:
 - pthread_cancel
 - pthread_kill
 - pthread_quiesce
 - kill.

Characteristics and Restrictions

See Appendix E, "The Relationship of OpenExtensions Signals to Callable Services," on page 557.

Example

The following code suspends the calling thread until a signal arrives (CW_INTRPT) or else 2.5 seconds have elapsed. This example follows the rules of reentrancy. For linkage information, see <u>Appendix D</u>, "Reentrant and Nonreentrant Linkage Examples," on page 551.

MVC	EVENTLIST, =A(CW_INTRP	T) Signals	
CALL	BPX1CTW,	Wait for condition events	+
	(=A(2),	Input: Number of seconds	+
	=A(50000000),	Input: Number of nanoseconds	+
	EVENTLIST,	Input: Event list BPXYCW	+
	SECONDS,	Output: Unexpired seconds	+
	NANOSECONDS,	Output: Unexpired nanoseconds	+
	RETVAL,	Return value: 0 or -1	+
	RETCODE,	Return code	+
	RSNCODE),	Reason code	+
	VL,MF=(E,PLIST)		-

Return Codes and Reason Codes

This service can return the following return codes:

Return Code	Explanation
EAGAIN	No signal or event notification arrived within the specified timeout period. The thread resumed processing because the time interval expired.
	Note: If you specify a value of 0 for both seconds and nanoseconds and no event notification is pending when you call cond_timed_wait, it returns this return code.
EINTR	A signal caused the cond_timed_wait service to resume processing of the thread.
	Note: The signal handler has already run.
EINVAL	The system determined that one or more of the parameters passed to the service are in error.
	Consult the reason code to determine the exact reason the error occurred. The following reason codes can accompany this return code: JRAlreadySetup, JRNanoSecondsTooBig, JRNotSetup, JRUndefEvents.

For a complete list of return codes for OpenExtensions callable services, see <u>Appendix A</u>, "Return Codes," on page 487. For a complete list of reason codes for OpenExtensions callable services, with explanations and required actions, see Appendix B, "Reason Codes," on page 495.

Related Services

- "cond_cancel (BPX1CCA) Cancel Interest in Events" on page 46
- "cond_post (BPX1CPO) Post a Thread for an Event" on page 48
- "cond_setup (BPX1CSE) Set Up to Receive Event Notifications" on page 50
- "cond_wait (BPX1CWA) Suspend a Thread for an Event" on page 55
- "queue_interrupt (BPX1SPB) Return the Last Interrupt Delivered" on page 223.

cond_wait (BPX1CWA) - Suspend a Thread for an Event

BPX1CWA

event_list return_value return_code reason_code

Purpose

Use the cond_wait (BPX1CWA) service to suspend processing on the calling thread until any one of a set of events has occurred.

Parameters

event_list

(input/output,INT,4) is a variable for specifying a value that determines which events will cause the thread to resume processing.

This value is the inclusive OR of one or more of the following event values, defined by the BPXYCW macro:

CW_INTRPT

Suspends processing until a signal is sent to the thread.

CW_CONDVAR

Suspends processing until some other thread in the process sends this one a CW_CONDVAR event notification.

See "BPXYCW - Map Serialization Constants" on page 419.

An *event_list* value of 0 means the caller has used the cond_setup (BPX1CSE) service to specify the events, and the thread is already eligible to be notified of events. In this case, the cond_wait (BPX1CWA) service suspends thread processing until an event occurs or a signal arrives.

return_value

(output,INT,4) is variable where the service returns a 0 if a CW_CONDVAR event occurred, or -1 otherwise.

return_code

(output,INT,4) is a variable where the service stores the return code. A return code is returned only if *return_value* is -1.

reason_code

(output,INT,4) is a variable where the service stores the reason code. A reason code is returned only if *return_value* is -1.

Usage Notes

1. If your program uses cond_wait to wait for events that it specified by calling cond_setup, it must not call any other CMS services between the calls to cond_setup and cond_wait. If the program invokes other callable services between cond_setup and cond_wait, the cond_wait callable service fails with a return value of -1, a return code of EINVAL, and a reason code of JRNotSetup.

The only exception to this is the queue_interrupt service. You may use the queue_interrupt service to "put back" the last signal delivered to the signal interrupt routine. A signal may arrive after the program running on the thread has called cond_setup and before it gets a chance to call cond_wait. The program may choose to "put back" the signal to defer handling it until a later time.

If you use cond_setup to specify the events that will cause the thread to resume processing, you must repeat the setup before each call to cond_wait or cond_timed_wait.

- 2. If you do not include the CW_INTRPT event when you use cond_wait, some services used by other threads or processes cannot cause the waiting thread to resume processing. In particular, the following services do not cause an event notification unless CW_INTRPT is specified in the event list:
 - pthread_cancel
 - pthread_kill
 - pthread_quiesce
 - kill

Characteristics and Restrictions

See Appendix E, "The Relationship of OpenExtensions Signals to Callable Services," on page 557.

Example

The following code suspends the calling thread until either of two events occurs. The two events are the arrival of a signal (CW_INTRPT) or some other thread using the cond_post (BPX1CPO) service to send this thread a CW_CONDVAR notification. This example follows the rules of reentrancy. For linkage information, see Appendix D, "Reentrant and Nonreentrant Linkage Examples," on page 551.

```
EVENTLIST, =A(CW_INTRPT+CW_CONDVAR)
MVC
CALL
     BPX1CWA,
                            Wait for condition events
      (EVENTLIST,
                           Input: Event list
                                                       BPXYCW +
      RETVAL,
                           Return value: 0 or -1
                                                              +
      RETCODE
                           Return code
                                                              +
      RSNCODE)
                           Reason code
      VL,MF=(E,PLIST)
```

Return Codes and Reason Codes

This service can return the following return codes:

Return Code	Explanation
EINTR	A signal caused the cond_wait service to resume processing of the thread.
	Note: The signal handler has already run.
EINVAL	The system determined that one or more of the parameters passed to the service are in error.
	Consult the reason code to determine the exact reason the error occurred. The following reason codes can accompany this return code: JRAlreadySetup, JRNotSetup, JRUndefEvents.

For a complete list of return codes for OpenExtensions callable services, see <u>Appendix A</u>, "<u>Return Codes</u>," <u>on page 487</u>. For a complete list of reason codes for OpenExtensions callable services, with explanations and required actions, see <u>Appendix B</u>, "Reason Codes," on page 495.

Related Services

Other callable services related to this service are:

- "cond_cancel (BPX1CCA) Cancel Interest in Events" on page 46
- "cond_post (BPX1CPO) Post a Thread for an Event" on page 48
- "cond_setup (BPX1CSE) Set Up to Receive Event Notifications" on page 50
- "cond_timed_wait (BPX1CTW) Suspend a Thread for a Limited Time or for an Event" on page 52
- "queue_interrupt (BPX1SPB) Return the Last Interrupt Delivered" on page 223.

connect (BPX1CON) — Establish a Connection Between Two Sockets

BPX1CON

socket_de scriptor sockaddr_length sockaddr return_value return_code reason_code

Purpose

For stream sockets, use the connect (BPX1CON) service to establish a connection from a client socket to a socket at a server. For datagram sockets, use the connect service to specify the peer for a socket.

Stream sockets can call the connect service only once. Datagram sockets can call the connect service multiple times to change their association.

Parameters

socket_descriptor

(input,INT,4) is a variable for specifying the descriptor of the socket to be connected.

sockaddr_length

(input,INT,4) is a variable for specifying the length of the sockaddr parameter.

sockaddr

(input,INT,*sockaddr_length*) is a variable for specifying the SOCKADDR structure that contains the address of the socket or the name of the peer to which a connection is to be attempted. The SOCKADDR structure is mapped by the BPXYSOCK macro. See <u>"BPXYSOCK – Map the SOCKADDR</u> Structure and Constants for Socket-Related Services" on page 465.

return_value

(output,INT,4) is a variable where the service returns 0 if the request is successful, or -1 if it is not successful.

return_code

(output,INT,4) is a variable where the service stores the return code. A return code is returned only if *return_value* is -1.

reason_code

(output,INT,4) is a variable where the service stores the reason code. A reason code is returned only if *return_value* is -1.

Usage Notes

 For connectionless sockets, the connect service may be advantageous because the destination address need not be specified for every datagram sent. Once a UDP (connectionless) socket is connected, the read, write, recv, send, readv, and writev system calls can be used for I/O on those sockets. Otherwise, only the sendto/recvfrom and sendmsg/recvmsg system calls can be used. Once a UDP socket is connected, only datagrams from the specified *sockaddr* are received on the socket. To disconnect a UDP socket from a previous connection, issue the connect system call with an incorrect *sockaddr*, such as a null address. 2. The connect callable service can be used to test whether a target socket is available for the connect. If the socket is not available, an ECONNREFUSED is returned.

Example

The following code connects to a socket. SOCKDESC was returned by a previous call to socket (BPX1SOC), and SOCKADDR contains the name of the peer, possibly obtained by a call to getpeername (BPX1GNM). This example follows the rules of reentrancy. For linkage information, see <u>Appendix D</u>, "Reentrant and <u>Nonreentrant Linkage Examples," on page 551</u>. For the data structure, see <u>BPXYSOCK – Map the</u> SOCKADDR Structure and Constants for Socket-Related Services" on page 465.

SPACE	,		
CALL	BPX1CON,	Connect to a socket	+
	(SOCKDESC,	Input: Socket Descriptor	+
	SOCK#LEN+SOCK_SUN#LEN,	Input: Length - Sockaddr	+
	SOCKADDR,	Input: Sockaddr structure	+
	RETVAL,	Return value: 0 or -1	+
	RETCODE,	Return code	+
	RSNCODE),	Reason code	+
	VL,MF=(E,PLIST)		-

Return Codes and Reason Codes

This service can return the following return codes:

Return Code	Explanation
EADDRNOTAVAIL	The specified address is not available from the local machine.
EAFNOSUPPORT	The address family that was specified in the address structure is not supported.
EALREADY	The socket descriptor <i>socket</i> is marked nonblocking, and a previous connection attempt has not completed.
EBADF	The socket descriptor is incorrect. The following reason codes can accompany this return code: JRFileDesNotInUse, JRFileNotOpen.
ECONNREFUSED	The attempt to connect was rejected. The following reason code can accompany this return code: JRListenNotDone.
EINPROGRESS	O_NONBLOCK is set for the file descriptor for the socket, and the connection cannot be immediately established. The connection will be established asynchronously. The EINPROGRESS value does not indicate an error condition.
EINTR	A signal interrupted the connect service before this connection was accepted. The following reason code can accompany this return code: JRSignalReceived.
EINVAL	One of the input parameters is not correct. The following reason codes can accompany this return code: JRSocketCallParmError, JRSockNoName.For AF_UNIX, the following reason codes can accompany this return code: JRRdlBufflenInvalid, JRFileNotExtLink
EIO	An I/O error occurred. The following reason code can accompany this return code: JRPrevSockError.
EISCONN	The socket is already connected.
ENETUNREACH	For an AF_INET or AF_INET6 connection, this indicates that the network cannot be reached from this host. For an AF_IUCV connection, this means that the specified user ID is not logged on or is no longer accepting connections. For an AF_UNIX connection, this means that the user ID that created the specified path name is not logged on or is no longer accepting connections.

Return Code	Explanation
ENOBUFS	A buffer could not be obtained.
ENOTSOCK	<i>socket_descriptor</i> does not refer to a valid socket descriptor. The following reason code can accompany this return code: JRMustBeSocket.
EOPNOTSUPP	The socket is ready to accept connections. An accept request was expected. The following reason code can accompany this return code: JRListenAlreadyDone.
EPROTOTYPE	The address specifies a socket that is not the correct type for this request. The following reason code can accompany this return code: JRIncorrectSocketType.
EWOULDBLOCK	The socket is marked nonblocking, and the connection cannot be completed immediately.

The following are for AF_UNIX only:

Return Code	Explanation
EACCES	The process does not have search permission on a component of the path prefix, or it does not have write access to the named socket.
EIO	An I/O error occurred while reading from or writing to the file system.
ELOOP	Too many symbolic links were encountered in translating the path name in <i>sockaddr</i> .
ENAMETOOLOG	A component of a path name exceeded NAME_MAX characters, or an entire path name exceeded PATH_MAX characters.
ENOENT	The AF_UNIX path name is not valid. The following reason code can accompany the return code: JRFileNotThere
ENOTDIR	A component of the path prefix of the path name in <i>sockaddr</i> is not a directory.

For a complete list of return codes for OpenExtensions callable services, see <u>Appendix A</u>, "Return Codes," <u>on page 487</u>. For a complete list of reason codes for OpenExtensions callable services, with explanations and required actions, see <u>Appendix B</u>, "Reason Codes," on page 495.

create_external_link (BPX1ELN) - Create a CMS External Link

BPX1ELN

link_contents_length link_contents link_name_length link_name mode return_value return_code reason_code

Purpose

Use the create_external_link (BPX1ELN) service to create a CMS external link. An external link can be used to:

- Reference data outside of BFS (data residing on a CMS minidisk or in an SFS directory)
- Create an implicit mount point
- · Contain data in an application-defined format

Parameters

link_contents_length

(input,INT,4) is a variable for specifying the length of the *link_contents* parameter. This must be value between 1 and 1023.

link_contents

(input,CHAR,*link_contents_length*) is a variable for specifying the contents of the external link to be created. The format of the information provided in this parameter depends on the file subtype specified in the *mode* parameter. For detailed information on the file subtypes, see the usage notes.

link_name_length

(input,INT,4) is a variable for specifying the length of the *link_name* parameter. This must be value between 1 and 1023.

link_name

(input,CHAR,*link_name_length*) is a variable for specifying the name of the external link being created.

mode

(input,INT,4) is a variable for specifying the mode of the external link. The mode includes the file type, the file subtype, and the permissions you grant to yourself, to your group, and to any user.

The file type and subtype are identified using the BPXYFTYP macro. Permissions are specified with the BPXYMODE macro. See <u>"BPXYFTYP – Map File Type Definitions" on page 423</u> and <u>"BPXYMODE – Map Mode Constants" on page 437</u>. File subtypes are described in detail in the usage notes.

return_value

(output,INT,4) is a variable where the service returns 0 if the request is successful, or -1 if it is not successful.

return_code

(output,INT,4) is a variable where the service stores the return code. A return code is returned only if *return_value* is -1.

reason_code

(output,INT,4) is a variable where the service stores the reason code. A reason code is returned only if *return_value* is -1.

Usage Notes

1. The BPX1ELN service creates external links, which are BFS objects. External links have different functions based on their subtype. The subtypes are:

FST_EXEC

The external link identifies a CMS module file that resides on a minidisk or in an SFS directory. The file is executed when specified on the invocation of the:

- C-Language exec() system call or the exec (BPX1EXC) callable service
- C-Language spawn() system call or the spawn (BPX1SPN) callable service
- OPENVM RUN command

FST_DATA

The external link identifies a non-BFS file residing on a minidisk or in an SFS directory that can be accessed by C-Language calls, such as open(), read(), write(), close(), and so on.

FST_MEL

The external link identifies a Mount External Link (MEL). When a MEL is encountered during path name resolution, it is treated as a directory with a file system mounted on it. Path name resolution continues in the "mounted" file system.

FST_SOCKET

(Reserved for IBM Use Only) The external link identifies a socket. Sockets external links are created through appropriate C library functions; they should not be explicitly created by user-written applications.

User Defined

Subtypes in the range of 100-200 (decimal) are reserved for application-defined external links.

- 2. You can also create external links by using the CMS OPENVM CREATE EXTLINK command. For more information, see the *z/VM: OpenExtensions Commands Reference*.
- 3. No syntax verification is done on the content of a link when an external link is created. The syntax is verified by the individual functions that refer to the external link.
- 4. When FST_DATA and FST_EXEC external links are used, authorization checking is done on two levels. The first authorization is verified based on the mode parameter associated with the external link. This authorization is done according to the POSIX requirements. The second authorization is based on the traditional CP and CMS authorization rules for linking and accessing minidisks, SFS directories and files, and so on.
- 5. An FST_DATA external link specified on a C-language open() system call is converted into an ANSI fopen() internally by the C run-time library. The access mode used for the fopen() is coded in the external link contents as &&& or &&B (or &&b). The characters && are replaced with the access mode specified on the open() request according to Table 2 on page 61.

Table 2. open() Request Access Mode with Characters &&		
Access made on fenen()	Access mode on open()	
Access mode on fopen()	with &&&	with &&B
O_RDONLY	r	rb
O_WRONLY	r+	r+b
O_RDWR	r+	r+b
O_WRONLY + O_APPEND	a	ab
O_RDWRLY + O_APPEND	a+	a+b

Table 2. open() Request Access Mode with Characters && (continued) Access mode on open()		
Access mode on fopen()	with &&&	with &&B
O_WRONLY + O_TRUNC	W	wb
O_RDWRLY + O_TRUNC	w+	w+b
O_WRONLY + O_APPEND + O_TRUNC	-	-
O_RDWR + O_APPEND + O_TRUNC		
Note: O_WRONLY is not strictly supported; it is mapped to O_RDWR. The O_CREAT, O_EXCL,		

O_NOCTTY, and O_NONBLOCK flags are ignored.

Example

The following examples follow the rules of reentrancy. For linkage information, see <u>Appendix D</u>, "Reentrant and Nonreentrant Linkage Examples," on page 551.

Example 1: The following code creates an external link named /u/dpt37/payroll with the subtype FST_DATA. Specifying this external link on a C-program open() system call is like specifying the link contents on a C-program fopen() system call.

MVC BUFFERA(20),=CL20'//PAYROLL.FILE.A,&&&' BUFLENA, =F'20' MVC BUFFERB(16),=CL16'/u/dpt37/payroll' BUFLENB,=F'16' MVC MVC XC S_MODE,S_MODE MVI S_TYPE,FT_EXTLINK External Link S_SUBTYPE,FST_DATA sub-type:DATA S_MODE2,S_IRUSR Read Wrt Read Wrt S_MODE3,S_IWUSR+S_IRGRP+S_IWGRP+S_IROTH MVI Read Wrt Read Wrt Read MVI MVI SPACE , Create external link (BUFLENA, Input: Link contents length BUFFERA, Input: Link contents BUFLENB, Input: Link name length BUFFERB, Input: Link name MODE, Input: Mode RETVAL, Return value: 0 or -1 RETCODE, Return code RSNCODE), Reason code CALL RSNCODE), VL,MF=(E,PLIST) Reason code

If you later run a C program which has the following statements in it:

```
fd = open("/u/dpt37/payroll",0_RDWR);
read(fd,buffA,n);
write(fd,buffB,m);
.....
```

the result would be as if you executed:

```
FILE * stream;
stream = fopen("//PAYROLL.FILE.A","r+ ");
fread(buffA,1,n,stream);
fwrite(buffB,1,m,stream);
.....
```

Example 2: The following code creates an external link named /clearscreen with subtype FST_EXEC. Specifying this external link on the CMS OPENVM RUN command (or on a C-program exec() or spawn()

+

+

+

+

+

+

+

+

+

+

+

+

system call) causes the VMFCLEAR MODULE, loaded as a nucleus extension or residing on an accessed minidisk or SFS directory, to be executed.

BUFFERA(17),=CL17'VMFCLEAR MODULE *'
BUFLENA,=F'17' MVC MVC BUFFERB(16),=CL16'/bin/clearscreen' MVC BUFLENB,=F'16' S_MODE,S_MODE MVC ХС S_TYPE,FT_EXTLINK S_SUBTYPE,FST_EXEC MVI External Link S_SUBTYPE,FST_EXEC sub-type: EXECUTABLE S_MODE3,S_IXUSR+S_IXGRP+S_IXOTH MVI MVI SPACE CALL BPX1ELN, Create external link Input: Link contents length Input: Link contents Input: Link name length Input: Link name Input: Mode (BUFLENA, BUFFERA, BUFLENB, BUFFERB, MODE, Input: Mode RETVÁL, Return value: 0 or -1 Return code Reason code RETCODE. RSNCODE), RSNCODE), Reason code VL,MF=(É,PLIST)

Example 3: The following code creates an external link named /u/gene with subtype FST_MEL. References to this external link will cause path name resolution to continue at the directory identified by the contents of the external link (/../VMBFS:VMSYSU:EUGENE/work/).

> MVC BUFFERA(17),=CL29'/../VMBFS:VMSYSU:EUGENE/work/' MVC. BUFLENA, =F 29 BUFFERB(16),=CL17'/u/gene' BUFLENB,=F'7' MVC MVC S_MODE,S_MODE S_TYPE,FT_EXTLINK XC MVI External Link S_SUBTÝPE,FST_MEL sub-type: MOUNT S_MODE2,S_IRUSR Read Wrt Srch Read Srch Read Srch MVI MVI S MODE3, S IWUSR+S IXUSR+S IRGRP+S IXGRP+S IROTH+S IXOTH MVI SPACE BPX1ELN, CALL Create external link (BUFLENA, Input: Link contents length BUFFERA, Input: Link contents Input: Link name length BUFLENB, BUFFERB, Input: Link name Input: Mode MODE, RETVAL, Return value: 0 or -1 RETCODE Return code RSNCODE), Reason code RSNCODE), VL,MF=(E,PLIST) Reason code

Return Codes and Reason Codes

This service can return the following return codes:

Return Code	Explanation
EACCES	The requested operation requires writing in a directory with a mode that denied write permission.
EEXIST	The external link already exists.
	Consult the reason code to determine the exact reason the error occurred. The following reason code can accompany this return code: JRExtFileAlreadyExists.
EINVAL	At least one parameter is not valid.
	Consult the reason code to determine the exact reason the error occurred. The following reason codes can accompany this return code: JRCompNotDir, JREndingSlashExtlink, and JRInvalidExtLinkLen.

Return Code	Explanation
ENAMETOOLONG	The <i>link_name</i> argument is longer than 1023 characters, or some component of that name is longer than 255 characters. CMS does not support name truncation.
EROFS	The requested operation requires writing in a directory on a read-only file system.
	Consult the reason code to determine the exact reason the error occurred. The following reason code can accompany this return code: JRReadOnlyFS.

For a complete list of return codes for OpenExtensions callable services, see <u>Appendix A</u>, "Return Codes," <u>on page 487</u>. For a complete list of reason codes for OpenExtensions callable services, with explanations and required actions, see Appendix B, "Reason Codes," on page 495.

Related Services

Other callable services related to this service are:

- "chown (BPX1CHO) Change the Owner or Group of a File or Directory" on page 31
- "exec (BPX1EXC) Run a Program" on page 72
- "Istat (BPX1LST) Get Status Information about a File or Symbolic Link by Path Name" on page 157
- "mkdir (BPX1MKD) Make a Directory" on page 160
- "mknod (BPX1MKN) Make a FIFO or Character Special File" on page 163
- "mount (BPX1MNT) Make a File System Available" on page 166
- "open (BPX1OPN) Open a File" on page 181
- "readlink (BPX1RDL) Read the Value of a Symbolic Link" on page 236
- "rename (BPX1REN) Rename a File or Directory" on page 251
- "rmdir (BPX1RMD) Remove a Directory" on page 256
- "spawn (BPX1SPN) Spawn a Process" on page 333
- "symlink (BPX1SYM) Create a Symbolic Link to a Path Name" on page 345
- "unlink (BPX1UNL) Remove a Directory Entry" on page 379.

create_thread_environment (BPX1CTE) — Create POSIX Thread Environment

BPX1CTE

module_name return_value return_code reason_code

Purpose

Use the create_thread_environment (BPX1CTE) service to create the language environment necessary to support POSIX threads.

Parameters

module_name

(input,CHAR,8) is a variable for specifying the name of the language exits module. The name must be left justified and padded with blanks.

return_value

(output,INT,4) is a variable where the service returns 0 if the request is successful, or -1 if it is not successful.

return_code

(output,INT,4) is a variable where the service stores the return code. A return code is returned only if *return_value* is -1.

reason_code

(output,INT,4) is a variable where the service stores the reason code. A reason code is returned only if *return_value* is -1.

Usage Note

The language exits module should be built in the same way as described for the language environment manager in the *z/VM: CMS Application Multitasking*.

Example

The code in this example initializes the POSIX process environment and establishes the assembler language environment manager. This example follows the rules of reentrancy. For linkage information, see Appendix D, "Reentrant and Nonreentrant Linkage Examples," on page 551.

```
MVC
      LANGMAN(8),=C'DMSHASM '
                                Assembler Environment Manager
SPACE
CALL BPX1CTE,
                                                               +
      (LANGMAN,
                            Input: Language Manager
                                                               +
      RETVAL,
                            Return value: -1 or not return
                                                               +
      RETCODE,
                            Return code
      RSNCODE),
                            Reason code
      VL,MF=(É,PLIST)
```

Return Codes and Reason Codes

This service can return the following return codes:

Return Code	Explanation
ECMSINITIAL	The maximum number of OpenExtensions processes has already been reached.
ENOENT	The specified language exits module cannot be found or loaded
ENOMEM	There is not enough storage to load the specified language exits module.

For a complete list of return codes for OpenExtensions callable services, see <u>Appendix A</u>, "Return Codes," <u>on page 487</u>. For a complete list of reason codes for OpenExtensions callable services, with explanations and required actions, see Appendix B, "Reason Codes," on page 495.

DLL_delete (BPX1DEL) - Delete a Program from Storage

BPX1DEL

entrypt_address return_value return_code reason_code

Purpose

Use the DLL_delete (BPX1DEL) service to delete a previously-loaded program from the storage of the caller's process.

Parameters

entrypt_address

(input,INT,4) is a variable for specifying the entry point address of the program to be deleted. This value was returned by the DLL_load (BPX1LOD) service when the program was loaded.

return_value

(output,INT,4) is a variable where the service returns 0 if the request is successful, or -1 if it is not successful.

return_code

(output,INT,4) is a variable where the service stores the return code. A return code is returned only if *return_value* is -1.

reason_code

(output,INT,4) is a variable where the service stores the reason code. A reason code is returned only if *return_value* is -1.

Usage Notes

1. Calling DLL_delete (BPX1DEL) to delete a program from storage may not actually result in the program being removed from storage. If the program has been loaded more than once, the program remains in storage until DLL_delete is called the exact number of times that the program was loaded.

Example

The program ictasma located at **ict/bin** is loaded into storage using BPX1LOD, branched to, and then deleted from storage using BPX1DEL.

```
BUFLENA, =F'16'
MVC
MVC
      BUFFERA(16),=C'/ict/bin/ictasma'
      OPTIONS,=A(0)
LIBPTHLN,=A(0)
MVC
MVC.
SPACE
CALL
      BPX1LOD
                              Load Program
      (BUFLENA,
                             Input: Pathname length
      BUFFERA,
                             Input: Pathname
                              Input: Options
      OPTIONS
                              Input: Library Path Length
      LIBPTHLN,
      LIBPATH,
                              Input: Library Path
      EPADDR,
                              Return value: -1 or entry pt addr +
      RETCODÉ
                              Return code
      RSNCODE),
                              Reason code
      VL,MF=(E,PLIST)
      R15, EPADDR
                              Load return value
С
      R15,=F'-1'
                              Test for -1 return
BE
      PSEUDO
                              Branch on error
SPACE ,
```

L	R15,EPADDR			
BALR	R14, R15	Branch	to loaded program	
		Dranen	to rouded program	
SPACE				
CALL	BPX1DEL,	Delete	program	+
	(EPADDR,		Entry point address	+
		Input.	Lifty point address	
	RETVAL,	Return	value: -1 or 0	+
	RETCODE,	Return	code	+
	RSNCODE),	Reason	codo	-
		Reason	Code	т
	VL,MF=(E,PLIST)			-

Return Codes and Reason Codes

This service can return the following return codes:

Return Code Explanation

EINVAL

The *entrypt_address* parameter contains an entry point address that is not valid. The specified entry point address does not represent a currently loaded program in the caller's process.

For a complete list of return codes for OpenExtensions callable services, see <u>Appendix A</u>, "Return Codes," <u>on page 487</u>. For a complete list of reason codes for OpenExtensions callable services, with explanations and required actions, see <u>Appendix B</u>, "Reason Codes," on page 495.

Related Services

Another callable service related to this service is:

• "DLL_load (BPX1LOD) - Load a Program into Storage" on page 69

DLL_load (BPX1LOD) – Load a Program into Storage

BPX1LOD

filename_length filename flags libpath_length libpath return_value return_code reason_code

Purpose

Use the DLL_load (BPX1LOD) service to load an executable program into the caller's process.

Parameters

filename_length

(input,INT,4) is a variable for specifying the length of the *filename* parameter. The length can be a value in the range 1 to 1023.

filename

(input,CHAR, filename_length) is a variable for specifying the name of the file to be loaded:

- If *filename* does not contain a / (slash), it is treated as a base name, and should be in one of the directories listed in the supplied *libpath* parameter. If the *libpath* parameter is null, the file must be in the current directory.
- If *filename* is not a base name (it contains at least one / (slash)), the name is used "as is" without using the *libpath* parameter to locate the file.
- If *filename* is a base name, it can be up to 255 characters long.
- If *filename* is a path name, see <u>"Understanding Byte File System (BFS) Path Name Syntax" on page</u> 6.

flags

(input,INT,4) is a variable for specifying option flags that indicate what optional processing is to be performed on behalf of the caller. The only valid values for this parameter are: X'00000000'.

libpath_length

(input,INT,4) is a variable for specifying the length of the *libpath* parameter. If the value of this parameter is zero, the *libpath* parameter is ignored.

libpath

(input,CHAR,*libpath_length*) is a variable for specifying the library path to be searched in determining the fully-qualified path name of the file specified in the *filename* parameter. The library path consists of a series of path names separated by colons. The path names in the list are searched one at a time until the specified file name is located. If the list of path names begins with a colon or ends with a colon, the working directory of the calling process is used to locate the file. Each path name in the list can have a maximum length of 1024 bytes.

The following is an example of a valid library path:

/usr1/bin:/grp1/bin:/bin

return_value

(output,INT,4) is a variable where the service returns the entry point address of the program that was loaded into storage if the request is successful, or -1 if the request is not successful.

If the loaded program is an AMODE(31) program, the high order bit of the return value is turned on. For this reason, applications testing for a failure condition must explicitly check for a -1 value. Simply checking for a value of less than zero will not produce the desired results.

return_code

(output,INT,4) is a variable where the service stores the return code. A return code is returned only if *return_value* is -1.

reason_code

(output,INT,4) is a variable where the service stores the reason code. A reason code is returned only if *return_value* is -1.

Usage Notes

- 1. If the specified file name represents an external link, the program is loaded from the caller's CMS search order. The external name is used only if the name is eight characters or less; otherwise, the caller receives an error from the DLL_load service.
- 2. When running from a pthread_created thread (pthread) the specified file is loaded into storage and associated with the Initial Pthread Creating Task (IPT) to allow the sharing of a program across multiple threads without the problem of the program disappearing unexpectedly when a thread terminates.
- 3. Because this service does not cause the specified program to be executed, the set-user-ID and set-group-ID flags have no impact on the process.
- 4. If a program that is loaded into storage with this service is not deleted from storage, then the program remains in storage until the calling task terminates, if it is not a pthread, or when the Initial Pthread Creating Task (IPT) terminates, if the caller is a pthread.

Characteristics and Restrictions

There are no restrictions on the use of DLL_load.

Example

The program ictasma located at ict/bin is loaded into storage and then branched to.

```
MVC
      BUFLENA, =F'16'
      BUFFERA(16),=C'/ict/bin/ictasma'
MVC
      OPTIONS,=A(0)
LIBPTHLN,=A(0)
MVC
MVC
SPACE ,
      BPX1LOD,
CALL
                             Load program
                            Input: Pathname length
      (BUFLENA,
                                                                 +
                            Input: Pathname
Input: Options
      BUFFERA,
                                                                 +
      OPTIONS
      LIBPTHLN,
                            Input: Library Path Length
      LIBPATH,
                             Input: Library Path
      EPADDR,
                             Return value: -1 or entrypt addr
      RETCODE
                            Return code
      RSNCODE)
                            Reason code
      VL,MF=(É,PLIST)
                                           SPACE
      R15, EPADDR
                            Load return value
L
      R15,=F'-1'
С
                             Test for -1 return
ΒE
      PSEUDO
                             Branch on error
SPACE
      R15, EPADDR
BALR
      R14, R15
                             Branch to loaded program
```

Return Codes and Reason Codes

This service can return the following return codes:

Return Code	Explanation
EACCES	The caller does not have appropriate permissions to run the specified file. It may lack permission to search a directory named in the <i>pathname</i> parameter; or it may lack execute permission for the file to be run; or the file to be run is not a regular file, and the system cannot run files of that type.
ENAMETOOLONG	The <i>filename</i> argument is longer than 1023 characters, or some component of the file name is longer than 255 characters. CMS does not support name truncation.
ENOENT	No file name was specified, or one or more of the components of the specified <i>filename</i> were not found.
ENOEXEC	The specified file has execute permission, but is not in the proper format to be a process image file.
ENOMEM	The file to be loaded requires more memory than is permitted by the hardware or the operating system.
ENOTDIR	A directory component of <i>filename</i> is not a directory.
EINVAL	The <i>flags</i> parameter specified contains an unsupported value.
EMFILE	Too many open files. An attempt was made to open more than the maximum number of file descriptors (OPEN_MAX) allowed in this process.
ENFILE	Too many files are open in the system. The system reached its predefined limit for simultaneously open files and temporarily could not accept requests to open another one.

For a complete list of return codes for OpenExtensions callable services, see <u>Appendix A</u>, "Return Codes," <u>on page 487</u>. For a complete list of reason codes for OpenExtensions callable services, with explanations and required actions, see <u>Appendix B</u>, "Reason Codes," on page 495.

Related Services

Another callable service related to this service is:

• <u>"DLL_delete (BPX1DEL) – Delete a Program from Storage" on page 67</u>

exec (BPX1EXC) - Run a Program

BPX1EXC

pathname_length pathname argument_count argument_length_list argument_list environment_count environment_data_length environment_data_list exit_routine_address exit_parameter_list_address return_value return_code reason_code

Purpose

Use the exec (BPX1EXC) service to run a CMS module file. You identify the file by its path name. This service replaces the current process image that calls the service with a new process image for the executable file being run.

Parameters

pathname_length

(input,INT,4) is a variable for specifying the length of the *pathname* parameter.

pathname

(input,CHAR,*pathname_length*) is a variable for specifying the path name of the file to be run. See "Understanding Byte File System (BFS) Path Name Syntax" on page 6.

The name specified in this parameter is case-sensitive (not automatically uppercased), whether the file resides in BFS or outside of BFS. For information on how the exec service searches for the specified file, see usage notes "11" on page 74 and "12" on page 74.

argument_count

(input,INT,4) is a variable for specifying the number of 4-byte pointers in the arrays specified in the *argument_length_list* and *argument_list* parameters. If the program needs no arguments, specify 0.

argument_length_list

(input,INT,*argument_count*) is a variable for specifying an array of 4-byte pointers, each of which is the address of a fullword containing the length of an argument to be passed to the specified program. If the program needs no arguments, specify 0.

argument_list

(input,INT,*argument_count*) is a variable for specifying an array of 4-byte pointers, each of which is the address of a character string to be passed to the specified program as an argument. The length of each argument is specified by the corresponding element in the *argument_length_list* parameter. If the program needs no arguments, specify 0.

environment_count

(input,INT,4) is a variable for specifying the number of 4-byte pointers in the arrays specified in the *environment_data_length* and *environment_data* parameters. If the program needs no environment data, specify 0.

environment_data_length

(input,INT,*environment_count*) is a variable for specifying an array of 4-byte pointers, each of which is the address of a fullword containing the length of an environment variable to be passed to the specified program. If the program does not use environment variables, specify 0.

environment_data_list

(input,INT,*environment_count*) is a variable for specifying an array of 4-byte pointers, each of which is the address of a character string to be passed to the specified program as an environment variable. The length of each environment variable is specified by the corresponding element in the *environment_data_length* parameter. If the program does not use environment variables, specify 0.

exit_routine_address

(input,INT,4) is a variable for specifying the address of the user's exit routine. If a user exit is not to be invoked, specify 0.

exit_parameter_list_address

(input,INT,4) is a variable for specifying the address of the user exit parameter list. This value is in register 1 when the user exit receives control. If the user exit is not to be invoked or does not require parameters, specify 0.

return_value

(output,INT,4) is a variable where the service returns -1 if it is not successful. If successful, the service does not return.

return_code

(output,INT,4) is a variable where the service stores the return code. A return code is returned only if *return_value* is -1.

reason_code

(output,INT,4) is a variable where the service stores the reason code. A reason code is returned only if *return_value* is -1.

Usage Notes

- 1. This call is not supported from REXX. If BPX1EXC is called from REXX, results are unpredictable. If you want to invoke a BFS file from REXX, consider using the spawn (BPX1SPN) service.
- 2. The following characteristics of the calling process are changed when the service gives control to the new executable file:
 - The current process image is replaced with a new process image for the executable file to be run.
 - All open file descriptors remain open unless the FCTLCLOEXEC flag is set.
 - Signals set to be caught are reset to their default.
 - If the set-user-ID mode bit of the new executable file is set and the invoker is authorized, the effective user ID and saved set-user-ID of the process are set to the owner user ID of the new executable file. See <u>"BPXYMODE Map Mode Constants" on page 437</u>. The effective user ID of the process is always saved as the saved set-user-ID.
 - If the set-group-ID mode bit of the new executable file is set and the invoker is authorized, the effective group ID and saved set-group-ID of the process are set to the group ID of the new executable file. See <u>"BPXYMODE Map Mode Constants" on page 437</u>. The effective group ID of the process is always saved as the saved set-group-ID.
- 3. The S_ISVTX (sticky) mode bit of the executable file is not supported by OpenExtensions and is ignored.
- 4. The new process image inherits the following from the calling process image:
 - Process ID
 - Parent process ID

- The time left until an alarm signal is generated
- File mode creation mask
- Process signal mask
- Pending signals
- Time accounting information.

For more information, see <u>"times (BPX1TIM) – Get Process and Child Process Times" on page 371</u> and "BPXYTIMS – Map the Processor Time Structure for the times Service" on page 475.

- 5. All open files and directories that are not in the byte file system will remain open.
- 6. There is no return to the caller on a successful invocation of the exec service. Any storage subpools associated with the svc level of the caller are released.
- 7. The register usage on entry to the user exit is:
 - R0: Undefined.
 - R1: Address of the user exit parameter list, as specified by the caller of the exec service.
 - R2-R12: Undefined.
 - R13: Address of a 96-byte work area in user storage.
 - R14: The return address from the user exit to the exec service. This address *must* be preserved by the user exit.
 - R15: Address of the user exit.
- 8. The user exit receives control with the following attributes:
 - Supervisor state
 - PSW key of the invoker of exec
 - Amode=31
 - Enabled for interrupts
- 9. BFS authorization checking is performed on the module to be executed. The file permissions must specify execute authority for the file class to which the caller belongs (file owner class, file group class or file other class).
- 10. If the file to be executed resides in a file pool that is accessed through TSAF or AVS, it cannot be invoked if either the set-group-ID mode bit or the set-user-ID mode bit is on and either the effective UID or the effective GID of the caller does not match that of the file.
- 11. Unlike the C/C++ execlp() and execvp() functions, BPX1EXC does not use the environment variable PATH to construct a search order.
- 12. The file to be invoked must be a relocatable executable CMS module created by the GENMOD command, the BIND command, the c89 utility, or the cxx utility. The file type does not have to be MODULE. (If the file is not relocatable, results are unpredictable.)

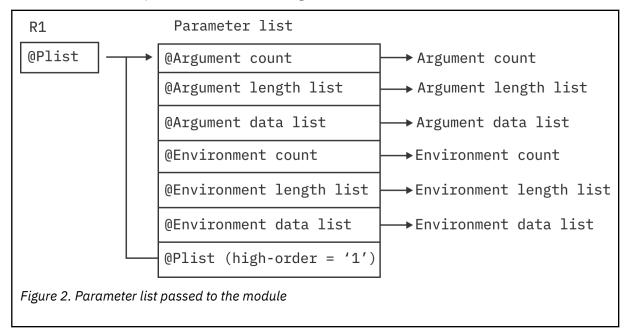
The file can reside in the byte file system or in the CMS record file system. The exec service first looks for an executable file in the byte file system. If this fails, the service looks for an external link with a subtype of FST_EXEC. If the file is not an external link, the service parses the path name into a CMS file ID and looks for the file in the record file system.

If the file is an external link or a CMS file ID and the file type is not specified, MODULE is assumed. If the file mode is not specified, * is assumed. If the file type is MODULE or *, and the file mode is *, the exec service searches for a nucleus extension.

To ensure that a nucleus extension is run in the calling process, it must have been established in the CMS Commands process or in the same CMS process that invokes this service. If a nucleus extension is run in a process other than the calling process, and it uses OpenExtensions services, results are unpredictable.

If the file is not a nucleus extension, or no search was made for a nucleus extension because the file ID criteria described above were not met, the exec service then searches for the file on the accessed minidisks and directories.

- 13. If the CMS module file to be executed contains MAP information, it is copied into the loader tables. However, because the loader tables are shared among all the processes in the virtual machine, the information in the loader tables cannot safely be relied upon in a multitasking environment.
- 14. The executable file to be run receives control with the same attributes as if it were invoked by CMSCALL, except that register 1 contains the address of an exec style parameter list, and the contents of register 0 are not defined. The parameter list consists of the following parameter addresses. In the last parameter address, the high-order bit is 1.



The last parameter passed to the executable file identifies the parameter list as a POSIX style parameter list.

Register 13 contains a pointer to a user save area that you can use to save the calling program's registers. Note, however, that saving the caller's registers is optional, because CMS does it automatically. The user save area also contains a call type flag (USECTYP) that is set to X'10' to indicate that register 1 points to an exec style parameter list. The user save area can be mapped using the USERSAVE macro.

- 15. Exec performs preliminary error checking before removing the caller from storage. Control will return to the caller if an error is detected at this time. If an error is encountered after the caller is cleaned up, an abend will occur.
- 16. If the set-user-ID or set-group-ID mode bit of the executable file is set and will result in a change to the effective user ID or effective group ID, then the requestor must be authorized to have its IDs changed, and the file server on which the file resides must be authorized to change the IDs of another user.

The following authorization applies to the requestor:

- The External Security Manager (ESM) must grant the requestor authority to have its IDs changed, or
- An ESM must not be installed or must defer authorization to CP, and:
 - The effective UID of the active process must be 0, or
 - The requesting VM user ID must have the attribute POSIXOPT EXEC_SETIDS ALLOW set, either through a statement in its CP directory entry or through a specified or defaulted setting in the system configuration file that is not overridden in the directory entry.

The following authorization applies to the file server on which the file resides:

- The ESM must have identified to CP that the file server is authorized to change the IDs of another user when the file server logged on, or
- An ESM must not be installed or must defer authorization to CP, and the file server must have the attribute POSIXOPT SETIDS ALLOW set through a statement in its CP directory entry.

Characteristics and Restrictions

The user exit is given control while the exec (BPX1EXC) service is still in progress. The user exit should not attempt to use any OpenExtensions service that alters or terminates the current process (that is, the exec, exit, and kill services). If such services are attempted, the results are unpredictable. Signals cannot be delivered while in the user exit, because the exec service is still in progress and signal delivery is inhibited.

Example

The program ictasma located at **ict/bin** gets control and is passed arguments WK18, DEPT37A, and RATE(STD,NOEXC,NOSPEC). No environment arguments are passed. This example follows the rules of reentrancy. For linkage information, see <u>Appendix D</u>, "Reentrant and Nonreentrant Linkage Examples," on page 551.

	MVC MVC MVC	BUFLENA,=F'15' BUFFERA(15),=C'ict/bi ARGCNT,=F'3'	
*	LA ST LA ST	R15,4 R15,ARGLLST+00 R15,=CL4'WK18' R15,ARGSLST+00	First Length Length parm list Argument Argument address parm list
*	LA ST LA ST	R15,7 R15,ARGLLST+04 R15,=CL7'DEPT37A' R15,ARGSLST+04	Second Length Length parm list Argument Argument address parm list
*	LA ST LA ST	R15,22 R15,ARGLLST+08 R15,=CL22'RATE(STD,NO R15,ARGSLST+08	Third Length Length parm list EXC,NOSPEC)' Argument Argument address parm list
	MVC MVC MVC	ENVCNT,=F'0' ENVLENS,=F'0' ENVPARMS,=F'0'	Number of env. data items passed Addr of end. data length list Add of env. data
*	MVC MVC SPACE CALL	EXITRTNA,=V(EXITRTN) EXITPLA,=A(exit param	->exit routine eter list as expected by EXITRTN) Input: Pathname length + Input: Argument count + Input: Argument length list + Input: Argument address list + Input: Environment count + Input: Environment length list + Input: Environment address list + Input: Exit routine address or 0 + Input: Exit Parm list address or 0+ Return value: -1 or not return + Return code + Reason code +

Return Codes and Reason Codes

This service can return the following return codes:

Return Code	Explanation	
EACCES	The caller does not have appropriate permissions to run the specified file. It may lack permission to search a directory named in the <i>pathname</i> parameter; or it may lack execute permission for the file to be run; or the file to be run is not a regular file, and the system cannot run files of its type.	
	Consult the reason code to determine the exact reason the error occurred. The following reason code can accompany this return code: JRExecNotRegFile.	
EAGAIN	Resources were temporarily unavailable.	
ECMSERR	An internal error occurred.	
	Consult the reason code to determine the exact reason the error occurred. The following reason code can accompany this return code: JRNoStorage.	
ELOOP	A loop exists in symbolic links encountered during resolution of the <i>pathname</i> argument. This error is issued if more than 8 symbolic links are detected in the resolution of the path name.	
EMFILE	The process has reached the maximum number of file descriptors it can have open.	
ENAMETOOLONG	The path name is longer than 1023 characters, or some component of the path name is longer than 255 characters. CMS does not support name truncation.	
ENFILE	CMS has reached the maximum number of file descriptors it can have open.	
ENOENT	No file named <i>pathname</i> was found, or no path name was specified.	
	Consult the reason code to determine the exact reason the error occurred. The following reason codes can accompany this return code: JRExecNmLenZero, JRFileNotThere, JRLinkNotFound, JRNoFileNoCreatFlag, and JRQuiescing.	
ENOEXEC	The specified file has execute permission, but is not in the proper format to be a process image file.	
ENOMEM	The new process requires more memory than is permitted by the hardware or the operating system.	
	Consult the reason code to determine the exact reason the error occurred. The following reason code can accompany this return code: JRExecFileTooBig.	
ENOTDIR	Some component of the path name is not a directory.	

For a complete list of return codes for OpenExtensions callable services, see <u>Appendix A</u>, "Return Codes," <u>on page 487</u>. For a complete list of reason codes for OpenExtensions callable services, with explanations and required actions, see <u>Appendix B</u>, "Reason Codes," on page 495.

Related Services

Other callable services related to this service are:

- "alarm (BPX1ALR) Set an Alarm" on page 18
- "chmod (BPX1CHM) Change the Mode of a File or Directory by Path Name" on page 28
- "create_external_link (BPX1ELN) Create a CMS External Link" on page 60
- "fcntl (BPX1FCT) Control Open File Descriptors" on page 88
- "fork (BPX1FRK) Create a New Process" on page 96

- "sigpending (BPX1SIP) Examine Pending Signals" on page 319
- "sigprocmask (BPX1SPM) Examine or Change a Thread's Signal Mask" on page 321
- <u>"spawn (BPX1SPN) Spawn a Process" on page 333</u>
- "stat (BPX1STA) -- Get Status Information about a File by Path Name" on page 340
- "umask (BPX1UMK) Set or Return the File Mode Creation Mask" on page 374.

_exit (BPX1EXI) — End a Process and Bypass the Cleanup

BPX1EXI

status_field

Purpose

Use the _exit (BPX1EXI) service to end the calling process, with the specified status being reported to its parent.

Parameters

status_field

(input,INT,4) is a variable for specifying the status of the ending process. If the contents of this parameter conform to the allowable exit status values, the service provides the contents to the parent when the wait (BPX1WAT) service is called. For a mapping of the this parameter and a description of the conforming status values, see <u>"BPXYWAST – Map the Wait Status Word" on page 486</u>.

Usage Notes

1. If the parent of the ending process has issued a wait call and is waiting for the ending process to end, the status is returned to the parent at once.

If the parent of the ending process is not waiting, the status is saved. It is returned to the parent if the parent later issues a wait call for the now-ended child.

If the parent of the ending process does not later wait for the ending process, the ending process's ID (PID) remains in use until the parent ends. Because the number of process IDs is a limited system resource, user and system availability for process IDs may be affected.

- 2. If the ending process is a session leader, the controlling terminal is disassociated from the session. The controlling terminal can then be acquired by a new controlling process.
- 3. Child processes of a process that ends are assigned the parent process ID of the init process (whose process ID is 1). The status of these child processes are reported to the init process that frees the PID and system resources associated with the ending process.
- 4. A **SIGCHLD** signal is sent to the parent of the ending process.
- 5. Ending a process does not end its child processes directly, however; under the following circumstances a **SIGHUP** signal is sent to a child process that can cause a child process to end:
 - If the ending process is a controlling process, a **SIGHUP** signal is sent to each process in the foreground process group of the controlling terminal belonging to the caller.
 - If ending a process leaves a process group orphaned and any member of that process group is stopped, each member of the process group is sent a **SIGHUP** signal followed by a **SIGCONT** signal.
- 6. The _exit service does not return to the caller. If it cannot complete its processing successfully, the caller receives an abend.

Characteristics and Restrictions

If the _exit (BPX1EXI) service is invoked with a normal exit status completion code, a normal return to the operating system results.

For a detailed description of the conforming exit status values, see <u>"BPXYWAST – Map the Wait Status</u> Word" on page 486.

Example

The following code ends the program and returns an exit code of 44 to the waiting parent process. This example follows the rules of reentrancy. For linkage information, see Appendix D, "Reentrant and Nonreentrant Linkage Examples," on page 551.

+

```
WAST(WAST#LENGTH),WAST
ХС
MVI WASTEXITCODE,44 User defined exit code
      BPX1EXI, End a process
(WAST), Input: Status field
VL,MF=(E,PLIST)
SPACE
CALL BPX1EXI,
                                                                    +
```

Related Services

Other callable services related to this service are:

- "close (BPX1CLO) Close a File or Socket" on page 34
- "cmsprocclp (BPX1MPC) Clean Up Kernel Resources" on page 38
- "wait (BPX1WAT) Wait for a Child Process to End" on page 385.

Note: The _exit (BPX1EXI) service is not related to the exit shell command and is different from the exit() ANSI C routine.

fchaudit (BPX1FCA) - Change Audit Flags for a File by Descriptor

BPX1FCA

file_descriptor audit_flags option_code return_value return_code reason_code

Purpose

Use the fchaudit (BPX1FCA) service to change the types of access to a file to be audited for the security product. You identify the file by its file descriptor.

For the corresponding service using a path name, see <u>"chaudit (BPX1CHA)</u> — Change Audit Flags for a File by Path Name" on page 23.

Parameters

file_descriptor

(input,INT,4) is a variable for specifying the file descriptor of the file to be changed.

audit_flags

(input,INT,4) is a variable for specifying the access to be audited. This parameter is mapped by the BPXYAUDT macro. See <u>"BPXYAUDT – Map Flag Values for the chaudit and fchaudit Services" on page</u> 413. Values for this parameter include any combination of the following:

Value	Description
AUDTREADFAIL	Audit failing read requests.
AUDTREADSUCCESS	Audit successful read requests.
ð	ð
AUDTWRITEFAIL	Audit failing write requests.
AUDTWRITESUCCESS	Audit successful write requests.
ð	ð
AUDTEXECFAIL	Audit failing execute or search requests.
AUDTEXECSUCCESS	Audit successful execute or search requests.

option_code

(input,INT,4) is a variable for specifying whether you are changing the auditing for the user or for the security auditor. This variable can have the following values:

Value

Meaning

0

The user's auditing is being changed.

1

The security auditor's auditing is being changed.

return_value

(output,INT,4) is a variable where the service returns 0 if the request is successful, or -1 if it is not successful.

return_code

(output,INT,4) is a variable where the service stores the return code. A return code is returned only if *return_value* is -1.

reason_code

(output,INT,4) is a variable where the service stores the reason code. A reason code is returned only if *return_value* is -1.

Usage Notes

- 1. Audit flags are stored with every object in the Byte File System. They are intended for use by an External Security Manager (ESM) and are not used by native BFS server security or auditing functions. You can use the fchaudit (BPX1FCA) service to change any of the audit flags, even when there is no ESM installed. However, because native BFS does not use the audit flags, they have no effect on security or auditing if no ESM is installed.
- 2. When no ESM is installed, the authority required to use this service is defined as follows:
 - To change the user audit flags, the user must be either a superuser or the owner of the file.
 - To change the auditor audit flags, the user must be a superuser.
- 3. When an ESM is installed, the authority requirements to use this service are defined by the ESM. For example, the ESM could define a level of authority called auditor authority, and further declare that auditor authority is required to change the auditor audit flags.

Example

The following code changes the audit for the standard input file to ReadFail, WriteFail and ExecFail. This example follows the rules of reentrancy. For linkage information, see <u>Appendix D</u>, "Reentrant and Nonreentrant Linkage Examples," on page 551. For the data structure, see <u>"BPXYAUDT – Map Flag Values</u> for the chaudit and fchaudit Services" on page 413.

MVI MVI MVI MVI SPACE	VI AUDTWRITEACCESS,AUDTWRITEFAIL VI AUDTEXECACCESS,AUDTEXECFAIL VI AUDTRSRV,X'00'			
CALL	BPX1FCA,	Change		+
	(=A(STDIN_FILENO),	Input:	File descriptor	+
	AUDT,	Input:	Audit flags, BPXYAUDT	+
	=A(0),	Input:	0 user, 1 security auditor	+
	RETVAL,		value: 0 or -1	+
	RETCODE,	Return	code	+
	RSNCODE),	Reason	code	+
	VL,MF=(E,PLIST)			-

Return Codes and Reason Codes

This service can return the following return codes:

Return Code	Explanation
EBADF	The <i>file_descriptor</i> parameter is not a valid file descriptor.
EINVAL	The <i>option_code</i> parameter is incorrect, or the file descriptor refers to an unnamed pipe and this service is not allowed on such a file.
EPERM	The effective user ID of the calling process does not match the owner of the file; or the calling process does not have appropriate privileges; or, if <i>option_code</i> indicated that the auditor audit flags were to be changed, then the user may not have had auditor authority.

Return CodeExplanationEROFSThe specified file is on a read-only file system.Consult the reason code to determine the exact reason the error occurred.
The following reason code can accompany this return code: JRReadOnlyFS.

For a complete list of return codes for OpenExtensions callable services, see <u>Appendix A</u>, "Return Codes," <u>on page 487</u>. For a complete list of reason codes for OpenExtensions callable services, with explanations and required actions, see Appendix B, "Reason Codes," on page 495.

Related Services

Other callable services related to this service are:

- "chaudit (BPX1CHA) Change Audit Flags for a File by Path Name" on page 23
- "stat (BPX1STA) -- Get Status Information about a File by Path Name" on page 340.

fchmod (BPX1FCM) — Change the Mode of a File or Directory by Descriptor

BPX1FCM

file_descriptor mode return_value return_code reason_code

Purpose

Use the fchmod (BPX1FCM) service to modify the permission bits that control the owner access, group access, and general access to the file. You can use this service to set flags that modify the user ID (UID) and group ID (GID) of the file when it is executed. You can also use this service to set the sticky bit to indicate from where the file should be fetched. You identify the file by its file descriptor.

For the corresponding service using a path name, see <u>"chmod (BPX1CHM) — Change the Mode of a File or</u> Directory by Path Name" on page 28.

Parameters

file_descriptor

(input,INT,4) is a variable for specifying the file descriptor of the file whose mode you want to change.

mode

(input,INT,4) is a variable for specifying the new mode of the file. This parameter, which is mapped by the BPXYMODE macro, identifies the file type and the permissions you grant to yourself, to your group, and to any user. See "BPXYMODE — Map Mode Constants" on page 437 for the parameter options.

return_value

(output,INT,4) is a variable where the service returns 0 if the request is successful, or -1 if it is not successful.

return_code

(output,INT,4) is a variable where the service stores the return code. A return code is returned only if *return_value* is -1.

reason_code

(output,INT,4) is a variable where the service stores the reason code. A reason code is returned only if *return_value* is -1.

Usage Notes

- 1. File descriptors open at the time of the call to the fchmod (BPX1FCM) service retain the access permission they had at the time the file was opened.
- 2. For mode bits to be changed, the effective UID of the calling process must match the file's owner UID, or the process must have appropriate privileges.
- 3. When the mode is changed successfully, the file's change time is updated as well.
- 4. Setting the set-group-ID-on-execution permission means that when this file is run, through the exec call, the effective GID of the process is set to the file's owner GID, so that the process seems to be running under the GID of the file, rather than that of the actual invoker.

The set-group-ID-on-execution permission is suppressed (the bit is turned off) if both of the following are true:

- The calling process does not have appropriate privileges.
- The file's owner GID does not match the effective GID or one of the supplementary GIDs of the calling process.
- 5. Setting the set-user-ID-on-execution permission means that when this file is run the process's effective UID will be set to the file's owner UID, so that the process seems to be running under the UID of the file's owner, rather than that of the actual invoker.

Example

The following code changes the permissions for the standard input file. This example follows the rules of reentrancy. For linkage information, see <u>Appendix D</u>, "Reentrant and Nonreentrant Linkage Examples," on page 551. For the data structure, see <u>"BPXYMODE – Map Mode Constants" on page 437</u> and <u>"BPXYFTYP</u> – Map File Type Definitions" on page 423.

S_MODE,S_MODE S_MODE2,S_IRUSR S_MODE3,S_IRWXU2+S_IR				
, BPX1FCM, (=A(STDIN_FILENO), S_MODE, RETVAL, RETCODE, RSNCODE), VL,MF=(E,PLIST)	Change file modes Input: File descriptor Input: Mode, BPXYMODE, BPXYFTYP Return value: 0 or -1 Return code Reason code	+ + + + + +		

Return Codes and Reason Codes

This service can return the following return codes:

Return Code	Explanation
EBADF	The <i>file_descriptor</i> parameter is not a valid file descriptor.
EPERM	The effective UID of the calling process does not match the owner of the file, and the calling process does not have appropriate privileges.
EROFS	The specified file is on a read-only file system.
	Consult the reason code to determine the exact reason the error occurred. The following reason code can accompany this return code: JRReadOnlyFS

For a complete list of return codes for OpenExtensions callable services, see <u>Appendix A</u>, "Return Codes," <u>on page 487</u>. For a complete list of reason codes for OpenExtensions callable services, with explanations and required actions, see Appendix B, "Reason Codes," on page 495.

Related Services

Other callable services related to this service are:

- "chmod (BPX1CHM) Change the Mode of a File or Directory by Path Name" on page 28
- "chown (BPX1CHO) Change the Owner or Group of a File or Directory" on page 31
- "mkdir (BPX1MKD) Make a Directory" on page 160
- "open (BPX1OPN) Open a File" on page 181
- "stat (BPX1STA) -- Get Status Information about a File by Path Name" on page 340.

fchown (BPX1FCO) — Change the Owner and Group of a File or Directory by Descriptor

file_descriptor owner_UID group_ID return_value return_code reason_code

Purpose

Use the fchown (BPX1FCO) service to change the owner, group, or both of a file. You identify the file by its file descriptor.

For the corresponding service using a path name, see <u>"chown (BPX1CHO) — Change the Owner or Group</u> of a File or Directory" on page 31.

Parameters

file_descriptor

(input,INT,4) is a variable for specifying the file descriptor of the file for which you wish to change the owner, group, or both.

owner_UID

(input,INT,4) is a variable for specifying the new owner UID assigned to the file, or the present value if there is no change. This parameter must be specified.

group_ID

(input,INT,4) is a variable for specifying the new group ID assigned to the file, or the present value if there is no change. This parameter must be specified.

return_value

(output,INT,4) is a variable where the service returns 0 if the request is successful, or -1 if it is not successful.

return_code

(output,INT,4) is a variable where the service stores the return code. A return code is returned only if *return_value* is -1.

reason_code

(output,INT,4) is a variable where the service stores the reason code. A reason code is returned only if *return_value* is -1.

Usage Notes

- 1. The fchown (BPX1FCO) service changes the owner UID and group ID of a file. Only a process with superuser authority can change the owner UID of a file.
- 2. The group ID of a file can be changed by a process if the process has appropriate privileges, or if a process meets all of the following conditions:
 - The effective UID of the process matches the file's owner UID.
 - The owner_UID value specified in the change request also matches the file's owner UID.

- The group_ID value specified in the change request is the effective GID, or one of the supplementary GIDs, of the calling process.
- 3. The set-user-ID-on-execution and set-group-ID-on-execution permissions of the file mode are automatically turned off.
- 4. If the change request is successful, the change time for the file is updated.
- 5. Values for both *owner_UID* and *group_ID* must be specified as they are to be set. If it is desired to change only one of these values, the other must be set to its present value to remain unchanged.

Example

The following code changes the owner and group for the standard input file. This example follows the rules of reentrancy. For linkage information, see <u>Appendix D</u>, "Reentrant and Nonreentrant Linkage Examples," on page 551.

```
MVC
       GROUPID,..
                                   Group ID
                                  User ID
MVC
       USERID,..
SPACE ,
CALL BPX1FCO,
                                  Change the owner and group of file+
       (=A(STDIN_FILENO), Input: File descriptor
USERTD Toput: New user TD for
                     Input: New user ID for file
Input: New group ID for file
Return value: O for file
       ÚSERID,
                                                                              +
       GROUPID.
                                                                              +
       RETVAL,
                                 Return value: 0 or -1
                                                                              +
       RETCODE,
                                   Return code
       RSNCODE),
                                  Reason code
       VL,MF=(É,PLIST)
```

Return Codes and Reason Codes

This service can return the following return codes:

Return Code	Explanation
EBADF	The <i>file_descriptor</i> parameter is not a valid file descriptor.
EINVAL	The <i>owner_UID</i> or <i>group_ID</i> parameter is incorrect, or <i>file_descriptor</i> refers to an unnamed pipe and this service is not allowed on such a file.
EPERM	The calling process does not have appropriate privileges.
EROFS	The specified file is on a read-only file system.
	Consult the reason code to determine the exact reason the error occurred. The following reason code can accompany this return code: JRReadOnlyFS.

For a complete list of return codes for OpenExtensions callable services, see <u>Appendix A</u>, "Return Codes," <u>on page 487</u>. For a complete list of reason codes for OpenExtensions callable services, with explanations and required actions, see <u>Appendix B</u>, "Reason Codes," on page 495.

Related Services

Other callable services related to this service are:

- "chown (BPX1CHO) Change the Owner or Group of a File or Directory" on page 31
- "fchmod (BPX1FCM) Change the Mode of a File or Directory by Descriptor" on page 84
- "fstat (BPX1FST) -- Get Status Information about a File by Descriptor" on page 102.

fcntl (BPX1FCT) – Control Open File Descriptors

BPX1FCT

file_descriptor action argument return_value return_code reason_code

Purpose

Use the fcntl (BPX1FCT) service to perform general control functions for open files and sockets. This service retrieves or sets the file descriptor flags, file status flags, and locking information.

Parameters

file_descriptor

(input,INT,4) is a variable for specifying the descriptor for a file or socket.

This parameter must specify an opened file descriptor, except when the *action* parameter is F_CLOSFD. In that case, this file descriptor is not expected to be in use.

action

(input,INT,4) is a variable for specifying the action to be performed. This parameter is mapped by the BPXYFCTL macro. For a list of action values, see <u>"BPXYFCTL – Map Command Values and Flags for</u> the fcntl Service" on page 422.

argument

(input/output,INT,4) is a variable for specifying either an argument or zero. The type of argument you can use depends upon the action requested in the previous parameter:

Action	Argument
F_CLOSFD	file_descriptor_2
F_DUPFD	file_descriptor_2
F_DUPFD2	file_descriptor_2
F_GETFD	Θ
F_GETFL	Θ
F_GETLK	lock_information
F_SETFD	file_descriptor_flags
F_SETFL	file_status_flags
F_SETLK	lock_information
F_SETLKW	lock_information

Argument Descriptions:

file_descriptor_2

is the name of a fullword containing a file descriptor. The function performed by the service depends on the specified action:

Action

Function Performed

F_DUPFD

The service returns the lowest file descriptor equal to or greater than *file_descriptor_2* not already associated with an open file.

F_DUPFD2

The service returns a file descriptor equal to *file_descriptor_2*. If the file identified by *file_descriptor_2* is already in use, the file is closed and *file_descriptor* is duplicated. If *file_descriptor* is equal to *file_descriptor_2*, *file_descriptor_2* is returned without closing it.

F_CLOSFD

The *file_descriptor_2* argument specifies the upper limit for the range of file descriptors to be closed, and *file_descriptor* specifies the lower limit. If a -1 is specified for *file_descriptor_2*, all file descriptors greater than or equal to the lower limit are closed.

file_descriptor_flags

is the name of a fullword containing the file descriptor flags to be set or retrieved for *file_descriptor*.

To get *file_descriptor_flags*, specify action F_GETFD. If successful, *return_value* maps to the bit settings of *file_descriptor_flags*.

Similarly, to set *file_descriptor_flags*, specify action F_SETFD and use the mapping to set or reset *file_descriptor_flags* to the desired value.

Note: After the FCTLCLOFORK flag has been set on, it cannot be set off again.

File descriptor flags are mapped by the BPXYFCTL macro. See <u>"BPXYFCTL – Map Command</u> Values and Flags for the fcntl Service" on page 422.

file_status_flags

is the name of a fullword containing the file status flags to be set or retrieved for *file_descriptor*.

To get *file_status_flags*, specify action F_GETFL. If successful, *return_value* maps to the bit settings of *file_status_flags*.

Similarly, to set *file_status_flags*, specify action F_SETFL and use the mapping to set or reset *file_status_flags* to the desired value. Only the O_APPEND, O_NONBLOCK, and O_SYNC flags are set when the action is F_SETFL; any other flags specified are ignored.

File status flags are used to set some of the open flags that are mapped by the BPXYOPNF macro. For the mapping of the file status flags, see <u>"BPXYOPNF – Map Flag Values for the open and fcntl</u> Services" on page 447.

Two masks are available for use with the return value from an F_GETFL request. You can extract the file access mode flags from the return value using the O_ACCMODE mask, or use the O_GETFL mask to extract both the file access mode and file status flags.

lock_information

is the name of a fullword containing a pointer to a structure containing information on a file segment for which locks are to be set, cleared, or queried.

The *lock_information* argument is mapped by the BPXYBRLK macro as follows:

Word Description

- 0 L_TYPE field: Bytes 0–1 specify the type of lock being set, cleared, or queried.
- 0 L_WHENCE field: Bytes 2–3 specify how the lock offset is to be determined.
- 1–2 L_START field specifies the starting byte offset of the lock to be set, cleared, or queried. This is a doubleword value.
- 3–4 L_LEN field specifies the length of the byte range to be set, cleared, or queried. This is a doubleword value.

Word Description

5 L_PID field, upon return from a F_GETLK request, contains the process ID of the process holding the blocking lock, provided that one was found.

See <u>"BPXYBRLK – Map the Byte Range Lock Request for the fcntl Service" on page 414</u>. For more information about these fields, see "File Locking" in "Usage Notes" on page 90.

return_value

(output,INT,4) is a variable where, if the request is successful, the service returns one of the following values, according to the specified action and argument. If the request is not successful, a -1 is returned.

Action	Argument	Return Value
F_CLOSFD	file_descriptor_2	0
F_DUPFD	file_descriptor_2	file_descriptor
F_DUPFD2	file_descriptor_2	file_descriptor
F_GETFD	0	file_descriptor_flags
F_GETFL	0	file_status_flags
F_GETLK	lock_information	lock_information
F_SETFD	file_descriptor_flags	0
F_SETFL	file_status_flags	0
F_SETLK	lock_information	0
F_SETLKW	lock_information	0

return_code

(output,INT,4) is a variable where the service stores the return code. A return code is returned only if *return_value* is -1.

reason_code

(output,INT,4) is a variable where the service stores the reason code. A reason code is returned only if *return_value* is -1.

Usage Notes

Closing Files: A process can use the BPX1FCT service to close a range of file descriptors. The *file_descriptor_2* argument must be greater than or equal to *file_descriptor*, or it can also be -1, which indicates that all file descriptors greater than or equal to *file_descriptor* are to be closed.

Use of F_CLOSFD is meant to be consistent with the close service. You cannot close file descriptors that could not also be closed using the close service, BPX1CLO.

If a file descriptor cannot be closed, it is considered an error, but the request continues with the next file descriptor in the range. File descriptors that are not in use are ignored.

File Locking: A process can use the fcntl (BPX1FCT) service to lock out other cooperating processes from part of a file, so that the process can read or write to that part of the file without interference from others. This can ensure data integrity when several processes have a file accessed concurrently.

Requests to lock files in NFS-mounted directories are ignored.

Locking operations are controlled with a structure mapped by BPXYBRLK, whose format is described under the *lock_information* parameter. This structure is needed whether the request be for setting a lock,

releasing a lock, or querying a particular byte range for a lock. The following is a more detailed description of the BPXYBRLK structure.

L_TYPE Field — This field specifies the type of lock to be set, cleared, or queried. Valid values for L_TYPE are as follows:

Value

Description

F_RDLCK

Indicates a *read lock*. Specified as a halfword integer value of 1, this is also known as a *shared lock*. This type of lock specifies that the process can read the locked part of the file, and other processes cannot write on that part of the file in the meantime. A process can change a held write lock, or any part of it, to a read lock, thereby making it available for other processes to read. Multiple processes can have read locks on the same part of a file simultaneously. To establish a read lock, a process must have the file accessed for reading.

F_WRLCK

Indicates a *write lock*. Specified as a halfword integer value of 2, this is also know as an *exclusive lock*. This type of lock indicates that the process can write on the locked part of the file, without interference from other processes. If one process puts a write lock on part of a file, no other process can establish a read lock or write lock on that same part of the file. A process cannot put a write lock on part of a file if there is already a read lock on an overlapping part of the file, unless that process is the only owner of that overlapping read lock. In such a case, the read lock on the overlapping section is replaced by the write lock being requested. To establish a write lock, a process must have the file accessed for writing.

F_UNLCK

Indicates unlock. Specified as a halfword integer value of 3, this is used to unlock all locks held on the given range by the requesting process.

L_WHENCE Field — This field specifies how the byte range offset is to be found within the file. The use of this field for the fcntl (BPX1FCT) service parallels its processing for the lseek (BPX1LSK) service. See "lseek (BPX1LSK) — Change the File Offset" on page 154 for more information.

Valid values for L_WHENCE are as follows:

Value

Description

SEEK_SET

Indicates the start of the file. It is specified as a halfword integer value of 0.

SEEK_CUR

Indicates the current file offset in the file. It is specified as a halfword integer value of 1.

SEEK_END

Indicates the end of the file. It is specified as a halfword integer value of 2.

L_START Field — This field identifies the part of the file to be locked, unlocked, or queried. The part of the file affected by the lock begins at this offset from the location specified by the L_WHENCE field. For example, if L_WHENCE is SEEK_CUR and L_START is 10, a F_SETLK request attempts to set a lock beginning 10 bytes past the current cursor position. The L_START value may be negative, provided that when added to the offset indicated by the L_WHENCE position, the resulting offset does not extend beyond the beginning of the file.

Note: Though you cannot request a byte range that begins or extends beyond the beginning of the file, you can request a byte range that starts or extends beyond the end of the file.

The use of the L_START field for the fcntl (BPX1FCT) service parallels its processing for the lseek (BPX1LSK) service. See "lseek (BPX1LSK) — Change the File Offset" on page 154 for more information.

L_LEN Field — This field gives the size of the locked part of the file, in bytes. The area affected begins at L_START and ends at L_START+L_LEN-1. The value specified for L_LEN cannot be negative. If a negative value is specified for L_LEN, a return value of -1 and a return code of EINVAL are returned. If L_LEN is

zero, the locked part of the file begins at the position specified by L_WHENCE and L_START, and extends to the end of the file.

L_PID Field — This field identifies the process ID of the process that holds the lock found on an F_GETLK request, if one was found.

Obtaining Locks: Locks can be set by specifying F_SETLK as the action parameter for the fcntl (BPX1FCT) service. If the lock cannot be obtained, a *return_value* of -1 is returned along with an appropriate *return_code* and *reason_code*. You can also use F_SETLK to release locks already held, by setting L_TYPE to F_UNLCK.

You can also set locks by specifying F_SETLKW as the action parameter. If the lock cannot be obtained because another process has a lock on all or part of the requested range, the F_SETLKW request waits until the specified range becomes free and the request can be completed. You can also use F_SETLKW to release locks already held, by setting L_TYPE to F_UNLCK.

If a signal interrupts a call to the fcntl (BPX1FCT) service while it is waiting in a F_SETLKW operation, the function returns with a *return_value* of -1, and a *return_code* of EINTR.

F_SETLKW operations have the potential for encountering deadlocks. This happens when process A is waiting for process B to unlock a region, and B is waiting for A to unlock a different region. If the system detects that a F_SETLKW might cause a deadlock, the fcntl (BPX1FCT) service returns with a *return_value* of -1 and a *return_code* of EDEADLK.

Determining Lock Status: A process can determine locking information about a file using F_GETLK as the action parameter for the fcntl (BPX1FCT) service. In this case, the *argument* parameter should specify a pointer to a structure mapped by the BPXYBRLK macro. This structure should describe a lock operation that the caller would like to perform. When the service returns, the structure is modified to describe the first lock found that would prevent the proposed lock operation from completing successfully.

If a lock is found that would prevent the proposed lock from being set, the F_GETLK request returns a modified structure whose:

- L_WHENCE value is always SEEK_SET
- L_START value gives the offset of the locked portion from the beginning of the file
- L_LEN value is set to the length of the locked portion of the file
- L_PID value is set to the process ID of the process that is holding the lock.

If there are no locks that would prevent the proposed lock operation from completing successfully, the returned structure is modified to have an L_TYPE of F_UNLCK, but otherwise remains unchanged.

Multiple Lock Requests: A process can have several locks on a file simultaneously, but can have only one type of lock set on any given byte. Therefore, if a process puts a new lock on part of a file that it had previously locked, the process has only one lock on that part of the file and the lock type is the one given by the most recent locking operation.

Releasing Locks: When an F_SETLK or F_SETLKW request is made to unlock a byte region of a file, all locks held by that process within the specified region are released. In other words, each byte specified on an unlock request is freed from any lock that is held against it by the requesting process.

All of a process's locks on a file are removed when the process closes a file descriptor for that file. Locks are not inherited by a child process created with the spawn (BPX1SPN) service. For more information, see "spawn (BPX1SPN) — Spawn a Process" on page 333.

Important Note:

All locks are advisory only. Processes can use locks to inform each other that they want to protect parts of a file, but locks don't prevent I/O on the locked parts. A process that has appropriate permissions on a file can perform whatever I/O it chooses, regardless of what locks are set. Therefore, file locking is only a convention, and it works only when all processes respect the convention.

Example

The code for the first example duplicates the standard error file descriptor to a file descriptor greater than or equal to FILEDES2. The code for the second example set a shared byte range lock. These examples follow the rules of reentrancy. For linkage information, see <u>Appendix D</u>, "Reentrant and Nonreentrant Linkage Examples," on page 551. For the data structure, see <u>"BPXYFCTL – Map Command Values and Flags for the fcntl Service" on page 422</u>, <u>"BPXYBRLK – Map the Byte Range Lock Request for the fcntl Service" on page 414</u>, and "BPXYOPNF – Map Flag Values for the open and fcntl Services" on page 447.

```
* for 2nd parm F_DUPFD, F_DUPFD2
                                                3rd parm file desc no..
* for 2nd parm F_GETFD, F_GETFL
                                                3rd parm 0
* for 2nd parm F_SETFD 3rd parm BPXYFCTL
* for 2nd parm F_GETLK, F_SETLK, F_SETLKW 3rd parm BPXYBRLK
* for 2nd parm F_SETFL
                                                3rd parm BPXYOPNF
          SPACE
* Example 1 - duplicate file descriptor
MVC FILEDES2,=F'20' Ge
                                         Get free file descriptor >= 20
          SPACE
          CALL BPX1FCT,
                                         General purpose file control
                                                                                +
                (=A(STDERR_FILENO), Input: File descriptor
=A(F_DUPFD), Input: Action, BPXYFCTL
FTFENFS2. Input: Argument #/0/FCT
                                         Input: Argument #/0/FCTL/BRLK/OPNF+
                                         Return value: 0, -1 or action
                RETVAL,
                RETCODE
                                         Return code
                                                                                +
                RSNCODE)
                                         Reason code
                VL,MF=(E,PLIST)
          SPACE
* Example 2 - duplicate file descriptor
          MVC
                                      Get next higher file descriptor
                FILEDES2,=F'20'
          LA
                R15,BRLK
                R15, BRLKA
          ST
                BRLK(BRLK#LENGTH), BRLK
          ХС
                                                Null out BRLK
          MVC.
                L_TYPE,=AL2(F_RDLCK)
                                                Lock type = shared
                L_WHENCE,=AL2(SEEK_CUR)
          MVC
                                               Whence = from current cursor
          SPACE
                BPX1FCT,
          CALL
                                         General purpose file control
                                      Input: File descriptor
                 (=A(STDERR FILENO),
                                                                                +
                =A(F_SETLK),
                                         Input: Action, BPXYFCTL
                BRLKĀ,
                                         Input: Argument #/0/FCTL/BRLK/OPNF+
                RETVAL
                                         Return value: 0, -1 or action
                                                                                +
                RETCODE,
                                         Return code
                RSNCODE)
                                         Reason code
                VL,MF=(É,PLIST)
```

Return Codes and Reason Codes

This service can return the following return codes:

Return Code Explanation

EACCES

The calling process asked to set a lock, but the lock conflicts with a lock on an overlapping part of the file already set by another process.

Return Code	Explanation
EBADF	The request was not accepted, for one of these reasons:
	 The file_descriptor parameter does not specify a valid, open file descriptor.
	 The request was to set a read lock, but the file is open for writing only.
	 The request was to set a write lock, but the file is open for reading only.
	 The <i>file_descriptor</i> was opened with an opendir request. Many of the other requests are rejected for an opendir filedes.
	 If the action requested was F_DUPFD2, this error indicates that file_descriptor_2 was negative, or was equal to or greater than the highest file descriptor value allowed for the process.
	The following reason codes can accompany this return code: JRFdTooBig, JRNegFileDes.
EDEADLK	The action requested was F_SETLKW; the potential for deadlock was detected.
EINTR	The service was interrupted by a signal while processing a F_SETLKW request.
EINVAL	The request was not accepted, for one of these reasons:
	 If the action requested was F_DUPFD, this error indicates that file_descriptor_2 was negative, or was equal to or greater than the highest file descriptor value allowed for the process.
	 If the action requested was F_SETLK or F_SETLKW, the file specified by file_descriptor does not support locking, or the lock_information parameter contains incorrect values.
	 The action requested was F_CLOSFD and the file descriptor specified by file_descriptor_2 was less than file_descriptor, but was not equal to -1.
	 An incorrect action was requested.
	The following reason codes can accompany this return code: JRBrlmBadFileType, JRBrlmBadL_Type, JRBrlmBadL_Whence, JRBrlmInvalidRange, JRFdTooBig, JRFd2TooSmall, JRNegFileDes.
EMFILE	The action requested was F_DUPFD. The process has already reached its maximum number of file descriptors, or there is no file descriptor available greater than <i>file_descriptor_2</i> .
ENOTSOCK	<i>file_descriptor</i> does not refer to a valid socket descriptor. The following reason code can accompany this return code: JRMustBeSocket.
EPERM	The action requested was F_CLOSFD, and at least one of the file descriptors in the specified range remains open. For a description of the file descriptors that cannot be closed with F_CLOSFD, see the usage notes.

For a complete list of return codes for OpenExtensions callable services, see <u>Appendix A</u>, "<u>Return Codes</u>," <u>on page 487</u>. For a complete list of reason codes for OpenExtensions callable services, with explanations and required actions, see <u>Appendix B</u>, "<u>Reason Codes</u>," on page 495.

Related Services

- "close (BPX1CLO) Close a File or Socket" on page 34
- <u>"exec (BPX1EXC) Run a Program" on page 72</u>
- "fork (BPX1FRK) Create a New Process" on page 96

- "lseek (BPX1LSK) Change the File Offset" on page 154
- <u>"open (BPX10PN)</u> Open a File" on page 181
- "spawn (BPX1SPN) Spawn a Process" on page 333.

fork (BPX1FRK) — Create a New Process

BPX1FRK

process_ID return_code reason_code

Purpose

Use the fork (BPX1FRK) service to create a new process. The new process (known as the *child process*) is a duplicate of the process that calls fork (known as the *parent process*).

Note: The OpenExtensions implementation of the fork (BPX1FRK) service has some limitations not found in other implementations (see <u>"Characteristics and Restrictions" on page 97</u>). In certain situations, you may need to modify your application to accommodate these limitations. To avoid the limitations of fork (BPX1FRK), you should consider modifying your application to use spawn (BPX1SPN). For information about converting fork () usage in a C/C++ program to spawn (), see the <u>z/VM: CMS Application</u> Development Guide.

Parameters

process_ID

(output,INT,4) is a variable where the service returns a process ID, 0, or -1:

- Upon successful completion, fork returns the process ID of the newly-created child to the calling (parent) process.
- Because the child is a duplicate, it contains the same call to fork that was in the parent. Execution of the child process begins with the fork call in the child returning a *process_ID* of 0. The child then proceeds with normal execution.
- If *process_ID* is returned as -1 to the calling process, the fork request was not successful, and no child process was created.

return_code

(output,INT,4) is a variable where the service stores the return code. A return code is returned only if *process_ID* is -1.

reason_code

(output,INT,4) is a variable where the service stores the reason code. A reason code is returned only if *process_ID* is -1.

Usage Notes

1. Although the child process is a duplicate of the parent process, there are the following differences:

- The child has a unique process ID (PID) that does not match any active process group ID.
- The child has a different parent process ID (namely, the process ID of the process that called fork).
- The child has its own copy of the parent's file descriptors. Each file descriptor in the child refers to the same open file as the corresponding file descriptor in the parent.
- The child has its own copy of the parent's open directory streams. Each open directory stream in the child can share directory stream positioning with the corresponding directory stream of the parent.
- The process and system utilization times for the child are set to zero.
- Any file locks previously set by the parent are not inherited by the child.

- The child process has no interval timers set (similar to the results of a call to the alarm service with the *seconds* parameter specified as zero).
- The child has no pending signals.

In other respects, the child is identical to the parent.

2. The child process inherits all shared memory attachments attached to the calling process. The internal values of the number of processes attached to each shared memory segment (SHM_NATTCH field of the SHMID_DS data structure in the BPXYSHM macro) will be incremented.

Characteristics and Restrictions

- 1. You must issue the CMS command OPENVM SET FORK ON before running an application that uses the fork() function. If the CMS FORK flag is not turned on, the application will receive a return value of -1, a return code of ENOSYS, and a reason code of JRFunctNotSupported.
- 2. You must run the application as a POSIX(ON) application. If this flag is not turned on, the application will receive a return value of -1, a return code of ENOSYS, and a reason code of JRFunctNotSupported.
- 3. The child process is not allowed to issue an exit() call or to call any function that will invoke exit() before the child process issues the exec() function. Any attempt to exit the child process before the exec() is issued will result in a X'AE5' abnormal end code.
- 4. The child process is not allowed to issue any function that will cause the child process to be blocked (for example, a pipe read() or a pause()), before the child issues the exec() function. Any attempt to exit the child process before the exec() is issued will result in a X'AE6' abnormal end code.
- 5. Any local variables in the application that are changed in the child process before the exec() is issued will be changed in the parent process as well. This is because the child and parent processes are still using the same program storage. The exec() function causes the child process to begin using its own program storage.
- 6. Any global or environment variables in the application that are changed in the child process before the exec() is issued will be changed in the parent process as well. This is because the child and parent processes are still using the same program storage. The exec() function causes the child process to begin using its own program storage.

Example

The following code creates a new process. The next sequential instruction gets control from both the parent process (RETVAL=child process ID) and from the child process (RETVAL=0). If RETVAL=-1, the fork failed.

CALL	BPX1FRK,	Create a new process (fork)	+
	(RETVAL,	Return value: -1, 0, child's PID	+
	RETCODE,	Return code	+
	RSNCODE),	Reason code	+
	VL,MF=(E,PLIST)		-

Return Codes and Reason Codes

This service can return the following return codes:

Return Code	Explanation

EAGAIN One of the following conditions is true:

• You have already reached the maximum number of processes you are allowed to run.

The following reason code can accompany this return code: JRMaxProc.

Return Code	Explanation
ENOSYS	The CMS OPENVM FORK option is not enabled. Issue the OPENVM SET FORK ON command to turn on the CMS OPENVM FORK option.
	The following reason code can accompany this return code: JRFuncNotSupported.

For a complete list of return codes for OpenExtensions callable services, see <u>Appendix A</u>, "Return Codes," <u>on page 487</u>. For a complete list of reason codes for OpenExtensions callable services, with explanations and required actions, see <u>Appendix B</u>, "Reason Codes," on page 495.

Related Services

- "exec (BPX1EXC) Run a Program" on page 72
- "spawn (BPX1SPN) Spawn a Process" on page 333

fpathconf (BPX1FPC) — Determine Configurable Path Name Variables Using a Descriptor

BPX1FPC

file_descriptor name return_value return_code reason_code

Purpose

Use the fpathconf (BPX1FPC) service to determine the current value of a configurable limit or option (variable) associated with a file or directory identified by its file descriptor.

For the corresponding service using a path name, see <u>"pathconf (BPX1PCF) — Determine Configurable</u> Path Name Variables Using Path Name" on page 194.

Parameters

file_descriptor

(input,INT,4) is a variable for specifying the file descriptor of the file.

пате

(input,INT,4) is a variable for specifying the path name variable to be returned. Use the BPXYPCF macro. See <u>"BPXYPCF – Map Command Values for the pathconf and fpathconf Services" on page 448</u>. The path name variables you can specify are:

Path Name Variable	Description
PC_CHOWN_RESTRICTED	The change ownership service, chown (BPX1CHO), is restricted to a process with appropriate privileges, and to changing the group ID (GID) of a file to only the effective group ID of the process or one of its supplementary group IDs.
PC_LINK_MAX	Maximum value of a file's link count.
PC_MAX_CANON	Maximum number of bytes in a terminal canonical input line.
PC_MAX_INPUT	Minimum number of bytes for which space will be available in a terminal input queue; therefore, the maximum number of bytes a portable application may require to be typed as input before reading them.
PC_NAME_MAX	Maximum number of bytes in a file name (not a string length; count excludes a terminating null).
PC_NO_TRUNC	Path name components longer than 255 bytes generate an error.
PC_PATH_MAX	Maximum number of bytes in a path name (not a string length; count excludes a terminating null).
PC_PIPE_BUF	Maximum number of bytes that can be written atomically when writing to a pipe.

Path Name Variable Description

PC_VDISABLE

Terminal special characters maintained by the system can be disabled using this character value. For information on querying and setting these special characters, see <u>"tcgetattr (BPX1TGA)</u> <u>— Get the Attributes for a Terminal" on page 358 or <u>"tcsetattr</u> (BPX1TSA) — Set the Attributes for a Terminal" on page 365.</u>

return_value

(output,INT,4) is a variable where the service returns the current value of the path name variable specified in the *name* parameter, or -1 if the request is not successful.

If the path name variable is PC_CHOWN_RESTRICTED and this option is active, the return value is set to 1. If this option is not active, the return value is set to 0.

If the path name variable is PC_NO_TRUNC and this option is active, the return value is set to 1. If this option is not active, the return value is set to 0.

If the path name variable does not have a limit for the specified file, the return value is set to -1 and the return code and reason code remain unchanged.

return_code

(output,INT,4) is a variable where the service stores the return code. A return code is returned only if *return_value* is -1. If the path name variable does not have a limit for the specified file, the return value is set to -1 and the return code is unchanged.

reason_code

(output,INT,4) is a variable where the service stores the reason code. A reason code is returned only if *return_value* is -1. If the path name variable does not have a limit for the specified file, the return value is set to -1 and the reason code is unchanged.

Usage Notes

- 1. If *name* is PC_MAX_CANON, PC_MAX_INPUT, or PC_VDISABLE, and *file_descriptor* does not refer to a terminal file, the service returns return value -1 and return code EINVAL.
- 2. If *name* is PC_NAME_MAX, PC_PATH_MAX, or PC_NO_TRUNC, and *file_descriptor* does not refer to a directory, the service still returns the requested information using the parent directory of the specified file.
- 3. If *name* is PC_PIPE_BUF:
 - If *file_descriptor* refers to a pipe or a FIFO, the return value applies to the referred-to object.
 - If *file_descriptor* refers to a directory, the return value applies to any FIFOs that exist or can be created within the directory.
 - If *file_descriptor* refers to any other type of file, the service returns return value -1 and return code EINVAL.
- 4. If *name* is to PC_LINK_MAX and *file_descriptor* refers to a directory, the return value applies to the directory.

Example

The following code obtains the configurable option associated with the pipe buffer. This example follows the rules of reentrancy. For linkage information, see <u>Appendix D</u>, "Reentrant and Nonreentrant Linkage <u>Examples," on page 551</u>. For the data structure, see <u>"BPXYPCF – Map Command Values for the pathconf</u> and fpathconf Services" on page 448.

	FILEDESC,	From opendir	
SPACE CALL	BPX1FPC,	Get configurable pathname variable	
	(FILEDESC,	Input: Directory file descriptor	+
	=A(PC_PIPE_BUF),	Input: Configurables BPXYPCF	+
	RETVAL,	Return value: 0, -1 or variable	+
	RETCODE,	Return code	+

RSNCODE),	Reason code	+
VL,MF=(E,PLIST)		-

Return Codes and Reason Codes

This service can return the following return codes:

Return Code	Explanation
EBADF	The <i>file_descriptor</i> argument is not a valid file descriptor.
EINVAL	Refer to the Usage Notes for situations where this return code is returned.

For a complete list of return codes for OpenExtensions callable services, see <u>Appendix A</u>, "Return Codes," <u>on page 487</u>. For a complete list of reason codes for OpenExtensions callable services, with explanations and required actions, see <u>Appendix B</u>, "Reason Codes," on page 495.

Related Services

Another callable service related to this service is:

• "pathconf (BPX1PCF) – Determine Configurable Path Name Variables Using Path Name" on page 194.

fstat (BPX1FST) -- Get Status Information about a File by Descriptor

BPX1FST

file_descriptor status_area_length status_area return_value return_code reason_code

Purpose

Use the fstat (BPX1FST) service to obtain status information about a file identified by its file descriptor.

For the corresponding service using a path name, see <u>"stat (BPX1STA) -- Get Status Information about a</u> File by Path Name" on page 340.

To obtain status information about a symbolic link, rather than for a file to which it refers, see <u>"lstat</u> (BPX1LST) — Get Status Information about a File or Symbolic Link by Path Name" on page 157.

Parameters

file_descriptor

(input,INT,4) is a variable for specifying the file descriptor for the file.

status_area_length

(input,INT,4) is a variable for specifying the length of the *status_area* parameter. To determine the value of *status_area_length*, use the BPXYSTAT macro. See <u>"BPXYSTAT — Map the File Status</u> Structure for the stat Service" on page 473.

status_area

(output,CHAR,length of BPXYSTAT or *status_area_length*, whichever is less.) is a variable for the area where the service returns the status information for the file. The status area is mapped by the BPXYSTAT macro. See "BPXYSTAT — Map the File Status Structure for the stat Service" on page 473.

return_value

(output,INT,4) is a variable where the service returns 0 if the request is successful, or -1 if it is not successful.

return_code

(output,INT,4) is a variable where the service stores the return code. A return code is returned only if *return_value* is -1.

reason_code

(output,INT,4) is a variable where the service stores the reason code. A reason code is returned only if *return_value* is -1.

Usage Notes

- 1. All the modified data in the file specified by *file_descriptor* is written to permanent storage when this service is requested. See "fsync (BPX1FSY) Write Changes to Direct-Access Storage" on page 106.
- All time fields in the status_area are in POSIX format, which is the number of seconds since January 1, AD 1970, 00:00:00 UTC. If you need to perform conversions on POSIX times, see the DateTimeSubtract CSL routine in the <u>z/VM: CMS Application Multitasking</u> or the DATECONVERT stage in the <u>z/VM: CMS Pipelines User's Guide and Reference</u>.

3. The file mode field in the status area is mapped by the BPXYMODE macro, and the file type field within the mode area is mapped by the BPXYFTYP macro. See "BPXYMODE – Map Mode Constants" on page 437 and "BPXYFTYP – Map File Type Definitions" on page 423.

Example

The following code gets the file status for the file opened as FILEDESC. This example follows the rules of reentrancy. For linkage information, see <u>Appendix D</u>, "Reentrant and Nonreentrant Linkage Examples," on page 551. For the data structure, see <u>"BPXYSTAT – Map the File Status Structure for the stat Service" on</u> page 473.

```
MVC
      FILEDESC,..
                              File descriptor from open
SPACE
CALL BPX1FST.
                              Get file status of file descriptor+
      (FILEDESC,
                              Input: File descriptor
      STATL,
                              Input: Length of buffer needed
                                                                    +
                              Buffer, mapped by BPXYSTAT
Return value: 0 or -1
      STAT,
                                                                    +
      RETVAL
                                                                    +
      RETCODE.
                              Return code
                                                                    +
      RSNCODE),
                              Reason code
      VL,MF=(E,PLIST)
```

Return Codes and Reason Codes

This service can return the following return codes:

Return Code	Explanation
EBADF	The <i>file_descriptor</i> parameter does not identify a known file.
ECMSERR	An internal error occurred.
EINVAL	Parameter error. For example, a zero-length buffer was passed.
	Consult the reason code to determine the exact reason the error occurred. The following reason code can accompany this return code: JRBuffTooSmall.

For a complete list of return codes for OpenExtensions callable services, see <u>Appendix A</u>, "Return Codes," <u>on page 487</u>. For a complete list of reason codes for OpenExtensions callable services, with explanations and required actions, see Appendix B, "Reason Codes," on page 495.

Related Services

- "fcntl (BPX1FCT) Control Open File Descriptors" on page 88
- "open (BPX1OPN) Open a File" on page 181
- "stat (BPX1STA) -- Get Status Information about a File by Path Name" on page 340.

fstatvfs (BPX1FTV) — Get Status Information about File System by Descriptor

BPX1FTV

file_descriptor status_area_length status_area return_value return_code reason_code

Purpose

Use the fstatvfs (BPX1FTV) service to obtain status information about a file system by its file descriptor.

For the corresponding service using a path name, see <u>"statvfs (BPX1STV) – Get Status Information about</u> a File System by Path Name" on page 343. For the corresponding service using a file system name, see "w_statvfs (BPX1STF) – Get Status Information about a File System by File System Name" on page 407.

Parameters

file_descriptor

(input,INT,4) is a variable for specifying the file descriptor for a file.

status_area_length

(input,INT,4) is a variable for specifying the length of the *status_area* parameter.

status_area

(output,CHAR,*status_area_length*) is a variable for the area where the service returns the status information for the file system. This area is mapped by the BPXYSSTF macro. See <u>"BPXYSSTF – Map</u> the File System Status Structure" on page 471.

return_value

(output,INT,4) is a variable where the service returns the length of the data returned in *status_area* if the request is successful, or -1 if it is not successful.

return_code

(output,INT,4) is a variable where the service stores the return code. A return code is returned only if *return_value* is -1.

reason_code

(output,INT,4) is a variable where the service stores the reason code. A reason code is returned only if *return_value* is -1.

Usage Notes

- 1. If the passed *status_area_length* is not less than or equal to zero, it is not considered an error for the *status_area_length* to be insufficient to hold the requested information. (In other words, future expansion is allowed for.) As much information as can fit is written to *status_area*, and this amount is returned.
- 2. The amount of valid data returned in the *status_area* is indicated by the *return_value*. This allows for differences in the release levels of OS/390[®] UNIX and the physical file systems.

Example

The following code requests status information about the target file system. This example follows the rules of reentrancy. For linkage information, see <u>Appendix D</u>, "Reentrant and Nonreentrant Linkage <u>Examples," on page 551</u>. For the data structure, see <u>"BPXYMTM – Map the Modes for the mount and</u> umount Services" on page 445.

MVC FILEDESC,	File descriptor from open
SPACE , CALL BPX1FTV, (FILEDESC, SSTFL, SSTF, RETVAL, RETCODE, RSNCODE),	Get file system status + Input: File descriptor + Input: Length of BPXYSSTF + Buffer, BPXYSSTF + Return value: Status length or -1 + Return code + Reason code +
VL,MF=(E,PLIST)	

Return Codes and Reason Codes

This service can return the following return codes:

Return Code	Explanation
EAGAIN	Information is temporarily unavailable. This can occur because the mount process for the file system is incomplete.
EBADF	The <i>file_descriptor</i> argument is not a valid file descriptor.

For a complete list of return codes for OpenExtensions callable services, see <u>Appendix A</u>, "Return Codes," <u>on page 487</u>. For a complete list of reason codes for OpenExtensions callable services, with explanations and required actions, see Appendix B, "Reason Codes," on page 495.

Related Services

- "statvfs (BPX1STV) Get Status Information about a File System by Path Name" on page 343.
- <u>"w_statvfs (BPX1STF)</u> Get Status Information about a File System by File System Name" on page 407.

fsync (BPX1FSY) – Write Changes to Direct-Access Storage

BPX1FSY

file_descriptor return_value return_code reason_code

Purpose

Use the fsync (BPX1FSY) service to make changes to a file permanent by writing the changes on the direct-access storage device that holds the file. You identify the file by its file descriptor.

Parameters

file_descriptor

(input,INT,4) is a variable for specifying the file descriptor of the file for which changes are to be written to permanent storage.

return_value

(output,INT,4) is a variable where the service returns 0 if the request is successful, or -1 if it is not successful.

return_code

(output,INT,4) is a variable where the service stores the return code. A return codes is returned only if *return_value* is -1.

reason_code

(output,INT,4) is a variable where the service stores the reason code. A reason code is returned only if *return_value* is -1.

Usage Note

The fsync (BPX1FSY) service causes all modified data in the specified file to be written to the directaccess storage device that holds the file. On return from a successful call, all updates have been saved on the direct-access storage that holds the file.

Characteristics and Restrictions

The file identified by *file_descriptor* must be open for writing when the fsync (BPX1FSY) service is called.

Example

The following code writes file descriptor changes to permanent storage. This example follows the rules of reentrancy. For linkage information, see <u>Appendix D</u>, "Reentrant and Nonreentrant Linkage Examples," on page 551.

MVC FILEDESC,.. File descriptor from open SPACE BPX1FSY Write changes to permanent storage+ CALL (FILEDESC, Input: File descriptor + RETVAL, Return value: 0 or -1 + RETCODÉ + Return code RSNCODE) Reason code VL, MF=(E, PLIST)

Return Codes and Reason Codes

This service can return the following return codes:

Return Code	Explanation
EBADF	The <i>file_descriptor</i> parameter does not specify a valid, open file.
ECMSERR	An internal error occurred.
EINVAL	The file is not a regular file.

For a complete list of return codes for OpenExtensions callable services, see <u>Appendix A</u>, "Return Codes," <u>on page 487</u>. For a complete list of reason codes for OpenExtensions callable services, with explanations and required actions, see Appendix B, "Reason Codes," on page 495.

Related Services

- "open (BPX10PN) Open a File" on page 181
- "write (BPX1WRT) Write to a File or Socket" on page 401.

ftruncate (BPX1FTR) — Truncate a File

BPX1FTR

file_descriptor file_length return_value return_code reason_code

Purpose

Use the ftruncate (BPX1FTR) service to make a file shorter. You identify the file by its file descriptor.

Parameters

file_descriptor

(input,INT,4) is a variable for specifying the file descriptor of the file to be truncated.

file_length

(input,INT,8) is a variable for specifying the number of bytes to remain in the file after truncation.

This variable is a doubleword to accommodate large files. For processing with a singleword value, propagate the sign bit through the second word, so the final doubleword value has as valid sign. This service accepts only positive values.

return_value

(output,INT,4) is a variable where the service returns 0 if the request is successful, or -1 if it is not successful.

return_code

(output,INT,4) is a variable where the service stores the return code. A return code is returned only if *return_value* is -1.

reason_code

(output,INT,4) is a variable where the service stores the reason code. A reason code is returned only if *return_value* is -1.

Usage Notes

- 1. The ftruncate (BPX1FTR) service truncates the file to *file_length* bytes, beginning at the first byte of the file. All data from *file_length* to the original end of the file is removed.
- 2. Full blocks are returned to the file system so that they can be used again, and the file size is changed to the lesser of *file_length* or the current length of the file. The file offset is not changed.
- 3. If the ftruncate (BPX1FTR) service completes successfully, it clears the set-user-ID, set-group-ID, and save-text (sticky bit) attributes of the file unless the caller has authority to access the root.

Characteristics and Restrictions

The file specified must be a regular file, open for writing.

+ +

+

+

Example

The following code truncates the file described by FILEDESC after 512 bytes. This example follows the rules of reentrancy. For linkage information, see <u>Appendix D</u>, "Reentrant and Nonreentrant Linkage Examples," on page 551.

```
FILEDESC,..
NEWLEN(8),=D'512'
MVC
                                    File descriptor from open
MVC
SPACE
       ,
BPX1FTR,
CALL
                                    Truncate a file
        (FILEDESC,
                                   Input: File descriptor
Input: Length to keep
Return value: 0 or -1
       NEWLEN,
       RETVAL,
       RETCODE,
                                    Return code
       RSNCODE),
                                    Reason code
       VL,MF=(É,PLIST)
```

Return Codes and Reason Codes

This service can return the following return codes:

Return Code	Explanation
EBADF	The <i>file_descriptor</i> parameter does not specify a valid, open file.
EINVAL	The file is not a regular file, or it is opened read-only, or the <i>file_length</i> specified is negative.
	Consult the reason code to determine the exact reason the error occurred. The following reason codes can accompany this return code: JRTrNegOffset, JRTrNotRegFile, and JRTrOpenedRO.
EROFS	The specified file is on a read-only file system.
	Consult the reason code to determine the exact reason the error occurred. The following reason code can accompany this return code: JRTrMountedRO.

For a complete list of return codes for OpenExtensions callable services, see <u>Appendix A</u>, "<u>Return Codes</u>," <u>on page 487</u>. For a complete list of reason codes for OpenExtensions callable services, with explanations and required actions, see Appendix B</u>, "<u>Reason Codes</u>," on page 495.

Related Services

Another callable service related to this service is:

• "open (BPX1OPN) - Open a File" on page 181.

getclientid (BPX1GCL) — Obtain the Calling Program's Identifier

BPX1GCL

function_code domain client_ID return_value return_code reason_code

Purpose

Use the getclientid (BPX1GCL) service to obtain the calling program's identifier.

Parameters

function_code

(input,INT,4) is a variable for specifying the function to be performed:

1

Return the caller's name and task identifiers

domain

(input,INT,4) is a variable for specifying a value that represents the communications domain in which the sockets are to be given and taken. This must be AF_INET or AF_INET6. This value is defined in the BPXYSOCK macro. See <u>"BPXYSOCK – Map the SOCKADDR Structure and Constants for Socket-Related Services</u>" on page 465.

client_ID

(output,CHAR,length of BPXYCID) is a variable where the service returns a structure containing the requested data:

For function code 1, the returned *client_ID* is filled in as follows:

CIdDomain

Input Domain

CIdName

Calling program's VM user ID, left-justified and padded with blanks

CIdTask

Calling program's subtask identifier

CIdReserved

Binary zeros

This field is mapped by the BPXYCID macro. See <u>"BPXYCID – Map the Client ID Structure" on page</u> 415.

return_value

(output,INT,4) is a variable where the service returns 0 if the request is successful, or -1 if it is not successful.

return_code

(output,INT,4) is a variable where the service stores the return code. A return code is returned only if *return_value* is -1.

reason_code

(output,INT,4) is a variable where the service stores the reason code. A reason code is returned only if *return_value* is -1.

Usage Note

The client ID output of getclientid is intended to be used as the input client ID of the givesocket (BPX1GIV) and takesocket (BPX1TAK) services.

Example

The following code obtains the client ID information for caller. This information is used on givesocket (BPX1GIV) and takesocket (BPX1TAK). This example follows the rules of reentrancy. For linkage information, see <u>Appendix D</u>, "Reentrant and Nonreentrant Linkage Examples," on page 551. For the data structure, see "BPXYCID – Map the Client ID Structure" on page 415.

CALL	BPX1GCL, (=F'2', =A(AF_INET),	get clientid information Input: Function code of 2 Input: Domain of AF_INET	+ + +
	CID,	Output: Clientid information	+
	RETVAL,	Return value: 0 or -1	+
	RETCODE,	Return code	+
	RSNCODE),	Reason code	+
	VL,MF=(E,PLIST)		-

Return Codes and Reason Codes

This service can return the following return codes:

Return Code	Explanation
EAFNOSUPPORT	The address family is not supported.

For a complete list of return codes for OpenExtensions callable services, see <u>Appendix A</u>, "Return Codes," <u>on page 487</u>. For a complete list of reason codes for OpenExtensions callable services, with explanations and required actions, see <u>Appendix B</u>, "Reason Codes," on page 495.

Related Services

- "givesocket (BPX1GIV) Give a Socket to Another Program" on page 142
- "takesocket (BPX1TAK) Acquire a Socket from Another Program" on page 350

getcwd (BPX1GCW) — Get the Path Name of the Working Directory

BPX1GCW

buffer_length buffer return_value return_code reason_code

Purpose

Use the getcwd (BPX1GCW) service to get the path name of the working directory.

Parameters

buffer_length

(input,INT,4) is a variable for specifying the length of the buffer where the service returns the path name of the working directory. The *buffer_length* must be large enough to accommodate the actual length of the path name plus one (for the terminating null).

buffer

(output,CHAR,*buffer_length*) is a variable for the buffer where the service returns the path name of the directory.

return_value

(output,INT,4) is a variable where the service returns the length of the path name in the buffer if the request is successful, or -1 if it is not successful.

return_code

(output,INT,4) is a variable where the service stores the return code. A return code is returned only if *return_value* is -1.

reason_code

(output,INT,4) is a variable where the service stores the reason code. A reason code is returned only if *return_value* is -1.

Example

The following code gets the working directory for the caller. This example follows the rules of reentrancy. For linkage information, see Appendix D, "Reentrant and Nonreentrant Linkage Examples," on page 551.

```
MVC
      BUFLENA, =F'1024'
                               Max directory name return area
SPACE
      BPX1GCW.
                               Get working directory name
CALL
      (BUFLENA,
                               Input: Length directory work area +
      BUFFERA,
                               Buffer
                                                                     +
      RETVAL,
RETCODE,
                               Return value: 0 or -1
                                                                     +
                               Return code
                                                                     +
      RSNCODE),
VL,MF=(E,PLIST)
                               Reason code
                                                                     +
```

Return Codes and Reason Codes

This service can return the following return codes:

Return Code	Explanation
EACCES	The process did not have permission to read or search a component of the working directory's path name.
EINVAL	The <i>buffer_length</i> was specified as zero.
EIO	An input/output error occurred.
ENAMETOOLONG	The path name obtained by the routine is longer than 1023 characters.
ENOENT	A component of a path name does not exist. This will be returned if a component of the working directory path name was deleted.
ERANGE	The specified <i>buffer_length</i> is less than the length of the path name of the working directory.

For a complete list of return codes for OpenExtensions callable services, see <u>Appendix A</u>, "Return Codes," <u>on page 487</u>. For a complete list of reason codes for OpenExtensions callable services, with explanations and required actions, see <u>Appendix B</u>, "Reason Codes," on page 495.

Related Services

Another callable service related to this service is:

• "chdir (BPX1CHD) - Change the Working Directory" on page 26

getegid (BPX1GEG) — Get the Effective Group ID

BPX1GEG

effective_group_ID

Purpose

Use the getegid (BPX1GEG) service to get the effective group ID (GID) of the calling process.

Parameters

effective_group_ID

(output,INT,4) is a variable where the service returns the effective group ID of the calling process.

Usage Note

If this service fails, the process abends.

Example

The following code gets the effective group ID of the caller. This example follows the rules of reentrancy. For linkage information, see Appendix D, "Reentrant and Nonreentrant Linkage Examples," on page 551.

```
CALL BPX1GEG,
(RETVAL),
VL,MF=(E,PLIST)
```

Get the effective group ID + Return value: effective group ID +

Related Services

- "geteuid (BPX1GEU) Get the Effective User ID" on page 115
- "getgid (BPX1GID) Get the Real Group ID" on page 116
- "getuid (BPX1GUI) Get the Real User ID" on page 141
- "setegid (BPX1SEG) Set the Effective Group ID" on page 286
- "seteuid (BPX1SEU) Set the Effective User ID" on page 288
- "setgid (BPX1SGI) Set the Group ID" on page 290
- "setuid (BPX1SUI) Set User IDs" on page 299.

geteuid (BPX1GEU) — Get the Effective User ID

BPX1GEU

effective_user_ID

Purpose

Use the geteuid (BPX1GEU) service to get the effective user ID (UID) of the calling process.

Parameters

effective_user_ID

(output,INT,4) is a variable where the service returns the effective user ID of the calling process.

Usage Note

If this service fails, the process abends.

Example

The following code gets the effective user ID of the caller. This example follows the rules of reentrancy. For linkage information, see Appendix D, "Reentrant and Nonreentrant Linkage Examples," on page 551.

```
CALL BPX1GEU,
(RETVAL),
VL,MF=(E,PLIST)
```

Get the effective user ID + Return value: effective user ID +

Related Services

- "getuid (BPX1GUI) Get the Real User ID" on page 141
- "seteuid (BPX1SEU) Set the Effective User ID" on page 288
- "setuid (BPX1SUI) Set User IDs" on page 299.

getgid (BPX1GID) — Get the Real Group ID

BPX1GID

real_group_ID

Purpose

Use the getgid (BPX1GID) service to get the real group ID (GID) of the calling process.

Parameters

real_group_ID

(output,INT,4) is a variable where the service returns the real group ID.

Usage Note

If this service fails, the process abends.

Example

The following code gets the real group ID of the caller. This example follows the rules of reentrancy. For linkage information, see Appendix D, "Reentrant and Nonreentrant Linkage Examples," on page 551.

CALL BPX1GID, (RETVAL), VL,MF=(E,PLIST) Get the real group ID + Return value: real group ID +

Related Services

- "getegid (BPX1GEG) Get the Effective Group ID" on page 114
- "setegid (BPX1SEG) Set the Effective Group ID" on page 286
- "setgid (BPX1SGI) Set the Group ID" on page 290.

getgrgid (BPX1GGI) — Access the Group Database by ID

BPX1GGI

group_ID return_value return_code reason_code

Purpose

Use the getgrgid (BPX1GGI) service to get information about a group and its members. You specify the group by the group ID (GID).

Parameters

group_ID

(input,INT,4) is a variable for specifying the ID of the group you want information about.

return_value

(output,INT,4) is a variable where the service returns an address, or 0.

If an entry for the specified group ID is found, *return_value* is set to the address of the BPXYGIDS macro. See <u>"BPXYGIDS – Map the Data Structure Returned for the getgrnam and getgrgid Services</u>" on page 425.

If no entry for the group ID is found, then *return_value* is set to 0.

return_code

(output,INT,4) is a variable where the service stores the return code. A return code is returned only if *return_value* is zero.

reason_code

(output,INT,4) is a variable where the service stores the reason code. A reason code is returned only if *return_value* is zero.

Usage Notes

- 1. The return value points to data that may change or go away after the next getgrgid (BPX1GGI) or getgrnam (BPX1GGN) service request from this thread. Move data to the program's storage if it is needed for future reference.
- 2. If the same group ID is assigned to more than one group name, this function cannot distinguish which group is meant. Data is returned for one of the groups, but which group is unpredictable.
- 3. When called from REXX, only the first 500 members of a group are returned. A REXX exec must check the member count in the returned data structure to see if the data was truncated.
- 4. If multiple groups exist with the same group ID, one of the groups is selected, but which one is unpredictable.
- 5. To be authorized to obtain a group database entry, one of the following must be true:
 - The External Security Manager (ESM) grants the requestor authority to read the entry, or
 - An ESM is either not installed or defers authorization to CP, and:
 - The effective UID of the active process is 0, or
 - The real or effective GID of the active process matches the GID of the selected group, or
 - The requesting user is a member of the selected group, or

 The requesting VM user ID has the attribute POSIXOPT QUERYDB ALLOW set, either through a statement in its CP directory entry or through a specified or defaulted setting in the system configuration file that is not overridden in the directory entry.

Example

The following code accesses the group database by the ID of the caller and returns a structure identifying the groups by ID. The group ID value is set to 5. This example follows the rules of reentrancy. For linkage information, see Appendix D, "Reentrant and Nonreentrant Linkage Examples," on page 551. For the data structure, see <u>"BPXYGIDS – Map the Data Structure Returned for the getgrnam and getgrgid Services" on page 425</u>.

		GROUPID,=XL4'00000005	' Value of group ID	
	SPACE CALL	BPX1GGI, (GROUPID, RETVAL,	Access the group database Input: Group ID Return value: 0 or ->BPXYGIDS	+ + +
		RETCODE,	Return code	+
		RSNCODE),	Reason code	+
		VL,MF=(E,PLIST)		-
	ICM	R8, B'1111', RETVAL		
	ΒZ	NOGIDS		
	USING	GIDS,R8		
*	access	s the group structure		
	DROP	R8 ,		
NOGIDS	EQU	*		
NOGIDS				

Return Codes and Reason Codes

This service can return the following return codes:

Return Code	Explanation
ECMSERR	An internal error occurred during CMS processing.
	Consult the reason code to determine the exact reason the error occurred. For an out of storage condition, the reason code will be set to JrUnexpectedError. If the request to CP to obtain the group database information failed because no POSIX communication area was identified to CP, or the active PID in the POSIX communication area was not a PID allocated to this virtual configuration, or the buffer address provided to CP was invalid or protected against storing, the reason code will be JrInternalError.
ECPERR	An error occurred while retrieving information from CP.
	Consult the reason code to determine the exact reason the error occurred. The following reason codes can accompany this return code: JrCPNotFound, JrCPNotAvail, JrCPNotAuthorized and JrCPInternalError.

For a complete list of return codes for OpenExtensions callable services, see <u>Appendix A</u>, "Return Codes," <u>on page 487</u>. For a complete list of reason codes for OpenExtensions callable services, with explanations and required actions, see <u>Appendix B</u>, "Reason Codes," on page 495.

Related Services

- "getgrnam (BPX1GGN) Access the Group Database by Name" on page 119
- "getlogin (BPX1GLG) Get the User Login Name" on page 128.

getgrnam (BPX1GGN) — Access the Group Database by Name

BPX1GGN

group_name_length group_name return_value return_code reason_code

Purpose

Use the getgrnam (BPX1GGN) service to get information about a group and its members. You specify the group by name.

Parameters

group_name_length

(input,INT,4) is a variable for specifying the length of the group_name parameter.

group_name

(input,CHAR,*group_name_length*) is a variable for specifying the name of the group you want information about.

return_value

(output,INT,4) is a variable where the service returns an address, or 0.

If an entry for the specified group name is found in the group database, *return_value* is set to the address of the BPXYGIDS macro, which contains information about the group. See <u>"BPXYGIDS – Map</u> the Data Structure Returned for the getgrnam and getgrgid Services" on page 425.

If no entry for the group name is found, *return_value* is set to 0.

return_code

(output,INT,4) is a variable where the service stores the return code. A return code is returned only if *return_value* is zero.

reason_code

(output,INT,4) is a variable where the service stores the reason code. A reason code is returned only if *return_value* is zero.

Usage Notes

- 1. The return value points to data that can change or go away after the next getgrnam (BPX1GGN) or getgrgid (BPX1GGI) call from this thread. Move data to your own dynamic storage if you need it for future reference.
- 2. When called from REXX, only the first 500 members of a group are returned. A REXX exec must check the member count in the returned data structure to see if the data was truncated.
- 3. To be authorized to obtain a group database entry, one of the following must be true:
 - The External Security Manager (ESM) grants the requestor authority to read the entry, or
 - An ESM is either not installed or defers authorization to CP, and
 - The effective UID of the active process is 0, or
 - The real or effective GID of the active process matches the GID of the designated group, or
 - The requesting user is a member of the designated group, or

 The requesting VM user ID has the attribute POSIXOPT QUERYDB ALLOW set, either through a statement in its CP directory entry or through a specified or defaulted setting in the system configuration file that is not overridden in the directory entry.

Example

The following code accesses the group database by the name of the caller and returns a structure identifying the groups by ID. This example follows the rules of reentrancy. For linkage information, see Appendix D, "Reentrant and Nonreentrant Linkage Examples," on page 551. For the data structure, see "BPXYGIDS – Map the Data Structure Returned for the getgrnam and getgrgid Services" on page 425.

```
MVC
      GRNAMELN,=F'7'
MVC
      GRPGMNAME(7),=CL7'EXTSERV'
SPACE
CALL BPX1GGN,
                              Access the group database
                        Input: Length of group name
      (GRNAMELN,
      GRPGMNAME,
                            Input: Name of group
Return value: 0 or ->BPXYGIDS
                                                                   +
      RETVAL,
                                                                   +
      RETCODE.
                             Return code
      RSNCODE),
                              Reason code
      VL,MF=(E,PLIST)
```

Return Codes and Reason Codes

This service can return the following return codes:

Return Code	Explanation
ECMSERR	An internal error occurred during CMS processing.
	Consult the reason code to determine the exact reason the error occurred. For an out of storage condition, the reason code will be set to JrUnexpectedError. If the request to CP to obtain the group database information failed because no POSIX communication area was identified to CP, or the active PID in the POSIX communication area was not a PID allocated to this virtual configuration, or the buffer address provided to CP was invalid or protected against storing, the reason code will be JrInternalError.
ECPERR	An error occurred while retrieving information from CP.
	Consult the reason code to determine the exact reason the error occurred. The following reason codes can accompany this return code: JrCPNotFound, JrCPNotAvail, JrCPNotAuthorized, and JrCPInternalError.
EINVAL	The group_name_length parameter is not valid.

For a complete list of return codes for OpenExtensions callable services, see <u>Appendix A</u>, "Return Codes," <u>on page 487</u>. For a complete list of reason codes for OpenExtensions callable services, with explanations and required actions, see Appendix B, "Reason Codes," on page 495.

Related Services

- "getgrgid (BPX1GGI) Access the Group Database by ID" on page 117
- "getlogin (BPX1GLG) Get the User Login Name" on page 128.

getgroups (BPX1GGR) — Get a List of Supplementary Group IDs

BPX1GGR

group_ID_list_size group_ID_list_pointer_address return_value return_code reason_code

Purpose

Use the getgroups (BPX1GGR) service to get the number of supplementary group IDs (GIDs) for the calling process. Optionally, you can also get a list of those supplementary group IDs.

Parameters

group_ID_list_size

(input,INT,4) is a variable for specifying the number of fullword entries in the group ID list. This number must be at least as great as the total number of group IDs for the process, or 0.

Specifying 0 means that you want to receive only a count of the actual number of group IDs for the calling process and not the list of those IDs.

group_ID_list_pointer_address

(input,INT,4) is a variable for specifying the address of the storage area in which the service is to place the list of supplementary group IDs. If the request is successful, the storage area is an array of fullwords, each containing a supplementary group ID for the calling process.

If group_ID_list_size is specified as 0, group_ID_list_pointer_address is ignored and does not have to be set to a valid address.

return_value

(output,INT,4) is a variable where the service returns a count of supplementary group IDs, or -1:

- If group_ID_list_size is specified as 0, this is the total number of supplementary group IDs for the process.
- If group_ID_list_size is specified as greater than 0, this is the actual number of group IDs put into the area specified by group_ID_list_pointer_address.
- If an error is detected, a -1 is returned.

return_code

(output,INT,4) is a variable where the service stores the return code. A return code is returned only if *return_value* is -1.

reason_code

(output,INT,4) is a variable where the service stores the reason code. A reason code is returned only if *return_value* is -1.

Example

The following code provides the caller with a list of supplementary group IDs. The code sets BUFW size to 256. The actual BUFW size is determined from the previous BPX1GGR RETVAL when BUFW was 0. This example follows the rules of reentrancy. For linkage information, see <u>Appendix D</u>, "Reentrant and Nonreentrant Linkage Examples," on page 551.

^{*} MVC BUFW,=XL4'00000256' Value of buffer BUFW LA R15,BUFFERA Space for BUFW words

ST SPACE	R15,BUFA	->Array for group IDs	
	, BPX1GGR, (BUFW, BUFA, RETVAL, RETCODE, RSNCODE), VL,MF=(E,PLIST)	Get list of supplementary grp IDs Input: Group ID list size ->Buffer for Group ID list address Return value: -1, 0, ID count Return code Reason code	+

Return Codes and Reason Codes

This service can return the following return codes:

Return Code	Explanation
ECMSERR	An internal error occurred during CMS processing.
	Consult the reason code to determine the exact reason the error occurred. If the request to CP to obtain the group membership information failed because no POSIX communication area was identified to CP, or the active PID in the POSIX communication area was not a PID allocated to this virtual configuration, the reason code will be JrInternalError.
ECPERR	An error occurred while retrieving information from CP.
	Consult the reason code to determine the exact reason the error occurred. The following reason codes can accompany this return code: JrCPNotAuthorized and JrCPInternalError.
EINVAL	The group_ID_list_size parameter was not equal to 0 and was less than the number of supplementary group IDs, or the group_ID_list_pointer_address was not valid.
	Consult the reason code to determine the exact reason the error occurred. The following reason codes can accompany this return code: JrBuffTooSmall and JrBadAddress.

For a complete list of return codes for OpenExtensions callable services, see <u>Appendix A</u>, "<u>Return Codes</u>," <u>on page 487</u>. For a complete list of reason codes for OpenExtensions callable services, with explanations and required actions, see <u>Appendix B</u>, "Reason Codes," on page 495.

Related Services

Another callable service related to this service is:

• "setgid (BPX1SGI) — Set the Group ID" on page 290.

getgroupsbyname (BPX1GUG) — Get a List of Supplementary Group IDs by User Name

BPX1GUG

user_name_length user_name group_ID_list_size group_ID_list_pointer_address return_value return_code reason_code

Purpose

Use the getgroupsbyname (BPX1GUG) service to get the number of supplementary group IDs (GIDs) for a specified user name. Optionally, you can also get a list of those supplementary group IDs.

Parameters

user_name_length

(input,INT,4) is a variable for specifying the length of the *user_name* parameter.

user_name

(input,CHAR,*user_name_length*) is a variable for specifying the name of the user you want information about.

group_ID_list_size

(input,INT,4) is a variable for specifying the number of fullword entries in the group ID list. This number must be at least as great as the total number of group IDs for the process, or 0.

Specifying 0 means that you want to receive only a count of the actual number of group IDs for the calling process and not the list of those IDs.

group_ID_list_pointer_address

(input,INT,4) is a variable for specifying the address of the storage area where the service is to place the list of supplementary group IDs as specified in the user database. If the request is successful, the storage is an array of fullwords, each containing a supplementary group ID for the specified user name.

If group_ID_list_size is specified as 0, group_ID_list_pointer_address is ignored and does not have to be set to a valid address.

return_value

(output,INT,4) is a variable where the service returns the number of supplementary group IDs, or -1:

- If *group_ID_list_size* is specified as 0, this is the total number of supplementary group IDs for the user.
- If *group_ID_list_size* is specified as greater than 0, this is the actual number of group IDs put into the area specified by *group_ID_list_pointer_address*.
- If an error is detected, a -1 is returned.

return_code

(output,INT,4) is a variable where the service stores the return code. A return code is returned only if *return_value* is -1.

reason_code

(output,INT,4) is a variable where the service stores the reason code. A reason code is returned only if *return_value* is -1.

Usage Notes

- 1. The getgroupsbyname (BPX1GUG) service is not sensitive to the case of the *user_name* specified on input. This means that a *user_name* of BRIAN is considered the same as a *user_name* of brian.
- 2. To be authorized to obtain a supplementary group list for a user name, one of the following must be true:
 - The External Security Manager (ESM) grants the requestor authority to obtain the list, or
 - An ESM is either not installed or defers authorization to CP, and:
 - The UID of the specified user name matches the real or effective UID of the active process, or
 - The effective UID of the active process is 0, or
 - The requesting VM user ID has the attribute POSIXOPT QUERYDB ALLOW set, either through a statement in its CP directory entry or through a specified or defaulted setting in the system configuration file that is not overridden in the directory entry.

Example

The following code returns the number of supplementary group IDs, up to 9, for user Pebbles. This example follows the rules of reentrancy. For linkage information, see <u>Appendix D</u>, "Reentrant and Nonreentrant Linkage Examples," on page 551.

```
USERNLEN,=F'7'
MVC
      USERNAME(07),=CL07'Pebbles'
BUFLENA,=F'9'
MVC
MVC
      R15, BUFFERA
LA
      R15,BUFA
ST
SPACE
CALL BPX1GUG,
                               Get list of groups by user name
      (USERNLÉN,
                               Input: User name length
      ÚSERNAME,
                               Input: User name
                                                                      +
                              Input: Group ID list size
Group ID list address
      BUFLENA,
                                                                      +
      BUFA,
      RETVAL,
                              Return value: -1, or # of grp IDs
      RETCODE
                               Return code
      RSNCODE),
                               Reason code
      VL, MF=(É, PLIST)
```

Return Codes and Reason Codes

This service can return the following return codes:

Return Code	Explanation
ECMSERR	An internal error occurred during CMS processing.
	Consult the reason code to determine the exact reason the error occurred. If the request to CP to obtain the group database information failed because no POSIX communication area was identified to CP, or the active PID in the POSIX communication area was not a PID allocated to this virtual configuration, the reason code will be JrInternalError.
ECPERR	An error occurred while retrieving information from CP.
	Consult the reason code to determine the exact reason the error occurred. The following reason codes can accompany this return code: JrCPBadAddress, JrCPUserNotFound, JrCPNotAvail, JrCPNotAuthorized, and JrCPInternalError.

Return CodeExplanationEINVALThe group_ID_list_size parameter was not equal to 0 and was less than the
number of supplementary group IDs; or the user_name or user_name_length
fields were incorrect; or the group_ID_list_pointer_address was not valid.Consult the reason code to determine the exact reason the error occurred.
The following reason codes can accompany this return code: JrOK,
JrBuffTooSmall and JrBadAddress.

For a complete list of return codes for OpenExtensions callable services, see <u>Appendix A</u>, "Return Codes," <u>on page 487</u>. For a complete list of reason codes for OpenExtensions callable services, with explanations and required actions, see Appendix B, "Reason Codes," on page 495.

Related Services

Another callable service related to this service is:

• "setgid (BPX1SGI) — Set the Group ID" on page 290.

gethostid/gethostname (BPX1HST) — Get ID or Name Information about a Socket Host

PX1HST			
domain			
name_length			
пате			
return_value			
return_code			
reason_code			

Purpose

Use the gethostid/gethostname (BPX1HST) service to obtain the ID or name of the socket host.

Parameters

domain

(input,INT,4) is a variable for specifying a value that represents a communications domain. This must be AF_INET or AF_INET6. This value is defined in the BPXYSOCK macro. See <u>"BPXYSOCK – Map the</u> SOCKADDR Structure and Constants for Socket-Related Services" on page 465.

name_length

(input/output,INT,4) is a variable for specifying the length of the *name* parameter, which also indicates the type of request:

- If 0 is specified on input, the service returns the host ID in the *return_value* parameter. This is only supported for AF_INET sockets.
- If a nonzero value is specified on input, it represents the maximum length of the host name that is to be returned in the *name* parameter. The length should be less than 4096 bytes (4KB). On return, the service updates this field with the length of the name returned in *name*, including the trailing null.

пате

(output,CHAR,*name_length*) is a variable where the service returns the host name, if a nonzero value was specified for *name_length*. This name is null-terminated if there is sufficient room in the buffer.

return_value

(output,INT,4) is a variable where the service returns one of the following:

- The host ID, if 0 was specified for *name_length*.
- 0, if a nonzero *name_length* was specified and the name is successfully returned.
- -1, if the request is not successful.

return_code

(output,INT,4) is a variable where the service stores the return code. A return code is returned only if *return_value* is -1.

reason_code

(output,INT,4) is a variable where the service stores the reason code. A reason code is returned only if *return_value* is -1.

Characteristics and Restrictions

These functions work only for AF_INET and AF_INET6 sockets, not AF_UNIX sockets or AF_IUCV sockets. These functions are not supported for IPv6 hosts.

Example

The following code requests the host ID and the host name for an AF_INET domain. This example follows the rules of reentrancy. For linkage information, see <u>Appendix D</u>, "Reentrant and Nonreentrant Linkage <u>Examples," on page 551</u>. For the data structure, see <u>"BPXYSOCK – Map the SOCKADDR Structure and</u> Constants for Socket-Related Services" on page 465.

	BUFLENA,BUFLENA BPX1HST, (=A(AF_INET), BUFLENA, BUFFERA, RETVAL, RETCODE, RSNCODE), VL,MF=(E,PLIST)	Request host id Input: Domain - AF_INET Input: Length - No buffer - get in Output: (not used with Length=0) Return value: hostid or 0 or -1 Return code Reason code	+ + + + + + + + + + -
	BUFLENA,=A(L'BUFFERA) BPX1HST, (=A(AF_INET), BUFLENA, BUFFERA, RETVAL, RETCODE, RSNCODE), VL,MF=(E,PLIST)	Request host name Input: Domain - AF_INET Input: Length - for output name Output: Buffer for host name Return value: 0 or -1 Return code Reason code	+ + + + + + +

Return Codes and Reason Codes

This service can return the following return codes:

Return Code	Explanation
EAFNOSUPPORT	The address family is not supported.
EAGAIN	The physical file system was unavailable. The following reason code can accompany this return code: JRPfsSuspend.
EIO	An I/O error occurred. The following reason code can accompany this return code: JRPfsDead.
ENOENT	The domain that was specified was found to be not active. The following reason code can accompany this return code: JRDomainNotSupported.

For a complete list of return codes for OpenExtensions callable services, see <u>Appendix A</u>, "Return Codes," <u>on page 487</u>. For a complete list of reason codes for OpenExtensions callable services, with explanations and required actions, see Appendix B, "Reason Codes," on page 495.

getlogin (BPX1GLG) — Get the User Login Name

BPX1GLG

return_value

Purpose

Use the getlogin (BPX1GLG) service to get the user login name associated with the current process.

Parameters

return_value

(output,INT,4) is a variable where the service returns a pointer to a login name field, or 0.

If a login name is found, *return_value* is set to the address of a field containing the login name length followed by the login name. The login name length is a fullword. For example:

Return_value→	0008	MCBRIDE	

If a login name is not found, *return_value* is set to 0.

Usage Note

This service returns a pointer to static data that will not be overwritten by a subsequent call. You should not store data into this area.

Example

The following code gets the login name of the caller. This example follows the rules of reentrancy. For linkage information, see Appendix D, "Reentrant and Nonreentrant Linkage Examples," on page 551.

CALL	BPX1GLG,	Get the login name	+
	(RETVAL),	Returns value, 0 or ->login name	+
	VL,MF=(E,PLIST)		-

Related Services

- "geteuid (BPX1GEU) Get the Effective User ID" on page 115
- "getpwnam (BPX1GPN) Access the User Database by User Name" on page 132
- "getpwuid (BPX1GPU) Access the User Database by User ID" on page 134
- "getuid (BPX1GUI) Get the Real User ID" on page 141.

getpgrp (BPX1GPG) - Get the Process Group ID

BPX1GPG

group_ID

Purpose

Use the getpgrp (BPX1GPG) service to get the process group ID (PGID) of the calling process.

Parameters

group_ID

(output,INT,4) is a variable where the service places the caller's process group ID.

Example

The following code gets the process group ID of the caller. This example follows the rules of reentrancy. For linkage information, see Appendix D, "Reentrant and Nonreentrant Linkage Examples," on page 551.

CALL	BPX1GPG,	Get the process group ID	+
	(RETVAL),	Return value: group ID	+
	VL,MF=(E,PLIST)		-

Related Services

- "setpgid (BPX1SPG) Set a Process Group ID for Job Control" on page 294
- "setsid (BPX1SSI) Create a Session and Set the Process Group ID" on page 297.

getpid (BPX1GPI) — Get the Process ID

BPX1GPI

process_ID

Purpose

Use the getpid (BPX1GPI) service to get the process ID (PID) of the calling process.

Parameters

process_ID

(output,INT,4) is a variable where the service places the caller's process ID.

Example

The following code gets the process ID of the caller. This example follows the rules of reentrancy. For linkage information, see Appendix D, "Reentrant and Nonreentrant Linkage Examples," on page 551.

CALL	BPX1GPI,	Get the process ID	+
	(RETVAL),	Returns value, Process ID	+
	VL,MF=(E,PLIST)		

Related Services

- "exec (BPX1EXC) Run a Program" on page 72
- "getppid (BPX1GPP) Get the Parent Process ID" on page 131
- "kill (BPX1KIL) Send a Signal to a Process" on page 146
- "spawn (BPX1SPN) Spawn a Process" on page 333.

getppid (BPX1GPP) — Get the Parent Process ID

BPX1GPP

parent_process_ID

Purpose

Use the getppid (BPX1GPP) service to get the parent process ID (PPID) of the calling process.

Parameters

parent_process_ID

(output,INT,4) is a variable where the service returns the parent process ID of the calling process.

Example

The following code gets the process ID of the caller's parent. This example follows the rules of reentrancy. For linkage information, see Appendix D, "Reentrant and Nonreentrant Linkage Examples," on page 551.

CALL	BPX1GPP,	Get PID of the parent process	+
	(RETVAL),	Returns value, parent's process I	D+
	VL,MF=(E,PLIST)		-

Related Services

- "exec (BPX1EXC) Run a Program" on page 72
- "getpid (BPX1GPI) Get the Process ID" on page 130
- "kill (BPX1KIL) Send a Signal to a Process" on page 146
- "spawn (BPX1SPN) Spawn a Process" on page 333.

getpwnam (BPX1GPN) — Access the User Database by User Name

BPX1GPN

user_name_length user_name return_value return_code reason_code

Purpose

Use the getpwnam (BPX1GPN) service to get information about a user identified by name.

Parameters

user_name_length

(input,INT,4) is a variable for specifying the length of the *user_name* parameter.

user_name

(input,CHAR,*user_name_length*) is a variable for specifying the name of the user you want information about. This name is specified in the CP directory entry that defines the user to the system.

return_value

(output,INT,4) is a variable where the service returns an address, or 0:

- If an entry for the specified user name is found in the user database, *return_value* is set to the address of the BPXYGIDN macro, which contains information about the user. See <u>"BPXYGIDN Map</u> the Data Structure Returned for the getpwnam and getpwuid Services" on page 424.
- If no entry for the user name is found, *return_value* is set to 0.

return_code

(output,INT,4) is a variable where the service stores the return code. A return code is returned only if *return_value* is zero.

reason_code

(output,INT,4) is a variable where the service stores the reason code. A reason code is returned only if *return_value* is zero.

Usage Notes

- 1. The *return_value* points to data that may change or go away after the next getpwnam (BPX1GPN) or getpwuid (BPX1GPU) service request from this thread. Move data to your own dynamic storage if you need it for future reference.
- 2. The default initial user program is /bin/sh.
- 3. The default initial working directory is /.
- 4. The getpwnam (BPX1GPN) service is not sensitive to the case of the *user_name* specified on input. This means that a *user_name* of MEGAN is considered the same as a *user_name* of megan. However the user name returned in the database entry is in lower case.
- 5. To be authorized to obtain a user database entry, one of the following must be true:
 - The External Security Manager (ESM) grants the requestor authority to read the entry, or
 - An ESM is either not installed or defers authorization to CP, and:
 - The real or effective UID of the active process matches the UID of the designated user, or

- The effective UID of the active process is 0, or
- The requesting VM user ID has the attribute POSIXOPT QUERYDB ALLOW set, either through a statement in its CP directory entry or through a specified or defaulted setting in the system configuration file that is not overridden in the directory entry.

Example

The following code accesses the user database by the user ID of the caller and returns a structure identifying the user. This example follows the rules of reentrancy. For linkage information, see <u>Appendix</u> D, "Reentrant and Nonreentrant Linkage Examples," on page 551. For the data structure, see <u>"BPXYGIDN</u> — Map the Data Structure Returned for the getpwnam and getpwuid Services" on page 424.

C C		oles'		
ACE	,			
LL	BPX1GPN,	Access	the user database	+
	(USERNLEN,	Input:	Length of user name	+
	USERNAME,	Input:	Name of user	+
	RETVAL,	Return	value 0 or ->BPXYGIDN	+
		Return	code	+
				+
	VL,MF=(E,PLIST)			
(C ACE	C USERNAME(8),=CL8'Pebb ACE , LL BPX1GPN, (USERNLEN, USERNAME, RETVAL, RETCODE, RSNCODE),	C USERNAME(8),=CL8'Pebbles' ACE , LL BPX1GPN, Access (USERNLEN, Input: USERNAME, Input: RETVAL, Return RETCODE, Return RSNCODE), Reason	C USERNAME(8),=CL8'Pebbles' ACE , LL BPX1GPN, Access the user database (USERNLEN, Input: Length of user name USERNAME, Input: Name of user RETVAL, Return value 0 or ->BPXYGIDN RETCODE, Return code RSNCODE), Reason code

Return Codes and Reason Codes

This service can return the following return codes:

Return Code	Explanation
ECMSERR	An internal error occurred during CMS processing.
	Consult the reason code to determine the exact reason the error occurred. For an out of storage condition, the reason code will be set to JrUnexpectedError. If the request to CP to obtain the user database information failed because no POSIX communication area was identified to CP, or the active PID in the POSIX communication area was not a PID allocated to this virtual configuration, or the buffer address provided to CP was invalid or protected against storing, the reason code will be JrInternalError.
ECPERR	An error occurred while retrieving information from CP.
	Consult the reason code to determine the exact reason the error occurred. The following reason codes can accompany this return code: JrCPNotFound, JrCPNotAuthorized, JrCPNotAvail, and JrCPInternalError.
EINVAL	The user_name_length parameter is incorrect.

For a complete list of return codes for OpenExtensions callable services, see <u>Appendix A</u>, "Return Codes," <u>on page 487</u>. For a complete list of reason codes for OpenExtensions callable services, with explanations and required actions, see Appendix B, "Reason Codes," on page 495.

Related Services

- "getlogin (BPX1GLG) Get the User Login Name" on page 128
- "getpwuid (BPX1GPU) Access the User Database by User ID" on page 134.

getpwuid (BPX1GPU) — Access the User Database by User ID

BPX1GPU

user_ID return_value return_code reason_code

Purpose

Use the getpwuid (BPX1GPU) service to get information about a user identified by user ID (UID).

Parameters

user_ID

(input,INT,4) is a variable for specifying the user ID of the user you want information about.

return_value

(output,INT,4) is a variable where the returns an address, or 0:

- If an entry for the specified user ID is found in the user database, *return_value* is set to the address of the BPXYGIDN macro, which contains information about the user. See <u>"BPXYGIDN Map the</u> Data Structure Returned for the getpwnam and getpwuid Services" on page 424.
- If no entry for the user ID is found, *return_value* is set to 0.

return_code

(output,INT,4) is a variable where the service stores the return code. A return code is returned only if *return_value* is zero.

reason_code

(output,INT,4) is a variable where the service stores the reason code. A reason code is returned only if *return_value* is zero.

Usage Notes

- 1. The *return_value* points to data that can change or go away after the next getpwuid (BPX1GPU) or getpwnam (BPX1GPN) service request from this thread. Move data to the program's dynamic storage if the program needs it for future reference.
- 2. If the same user ID is defined for more than one VM user in the directory, this service cannot distinguish which one is meant. Data is returned about one of the users, but which one is unpredictable.
- 3. The default initial user program is /bin/sh.
- 4. The default initial working directory is /.
- 5. To be authorized to obtain a user database entry, one of the following must be true:
 - The External Security Manager (ESM) grants the requestor authority to read the entry, or
 - An ESM is either not installed or defers authorization to CP, and:
 - The real or effective UID of the active process matches the UID of the designated user, or
 - The effective UID of the active process is 0, or
 - The requesting VM user ID has the attribute POSIXOPT QUERYDB ALLOW set, either through a statement in its CP directory entry or through a specified or defaulted setting in the system configuration file that is not overridden in the directory entry.

Example

The following code accesses the user database by the user name of the caller and returns a structure identifying the user. The code sets the user ID value to 1. This example follows the rules of reentrancy. For linkage information, see Appendix D, "Reentrant and Nonreentrant Linkage Examples," on page 551. For the data structure, see <u>BPXYGIDN – Map the Data Structure Returned for the getpwnam and getpwuid</u> Services" on page 424.

Return Codes and Reason Codes

This service can return the following return codes:

Return Code	Explanation
ECMSERR	An internal error occurred during CMS processing.
	Consult the reason code to determine the exact reason the error occurred. For an out of storage condition, the reason code will be set to JrUnexpectedError. If the request to CP to obtain the user database information failed because no POSIX communication area was identified to CP, or the active PID in the POSIX communication area was not a PID allocated to this virtual configuration, or the buffer address provided to CP was invalid or protected against storing, the reason code will be JrInternalError.
ECPERR	An error occurred while retrieving information from CP.
	Consult the reason code to determine the exact reason the error occurred. The following reason codes can accompany this return code: JrCPNotFound, JrCPNotAuthorized, JrCPNotAvail, and JrCPInternalError.

For a complete list of return codes for OpenExtensions callable services, see <u>Appendix A</u>, "<u>Return Codes</u>," <u>on page 487</u>. For a complete list of reason codes for OpenExtensions callable services, with explanations and required actions, see <u>Appendix B</u>, "<u>Reason Codes</u>," on page 495.

Related Services

- "getpwnam (BPX1GPN) Access the User Database by User Name" on page 132
- "getuid (BPX1GUI) Get the Real User ID" on page 141.

getsockname/getpeername (BPX1GNM) — Get the Name of a Socket or Peer

BPX1GNM

socket_descriptor operation sockaddr_length sockaddr return_value return_code reason_code

Purpose

Use the getsockname/getpeername (BPX1GNM) service to obtain the name of a socket or the name of a peer connected to a socket.

Parameters

socket_descriptor

(input,INT,4) is a variable for specifying the descriptor of the socket.

operation

(input,INT,4) is a variable for specifying a value that indicates the operation to be performed. These values are defined in the BPXYSOCK macro. See <u>"BPXYSOCK – Map the SOCKADDR Structure and</u> Constants for Socket-Related Services" on page 465.

sockaddr_length

(input/output,INT,4) is a variable for specifying the length of the *sockaddr* parameter. This value must be large enough to accommodate the maximum length of the SOCKADDR structure to be returned in *sockaddr*, but less than 4096 bytes (4KB). On output, the service updates this field with the size of the data returned in *sockaddr*.

sockaddr

(output,INT,*sockaddr_length*) is a variable where the service returns the SOCKADDR structure containing the socket name or peer name. This field is mapped by the BPXYSOCK macro. See <u>"BPXYSOCK – Map the SOCKADDR Structure and Constants for Socket-Related Services" on page</u> 465.

return_value

(output,INT,4) is a variable where the service returns 0 if the request is successful, or -1 if it is not successful.

return_code

(output,INT,4) is a variable where the service stores the return code. A return code is returned only if *return_value* is -1.

reason_code

(output,INT,4) is a variable where the service stores the reason code. A reason code is returned only if *return_value* is -1.

Example

The following code gets the peer name, and then requests the socket name. SOCKDESC was returned by a previous call to socket (BPX1SOC). This example follows the rules of reentrancy. For linkage information, see Appendix D, "Reentrant and Nonreentrant Linkage Examples," on page 551. For the data structure,

see <u>"BPXYSOCK — Map the SOCKADDR Structure and Constants for Socket-Related Services</u>" on page 465.

	BPX1GNM, (SOCKDESC, SOCK#GNMOPTGETPEERNAME SOCK#LEN+SOCK_SUN#LEN, SOCKADDR, RETVAL, RETCODE, RSNCODE), VL,MF=(E,PLIST)	+ + + + + + + + + + + + + + + + + + +
SPACE CALL	BPX1GNM, (SOCKDESC, SOCK#GOMOPTGETSOCKNAME SOCK#LEN+SOCK_SUN#LEN, SOCKADDR, RETVAL, RETVAL,	+ + + + + + + +

Return Codes and Reason Codes

This service can return the following return codes:

Return Code	Explanation
EBADF	The socket descriptor is incorrect. The following reason codes can accompany this return code: JRFileDesNotInUse, JRFileNotOpen.
EINVAL	The length specified by the <i>sockaddr_length</i> parameter is too small to allow the name to be returned. The following reason code can accompany this return code: JRSocketCallParmError.
ENOBUFS	Unable to obtain a buffer.
ENOTCONN	The getpeername operation was specified and the socket is not connected.
ENOTSOCK	<i>socket_descriptor</i> does not refer to a valid socket descriptor. The following reason code can accompany this return code: JRMustBeSocket.

For a complete list of return codes for OpenExtensions callable services, see <u>Appendix A</u>, "<u>Return Codes</u>," <u>on page 487</u>. For a complete list of reason codes for OpenExtensions callable services, with explanations and required actions, see <u>Appendix B</u>, "<u>Reason Codes</u>," on page 495.

getsockopt/setsockopt (BPX10PT) - Get or Set Socket Options

BPX10PT

socket_descriptor operation level option_name option_data_length option_data return_value return_code reason_code

Purpose

Use the getsockopt/setsockopt (BPX1OPT) service to get or set the options that are associated with an AF_INET or AF_INET6 socket.

Parameters

socket_descriptor

(input,INT,4) is a variable for specifying the descriptor of the socket.

operation

(input,INT,4) is a variable for specifying a value that indicates the operation to be performed. These values are defined in the BPXYSOCK macro. See <u>"BPXYSOCK – Map the SOCKADDR Structure and</u> Constants for Socket-Related Services" on page 465.

level

(input,INT,4) is a variable for specifying the level for which the option is set or being set. These values are defined in the BPXYSOCK macro. See <u>"BPXYSOCK – Map the SOCKADDR Structure and Constants</u> for Socket-Related Services" on page 465.

option_name

(input,INT,4) is a variable for specifying a value that indicates the option name. These values are defined in the BPXYSOCK macro. See <u>"BPXYSOCK – Map the SOCKADDR Structure and Constants for</u> Socket-Related Services" on page 465.

option_data_length

(input/output,INT,4) is a variable for specifying the length of the *option_data* parameter. This value should be the maximum length that *option_data* could be on output, but less than 4096 bytes (4KB). On return from getsockopt, the service updates this field with the size of the data returned in *option_data*.

option_data

(input/output,CHAR,*option_data_length*) is a variable where, for getsockopt, the service returns the data associated with the socket. For setsockopt, this is a variable for specifying the data to be associated with the socket.

return_value

(output,INT,4) is a variable where the service returns 0 if the request is successful, or -1 if it is not successful.

return_code

(output,INT,4) is a variable where the service stores the return code. A return code is returned only if *return_value* is -1.

reason_code

(output,INT,4) is a variable where the service stores the reason code. A reason code is returned only if *return_value* is -1.

Usage Notes

- 1. The socket descriptor must refer to an open socket.
- 2. The level of support for this service depends on the particular socket stack you have installed. Some options might not be defined by the BPXYSOCK macro. Refer to the documentation for the product you are using to determine the socket options it supports.

Example

The following code gets and then sets socket options. SOCKDESC was returned on a previous call to the socket (BPX1SOC) service. This example follows the rules of reentrancy. For linkage information, see Appendix D, "Reentrant and Nonreentrant Linkage Examples," on page 551. For the data structure, see "BPXYSOCK — Map the SOCKADDR Structure and Constants for Socket-Related Services" on page 465.

MVC	BUFLENA,=A(L'BUFFERA)		
CALL	BPX10PT,	Get socket options	+
	(SOCKDESC,	Input: Socket Descriptor	+
		, Input: Indicate Get socket	+
	SOCK#SOL SOCKET,	Input: Level	+
	SOCK#SO TYPE,	Input: Option name	+
	BUFLENA,	Input: Length - option value	+
	BUFFERA,	Output: Option value	+
	RETVAL,	Return value: 0 or -1	+
	RETCODE,	Return code	+
	RSNCODE),	Reason code	+
	VL,MF=(E,PLIST)		-
SPACE	,		
MVC	BUFLENA,=A(4)	SO_OOBINLINE has length=4	
CALL	BPX10PT,	Set socket options	+
	(SOCKDESC,	Input: Socket Descriptor	+
	=A(SOCK#OPTOPTSETSOCKOPT)	, Input: Indicate set socket	+
	SOCK#SOL_SOCKET,	Input: Level	+
	SOCK#SO_TYPE,	Input: Option name	+
	BUFLENA,	Input: Length - option value	+
	SOCK#SO_OOBINLINE,	Input: Option value	+
	RETVAL,	Return value: 0 or -1	+
	RETCODE,	Return code	+
	RSNCODE),	Reason code	+
	VL,MF=(E,PLIST)		-

Return Codes and Reason Codes

This service can return the following return codes:

Return Code	Explanation
EAFNOSUPPORT	The address family is not supported.
EBADF	The socket_descriptor is not a valid file descriptor.
EINVAL	An incorrect argument was supplied on the call. The following reason codes can accompany this return code: JRLevelNotSupp and JRBuffLenInvalid.
ENOBUFS	A buffer could not be obtained.
ENOPROTOOPT	The protocol or socket option is not available.
ENOSYS	The function is not implemented.
ENOTSOCK	<i>socket_descriptor</i> does not refer to a valid socket descriptor. The following reason code can accompany this return code: JRMustBeSocket.

For a complete list of return codes for OpenExtensions callable services, see <u>Appendix A</u>, "<u>Return Codes</u>," <u>on page 487</u>. For a complete list of reason codes for OpenExtensions callable services, with explanations and required actions, see <u>Appendix B</u>, "<u>Reason Codes</u>," on page 495.

getuid (BPX1GUI) — Get the Real User ID

BPX1GUI

user_ID

Purpose

Use the getuid (BPX1GUI) service to get the real user ID (UID) of the calling process.

Parameters

user_ID

(output,INT,4) is a variable where the service returns the real user ID of the calling process.

Usage Note

If this service fails, the process abends.

Example

The following code gets the invoker's real user ID. This example follows the rules of reentrancy. For linkage information, see Appendix D, "Reentrant and Nonreentrant Linkage Examples," on page 551.

CALL BPX1GUI, (RETVAL), VL,MF=(E,PLIST) Get the real user ID + Return value: real user ID +

Related Services

- "geteuid (BPX1GEU) Get the Effective User ID" on page 115
- "seteuid (BPX1SEU) Set the Effective User ID" on page 288
- "setuid (BPX1SUI) Set User IDs" on page 299.

givesocket (BPX1GIV) - Give a Socket to Another Program

BPX1GIV

socket_descriptor client_ID return_value return_code reason_code

Purpose

Use the givesocket (BPX1GIV) service to make a specified socket available to a takesocket (BPX1TAK) call to be issued by another program.

Parameters

socket_descriptor

(input,INT,4) is a variable for specifying the descriptor of the socket to be given.

client_ID

(input/output,CHAR,length of BPXYCID macro) is a variable for specifying a data structure that contains client ID information identifying the program to which the socket is to be given. This information is typically obtained by the taking program with the getclientid (BPX1GCL) service and then passed to the server.

Client ID input may be as follows:

CIdDomain

Domain of the socket being given. These values are defined in the BPXYSOCK macro. See "BPXYSOCK – Map the SOCKADDR Structure and Constants for Socket-Related Services" on page 465.

CIdName

The VM user ID of the virtual machine that is running the target program, left-justified and padded with blanks. The target program can run in the same virtual machine as your program, in which case your program sets this field to its own VM user ID.

CIdTask

The "subtaskname" used by the target program when it established its IUCV connection with the TCP/IP server virtual machine. Alternatively, 8 blank characters may be specified to indicate that any application running in the target virtual machine can do the takesocket() call. If blanks are specified, the first application in the target virtual machine that issues the takesocket() call with the proper client ID of the giving program and proper socket number will become the new owner of the socket. Otherwise, only the application with the specified subtaskname will be authorized to take the socket.

CIdReserved

All binary zeros.

The client ID data structure is mapped by the BPXYCID macro. See <u>"BPXYCID – Map the Client ID</u> Structure" on page 415.

return_value

(output,INT,4) is a variable where the service returns 0 if the request is successful, or -1 if it is not successful.

return_code

(output,INT,4) is a variable where the service stores the return code. A return code is returned only if *return_value* is -1.

reason_code

(output,INT,4) is a variable where the service stores the reason code. A reason code is returned only if *return_value* is -1.

Usage Notes

- 1. Only the program identified by the client ID input of the givesocket service is allowed to take the socket using the takesocket (BPX1TAK) service.
- 2. The client ID output of getclientid (BPX1GCL) (issued by the secondary program and passed to the server) is intended to be used as the input client ID of the givesocket service.
- 3. If the given socket is not closed, it can still be used, even after the takesocket (BPX1TAK) has been done. The socket can be shared between the giver and taker in the same way that an inherited socket can be shared between parent and child after an exec (BPX1EXC) has been issued.
- 4. If the caller of givesocket issues the close (BPX1CLO) some time later, it may be necessary to coordinate with the caller of takesocket (BPX1TAK). The close itself does not interfere with takesocket, but if additional sockets are accepted, given away, and closed before takesocket is called, there can be several given sockets with the same descriptor that are waiting to be taken. This can cause unpredictable results.

To avoid this problem, you can issue the select (BPX1SEL) service for a given socket, and the program can find out from select when the takesocket (BPX1TAK) call has been issued and it is safe to call close (BPX1CLO). For a general server, though, this is a very poorly performing design. Selecting on the main socket and having all given sockets wait for another connection or for one of the given sockets to be taken is very expensive, and should be avoided.

Example

The following code gives a socket to the program identified by CID (client ID). The target program may then use the takesocket (BPX1TAK) service to take the socket. SOCKDESC was previously set by a call to the accept (BPX1ACP) service. CID is set by the getclientid (BPX1GCL) service. This example follows the rules of reentrancy. For linkage information, see <u>Appendix D</u>, "Reentrant and Nonreentrant Linkage Examples," on page 551. For the data structure, see "BPXYCID – Map the Client ID Structure" on page 415.

CALL	BPX1GIV,	give a socket to another program	+
	(SOCKDESC,	Input: Socket descriptor	+
	CID,	Input: Clientid of recipient	+
	RETVAL,	Return value: 0 or -1	+
	RETCODE,	Return code	+
	RSNCODE),	Reason code	+
	VL,MF=(E,PLIST)		-

Return Codes and Reason Codes

This service can return the following return codes:

Return Code	Explanation
EAFNOSUPPORT	The address family is not supported.
EBADF	The socket descriptor is not valid, or the socket has already been given. The following reason code can accompany this return code: JRFileDesNotInUse.
EBUSY	Listen() has been called for the socket (that is, it is not an active socket).
ECMSERR	A CMS environmental or internal error has occurred. The following reason code can accompany this return code: JRLockErr.

Return Code	Explanation
EINVAL	The <i>client_ID</i> parameter does not specify a valid client identifier, or the CIdDomain in the <i>client_ID</i> parameter does not match the actual domain of the input socket descriptor. The following reason code can accompany this return code: JRSocketCallParmError.
ENOTCONN	The socket is not in the connected state.
ENOTSOCK	The descriptor is for a file, not for a socket.
EOPNOTSUPP	The operation is not supported for the socket protocol.

For a complete list of return codes for OpenExtensions callable services, see <u>Appendix A</u>, "Return Codes," <u>on page 487</u>. For a complete list of reason codes for OpenExtensions callable services, with explanations and required actions, see <u>Appendix B</u>, "Reason Codes," on page 495.

Related Services

- "getclientid (BPX1GCL) Obtain the Calling Program's Identifier" on page 110
- "takesocket (BPX1TAK) Acquire a Socket from Another Program" on page 350

isatty (BPX1ITY) — Determine If a File Descriptor Represents a Terminal

BPX1ITY

file_descriptor return_value

Purpose

Use the isatty (BPX1ITY) service to determine if a file is a terminal. You identify the file by file descriptor.

Parameters

file_descriptor

(input,INT,4) is a variable for specifying the file descriptor of the file.

return_value

(output,INT,4) is a variable where the service returns 1 if *file_descriptor* is a terminal, or 0 if it is not a terminal.

Usage Note

This function does not return a return value of -1. If the file descriptor is not valid, a zero is returned. If the service fails for other reasons, the process abends.

Example

The following code determines if the standard output device is a terminal. This example follows the rules of reentrancy. For linkage information, see <u>Appendix D</u>, "Reentrant and Nonreentrant Linkage Examples," on page 551.

```
CALLBPX1ITY,<br/>(=A(STDOUT_FILENO),<br/>RETVAL),<br/>VL,MF=(E,PLIST)Determine if device is a TTY<br/>Input: File descriptor<br/>Return value: 0 isn't, 1 is<br/>------ICMR15,B'1111',RETVAL<br/>PSEUD0Test RETVAL<br/>RETVAL=0 means device not terminal
```

Related Services

Another callable service related to this service is:

• "ttyname (BPX1TYN) – Get the Name of a Terminal" on page 373.

kill (BPX1KIL) — Send a Signal to a Process

BPX1KIL

process_ID signal signal_options return_value return_code reason_code

Purpose

Use the kill (BPX1KIL) service to send a signal to a process or a process group.

Parameters

process_ID

(input,INT,4) is a variable for specifying the process ID (PID) of the process or process group you want to send a signal to:

- If *process_ID* is greater than 0, it is assumed to be a process ID. The signal is sent to the process with that specific process ID.
- If *process_ID* is 0, the signal is sent to all processes having a process group ID equal to that of the caller, and for which the caller has permission to send a signal.
- If *process_ID* is -1, the service returns a return value of -1 and return code ESRCH.
- If *process_ID* is less than -1, its absolute value is assumed to be a process group ID. The signal is sent to all processes having a process group ID equal to that absolute value, and for which the sender has permission to send a signal.

For more information, see "Characteristics and Restrictions" on page 147.

signal

(input,INT,4) is a variable for specifying the signal number to be sent to the processes indicated by the *process_ID* parameter. The signal number must be defined in the BPXYSIGH macro, or 0. The possible signals are shown in "Signal Defaults" on page 561.

If the signal is 0, error checking takes place but no signal is sent. Use a signal value of 0 to verify that the *process_ID* parameter is correct before actually sending a signal. However, this method does not verify permission to send the signal to the specified process ID.

signal_options

(input,INT,4) is a variable for specifying the binary flags that describe how the signal is to be handled by OpenExtensions and the user-supplied signal interface routine (SIR). This byte of user information is passed to the SIR in a data structure mapped by the BPXYPPSD macro. See <u>"BPXYPPSD – Map the</u> Signal Delivery Data Structure" on page 451. The *signal_options* parameter is mapped as follows:

First 2 bytes

User-defined bytes delivered with the signal to the SIR in the signal information control block. These bytes are mapped by PPSDKILDATA.

Last 2 bytes

Reserved

return_value

(output,INT,4) is a variable where the service returns 0 if it has permission to send the specified signal to any of the processes specified by the *process_ID* parameter. A return value of 0 means that the

signal was sent (or could have been sent, if the signal value was 0) to at least one of the specified processes.

If the signal could not be sent, -1 is returned.

return_code

(output,INT,4) is a variable where the service stores the return code. A return code is returned only if *return_value* is -1.

reason_code

(output,INT,4) is a variable where the service stores the reason code. A reason code is returned only if *return_value* is -1.

Characteristics and Restrictions

- 1. The range of a signal is limited to processes in the same virtual machine as the caller; signals may not be sent to processes in other virtual machines.
- 2. A caller can send a signal if the real or saved set user ID of the caller is the same as the real or saved set user ID of the intended recipient. A caller can also send signals if the caller is a superuser.
- 3. Regardless of user ID, a caller can always send a SIGCONT signal to a process that is a member of the same session as the sender.
- 4. A caller can also send a signal to itself. If the signal is not blocked, at least one pending unblocked signal is delivered to the sender before the service returns control. Provided that no other unblocked signals are pending, the signal delivered is the signal sent. See <u>Appendix E, "The Relationship of</u> OpenExtensions Signals to Callable Services," on page 557 for more information.

Example

The following code sends a signal (SIGUSR1) to all processes (for which access is allowed) in the invoker's process group. This example follows the rules of reentrancy. For linkage information, see <u>Appendix D</u>, <u>"Reentrant and Nonreentrant Linkage Examples," on page 551</u>. For the data structure, see <u>"BPXYSIGH — Map Signal Constants" on page 462</u>.

MVC	PROCID,=A(0)	Invoker's process group	
CALL	BPX1KIL,	Send a signal to a process	+
	(PROCID,	Input: Process ID	+
	=A(SIGUSR1#),	Input: Signal BPXYSIGH	+ +
	=A(0),	Input: Signal options	+
	RETVAL,	Return value: 0 or -1	+
	RETCODE,	Return code	+
	RSNCODE),	Reason code	+
	VL,MF=(E,PLIST)		-

Return Codes and Reason Codes

This service can return the following return codes:

Return Code	Explanation
EINVAL	The value of <i>signal</i> is incorrect or is not the number of a supported signal.
EPERM	The caller does not have permission to send the signal to any process specified by the <i>process_ID</i> parameter.
ESRCH	No processes or process groups corresponding to <i>process_ID</i> were found.

For a complete list of return codes for OpenExtensions callable services, see <u>Appendix A</u>, "Return Codes," <u>on page 487</u>. For a complete list of reason codes for OpenExtensions callable services, with explanations and required actions, see <u>Appendix B</u>, "Reason Codes," on page 495.

Related Services

- "getpid (BPX1GPI) Get the Process ID" on page 130
- "setpgid (BPX1SPG) Set a Process Group ID for Job Control" on page 294
- "setsid (BPX1SSI) Create a Session and Set the Process Group ID" on page 297
- "sigaction (BPX1SIA) Examine or Change a Signal Action" on page 315.

link (BPX1LNK) — Create a Link to a File

BPX1LNK

filename_length filename link_name_length link_name return_value return_code reason_code

Purpose

Use the link (BPX1LNK) service to create a link to a file. A link is a new name identifying an existing file. The new name does not replace the old one, but provides an additional way to refer to the file. To rename an existing file, see "rename (BPX1REN) — Rename a File or Directory" on page 251.

Parameters

filename_length

(input,INT,4) is a variable for specifying the length of the *filename* parameter.

filename

(input,CHAR,*filename_length*) is a variable for specifying the name of the existing file to which a link is to be established.

link_name_length

(input,INT,4) is a variable for specifying the length of the *link_name* parameter.

link_name,

(input,CHAR,*link_name_length*) is a variable for specifying the name of the link.

return_value

(output,INT,4) is a variable where the service returns 0 if the request is successful, or -1 if it is not successful.

return_code

(output,INT,4) is a variable where the service stores the return code. A return code is returned only if *return_value* is -1.

reason_code

(output,INT,4) is a variable where the service stores the reason code. A reason code is returned only if *return_value* is -1.

Usage Notes

- 1. The link (BPX1LNK) service creates a link named *link_name* to an existing file named *filename*. This provides an alternate path name for the existing file, so the file can be accessed by the old name or the new name. The link can be stored in the same directory as the original file, or in a different directory.
- 2. If the link is created successfully, the service increments the link count of the file. The link count shows how many links exist for a file. (If the link is not created successfully, the link count is not incremented.)
- 3. Links are allowed only to files, not to directories.
- 4. If the link is created successfully, the change time of the linked-to file is updated. The change and modification times of the directory that holds the link are also updated.

Example

The following code creates a new way for **usr/dataproc.next.t** to link to an existing file, **usr/user05/ yearrecs.t**. This example follows the rules of reentrancy. For linkage information, see <u>Appendix D</u>, "Reentrant and Nonreentrant Linkage Examples," on page 551.

```
MVC
         BUFLENA, =F'21'
         BUFFERA(21),=CL21'usr/user05/yearrecs.t'
BUFLENB,=F'19'
MVC
MVC
MVC
         BUFFERB(19),=CL19'usr/dataproc.next.t'
SPACE
                                            Create a link to a file
Input: Name length: existing
CALL BPX1LNK,
                                                                                                     +
         (BUFLENA,
                          Input: Name length: existing
Input: Name of existing file
Input: Name length: link
Input: Name of link to file
Return value: 0 or -1
Return code
Reason code
LIST)
                                                                                                     +
+
         BUFFERA,
         BUFLENB,
                                                                                                     +
         BUFFERB,
                                                                                                     +
         RETVAL,
                                                                                                     +
         RETCODE
                                                                                                     +
         RSNCODE),
VL,MF=(E,PLIST)
                                                                                                     +
```

Return Codes and Reason Codes

This service can return the following return codes:

Return Code	Explanation
EACCES	The process did not have appropriate permissions to create the link. Possible reasons include:
	 No search permission for a path name component of <i>filename</i> or <i>link_name</i>
	 No write permission for the directory intended to contain the link
	No permission to access <i>filename</i> .
EEXIST	A file, directory, or symbolic link named <i>link_name</i> already exists.
	Consult the reason code to determine the exact reason the error occurred. The following reason code can accompany this return code: JRLnkNewPathExists.
EINVAL	The <i>filename</i> or <i>link_name</i> parameter is incorrect because it contains a null.
ELOOP	A loop exists in symbolic links encountered during resolution of the <i>filename</i> or <i>link_name</i> argument. This error is issued if more than 8 symbolic links are detected in the resolution of the file name or link name.
EMLINK	The file specified by <i>filename</i> already has its maximum number of links. The maximum number is LINK_MAX. The value of LINK_MAX can be determined through the pathconf (BPX1PCF) or fpathconf (BPX1FPC) service. See <u>"pathconf (BPX1PCF) — Determine Configurable Path Name Variables</u> Using Path Name" on page 194 or <u>"fpathconf (BPX1FPC) — Determine</u> Configurable Path Name Variables Using a Descriptor" on page 99.
ENAMETOOLONG	The <i>filename</i> or <i>link_name</i> parameter is longer than 1023 characters, or some component of the path name is longer than 255 characters. CMS does not support name truncation.
ENOENT	A component of the path name specified by <i>filename</i> or <i>link_name</i> was not found; or the file specified by <i>filename</i> was not found; or one of the two arguments is missing.
	Consult the reason code to determine the exact reason the error occurred. The following reason code can accompany this return code: JRLnkNoEnt.
ENOSPC	The directory intended to contain the link cannot be extended to contain another entry.

Return Code	Explanation
ENOTDIR	A path name component of one of the arguments is not a directory.
EPERM	The <i>filename</i> parameter contains the name of a directory, and links to directories are not allowed.
	Consult the reason code to determine the exact reason the error occurred. The following reason code can accompany this return code: JRLnkDir.
EROFS	Creating the link would require writing on a read-only file system.
	Consult the reason code to determine the exact reason the error occurred. The following reason code can accompany this return code: JRLnkROFileset.
EXDEV	The <i>filename</i> and <i>link_name</i> are on different file systems. CMS does not support links between file systems.
	Consult the reason code to determine the exact reason the error occurred. The following reason code can accompany this return code: JRLnkAcrossFilesets.

For a complete list of return codes for OpenExtensions callable services, see <u>Appendix A</u>, "Return Codes," <u>on page 487</u>. For a complete list of reason codes for OpenExtensions callable services, with explanations and required actions, see <u>Appendix B</u>, "Reason Codes," on page 495.

Related Services

- "rename (BPX1REN) Rename a File or Directory" on page 251
- "unlink (BPX1UNL) Remove a Directory Entry" on page 379.

listen (BPX1LSN) — Prepare a Server Socket to Queue Incoming Connection Requests from Clients

BPX1LSN

socket_descriptor backlog return_value return_code reason_code

Purpose

Use the listen (BPX1LSN) service to create a connection request queue for a server socket to queue incoming connection requests from a client.

Listen is used for connection-oriented sockets only. If a connection request arrives with the backlog queue full, the client may receive an ECONNREFUSED return code.

Parameters

socket_descriptor

(input,INT,4) is a variable for specifying the descriptor of the server socket.

backlog

(input,INT,4) is a variable for specifying the maximum length of the connection queue. For AF_INET and AF_INET6 sockets, if the backlog is greater than SOMAXCONN, this field is set to SOMAXCONN. If *backlog* is less than 0, *backlog* is set to 0.

For AF_UNIX and AF_IUCV sockets, this parameter is ignored.

return_value

(output,INT,4) is a variable where the service returns 0 if the request is successful, or -1 if it is not successful.

return_code

(output,INT,4) is a variable where the service stores the return code. A return code is returned only if *return_value* is -1.

reason_code

(output,INT,4) is a variable where the service stores the reason code. A reason code is returned only if *return_value* is -1.

Usage Note

If a bind (BPX1BND) is not called before the listen request, listen returns an EINVAL return code.

Example

The following code issues a listen on a socket that was previously created with socket (BPX1SOC) and given a unique local name with bind (BPX1BND). SOCKDESC was returned from the call to BPX1SOC. Set the backlog count to 5. This example follows the rules of reentrancy. For linkage information, see Appendix D, "Reentrant and Nonreentrant Linkage Examples," on page 551. For the data structure, see "BPXYSOCK — Map the SOCKADDR Structure and Constants for Socket-Related Services" on page 465.

CALL	BPX1LSN,	Listen on a socket	+
	(SOCKDESC,	Input: Socket Descriptor	+
	=A(5),	Input: Backlog count of 5	+

REIVAL,
RETCODE,
RSNCODE),
VL, MF=(E, PLIST)

Return value: 0 or -1 Return code Reason code

+

+

Return Codes and Reason Codes

This service can return the following return codes:

Return Code	Explanation
EBADF	The socket descriptor is incorrect. The following reason codes can accompany this return code: JRFileDesNotInUse, JRFileNotOpen.
EINVAL	An incorrect argument was supplied. The socket is not named (a bind has not been done), or the socket is ready to accept connections (a listen has already been done).
ENOBUFS	A buffer could not be obtained.
ENOTSOCK	<i>socket_descriptor</i> does not refer to a valid socket descriptor. The following reason code can accompany this return code: JRMustBeSocket.
EOPNOTSUPP	The socket descriptor specified a <i>datagram</i> socket. The listen service is valid only for <i>stream</i> sockets.

For a complete list of return codes for OpenExtensions callable services, see <u>Appendix A</u>, "<u>Return Codes</u>," <u>on page 487</u>. For a complete list of reason codes for OpenExtensions callable services, with explanations and required actions, see <u>Appendix B</u>, "<u>Reason Codes</u>," on page 495.

lseek (BPX1LSK) — Change the File Offset

BPX1LSK

file_descriptor offset reference_point return_value return_code reason_code

Purpose

Use the lseek (BPX1LSK) service to change the file offset to a new position. The file offset is the position in a file from which data is next read, or to which data is next written. The file is identified by its file descriptor.

Parameters

file_descriptor

(input,INT,4) is a variable for specifying the file descriptor for the file whose offset you want to change. The file descriptor is returned from the open (BPX10PN) service.

offset

(input/output,INT,8) is a variable for specifying a signed number to indicate the offset change. The numeric part of the value is the amount (number of bytes) by which you want to change the offset; the sign indicates whether you want the offset to be moved forward in the file or backward.

This parameter is a doubleword to accommodate large files. For processing a singleword value, propagate the sign bit through the second word, so the final doubleword value has a valid sign.

On successful completion, the service returns the new file offset.

reference_point

(input,INT,4) is a variable for specifying the point where the offset is calculated from. The possible values are mapped by the BPXYSEEK macro. See <u>"BPXYSEEK – Map Constants for the Iseek Service"</u> on page 455.

return_value

(output,INT,4) is a variable where the service returns 0 if the request is successful, or -1 if it is not successful.

If the request is successful, the new file offset is returned in the offset parameter.

return_code

(output,INT,4) is a variable where the service stores the return code. A return code is returned only if *return_value* is -1.

reason_code

(output,INT,4) is a variable where the service stores the reason code. A reason code is returned only if *return_value* is -1.

Usage Notes

1. The *offset* parameter gives the length and direction of the offset change. The *reference_point* parameter states where the change is to start. For example, assume that a file is 2000 bytes long, and that the current file offset is 1000:

Offset Specified	Reference Point	New File Offset
80	SEEK_CUR	1080
1200	SEEK_SET	1200
-80	SEEK_END	1920
132	SEEK_END	2132

2. The file offset can be moved beyond the end of the file. If data is written at the new file offset, there will be a gap between the old end of the file and the start of the new data. A request to read data from anywhere within that gap completes successfully, and returns bytes with the value of zero in the buffer and the actual number of bytes read.

Seeking alone, however, does not extend the file. Only if data is written at the new offset does the length of the file change.

Example

The following code changes the file (FILEDESC) offset to 80 bytes past the current offset. This example follows the rules of reentrancy. For linkage information, see <u>Appendix D</u>, "Reentrant and Nonreentrant Linkage Examples," on page 551. For the data structure, see <u>"BPXYSEEK – Map Constants for the Iseek</u> Service" on page 455.

FILEDESC, OFFSET(08),=D'80' REFPT,=A(SEEK_CUR)	File descriptor from open Forward 80 Bytes Current offset of the file	
BPX1LSK, (FILEDESC, OFFSET, REFPT, RETVAL, RETCODE, RSNCODE), VL,MF=(E,PLIST)	Change a file's offset File descriptor I/0: Offset in file Input: Reference point, BPXYSEEK Return value: 0 or -1 Return code Reason code	+ + + + + + + + + + + + + + + + + + +

Return Codes and Reason Codes

This service can return the following return codes:

Return Code	Explanation
EBADF	The <i>file_descriptor</i> parameter does not specify a valid, open file.
EINVAL	The <i>reference_point</i> parameter contained something other than one of the three options, or the combination of the <i>offset</i> and <i>reference_point</i> parameters would have placed the file offset before the beginning of the file.
	Consult the reason code to determine the exact reason the error occurred. The following reason codes can accompany this return code: JRLskOffsetInvalid and JRLskWhenceIsInvalid.
ESPIPE	The <i>file_descriptor</i> refers to a pipe or a FIFO special file.
	Consult the reason code to determine the exact reason the error occurred. The following reason code can accompany this return code: JRLskOnPipe.

For a complete list of return codes for OpenExtensions callable services, see <u>Appendix A</u>, "Return Codes," <u>on page 487</u>. For a complete list of reason codes for OpenExtensions callable services, with explanations and required actions, see <u>Appendix B</u>, "Reason Codes," on page 495.

Related Services

- "fcntl (BPX1FCT) Control Open File Descriptors" on page 88
- <u>"open (BPX10PN)</u> Open a File" on page 181
- "read (BPX1RED) Read from a File or Socket" on page 228
- "sigaction (BPX1SIA) Examine or Change a Signal Action" on page 315
- <u>"write (BPX1WRT)</u> Write to a File or Socket" on page 401.

lstat (BPX1LST) — Get Status Information about a File or Symbolic Link by Path Name

BPX1LST

pathname_length pathname status_area_length status_area return_value return_code reason_code

Purpose

Use the lstat (BPX1LST) service to obtain status information about a file identified by its path name. This service is identical to the stat (BPX1STA) service, except when the specified path name is a symbolic link, which is a pointer to another file or directory. In this case, the status information returned by lstat (BPX1LST) relates to the symbolic link, rather than the file the symbolic link refers to. The stat service is explained in <u>"stat (BPX1STA) -- Get Status Information about a File by Path Name" on page 340</u>.

For the corresponding service using a file descriptor, see <u>"fstat (BPX1FST) -- Get Status Information about</u> a File by Descriptor" on page 102.

Parameters

pathname_length

(input,INT,4) is a variable for specifying the length of the *pathname* parameter.

pathname

(input,CHAR,*pathname_length*) is a variable for specifying the path name of the file for which you want to obtain status. See "Understanding Byte File System (BFS) Path Name Syntax" on page 6.

status_area_length

(input,INT,4) is a variable for specifying the length of the *status_area* parameter. To determine the value of *status_area_length*, use the BPXYSTAT macro. See <u>"BPXYSTAT — Map the File Status</u> <u>Structure for the stat Service" on page 473</u>. If the specified length is too small, the data returned in *status_area* is truncated.

status_area

(input,CHAR,length of BPXYSTAT macro or *status_area_length*, whichever is less) is a variable for the area where the service returns the status information for the file. This area is mapped by the BPXYSTAT macro. See <u>"BPXYSTAT — Map the File Status Structure for the stat Service" on page 473</u>.

return_value

(output,INT,4) is a variable where the service returns 0 if the request is successful, or -1 if it is not successful.

return_code

(output,INT,4) is a variable where the service stores the return code. A return code is returned only if *return_value* is -1.

reason_code

(input,INT,4) is a variable where the service stores the reason code. A reason code is returned only if *return_value* is -1.

Usage Notes

- 1. All modified data in the file identified by *pathname* is written to permanent storage when this service is requested. See "fsync (BPX1FSY) Write Changes to Direct-Access Storage" on page 106.
- 2. All time fields in *status_area* are in POSIX format.
- 3. The File Mode field in *status_area* is mapped by the BPXYMODE macro. See <u>"BPXYMODE Map Mode Constants" on page 437</u>. For information on the values for file type, see <u>"BPXYFTYP Map File Type Definitions" on page 423</u>.

Characteristics and Restrictions

To obtain information about a file, you need not have permissions for the file itself; however, you must have search permission for all of the directory components of the path name.

Example

The following code obtains the file status for the file described by the symbolic name **labrec/sym**. This example follows the rules of reentrancy. For linkage information, see <u>Appendix D</u>, "Reentrant and <u>Nonreentrant Linkage Examples</u>," on page 551. For the data structure, see <u>"BPXYSTAT – Map the File</u> Status Structure for the stat Service" on page 473.

+

+

+

+

+

+

+

```
symbolic name established using symlink (BPX1SYM) system call
           BUFFERA(10),=CL10'labrec/sym'
BUFLENA,=F'10'
     MVC
     MVC
     SPACE ,
     CALL BPX1LST
                                    Get file status
            (BUFLENÁ,
                                  Input: Pathname length
                                  Input: Pathname
Input: Length of buffer needed
            BUFFERA,
           STATL,
            STAT,
                                  Buffer, mapped by BPXYSTAT
            RETVAL
                                    Return value: 0 or -1
            RETCODE,
                                    Return code
            RSNCODE),
                                   Reason code
            VL,MF=(E,PLIST)
```

Return Codes and Reason Codes

This service can return the following return codes:

Return Code	Explanation
EACCES	The process does not have permission to search some component of the <i>pathname</i> parameter.
ECMSERR	An internal error occurred.
EINVAL	Parameter error—for example, a zero-length buffer.
	Consult the reason code to determine the exact reason the error occurred. The following reason code can accompany this return code: JRBuffTooSmall.
ELOOP	A loop exists in symbolic links encountered during resolution of the <i>pathname</i> argument. This error is issued if more than 8 symbolic links are detected in the resolution of the path name.
ENAMETOOLONG	The <i>pathname</i> parameter is longer than 1023 characters, or some component of the path name is longer than 255 characters. This could be as a result of encountering a symbolic link during resolution of <i>pathname</i> , and the substituted string is longer than 1023 characters.
ENODEV	An attempt was made to use a character special file for a device not supported by OpenExtensions.

Return Code	Explanation
ENOENT	No file named <i>pathname</i> was found, or a path name was not specified.
	Consult the reason code to determine the exact reason the error occurred. The following reason code can accompany this return code: JRFileNotThere.
ENOTDIR	A component of the path name is not a directory.

For a complete list of return codes for OpenExtensions callable services, see <u>Appendix A</u>, "Return Codes," <u>on page 487</u>. For a complete list of reason codes for OpenExtensions callable services, with explanations and required actions, see <u>Appendix B</u>, "Reason Codes," on page 495.

Related Services

- "chmod (BPX1CHM) Change the Mode of a File or Directory by Path Name" on page 28
- "exec (BPX1EXC) Run a Program" on page 72
- "fpathconf (BPX1FPC) Determine Configurable Path Name Variables Using a Descriptor" on page 99
- "fstat (BPX1FST) -- Get Status Information about a File by Descriptor" on page 102
- "link (BPX1LNK) Create a Link to a File" on page 149
- "mkdir (BPX1MKD) Make a Directory" on page 160
- "open (BPX1OPN) Open a File" on page 181
- "pipe (BPX1PIP) Create an Unnamed Pipe" on page 199
- "read (BPX1RED) Read from a File or Socket" on page 228
- "symlink (BPX1SYM) Create a Symbolic Link to a Path Name" on page 345
- "unlink (BPX1UNL) Remove a Directory Entry" on page 379
- "utime (BPX1UTI) -- Set File Access and Modification Times" on page 382
- "write (BPX1WRT) Write to a File or Socket" on page 401.

mkdir (BPX1MKD) - Make a Directory

BPX1MKD

pathname_length pathname mode return_value return_code reason code

Purpose

Use the mkdir (BPX1MKD) service to create a new, empty directory.

Parameters

pathname_length

(input,CHAR,4) is a variable for specifying the length of the *pathname* parameter.

pathname

(input,CHAR,*pathname_length*) is a variable for specifying the full path name of the directory to be created. See "Understanding Byte File System (BFS) Path Name Syntax" on page 6.

mode

(input,INT,4) is a variable for specifying the mode of the directory, which includes the file type and the permissions you grant to yourself, to your group, and to any user.

The file type is identified using the BPXYFTYP macro. Permissions are specified with the BPXYMODE macro. See <u>"BPXYFTYP – Map File Type Definitions" on page 423</u> and <u>"BPXYMODE – Map Mode</u> Constants" on page 437.

return_value

(output,INT,4) is a variable where the service returns 0 if the request is successful, or -1 if it is not successful.

return_code

(output,INT,4) is a variable where the service stores the return code. A return code is returned only if *return_value* is -1.

reason_code

(output,INT,4) is a variable where the service stores the reason code. A reason code is returned only if *return_value* is -1.

Usage Notes

- 1. The file permission bits specified through the *mode* parameter are modified by the file creation mask of the calling process. (See <u>"umask (BPX1UMK)</u> Set or Return the File Mode Creation Mask" on page 374). They are then used to set the file permission bits of the new directory.
- 2. The new directory's owner ID is set to the effective user ID (UID) of the calling process.
- 3. The mkdir (BPX1MKD) service sets the access, change, and modification times for the new directory. It also sets the change and modification times for the directory that contains the new directory.

Example

The following code creates a new and empty directory path name of **/usr/newprots/** with user readexecute, group write, other read-execute permissions. This example follows the rules of reentrancy. For

+

+

+ +

+

linkage information, see Appendix D, "Reentrant and Nonreentrant Linkage Examples," on page 551. For the data structure, see "BPXYFTYP – Map File Type Definitions" on page 423 and "BPXYMODE – Map Mode Constants" on page 437.

```
BUFFERA(14),=CL14'/usr/newprots/'
MVC
       BUFLENA,=F'14'
S_MODE,S_MODE
S_MODE2,S_IRUSR
MVC
ХС
MVI
                                  Read search write read search
       S_MODE3,S_IXUSR+S_IWGRP+S_IROTH+S_IXOTH
MVI
SPACE
CALL BPX1MKD,
                                  Make a directory
Input: Pathname length
       (BUFLENA,
       BUFFERA,
                                Input: Pathname
                                Input: BPXYMODE and BPXYFTYP
Return value: 0 or -1
       S_MODE,
RETVAL,
       RETCODE,
                                 Return code
       RSNCODE),
                                  Reason code
       VL,MF=(E,PLIST)
```

Return Codes and Reason Codes

This service can return the following return codes:

Return Code	Explanation
EACCES	The process did not have search permission on some component of <i>pathname</i> , or did not have write permission on the parent directory of the directory to be created.
EEXIST	There is already a file or directory with the specified path name.
	Consult the reason code to determine the exact reason the error occurred. The following reason code can accompany this return code: JRMkDirExist.
ELOOP	A loop exists in symbolic links encountered during resolution of the <i>pathname</i> argument. This error is issued if more than 8 symbolic links are detected in the resolution of the path name.
EMLINK	The link count of the parent directory has already reached the maximum defined for the system. Refer to the LINK_MAX in <u>"pathconf (BPX1PCF)</u> Determine Configurable Path Name Variables Using Path Name" on page 194, or to <u>"fpathconf (BPX1FPC)</u> — Determine Configurable Path Name Variables Using a Descriptor" on page 99.
ENAMETOOLONG	The <i>pathname</i> parameter contains more than 1023 characters, or a component of the path name is longer than 255 characters.
ENOENT	Some component of <i>pathname</i> does not exist, or the <i>pathname</i> parameter is blank.
ENOSPC	The file system does not have enough space to contain a new directory, or the parent directory cannot be extended.
ENOTDIR	A component of the path name is not a directory.
EROFS	The parent directory of the directory to be created is on a read-only file system.
	Consult the reason code to determine the exact reason the error occurred. The following reason code can accompany this return code: JRMkDirROnly.

For a complete list of return codes for OpenExtensions callable services, see <u>Appendix A</u>, "Return Codes," <u>on page 487</u>. For a complete list of reason codes for OpenExtensions callable services, with explanations and required actions, see <u>Appendix B</u>, "Reason Codes," on page 495.

Related Services

- "chmod (BPX1CHM) Change the Mode of a File or Directory by Path Name" on page 28
- <u>"stat (BPX1STA) -- Get Status Information about a File by Path Name" on page 340</u>
- "umask (BPX1UMK) Set or Return the File Mode Creation Mask" on page 374.

mknod (BPX1MKN) - Make a FIFO or Character Special File

BPX1MKN

pathname_length pathname mode device_identifier return_value return_code reason_code

Purpose

Use the mknod (BPX1MKN) service to create a new character special file or FIFO special file (named pipe).

Parameters

pathname_length

(input,INT,4) is a variable for specifying the length of the *pathname* parameter.

pathname

(input,CHAR,*pathname_length*) is a variable for specifying the pathname of the special file to be created. See "Understanding Byte File System (BFS) Path Name Syntax" on page 6.

mode

(input,INT,4) is a variable for specifying the mode of the file, which includes the file type and the permissions you grant to yourself, to your group, and to any user. Specify the file type with the BPXYFTYP mapping macro and specify permissions with the BPXYMODE mapping macro. See <u>"BPXYFTYP – Map File Type Definitions" on page 423</u> and <u>"BPXYMODE – Map Mode Constants" on page 437</u>.

device_identifier

(input,INT,4) is a variable for specifying a device identifier, or 0. Specify *device_identifier* if you are creating a character special file. If a FIFO file is being created (mode file type specified as 4), then *device_identifier* is ignored.

The high-order 16 bits of *device_identifier* is the device major number. The device major number corresponds to a device driver supporting a class of devices—for example, interactive terminals. The low-order 16 bits of *device_identifier* is the device minor number. The device minor number corresponds to a specific device within the class of devices referred to by the device major number.

The device major numbers currently defined for use by OpenExtensions services are:

3. /dev/tty

4. /dev/null

For device major numbers 3 and 4, the device minor number is ignored.

return_value

(output,INT,4) is a variable where the service returns 0 if the request is successful, or -1 if it is not successful.

return_code

(output,INT,4) is a variable where the service stores the return code. A return code is returned only if *return_value* is -1.

reason_code

(output,INT,4) is a variable where the service stores the reason code. A reason code is returned only if *return_value* is -1.

Usage Notes

- 1. The file permission bits of *mode* are modified by the process's file creation mask and then used to set the file permission bits of the file being created. (See <u>"umask (BPX1UMK) Set or Return the File</u> Mode Creation Mask" on page 374.)
- 2. The file's owner ID is set to the process's effective user ID (UID). The group ID is set to the group ID (GID) of the directory containing the file.
- 3. The mknod (BPX1MKN) service sets the access, change, and modification times for the new file. It also sets the change and modification times for the directory that contains the new file.

Characteristics and Restrictions

When the mknod (BPX1MKN) service is invoked to create a character special file, it is a privileged operation and requires superuser authority.

Example

The following code creates a FIFO (pipe) named **/u/fifos/fifio1** and user read-write, group read, other read permissions. This example follows the rules of reentrancy. For linkage information, see <u>Appendix D</u>, <u>"Reentrant and Nonreentrant Linkage Examples," on page 551</u>. For the data structure, see <u>"BPXYFTYP –</u> Map File Type Definitions" on page 423 and "BPXYMODE – Map Mode Constants" on page 437.

```
BUFFERA(14),=CL14'/u/fifos/fifo1'
MVC
MVC
      BUFLENA, =F'14'
      S_MODE,S_MODE
ХС
MVI
      S_TYPE, FT_FIFO
                            First in - first out
MVI
      S_MODE2,S_IRUSR
                             Read write read read
      S_MODE3, S_IWUSR+S_IRGRP+S_IROTH
MVI
SPACE
     BPX1MKN,
                             Create FIFO or character special f+
CALL
      (BUFLENA,
                             Input: Pathname length
      BUFFERA,
                             Input: Pathname
                                                                 +
      S_MODE,
                            Input: BPXYMODE and BPXYFTYP
                                                                +
      =\overline{A}(0),
                            Input: Device id not used here
                                                                +
                             Return value: 0 or -1
      RETVAL
      RETCODE,
                            Return code
                                                                 +
      RSNCODE)
                             Reason code
      VL,MF=(É,PLIST)
```

Return Codes and Reason Codes

This service can return the following return codes:

Return Code	Explanation
EACCES	The process does not have permission to search some component of <i>pathname</i> , or does not have write permission for the directory of the file to be created.
EEXIST	A file or directory named pathname already exists.
	Consult the reason code to determine the exact reason the error occurred. The following reason code can accompany this return code: JRSpFileExists.
EINVAL	The file type specified in the <i>mode</i> parameter is not 2 or 4.
	Consult the reason code to determine the exact reason the error occurred. The following reason code can accompany this return code: JRMknodInvalidType.

Return Code	Explanation
ELOOP	A loop exists in symbolic links encountered during resolution of the <i>pathname</i> argument. This error is issued if more than 8 symbolic links are detected in the resolution of the pathname.
ENAMETOOLONG	The <i>pathname</i> parameter is longer than 1023 characters, or a component of the pathname is longer than 255 characters.
ENOENT	A component of <i>pathname</i> was not found, or no pathname was specified.
	Consult the reason code to determine the exact reason the error occurred. The following reason code can accompany this return code: JREndingSlashMknod.
ENOTDIR	A component of <i>pathname</i> is not a directory.
EROFS	The directory of the file is on a read-only file system.
	Consult the reason code to determine the exact reason the error occurred. The following reason code can accompany this return code: JRReadOnlyFilesetMknodReq.

For a complete list of return codes for OpenExtensions callable services, see <u>Appendix A</u>, "Return Codes," <u>on page 487</u>. For a complete list of reason codes for OpenExtensions callable services, with explanations and required actions, see Appendix B, "Reason Codes," on page 495.

Related Services

- "chmod (BPX1CHM) Change the Mode of a File or Directory by Path Name" on page 28
- "exec (BPX1EXC) Run a Program" on page 72
- "pipe (BPX1PIP) Create an Unnamed Pipe" on page 199
- "stat (BPX1STA) -- Get Status Information about a File by Path Name" on page 340
- "umask (BPX1UMK) Set or Return the File Mode Creation Mask" on page 374.

mount (BPX1MNT) – Make a File System Available

BPX1MNT

mountpoint_length mountpoint_name file_system_name_length file_system_name file_system_type mount_mode parm_length parm return_value return_code reason_code

Purpose

Use the mount (BPX1MNT) service to mount a local or remote file system, making the files in it available for use.

Parameters

mountpoint_length

(input,INT,4) is a variable for specifying the length of the *mountpoint_name* parameter.

mountpoint_name

(input,CHAR,mountpoint_length) is a variable for specifying the name of the mount point.

file_system_name_length

(input,INT,4) is a variable for specifying the length of the *file_system_name* parameter.

file_system_name

(input,CHAR,file_system_name_length) is a variable for specifying the name of the file system that is to be mounted. The file system name can be a Byte File System (BFS) path name or a Network File System (NFS) path name. See usage note "3" on page 167.

file_system_type

(input,CHAR,8) is a variable for specifying the file system type. For a byte file system, use VMBFS. For a network file system, use BPXFSNFS.

mount_mode

(input,INT,4) is a variable for specifying binary flags that show the mount mode (read or read/write).

This parameter is mapped by the BPXYMTM macro. See <u>"BPXYMTM – Map the Modes for the mount</u> and umount Services" on page 445.

parm_length

(input,INT,4) is a variable for specifying the length of the *parm* parameter.

parm

(input,CHAR,*parm_length*) is a variable for specifying file-system-specific parameters. These have a maximum length of 1024 bytes. See usage note "3" on page 167.

return_value

(output,INT,4) is a variable where the service returns 0 if the request is successful, or -1 if it is not successful.

return_code

(output,INT,4) is a variable where the service stores the return code. A return code is returned only if *return_value* is -1.

reason_code

(output,INT,4) is a variable where the service stores the reason code. A reason code is returned only if *return_value* is -1.

Usage Notes

- 1. The mount service effectively creates a virtual file system. After a file system is mounted, references to the file system name that is mounted refer to the root directory on the mounted file system.
- 2. A file system can be mounted at only one point.
- 3. The *file_system_name* can represent a BFS path name or an NFS path name:
 - To mount a BFS file system:
 - The *file_system_name* value must be a fully-qualified BFS path name. See <u>"Understanding Byte</u> File System (BFS) Path Name Syntax" on page 6.
 - The parm operand is not used.
 - To mount an NFS file system:
 - The *file_system_name* value must be a fully-qualified NFS path name. See <u>"Understanding</u> Network File System (NFS) Path Name Syntax" on page 9.
 - The *parm* operand is used to specify local NFS mount options. These options are mapped by the BPXYMNT macro. See <u>"BPXYMNT — Map the File System Parameters for the mount Service" on</u> page 435.

4. An NFS file system cannot be mounted as the root directory.

Example

The following code requests that file system /../VMBFS:BFS:USERS/ be mounted and readied for use. This example follows the rules of reentrancy. For linkage information, see <u>Appendix D</u>, "Reentrant and <u>Nonreentrant Linkage Examples</u>," on page 551. For the data structure, see <u>"BPXYMTM – Map the Modes</u> for the mount and umount Services" on page 445.

```
XC
               MTM(MTM#LENGTH),MTM
         MVI
               MTM1,MTMRDWR
                                       Mount mode - read-write
               BUFLENA, =F'2'
         MVC
                                       Max 1023
               BUFFERA(02),=CL02'/u'
         MVC
               R6, LFSTOMNT
         LA
               R6, FSLEN
         ST
         MVC
               FSNAME(LFSTOMNT), FSTOMNT
               FSTYPE(8),=CL08'VMBFS
         MVC
         SPACE
               BPX1MNT,
         CALL
                                       Ready a file system for use
                                                                           +
                (BUFLENA,
                                      Input: Mount point length
                                                                           +
               BUFFERA,
                                      Input: Mount point name
                                                                           +
               FSLEN,
                                      Input: File system name length
                                                                           +
                                      Input: File system name
               FSNAME,
                                                                           +
                                      Input: File system type (8 char)
               FSTYPE,
               MTM,
                                     Input: Mount mode
                                                                  BPXYMTM
               =A(0),
                                      Input: Parm length, future
Input: Parm, future
               =A(0),
               RETVAL,
                                      Return value: 0 or -1
                                                                           +
               RETCODE
                                       Return code
                                                                           +
               RSNCODE),
                                      Reason code
               VL,MF=(É,PLIST)
FSTOMNT DC
               C'/../VMBFS:BFS:USERS/'
LFSTOMNT EQU
               L'FSTOMNT
```

Return Codes and Reason Codes

This service can return the following return codes:

Return Code	Explanation
EBUSY	The file system to mount is quiesced, or no more locks are available.
	Consult the reason code to determine the exact reason the error occurred. The following reason codes can accompany this return code: JROutOfLocks, JRQuiesced.
ECMSERR	An internal error occurred.
ECMSSTORAGE	You have reached the maximum number of mounts (10) for your virtual machine.
EINVAL	Parameter error. Verify the <i>mount_mode</i> and <i>file_system_type</i> parameter values. Other reasons for this error include: the mount point is a root of a file system; the file system is already mounted; the <i>parm_length</i> is too long; <i>parm</i> contains invalid values; <i>parm</i> specified that NETRC DATA should be used, but the file was not found or did not contain username or password information for the remote host. The specified translation table (fn TCPXLBIN) was not found, or the default translation table, POSIX TCXLBIN, was not found. Consult the reason code to determine the exact reason the error occurred.
EIO	
-	An I/O error occurred.
ELOOP	A loop exists in symbolic links encountered during resolution of the <i>file_system_name</i> argument. This error is issued if more than 8 symbolic links are detected in the resolution of the file system name.
ENOENT	The mount point does not exist.
	Consult the reason code to determine the exact reason the error occurred. The following reason code can accompany this return code: JRMountPt.
ENOTDIR	The mount point is not a directory.
	Consult the reason code to determine the exact reason the error occurred. The following reason code can accompany this return code: JRMountPt.

For a complete list of return codes for OpenExtensions callable services, see <u>Appendix A</u>, "<u>Return Codes</u>," <u>on page 487</u>. For a complete list of reason codes for OpenExtensions callable services, with explanations and required actions, see <u>Appendix B</u>, "<u>Reason Codes</u>," on page 495.

Related Service

Another callable service related to this service is:

• "umount (BPX1UMT) – Remove a Virtual File System" on page 375.

msgctl (BPX1QCT) – Perform Message Queue Control Operations

BPX1QCT

message_queue_ID command buffer_address return_value return_code reason_code

Purpose

Use the msgctl (BPX1QCT) service to do various message queue control operations, including getting status, changing variables, and removing a message queue from the system.

Parameters

message_queue_ID

(input,INT,4) is a variable for specifying the message queue identifier. This value is returned by the msgget (BPX1QGT) service.

command

(input,INT,4) is a variable for specifying a command that identifies the operation to be performed. The command constants are defined in the BPXYIPCP macro. See <u>"BPXYIPCP – Map Interprocess</u> Communications Permissions" on page 431. The possible commands are:

Command

Operation

IPC_STAT

Obtains status information about *message_queue_ID*, if the current process has read permission. This information is stored in the area pointed to by the *buffer_address* parameter and mapped by the MSQID_DS data structure in the BPXYMSG macro.

IPC_SET

Sets the values of IPC_UID, IPC_GID, IPC_MODE, and MSG_QBYTES for *message_queue_ID*. The values to be set are taken from the MSQID_DS data structure pointed to by the *buffer_address* parameter. You can specify any values for IPC_UID and IPC_GID. For IPC_MODE, you can specify only the mode bits defined for the *message_flags* parameter of the msgget (BPX1QGT) service.

Note: The IPC_ values set with this command are defined in the BPXYIPCP macro and mapped into the MSG_PERM field of the MSQID_DS structure in the BPXYMSG macro. In addition, the IPC_MODE field in BPXYIPCP is mapped by the BPXYMODE macro.

IPC_RMID

Removes *message_queue_ID* from the system. This operation removes the identifier and destroys the message queue and the MSQID_DS data structure associated with it.

The IPC_SET and IPC_RMID operations can be performed only by a process that has either appropriate privileges or an effective user ID equal to the value of IPC_CUID or IPC_UID in the MSQID_DS data structure associated with *message_queue_ID*.

For the MSQID_DS data structure, see <u>"BPXYMSG – Map Interprocess Communications Message</u> Queues" on page 439.

buffer_address

(input,INT,4) is a variable for specifying the address of the buffer to be used for message queue information. The buffer is mapped by the MSQID_DS data structure in the BPXYMSG macro.

return_value

(output,INT,4) is a variable where the service returns 0 if the request is successful, or -1 if it is not successful.

return_code

(output,INT,4) is a variable where the service stores the return code. A return code is returned only if *return_value* is -1.

reason_code

(output,INT,4) is a variable where the service stores the reason code. A reason code is returned only if *return_value* is -1.

Usage Notes

- 1. Changing the access permissions affects only message queue service invocations that occur after msgctl (BPX1QCT) has returned. Both msgsnd (BPX1QSN) and msgrcv (BPX1QRC), which are waiting while the permission bits are changed by msgctl (BPX1QCT), are not affected.
- 2. The IPC_SET operation can change permissions, which may affect the ability of a thread to use the message queue callable services.
- 3. Quiescing a message queue will stop additional messages from being added, while allowing existing messages to be received. A message queue can be quiesced by using the IPC_SET command to clear write permission bits.
- 4. A message queue can also be quiesced by using the IPC_SET command to reduce MSG_QBYTES to zero. (Note that it would take a superuser to raise the limit again.) Requesters would receive an EAGAIN return code or would wait.
- 5. When an IPC_RMID command is processed, all waiting threads regain control with a return value of -1, a return code of EIDRM, and a reason code of JRIpcRemoved.
- 6. If you do not wish to change all the fields in the MSQID_DS data structure, first call the msgctl (BPX1QCT) service with the IPC_STAT command to initialize the buffer, then call the service again with the IPC_SET command to make your changes.
- 7. For an IPC_RMID operation, the removal of the message queue ID will be complete by the time control is returned to the caller.

Characteristics and Restrictions

The invoker is restricted by the ownership, read, and read-write permissions defined by the msgget (BPX1QGT) and msgctl (BPX1QCT) services.

Example

The following code removes a message queue from the system. For the data structure, see <u>"BPXYMSG –</u> Map Interprocess Communications Message Queues" on page 439.

CALL	<pre>BPX1QCT, (MSG_ID, =A(IPC_RMID), =A(0), RETVAL, RETCODE, RSNCODE), VL,MF=(E,PLIST)</pre>	Message queue control (msgctl) Input: MessageQueueID Input: Action to take BPXYIPO Input: ->MSGID_DS or 0 BPXYMSO Return value: 0, -1 Return code Reason code	
	V = (E, E = (E, E = 3T)		

Return Codes and Reason Codes

This service can return the following return codes:

Return Code	Explanation
EACCES	The IPC_STAT command was specified, but the calling process does not have read permission.
	The following reason code can accompany this return code: JRIpcDenied.
EINVAL	One of the following conditions is true:
	 <i>message_queue_ID</i> is not a valid message queue identifier. <i>command</i> is not a valid command.
	 The mode bits set by the IPC_SET command were not valid.
	The following reason codes can accompany this return code: JRIpcBadFlags, JRMsqQBytes, JRIpcBadID.
EPERM	One of the following conditions is true:
	• The IPC_SET or IPC_RMID command was specified, but the caller has neither appropriate privileges nor an effective user ID equal to the value of IPC_CUID or IPC_UID in the MSQID_DS data structure associated with message_queue_ID.
	 The IPC_SET command was specified, and an attempt was made to increase the MSG_QBYTES value, but the caller does not have appropriate privileges.
	The following reason codes can accompany this return code: JRIpcDenied, JRMsqQBytes.
EFAULT	The <i>buffer_address</i> parameter specified an address that caused the service to program check.
	The following reason code can accompany this return code: JRBadAddress.

For a complete list of return codes for OpenExtensions callable services, see <u>Appendix A</u>, "Return Codes," <u>on page 487</u>. For a complete list of reason codes for OpenExtensions callable services, with explanations and required actions, see Appendix B, "Reason Codes," on page 495.

Related Services

- <u>"msgget (BPX1QGT) Create or Find a Message Queue" on page 172</u>
- <u>"msgrcv (BPX1QRC)</u> Receive a Message from a Message Queue" on page 175
- <u>"msgsnd (BPX1QSN) Send a Message to a Message Queue" on page 178</u>

msgget (BPX1QGT) — Create or Find a Message Queue

BPX1QGT

key message_flags return_value return_code reason_code

Purpose

Use the msgget (BPX1QGT) service to create a new message queue or find an existing message queue (if the user is allowed to access it). The service returns a system-assigned message queue identifier.

Parameters

key

(input,INT,4) is a variable for specifying a user-defined value that identifies a message queue. The *key* serves as a lookup value to determine if an associated message queue identifier already exists. If an associated message queue identifier does not already exist, the *key* value becomes associated with the message queue identifier created by this request.

The reserved key value IPC_PRIVATE may also be specified. IPC_PRIVATE is sometimes used when a process does not want to share a message queue or when it wants to privately control access to the message queue by other processes. The IPC_PRIVATE constant is defined in the BPXYIPCP macro. See "BPXYIPCP — Map Interprocess Communications Permissions" on page 431.

message_flags

(input,INT,4) is a variable for specifying the type of action to be performed and the permissions to be assigned. Valid values for this parameter include any combination of the following flags (additional bits will cause an EINVAL return code):

• These flags are defined in the BPXYIPCP macro and the values are mapped onto the S_TYPE field in the BPXYMODE macro:

IPC_CREAT

Creates a message queue if the specified *key* is not associated with a message queue identifier. IPC_CREAT is ignored when the IPC_PRIVATE reserved key is specified.

IPC_EXCL

Causes the service to fail if the specified *key* has an associated message queue identifier. IPC_EXCL is ignored when the IPC_PRIVATE reserved key is specified or the IPC_CREAT flag is not set.

• These flags are defined in the BPXYMODE macro and are a subset of the access permissions that apply to files:

S_IRUSR

Permits the process that owns the message queue to read it.

S_IWUSR

Permits the process that owns the message queue to alter it.

S_IRGRP

Permits the group associated with the message queue to read it.

S_IWGRP

Permits the group associated with the message queue to alter it.

S_IROTH

Permits others to read the message queue.

S_IWOTH

Permits others to alter the message queue.

See <u>"BPXYIPCP – Map Interprocess Communications Permissions" on page 431</u> and <u>"BPXYMODE –</u> Map Mode Constants" on page 437.

return_value

(output,INT,4) is a variable where the service returns the message queue identifier associated with *key* if the request is successful, or -1 if it is not successful.

return_code

(output,INT,4) is a variable where the service stores the return code. A return code is returned only if *return_value* is -1.

reason_code

(output,INT,4) is a variable where the service stores the reason code. A reason code is returned only if *return_value* is -1.

Usage Notes

- 1. As long as a thread knows the message queue identifier and access is permitted, the thread can issue msgctl (BPX1QCT), msgsnd (BPX1QSN), or msgrcv (BPX1QRC) calls for that message queue, and msgget is not needed.
- 2. This service creates a data structure defined by MSQID_DS, if either of the following is true:
 - IPC_PRIVATE is specified in the key parameter.
 - The IPC_CREAT flag is set, and the specified *key* value does not already have a message queue identifier associated with it.

The MSQID_DS data structure is defined in the BPXYMSG macro, and some values are mapped into it from the BPXYIPCP macro. See <u>"BPXYMSG – Map Interprocess Communications Message Queues" on</u> page 439 and "BPXYIPCP – Map Interprocess Communications Permissions" on page 431.

- 3. Upon creation, the MSQID_DS data structure is initialized as follows:
 - IPC_CUID and IPC_UID are set to the effective user ID of the calling task.
 - IPC_CGID and IPC_GID are set to the effective group ID of the calling task.
 - The low-order 9-bits of IPC_MODE are equal to the low-order 9-bits of the message_flags parameter.
 - MSG_QBYTES is set to the system limit defined by parmlib.
- 4. The message queue is removed from the system by calling the msgctl (BPX1QCT) service with the IPC_RMID command.
- 5. Users of message queues are responsible for removing them when they are no longer needed. Failure to do so will tie up system resources.

Characteristics and Restrictions

- 1. There is a maximum number of message queues allowed in the system.
- 2. The invoker is restricted by the ownership, read, and read-write permissions for the specified message queue as defined by the msgget (BPX1QGT) and msgctl (BPX1QCT) services.

Example

The following code creates a private message queue. For the data structure, see <u>"BPXYMSG – Map</u> Interprocess Communications Message Queues" on page 439.

MVI S_TYPE, IPC_CREAT+IPC_EXCL Error if exists

MVI S_MODE1,0 Not used MVI S_MODE2,S_IRUSR All read and write permissions

MVI S_MODE3,S_IWUSR+S_IRGRP+S_IWGRP+S_IROTH+S_IWOTH

SPACE	1		
CALL	BPX1QGT,	Create a message queue +	
	(=A(IPC_PRIVATE),	Input: Key +	
	S_MODE,	Input: Creation flags BPXYMODE/IPC+	
	RETVAL,	Return value: -1 or semaphore ID +	
	RETCODE,	Return code +	
	RSNCODE),	Reason code +	·
	VL,MF=(E,PLIST)		
SPACE	,		
	R15,B'1111',RETVAL	Test return value	
	PSEUDO	Branch on msgget failure	
ST	R15,MSG_ID	Store MSG_ID associated with key	

Return Codes and Reason Codes

This service can return the following return codes:

Return Code	Explanation
EACCES	A message queue identifier exists for the specified <i>key</i> , but access permission, as specified by the low-order 9-bits of the <i>message_flags</i> parameter (the S_ flags), is not granted.
	The following reason code can accompany this return code: JRIpcDenied.
EEXIST	A message queue identifier exists for the specified <i>key</i> , and the IPC_CREAT and IPC_EXCL flags are both set.
	The following reason code can accompany this return code: JRIpcExists.
EINVAL	The <i>message_flags</i> parameter included bits not supported by this service.
	The following reason code can accompany this return code: JRIpcBadFlags.
ENOENT	A message queue identifier does not exist for the specified <i>key</i> , and the IPC_CREAT flag was not set.
	The following reason code can accompany this return code: JRIpcNoExist.
ENOSPC	A message queue is to be created, but the system-imposed limit on the maximum number of message queue identifiers allocated system-wide would be exceeded.
	The following reason code can accompany this return code: JRIpcMaxIDs.

For a complete list of return codes for OpenExtensions callable services, see <u>Appendix A</u>, "Return Codes," <u>on page 487</u>. For a complete list of reason codes for OpenExtensions callable services, with explanations and required actions, see <u>Appendix B</u>, "Reason Codes," on page 495.

Related Services

- <u>"msgctl (BPX1QCT) Perform Message Queue Control Operations" on page 169</u>
- "msgrcv (BPX1QRC) Receive a Message from a Message Queue" on page 175
- "msgsnd (BPX1QSN) Send a Message to a Message Queue" on page 178
- "w_getipc (BPX1GET) Query Interprocess Communications" on page 391

msgrcv (BPX1QRC) - Receive a Message from a Message Queue

BPX1QRC

message_queue_ID message_address message_ALET message_size message_type message_flag return_value return_code reason code

Purpose

Use the msgrcv (BPX1QRC) service to receive a message from a message queue.

Parameters

message_queue_ID

(input,INT,4) is a variable for specifying the message queue identifier.

message_address

(input,INT,4) is a variable for specifying the address of a buffer mapped by the MSGBUF or MSGXBUF data structure in the BPXYMSG macro. See <u>"BPXYMSG – Map Interprocess Communications Message</u> Queues" on page 439.

message_ALET

(input,INT,4) is a variable for specifying the access list entry token (ALET) for *message_address* that identifies the address space or data space where the buffer resides:

- 0 indicates the buffer resides in the user's primary address space.
- All other values are ignored.

message_size

(input,INT,4) is a variable for specifying the length of the message text to be placed into the buffer pointed to by the *message_address* parameter.

If the MSG_INFO flag is set, the buffer should be 20 bytes longer than *message_size*. Otherwise, the buffer should be 4 bytes longer than *message_size*. It is the responsibility of the caller to ensure that the buffer is large enough to hold the message to be received.

The message may be truncated by setting the MSG_NOERROR flag. Specifying a *message_size* of 0 with the MSG_NOERROR flag is useful for receiving the message type without the message text.

message_type

(input,INT,4) is a variable for specifying the type of message to be received:

- If message_type is zero, the first message on the queue is received.
- If *message_type* is greater than zero, the first message of that message type is received.
- If *message_type* is less than zero, the first message of the lowest type that is less than or equal to the absolute value of *message_type* is received.

message_flag

(input,INT,4) is a variable for specifying receive options:

MSG_NOERROR

The received message is to be truncated to *message_size* (mapped in the BPXYMSG macro). The truncated part of the message is lost and no indication of the truncation is given to the caller.

MSG_INFO

The received message is to be of the MSGXBUF format mapped in the BPXYMSG macro, not the MSGBUF format.

IPC_NOWAIT

Indicates the action to be taken if a message of the desired type is not on the queue, as follows:

- If IPC_NOWAIT is specified, the caller will return immediately with an error (ENOMSG).
- If IPC_NOWAIT is not specified, the calling thread will suspend execution until one of the following occurs:
 - A message of the desired type is placed on the queue.
 - The message queue is removed from the system (EIDRM).
 - The caller receives a signal (EINTR).

The MSG_NOERROR and MSG_INFO flags are defined in the BPXYMSG macro. The IPC_NOWAIT flag is defined in the BPXYIPCP macro.

return_value

(output,INT,4) is a variable where the service returns the number of bytes of message text received (MSG_MTEXT) if the request is successful, or -1 if it is not successful.

return_code

(output,INT,4) is a variable where the service stores the return code. A return code is returned only if *return_value* is -1.

reason_code

(output,INT,4) is a variable where the service stores the reason code. A reason code is returned only if *return_value* is -1.

Usage Notes

- 1. Within the type specifications, the longest waiting thread will be reactivated first (FIFO). For example, if a message send for type 3 occurs when there are two threads waiting on message type 3 and one thread waiting on message type 2, the oldest waiter for message type 3 receive will be posted first.
- 2. Read access to the specified message queue is required.

Characteristics and Restrictions

The invoker is restricted by the ownership, read, and read-write permissions defined by the msgget (BPX1QGT) and msgctl (BPX1QCT) services.

Example

The following code receives a message from the message queue identified by MSG_ID. For the data structure, see "BPXYMSG — Map Interprocess Communications Message Queues" on page 439.

MVC	R15,BUFFERA R15,BUFA MSGBUF,R15 MSG_TYPE(4),=A(0) BUFLENA(4),=A(MSO#LENA	R15 -> Utility buffer	
MVC			
		Wall IOI message	
DROP	R15		
SPACE	,		
CALL	BPX1QRC,	Receive a message (msgrcv)) +
	(MSG ID,	Input: MessageQueueID	+
	BUFA,		BPXYMSG +
	PRIMÁRYALET,	Input: ALET of message bu:	ffer +
	BUFLENA,	Input: Length MSGBUF	+
	=A(0),	Input: Message Type	BPXYMSG +
	FLAGS,	Input: Flags	BPXYIPCP+

REIVAL,
RETCODE,
RSNCODE),
VL,MF=(E,PLIST)

Return value: 0, -1 + Return code + Reason code +

Return Codes and Reason Codes

This service can return the following return codes:

Return Code	Explanation
E2BIG	The length of the message text (MSG_MTEXT) is greater than the specified <i>message_size,</i> and the MSG_NOERROR flag is not set.
	The following reason code can accompany this return code: JRMsq2Big.
EACCES	Operation permission is denied to the calling task.
	The following reason code can accompany this return code: JRIpcDenied.
EIDRM	<i>message_queue_ID</i> was removed from the system while the invoker was waiting.
	The following reason code can accompany this return code: JRIpcRemoved.
EINTR	The function was interrupted by a signal.
	The following reason code can accompany this return code: JRIpcSignaled.
EINVAL	<i>message_queue_ID</i> is not a valid message queue identifier, or <i>message_size</i> is less than 0.
	The following reason codes can accompany this return code: JRIpcBadID, JRMsqBadSize.
EFAULT	The <i>message_address</i> parameter specified an address that caused the service to program check.
	The following reason code can accompany this return code: JRBadAddress.
ENOMSG	The queue does not contain a message of the desired type, and the IPC_NOWAIT flag is set.
	The following reason codes can accompany this return code: JRMsqNoMsg.

For a complete list of return codes for OpenExtensions callable services, see <u>Appendix A</u>, "Return Codes," <u>on page 487</u>. For a complete list of reason codes for OpenExtensions callable services, with explanations and required actions, see <u>Appendix B</u>, "Reason Codes," on page 495.

Related Services

- "msgctl (BPX1QCT) Perform Message Queue Control Operations" on page 169
- "msgget (BPX1QGT) Create or Find a Message Queue" on page 172
- "msgsnd (BPX1QSN) Send a Message to a Message Queue" on page 178

msgsnd (BPX1QSN) - Send a Message to a Message Queue

BPX1QSN

message_queue_ID message_address message_ALET message_size message_flag return_value return_code reason_code

Purpose

Use the msgsnd (BPX1QSN) service to send a message to a message queue.

Parameters

message_queue_ID

(input,INT,4) is a variable for specifying the message queue identifier.

message_address

(input,INT,4) is a variable for specifying the address of a buffer that contains the message to be sent. The buffer is mapped by the MSGBUF data structure in the BPXYMSG macro. See <u>"BPXYMSG – Map</u> <u>Interprocess Communications Message Queues</u>" on page 439. The message type (MSG_TYPE field) is the first word of the message and must be greater than zero.

message_ALET

(input,INT,4) is a variable for specifying the access list entry token (ALET) for *message_address* that identifies the address space or data space where the buffer resides:

- O indicates the buffer resides in the user's primary address space.
- All other values are ignored.

message_size

(input,INT,4) is a variable for specifying the length of the message text contained in the buffer pointed to by the *message_address* parameter. This length does not include the 4-byte MSG_TYPE field that precedes the message text field (MSG_MTEXT). For example, a message with a MSG_TYPE and no MSG_MTEXT would have a *message_size* of 0.

message_flag

(input,INT,4) is a variable that specifies the action to be taken if one or more of the following conditions are true:

- Placing the message on the message queue would cause the current number of bytes on the message queue (*msg_cbytes*) to be greater than the maximum number of bytes allowed on the message queue (*msg_qbytes*).
- The total number of messages on the message queue (*msg_qnum*) is equal to the system-imposed limit.

The actions are as follows:

- If IPC_NOWAIT is specified, the caller will return immediately with an error (EAGAIN).
- If IPC_NOWAIT is not specified, the calling thread will suspend execution until one of the following occurs:

- The message is sent.
- The message queue is removed from the system (EIDRM).
- The caller receives a signal (EINTR).

The IPC_NOWAIT flag is defined in the BPXYIPCP macro.

return_value

(output,INT,4) is a variable where the service returns a value of 0 if the request is successful, or -1 if it is not successful.

return_code

(output,INT,4) is a variable where the service stores the return code. A return code is returned only if *return_value* is -1.

reason_code

(output,INT,4) is a variable where the service stores the reason code. A reason code is returned only if *return_value* is -1.

Usage Note

Write access to the specified message queue is required.

Characteristics and Restrictions

The invoker is restricted by the ownership, read, and read-write permissions defined by the msgget (BPX1MGT) and msgctl (BPX1MCT) services.

Example

The following code adds a message to the message queue identified by MSG_ID. For the data structure, see "BPXYMSG – Map Interprocess Communications Message Queues" on page 439.

```
R15,BUFFERA
                                            R15 -> Utility buffer
LA
ST
         R15,BUFA
USING MSGBUF, R15
         MSG_TYPE(4),=A(0)
MSG_MTEXT(11),=CL11'QSN MSG TEXT'
BUFLENA(4),=A(15)
MVC
MVC
MVC
         FLAGS(4),=A(IPC_NOWAIT) Don't wait on queue full
MVC
DROP
         R15
SPACE
         ,
BPX1QSN,
(MSG_ID,
BUFA,
PRIMARYALET,
BUFLENA,
FLAGS,
Send a message (msgshu)
Input: MessageQueueID
Input: ->MSGBUF
BUFLENA,
Input: ALET of message buffer
BUFLENA,
Input: Length MSGBUF
BUFLENA,
Return value: 0, -1
CALL BPX1QSN,
                                                                                                    +
                                                                                       BPXYMSG +
                                                                                                    +
                                                                                       BPXYIPCP+
                                                                                                    +
         RETCODE,
                                            Return code
         RSNCODE),
                                            Reason code
                                                                                                    +
         VL, MF=(E, PLIST)
```

Return Codes and Reason Codes

This service can return the following return codes:

Return Code	Explanation
EACCES	Operation permission is denied to the calling task.
	The following reason code can accompany this return code: JRIpcDenied.
EAGAIN	The message cannot be sent, and <i>message_flag</i> is set to IPC_NOWAIT.
	The following reason codes can accompany this return code: JRMsqQueueFullMessages, JRMsqQueueFullBytes.

Return Code	Explanation
EIDRM	<i>message_queue_ID</i> was removed from the system while the invoker was waiting.
	The following reason code can accompany this return code: JRIpcRemoved.
EINTR	The function was interrupted by a signal, and the message was not sent.
	The following reason code can accompany this return code: JRIpcSignaled.
EINVAL	One of the following conditions is true:
	 message_queue_ID is not a valid message queue identifier.
	 The MSG_TYPE field of the message is less than 1.
	• <i>message_size</i> is less than zero or greater than the system-imposed limit.
	The following reason codes can accompany this return code: JRIpcBadID, JRMsqBadSize, JRMsqBadType.
EFAULT	The <i>message_address</i> parameter specified an address that caused the service to program check.
	The following reason code can accompany this return code: JRBadAddress.
ENOMEM	There are not enough system storage exits to send the message, and the message was not sent.
	The following reason code can accompany this return code: JRSmNoStorage.

For a complete list of return codes for OpenExtensions callable services, see <u>Appendix A</u>, "<u>Return Codes</u>," <u>on page 487</u>. For a complete list of reason codes for OpenExtensions callable services, with explanations and required actions, see <u>Appendix B</u>, "Reason Codes," on page 495.

Related Services

- <u>"msgctl (BPX1QCT) Perform Message Queue Control Operations" on page 169</u>
- "msgget (BPX1QGT) Create or Find a Message Queue" on page 172
- "msgrcv (BPX1QRC) Receive a Message from a Message Queue" on page 175

open (BPX10PN) - Open a File

BPX10PN

pathname_length		
pathname		
options		
mode		
return_value		
return_code		
reason_code		

Purpose

Use the open (BPX1OPN) service to gain access to a file and create a file descriptor for it. You identify the file by its path name.

Parameters

pathname_length

(input,INT,4) is a variable for specifying the length of the *pathname* parameter.

pathname

(input,CHAR,*pathname_length*) is a variable for specifying the path name of the file to be opened. See "Understanding Byte File System (BFS) Path Name Syntax" on page 6.

options

(input,INT,4) is a variable for specifying the binary flags that describe how the file is to be opened. For descriptions of the options, see "Usage Notes" on page 181.

This parameter is mapped by the BPXYOPNF macro. See <u>"BPXYOPNF – Map Flag Values for the open</u> and fcntl Services" on page 447.

mode

(input,INT,4) is a variable for specifying the permissions the caller grants to itself, to its groups, and to any user. This parameter is mapped by the BPXYMODE macro. See <u>"BPXYMODE – Map Mode</u> Constants" on page 437.

If create or exclusive create is not specified on the options parameter, the mode parameter is ignored.

return_value

(output,INT,4) is a variable where the service stores the file descriptor if the file was opened successfully, or -1 if it is not successful.

return_code

(output,INT,4) is a variable where the service stores the return code. A return code is returned only if *return_value* is -1.

reason_code

(output,INT,4) is a variable where the service stores the reason code. A reason code is returned only if *return_value* is -1.

Usage Notes

When a file is created with the Create or Exclusive_create options of the *Options* parameter, the file permission bits as specified in the *Mode* parameter are modified by the process's file creation mask (see "umask (BPX1UMK) — Set or Return the File Mode Creation Mask" on page 374) and then used to set the file permission bits of the file being created.

Exclusive Create Option: If the exclusive create bit is set and the create bit is not set, the exclusive create bit is ignored.

Truncate Option: Turning on the truncate bit opens the file as though it had been created earlier, but never written into. The mode and owner of the file do not change (although the change time and modification time do); but the file's contents are discarded. The file offset, which indicates where the next write is to occur, points to the first byte of the file.

Nonblock Option: A FIFO special file is a shared file from which the first data written is the first data read. The Nonblock option is a way of coordinating write and read requests between processes sharing a FIFO special file. It works this way, provided that no other conditions interfere with opening the file successfully:

- If a file is opened read-only and Nonblock is specified, the open request succeeds. Control returns to the caller immediately.
- If a file is opened write-only and Nonblock is specified, the open request completes successfully, provided that another process has the file open for reading. If another process does not have the file open for reading, the request ends with *return_value* set to -1.
- If a file is opened read-only and Nonblock is omitted, the request is blocked (control is not returned to the caller) until another process opens the file for writing.
- If a file is opened write-only and Nonblock is omitted, the request is blocked (control is not returned to the caller) until another process opens the file for reading.

Example

The following code opens file **usr/inv/nov.d** with user read-write, group read and other read. A file descriptor (FILEDESC) is returned. This example follows the rules of reentrancy. For linkage information, see <u>Appendix D</u>, "Reentrant and Nonreentrant Linkage Examples," on page 551. For the data structure see <u>"BPXYOPNF – Map Flag Values for the open and fcntl Services" on page 447</u> and <u>"BPXYMODE – Map Mode Constants" on page 437</u>.

```
BUFFERA(13),=CL13'usr/inv/nov.d'
MVC.
MVC
      BUFLENA, =F'13'
XC
      S_MODE, S_MODE
MVI
     S_MODE2,S_IRUSR User read/
S_MODE3,S_IWUSR+S_IRGRP+S_IROTH
                             User read/write, group read,
MVI
                                                  other read
      O_FLAGS(OPNF#LENGTH),O_FLAGS
XC
MVI
      O FLAGS4,0 CREAT+0 RDWR Create, open for read and write
SPACE
CALL BPX10PN.
                             Open a file
                                                                  +
      (BUFLENA,
                             Input: Pathname length
                                                                 +
                            Input: Pathname
Input: Access
      BUFFERA,
                                                        BPXYOPNF +
      O_FLAGS,
      S MODE,
                             Input: Mode
                                                        BPXYMODE +
      RETVAL,
                            Return value:-1 or file descriptor+
      RETCODE
                            Return code
      RSNCODE),
      VL,MF=(E,PLIST)
                            Reason code
      R15,B'1111',RETVAL
ICM
                             Test RETVAL
      PSEUDO
                             Branch if negative (-1 = failure)
BL
ST
      R15,FILEDESC
                             Store the file descriptor
```

VM-Related Information

The Execution access requested bit is used by the exec service (see <u>"exec (BPX1EXC) – Run a Program"</u> on page 72) to verify that the process has permission to run the specified file. When open succeeds, the specified file is treated as read-only for this case.

Return Codes and Reason Codes

This service can return the following return codes:

Return Code	Explanation
EACCES	Reasons for being denied access include these:
	 The calling process does not have permission to search one of the directories specified in the <i>pathname</i> parameter.
	 The calling process does not have permission to open the file in the way specified by options parameter.
	 The file does not exist, and the calling process does not have permission to write into files in the directory the file would have been created in.
	 The truncate option was specified, but the process does not have write permission for the file.
EAGAIN	Resources were temporarily unavailable.
EBUSY	Typical causes:
	• An attempt was made to open a terminal which is already in use by another process.
	 The process has already opened one terminal.
	Consult the reason code to determine the exact reason the error occurred.
EEXIST	The exclusive create option was specified, but the file already exists.
	Consult the reason code to determine the exact reason the error occurred. The following reason code can accompany this return code: JRFileExistsExclFlagSet.
EINTR	The open operation was interrupted by a signal.
EINVAL	The <i>options</i> parameter does not specify a valid combination of the O_RDONLY, O_WRONLY and O_TRUNC bits, or the file type specified in the <i>mode</i> parameter is not valid.
	Consult the reason code to determine the exact reason the error occurred. The following reason codes can accompany this return code: JRInvOpenFlags and JROpenFlagConflict.
EISDIR	The file specified by <i>pathname</i> is a directory and the <i>options</i> parameter specifies write or read/write access.
	Consult the reason code to determine the exact reason the error occurred. The following reason code can accompany this return code: JRDirWriteRequest.
ELOOP	A loop exists in symbolic links encountered during resolution of the <i>pathname</i> argument. This error is issued if more than 8 symbolic links are detected in the resolution of the path name.
EMFILE	The process has reached the maximum number of file descriptors it can have open.
ENAMETOOLONG	The <i>pathname</i> parameter is longer than 1023 characters, or a component of the path name is longer than 255 characters. (CMS does not support file name truncation.)
ENFILE	CMS has reached the maximum number of file descriptors it can have open.

Return Code	Explanation
ENODEV	Typical causes:
	 An attempt was made to open a character special file for a device not supported by CMS.
	 An attempt was made to open a character special file for a device which is not yet initialized.
	Consult the reason code to determine the exact reason the error occurred. The following reason code can accompany this return code: JRNoCTTY.
ENOENT	Typical causes:
	 The request did not specify that the file was to be created, but the file named by <i>pathname</i> was not found.
	 The request asked for the file to be created, but some component of pathname was not found, or the pathname parameter was blank.
	Consult the reason code to determine the exact reason the error occurred. The following reason codes can accompany this return code: JREndingSlashOCreat, JRNoFileNoCreatFlag, and JRQuiescing.
ENOSPC	The directory or file system intended to hold a new file has insufficient space.
ENOTDIR	A component of <i>pathname</i> is not a directory.
ENXIO	The open request specified write-only and nonblock for a FIFO special file, but no process has the file open for reading. For terminals, it can mean that the major number associated with the path name is not valid.
EROFS	The <i>pathname</i> parameter names a file on a read-only file system, but options that would allow the file to be altered were specified: write-only, read/write, truncate, or—for a new file—create.
	Consult the reason code to determine the exact reason the error occurred. The following reason codes can accompany this return code: JRReadOnlyFileSetWriteReq and JRReadOnlyFileSetCreatReq.

For a complete list of return codes for OpenExtensions callable services, see <u>Appendix A</u>, "Return Codes," <u>on page 487</u>. For a complete list of reason codes for OpenExtensions callable services, with explanations and required actions, see Appendix B, "Reason Codes," on page 495.

Related Services

- "close (BPX1CLO) Close a File or Socket" on page 34
- "exec (BPX1EXC) Run a Program" on page 72
- "fcntl (BPX1FCT) Control Open File Descriptors" on page 88
- "lseek (BPX1LSK) Change the File Offset" on page 154
- "read (BPX1RED) Read from a File or Socket" on page 228
- "stat (BPX1STA) -- Get Status Information about a File by Path Name" on page 340
- "write (BPX1WRT) Write to a File or Socket" on page 401
- "umask (BPX1UMK) Set or Return the File Mode Creation Mask" on page 374.

opendir (BPX10PD) - Open a Directory

BPX10PD

directory_name_length directory_name return_value return_code reason_code

Purpose

Use the opendir (BPX1OPD) service to open a directory so that it can be read with the readdir (BPX1RDD) service.

Parameters

directory_name_length

(input,INT,4) is a variable for specifying the length of the *directory_name* parameter.

directory_name

(input,CHAR,*directory_name_length*) is a variable for specifying the name of the directory to be opened. Each component (subdirectory) of the directory name can be up to 255 characters. The complete directory name can be up to 1023 characters and does not require an ending null character.

return_value

(output,INT,4) is a variable where the service stores a directory file descriptor describing the specified directory, if the request is successful, or -1 if it is not successful.

return_code

(output,INT,4) is a variable where the service stores the return code. A return code is returned only if *return_value* is -1.

reason_code

(output,INT,4) is a variable where the service stores the reason code. A reason codes is returned only if *return_value* is -1.

Usage Notes

- 1. The opendir (BPX10PD) service opens a directory so that the first readdir (BPX1RDD) service call starts reading at the first entry in the directory.
- 2. The *return_value* parameter contains a file descriptor for a directory only. It can be used only as input to services that expect a directory file descriptor. These services are closedir (BPX1CLD), rewinddir (BPX1RWD), and readdir (BPX1RDD).

Example

The following code opens directory **/etc/passwd** so that it can be read by readdir. This example follows the rules of reentrancy. For linkage information, see <u>Appendix D</u>, "Reentrant and Nonreentrant Linkage Examples," on page 551.

```
BUFLENA, =F'11'
MVC.
      BUFFERA(11),=CL11'/etc/passwd'
MVC
SPACE
      BPX10PD,
CALL
                             Open a directory
      (BUFLENA,
                             Input: Directory name length
      BUFFERA,
                             Input: Directory name
      RETVAL,
                             Return value: -1 or directory f.d.
      RETCODE.
                             Return code
```

	RSNCODE),	Reason code +
	VL,MF=(E,PLIST)	
ICM	R15,B'1111',RETVAL	Test RETVAL
BL	PSEUDO	Branch if negative (-1 = failure)
ST	R15,DIRECTDES	Store the directory descriptor

Return Codes and Reason Codes

This service can return the following return codes:

Return Code	Explanation
EACCES	The process does not have permission to search some component of the name specified as <i>directory_name</i> , or does not have permission to work with the directory itself.
ELOOP	A loop exists in symbolic links encountered during resolution of the <i>directory_name</i> argument. This error is issued if more than 8 symbolic links are detected in the resolution of the directory name.
EMFILE	Too many other files are already open for the process.
ENAMETOOLONG	The <i>directory_name</i> parameter is longer than 1023 bytes, or a component of the directory name is longer than 255 bytes.
ENFILE	Too many files are already open in CMS.
ENOENT	The specified directory was not found.
	Consult the reason code to determine the exact reason the error occurred. The following reason codes can accompany this return code: JROpenDirNotFound and JRQuiescing.
ENOTDIR	Some component of the directory name is not a directory.
	Consult the reason code to determine the exact reason the error occurred. The following reason code can accompany this return code: JRTargetNotDir.

For a complete list of return codes for OpenExtensions callable services, see <u>Appendix A</u>, "Return Codes," <u>on page 487</u>. For a complete list of reason codes for OpenExtensions callable services, with explanations and required actions, see Appendix B, "Reason Codes," on page 495.

Related Services

- "closedir (BPX1CLD) Close a Directory" on page 36
- "readdir (BPX1RDD) Read an Entry from a Directory" on page 231
- "rewinddir (BPX1RWD) Reposition a Directory Stream to the Beginning" on page 254.

openvmf (BPX1VM5) - Perform OpenExtensions Platform **Functions**

BPX1VM5	
function_code	
buffer_length	
buffer	
return_value	
return_code	
reason_code	

Purpose

E.

Use the openvmf (BPX1VM5) service to perform functions specific to the OpenExtensions platform.

Parameters

function_code

(input,INT,4) is a variable for specifying the function to be performed. This variable is mapped by the BPXYVM5 macro. See "BPXYVM5 – Map Function Code Values for the openvmf Service" on page 482. The possible function codes are:

Function Code	Meaning
VM5_RELEASE_TOKEN	Directs the Byte File System (BFS) to release any BFS file tokens that may have been manipulated by the caller.
VM5_FILEPOOL_ADMIN_RESPECT	Directs BFS to <i>respect</i> file pool administration authority when determining whether a file can be accessed.
	BFS file access is based on the user's UID and GID values, but if the user is a file pool administrator, the user is also given the additional privileges given to a file pool administrator.
VM5_FILEPOOL_ADMIN_IGNORE	Directs BFS to <i>ignore</i> file pool administration authority when determining whether a file can be accessed.
	BFS file access is based only on the user's UID and GID values.
VM5_RESOLVE_INO	Resolves an INO into a fully-qualified BFS path name.
	Note: This function is intended for IBM use only.
VM5_RESOLVE_PATH	Resolves a partially- or fully-qualified BFS path name, which may contain symbolic links or mount external links, to its fully-qualified BFS system root (FQR). The FQR takes the form, // VMBFS: filepoolid: filespaceid.

Function Code	Meaning
VM5_SET_SGID	Receives a pointer to an array of supplementary group IDs (sGIDs) and resets the sGID list.
VM5_SET_ALL_IDS	Receives a pointer to an array that contains supplementary group IDs (sGIDs), an effective GID (eGID), and an effective UID (eUID) and then resets the eGID, resets the sGID list, and resets the eUID, in that order.
VM5_GET_FILESYS_TYPE	Obtains the file system type for a given path name.

buffer_length

(input/output,INT,4) is a variable for specifying the length of the *buffer* parameter. For some functions, the service may return a value. See the Usage Notes.

buffer

(input/output,CHAR,*buffer_length*) is a variable to provide information that is dependent upon the function code specified. For some functions, the service may return a value. See the Usage Notes.

return_value

(output,INT,4) is a variable where the service returns 0 if the request completes successfully, or -1 if the request is not successful.

return_code

(output,INT,4) is a variable where the service stores the return code. A return code is returned only if *return_value* is -1.

reason_code

(output,INT,4) is a variable where the service stores the reason code. A reason code is returned only if *return_value* is -1.

Usage Notes

- 1. The buffer is not used for function codes VM5_RELEASE_TOKEN, VM5_FILEPOOL_ADMIN_RESPECT, and VM5_FILEPOOL_ADMIN_IGNORE. In these cases, the buffer length and buffer parameters are ignored.
- 2. OpenExtensions services make use of CMS Multitasking services. An application that uses OpenExtensions services cannot issue OpenExtensions calls from interrupt handlers and cannot use non-CMS Multitasking wait services. However, if these conditions cannot be met, then some problems can be avoided by calling openvmf (BPX1VM5) with function code VM5_RELEASE_TOKEN to release BFS file tokens immediately before entering any kind of non-CMS Multitasking wait state.
- 3. For function code VM5_RESOLVE_INO, the buffer length and buffer parameters are used as follows:

• Input

- buffer_length must be greater than or equal to 1200 bytes. This is PATH_MAX (1023 bytes) plus null plus the maximum system root length (FQR = 27 bytes) plus the BPXYSTAT length.
- *buffer* must contain the following values:

```
file pool ID (CHAR,8)
file space ID (CHAR,8)
INO (INT,4)
```

• Output

- *buffer_length* contains the length of the BFS path name.
- *buffer* contains the attributes of the BFS object followed by the fully-qualified BFS path name.

The caller can tell where the path name starts because the caller knows the length of the attribute section (it is mapped by BPXYSTAT). The caller can tell whether attributes are being returned (they

were not returned prior to VM/ESA[®] 2.4.0) by the very last byte of the buffer. If the last byte is X'FF', then attributes are being returned; otherwise, the last byte is 0.

In resolving the INO, this function does not traverse mount points or resolve symbolic links.

4. For function code VM5_RESOLVE_PATH, the buffer length and buffer parameters are used as follows:

- Input
 - *buffer_length* must be greater than or equal to 1024 bytes (PATH_MAX + null).
 - *buffer* must contain a null-terminated BFS path name.
- Output
 - *buffer_length* contains the length of the fully-qualified BFS system root (FQR).
 - buffer contains the FQR. The FQR may include an ending slash and is null-terminated.

5. For function code VM5_SET_SGID, the buffer length and buffer parameters are used as follows:

- Input
 - *buffer_length* must be greater than or equal to the length of the buffer contents described below.
 - *buffer* contains the sGID count (first 4 bytes) and a pointer to a list of sGIDs (second 4 bytes).

If the sGID count is zero, the sGID pointer is ignored and the sGID list for the active process is cleared.

• Output

- None.

6. For function code VM5_SET_ALL_IDS, the buffer length and buffer parameters are used as follows:

- Input
 - *buffer_length* must be greater than or equal to the length of the buffer contents described below.
 - *buffer* must contain the following fields:

eUID (INT,4) eGID (INT,4) sGID count (INT,4) pointer to an sGID list (INT,4) failed-call word (INT,4)

If the sGID count is zero, the sGID pointer is ignored and the sGID list for the active process is cleared. The failed-call word is an output field.

• Output

- If a failure occurs, *buffer* contains a value in the failed-call word that indicates which of the subfunctions failed:

Word

Failure

Setting the sGID list

2

1

Setting the eGID

3

Setting the eUID

7. For function code VM5_GET_FILESYS_TYPE, the buffer length and buffer parameters are used as follows:

```
• Input
```

- *buffer_length* is the length of the buffer, which is a minimum of 8, or the length of the null-terminated BFS path name provided in *buffer*.
- *buffer* must contain a null-terminated BFS path name.

• Output

- *buffer* contains the file system type as defined by BPXYVM5. For example, if the path name represents a file residing in an NFS-mounted file system, BPXFSNFS is returned.

Example

The following code forces BFS to release any file tokens that may be held by the application. For linkage information, see <u>Appendix D</u>, "Reentrant and Nonreentrant Linkage Examples," on page 551. For the data structure, see "BPXYVM5 – Map Function Code Values for the openvmf Service" on page 482.

LA	BUFLENA,=F'0' R15,VM5_RELEASE_TOKEN R15,VMFUNC		
CALL	BPX1VM5,	Perform z/VM Platform function	+
	(VMFUNC,	Input: openvmf, BPXYVM5	+
	BUFLENA,	Input: Pathname length	+
	BUFFERA,	Input: Pathname	+
	RETVAL,	Return value: 0 or -1	+
	RETCODE,	Return code	+
	RSNCODE),	Reason code	+
	VL,MF=(É,PLIST)		

The following code forces BFS to ignore file pool administration authority when determining whether a file can be accessed.

```
BUFLENA,=F'0'
R15,VM5_FILEPOOL_ADMIN_IGNORE
R15,VMFUNC
MVC
LA
ST
SPACE ,
CALL
       BPX1VM5,
                                  Perform z/VM Platform function +
                               Input: openvmf, BPXYVM5
Input: Pathname length
Input: Pathname
       (VMFUNC,
       BUFLENA,
                                                                             +
       BUFFERA,
       RETVAL,
                                Return value: 0 or -1
       RETCODE
                                 Return code
       RSNCODE)
                                 Reason code
       VL,MF=(E,PLIST)
```

Return Codes and Reason Codes

This service can return the following return codes:

Return Code	Explanation
EINVAL	The <i>function_code</i> , <i>buffer</i> , or <i>buffer_length</i> parameter is incorrect.
ENOENT	The BFS object does not exist.

For a complete list of return codes for OpenExtensions callable services, see <u>Appendix A</u>, "<u>Return Codes</u>," <u>on page 487</u>. For a complete list of reason codes for OpenExtensions callable services, with explanations and required actions, see <u>Appendix B</u>, "<u>Reason Codes</u>," on page 495.

openvmf7 (BPX1VM7) — Perform z/VM NFS Client Functions

BPX1VM7

function_code foreign_host_length foreign_host buffer_length buffer return_value return_code reason_code

Purpose

Use the openvmf7 (BPX1VM7) service to perform functions specific to the Network File System (NFS) Client for the z/VM platform.

Parameters

function_code

(input,INT,4) is a variable for specifying the function to be performed. This variable is mapped by the BPXYVM7 macro. See <u>"BPXYVM7 – Map the Function Code Values and Buffer for the openvmf7</u> Service" on page 484. The possible function codes are:

Function Code	Meaning
VM7_GET_EXPORT_LIST	Obtain the list of file systems exported by <i>foreign_host,</i> and the list of clients allowed to mount each one.
VM7_GET_DUMP_LIST	Obtain the list of file systems mounted at <i>foreign_host</i> .
VM7_PCNFS_AUTH	Authenticate user ID at <i>foreign_host</i> , and retrieve UID and GID information in effect there.

foreign_host_length

(input,INT,4) is a variable specifying the length of the *foreign_host* parameter.

foreign_host

(input,CHAR,foreign_host_length) is a variable specifying the name of the remote host.

buffer_length

(input,INT,4) is a variable for specifying the length of the buffer parameter. See the Usage Notes.

buffer

(input/output,CHAR,buffer_length) is a variable for providing information that is dependent upon the function code specified. For some functions, the service may return a value. See the Usage Notes. The buffer is mapped by the BPXYVM7 macro. See <u>"BPXYVM7 – Map the Function Code Values and Buffer</u> for the openvmf7 Service" on page 484.

return_value

(output,INT,4) is a variable where the service returns 0 if the request completes successfully, or -1 if the request is not successful.

return_code

(output,INT,4) is a variable where the service stores the return code. A return code is returned only if *return_value* is -1.

reason_code

(output,INT,4) is a variable where the service stores the reason code. A reason code is returned only if *return_value* is -1.

Usage Notes

- 1. The buffer is used for all function codes.
- 2. For function code VM7_GET_EXPORT_LIST, the buffer length and buffer parameters are used as follows:
 - Input
 - *buffer_length* must be 4 bytes or greater.
 - Output
 - buffer contains the number of entries (VM7E_ENTRY_COUNT) in the first word and as much of the remaining information as will fit. See the mapping for VM7E_EXPORT_LIST in the BPXYVM7 macro.
- 3. For function code VM7_GET_DUMP_LIST, the buffer length and buffer parameters are used as follows:
 - Input
 - *buffer_length* must be 4 bytes or greater.
 - Output
 - *buffer* contains the number of entries (VM7D_ENTRY_COUNT) in the first word and as much of the remaining information as will fit. See the mapping for VM7D_DUMP_LIST in the BPXYVM7 macro.
- 4. For function code VM7_PCNFS_AUTH, the buffer length and buffer parameters are used as follows:
 - Input
 - buffer_length contains the size of the input buffer. A minimum size of VM7P_OUTPUT_LENGTH bytes is required.
 - *buffer* must contain the user name and password information. See the mapping for VM7P_PCNFS_INPUT in the BPXYVM7 macro.
 - Output
 - buffer contains the UID and GID information. See the mapping for VM7P_PCNFS_OUTPUT in the BPXYVM7 macro.

Return Codes and Reason Codes

This service can return the following return codes:

Return CodeExplanationEINVALThe function_code parameter is incorrect.Consult the reason code to determine the exact reason the error occurred.
The following reason code can accompany this return code when the
STANDARD TCPXLBIN file is not available: JRNFSCMntTCPXLBIN

For a complete list of return codes for OpenExtensions callable services, see <u>Appendix A</u>, "Return Codes," <u>on page 487</u>. For a complete list of reason codes for OpenExtensions callable services, with explanations and required actions, see <u>Appendix B</u>, "Reason Codes," on page 495.

pathconf (BPX1PCF) — Determine Configurable Path Name Variables Using Path Name

BPX1PCF

pathname_length pathname name return_value return_code reason_code

Purpose

Use the pathconf (BPX1PCF) service to determine the current value of a configurable limit or option (variable) associated with a file or directory identified by its path name.

For the corresponding service using a file descriptor, see <u>"fpathconf (BPX1FPC) — Determine Configurable</u> Path Name Variables Using a Descriptor" on page 99.

Parameters

pathname_length

(input,INT,4) is a variable for specifying the length of the *pathname* parameter.

pathname

(input,CHAR,*pathname_length*) is a variable for specifying the path name of the file. See "Understanding Byte File System (BFS) Path Name Syntax" on page 6.

пате

(input,INT,4) is a variable for specifying the path name variable to be returned. Use the BPXYPCF macro. See <u>"BPXYPCF — Map Command Values for the pathconf and fpathconf Services" on page 448</u>. The path name variables you can specify are:

Path Name Variable	Description
PC_CHOWN_RESTRICTED	The change ownership service, chown (BPX1CHO), is restricted to a process with appropriate privileges, and to changing the group ID (GID) of a file only to the effective group ID of the process or to one of its supplementary group IDs.
PC_LINK_MAX	Maximum value of a file's link count.
PC_MAX_CANON	Maximum number of bytes in a terminal canonical input line.
PC_MAX_INPUT	Minimum number of bytes for which space will be available in a terminal input queue; therefore, the maximum number of bytes a portable application may require to be typed as input before reading them.
PC_NAME_MAX	Maximum number of bytes in a file name (not a string length; count excludes a terminating null).
PC_NO_TRUNC	Path name components longer than 255 bytes generate an error.
PC_PATH_MAX	Maximum number of bytes in a path name (not a string length; count excludes a terminating null).

Path Name Variable	Description
PC_PIPE_BUF	Maximum number of bytes that can be written atomically when writing to a pipe.
PC_VDISABLE	Terminal special characters maintained by the system can be disabled using this character value. For information on querying and setting these special characters, see <u>"tcgetattr (BPX1TGA)</u> <u>– Get the Attributes for a Terminal" on page 358 or "tcsetattr</u> (BPX1TSA) – Set the Attributes for a Terminal" on page 365.

return_value

(output,INT,4) is a variable where the service returns the current value of the path name variable specified in the *name* parameter, or -1 if the request is not successful.

If the path name variable is PC_CHOWN_RESTRICTED and this option is active, the return value is set to 1. If this option is not active, the return value is set to 0.

If the path name variable is PC_NO_TRUNC and this option is active, the return value is set to 1. If this option is not active, the return value is set to 0.

If the path name variable does not have a limit for the specified file, the return value is set to -1 and the return code and reason code remain unchanged.

return_code

(output,INT,4) is a variable where the service stores the return code. A return code is returned only if *return_value* is -1.

If the path name variable does not have a limit for the specified file, the return value is set to -1 and the return code is unchanged.

reason_code

(output,INT,4) is a variable where the service stores the reason code. A reason code is returned only if *return_value* is -1.

If the path name variable does not have a limit for the specified file, the return value is set to -1 and the reason code is unchanged.

Usage Notes

- 1. If *name* is PC_MAX_CANON, PC_MAX_INPUT, or PC_VDISABLE, and *pathname* does not refer to a terminal file, the service returns return value -1 and return code EINVAL.
- If name is PC_NAME_MAX, PC_PATH_MAX, or PC_NO_TRUNC, and pathname does not refer to a directory, the service still returns the requested information using the parent directory of the specified file.
- 3. If *name* is PC_PIPE_BUF:
 - If *pathname* refers to a pipe or a FIFO, the return value applies to the referred-to object.
 - If *pathname* refers to a directory, the return value applies to any FIFOs that exist or can be created within the directory.
 - If *pathname* refers to any other type of file, the service returns return value -1 and return code EINVAL.
- 4. If *name* is PC_LINK_MAX and *pathname* refers to a directory, the return value applies to the directory.

Example

The following code extracts the current value for the configurable maximum number of bytes in a file name associated with **/usr/inv/network.t**. This example follows the rules of reentrancy. For linkage

information, see Appendix D, "Reentrant and Nonreentrant Linkage Examples," on page 551. For the data structure, see "BPXYPCF — Map Command Values for the pathconf and fpathconf Services" on page 448.

MVC MVC SPACE	BUFFERA(18),=CL18'/us BUFLENA,=F'18'	r/inv/network.t'	
	,		
CALL	BPX1PCF,	Get configurable pathname variable	e+
	(BUFLENA,	Input: Pathname length	+
	BUFFERA,	Input: Pathname	+
	=A(PC NAME MAX),	Input: Options BPXYPCF	+
	RETVAL,	Return value: 0, -1 or variable	+
	RETCODE,	Return code	+
	RSNCODE),	Reason code	+
	VL,MF=(É,PLIST)		-

Return Codes and Reason Codes

This service can return one of the following return codes:

Return Code	Explanation
EACCES	Search permission is denied for a component of the path name.
EINVAL	Refer to the Usage Notes for situations where this return code is returned.
	Consult the reason code to determine the exact reason the error occurred. The following reason code can accompany this return code: JRNotSupportedForFileType.
ELOOP	A loop exists in symbolic links encountered during resolution of the <i>pathname</i> argument. This error is issued if more than 8 symbolic links are detected in the resolution of the path name.
ENAMETOOLONG	The <i>pathname</i> argument is longer than 1023 characters, or some component of the path name is longer than 255 characters. CMS does not support name truncation.
ENOENT	The named file does not exist, or the <i>pathname</i> argument points to an empty string.
	Consult the reason code to determine the exact reason the error occurred. The following reason code can accompany this return code: JRFileNotThere.
ENOTDIR	A component of the path name is not a directory.

For a complete list of return codes for OpenExtensions callable services, see <u>Appendix A</u>, "Return Codes," <u>on page 487</u>. For a complete list of reason codes for OpenExtensions callable services, with explanations and required actions, see <u>Appendix B</u>, "Reason Codes," on page 495.

Related Service

Another callable service related to this service is:

• "fpathconf (BPX1FPC) – Determine Configurable Path Name Variables Using a Descriptor" on page 99.

pause (BPX1PAS) — Suspend a Process Pending a Signal

BPX1PAS

return_value return_code reason_code

Purpose

Use the pause (BPX1PAS) service to suspend execution of the calling thread until delivery of a signal whose action is either to execute a signal-catching function or to end the thread.

Parameters

return_value

(output,INT,4) is a variable where the service returns -1 if completion of a signal-handling function causes control to be returned. The service does not otherwise return to the caller.

return_code

(output,INT,4) is a variable where the service stores the return code. A return code is returned only if *return_value* is -1.

reason_code

(output,INT,4) is a variable where the service stores the reason code. A reason code is returned only if *return_value* is -1.

Usage Notes

- 1. A thread that calls pause (BPX1PAS) does not resume processing until a signal is delivered with an action to either process a signal-handling function or to end the thread. Some signals can be blocked by the thread's signal mask. See <u>"sigprocmask (BPX1SPM) Examine or Change a Thread's Signal Mask"</u> on page 321 for details.
- 2. If an incoming unblocked signal ends the thread, pause (BPX1PAS) never returns to the caller.
- 3. If the signal action is to process a signal-catching function, the signal interface routine (SIR), defined by the cmssigsetup call, is given control when the pause (BPX1PAS) service returns.
- 4. A return code is set when any failures are encountered that prevent this function from completing successfully.

Characteristics and Restrictions

See Appendix E, "The Relationship of OpenExtensions Signals to Callable Services," on page 557.

Example

The following code suspends execution of the invoker's thread until a signal is delivered. This example follows the rules of reentrancy. For linkage information, see <u>Appendix D</u>, "Reentrant and Nonreentrant Linkage Examples," on page 551.

CALL	BPX1PAS,	Suspend execution	+
	(RETVAL,	Return value: -1 or not return	+
	RETCODE,	Return code	+
	RSNCODE),	Reason code	+
	VL,MF=(E,PLIST)		

Return Codes and Reason Codes

This service can return the following return codes:

Return Code	Explanation
ECMSERR	A CMS environmental or internal error has occurred.
	Consult the reason code to determine the exact reason the error occurred. The following reason code can accompany this return code: JRWrongSsave.
EINTR	A signal was received and handled successfully.

For a complete list of return codes for OpenExtensions callable services, see <u>Appendix A</u>, "Return Codes," <u>on page 487</u>. For a complete list of reason codes for OpenExtensions callable services, with explanations and required actions, see <u>Appendix B</u>, "Reason Codes," on page 495.

Related Services

- "alarm (BPX1ALR) Set an Alarm" on page 18
- "kill (BPX1KIL) Send a Signal to a Process" on page 146
- "sigaction (BPX1SIA) Examine or Change a Signal Action" on page 315
- "sigprocmask (BPX1SPM) Examine or Change a Thread's Signal Mask" on page 321
- <u>"sigsuspend (BPX1SSU) Change the Signal Mask and Suspend the Thread Until a Signal Is Delivered"</u> on page 324
- "wait (BPX1WAT) Wait for a Child Process to End" on page 385.

pipe (BPX1PIP) - Create an Unnamed Pipe

BPX1PIP

read_file_descriptor write_file_descriptor return_value return_code reason_code

Purpose

Use the pipe (BPX1PIP) service to create a pipe. A pipe is an I/O channel that a process can use to communicate with another process, another thread (in this same process or another process), or in some cases with itself. Data can be written into one end of the pipe and read from the other.

Parameters

read_file_descriptor

(output,INT,4) is a variable where the service stores the file descriptor for the read end of the pipe if the pipe is created successfully.

write_file_descriptor

(output,INT,4) is a variable where the service stores the file descriptor for the write end of the pipe if the pipe is created successfully.

return_value

(output,INT,4) is a variable where the service returns 0 if the request is successful, or -1 if it is not successful.

return_code

(output,INT,4) is a variable where the service stores the return code. A return code is returned only if *return_value* is -1.

reason_code

(output,INT,4) is a variable where the service stores the reason code. A reason code is returned only if *return_value* is -1.

Usage Notes

- 1. Processes can read from the *read_file_descriptor* and write to the *write_file_descriptor*. Data written will be read first-in, first-out (FIFO).
- 2. When the pipe (BPX1PIP) call creates a pipe, the O_NONBLOCK and FD_CLOEXEC flags are turned off on both ends of the pipe. You can turn these flags on with the fcntl (BPX1FCT) call. See <u>"fcntl</u> (BPX1FCT) Control Open File Descriptors" on page 88.

Example

The following code creates a pipe. This example follows the rules of reentrancy. For linkage information, see Appendix D, "Reentrant and Nonreentrant Linkage Examples," on page 551.

CALL	BPX1PIP,	Create a pipe	+
	(READFD,	Output: Read file descriptor	+
	WRITEFD,	Output: Write file descriptor	+
	RETVAL,	Return value: 0 or -1	+
	RETCODE,	Return code	+
	RSNCODE),	Reason code	+
	VL,MF=(E,PLIST)		

Return Codes and Reason Codes

This service can return the following return codes:

Return Code	Explanation
EMFILE	Opening the pipe would exceed the limit on the number of file descriptors that the process may have open.
ENFILE	Opening the pipe would exceed the number of files that the system can have open simultaneously.

For a complete list of return codes for OpenExtensions callable services, see <u>Appendix A</u>, "Return Codes," <u>on page 487</u>. For a complete list of reason codes for OpenExtensions callable services, with explanations and required actions, see Appendix B, "Reason Codes," on page 495.

Related Services

- "fcntl (BPX1FCT) Control Open File Descriptors" on page 88
- "open (BPX1OPN) Open a File" on page 181
- "read (BPX1RED) Read from a File or Socket" on page 228
- "write (BPX1WRT) Write to a File or Socket" on page 401.

pthread_cancel (BPX1PTB) — Cancel a Thread

BPX1PTB

thread_ID return_value return_code reason_code

Purpose

Use the pthread_cancel (BPX1PTB) service to generate a cancellation request for the target thread.

Parameters

thread_ID

(input,CHAR,8) is a variable for specifying the ID of the thread to be canceled.

return_value

(output,INT,4) is a variable where the service returns 0 if the thread is canceled or the cancel is pending, or -1 if a failure occurs.

return_code

(output,INT,4) is a variable where the service stores the return code. A return code is returned only if *return_value* is -1.

reason_code

(output,INT,4) is a variable where the service stores the reason code. A reason code is returned only if *return_value* is -1.

Usage Notes

- 1. A successful call to pthread_cancel (BPX1PTB) generates a cancellation request for the target thread.
- 2. Delivery of the cancellation request caused either a nonretryable 422 abend (with reason code 01A0) or causes the signal interface routine (established with BPX1MSS) to receive control.

Example

The following code cancels the target thread. This example follows the rules of reentrancy. For linkage information, see Appendix D, "Reentrant and Nonreentrant Linkage Examples," on page 551.

CALL BPX1PTB, (THID, RETVAL, RETCODE, RSNCODE), VL,MF=(E,PLIST)	pthread_cancel + Input: Thread ID + Return Value: 0, -1, or Buf length+ Return code + Reason code +
--	---

Return Codes and Reason Codes

This service can return the following return codes:

Return Code Explanation

ECMSERR

The service was unsuccessful due to a CMS environmental or internal error.

Return Code	Explanation
EINVAL	The <i>thread_ID</i> parameter is not valid. It does not contain a value that is consistent with thread IDs managed by the system.
	Consult the reason code to determine the exact reason the error occurred. The following reason code can accompany this return code: JRLightWeightThID.
ESRCH	The system has detected that the value specified by <i>thread_ID</i> does not refer to a thread that currently exists.
	Consult the reason code to determine the exact reason the error occurred. The following reason codes can accompany this return code: JRThreadNotFound and JRAlreadyTerminated.

For a complete list of return codes for OpenExtensions callable services, see <u>Appendix A</u>, "Return Codes," <u>on page 487</u>. For a complete list of reason codes for OpenExtensions callable services, with explanations and required actions, see <u>Appendix B</u>, "Reason Codes," on page 495.

Related Services

- "pthread_create (BPX1PTC) Create a Thread" on page 203
- "pthread_exit_and_get (BPX1PTX) Exit and Get a New Thread" on page 209
- "pthread_join (BPX1PTJ) Wait on a Thread" on page 212
- "pthread_kill (BPX1PTK) Send a Signal to a Thread" on page 214
- "pthread_self (BPX1PTS) Query Thread ID" on page 216.

pthread_create (BPX1PTC) - Create a Thread

BPX1PTC

init_rtn_addr work_area_addr attribute_area_addr thread_ID return_value return_code reason_code

Purpose

Use the pthread_create (BPX1PTC) service to create a new thread in the calling process. Each new thread that is created represents a single flow of control within the process with its own unique attributes.

Parameters

init_rtn_addr

(input,INT,4) is a variable for specifying the address of the initialization routine for the thread to be created. This routine is given control first when a new thread task is created to run the thread.

work_area_addr

(input,INT,4) is a variable for specifying the address of a user-supplied work area that is later passed to the initialization routine. This address is in the parameter list returned by the pthread_exit_and_get (BPX1PTX) service on a PTGETNEWTHREAD request. This parameter list is mapped by the BPXYPTXL macro. See "BPXYPTXL — Map the Parameter List for the pthread_exit_and_get Service" on page 454.

attribute_area_addr

(input,INT,4) is a variable for specifying the address of the pthread attribute area used to define the attributes of the thread to be created. If a zero address is specified, the attributes are set to their default value. For the mapping of the pthread attribute area and the definition and defaults of the supported attributes, see <u>"BPXYPTAT – Map Attributes for the pthread_create Service"</u> <u>on page 453</u>. The address of the pthread attribute area is in the parameter list returned by the pthread_exit_and_get (BPX1PTX) service on a PTGETNEWTHREAD request. This parameter list is mapped by the BPXYPTXL macro. See <u>"BPXYPTXL – Map the Parameter List for the</u> pthread_exit_and_get Service" on page 454.

thread_ID

(output,CHAR,8) is a variable where the service returns the thread ID for the thread that is created. This field is valid only if the service returns successfully with a return value of 0.

return_value

(output,INT,4) is a variable where the service returns 0 if the request is successful, or -1 if it is not successful.

return_code

(output,INT,4) is a variable where the service stores the return code. A return code is returned only if the return value is -1.

reason_code

(output,INT,4) is a variable where the service stores the reason code. A reason code is returned only if the return value is -1.

Usage Notes

Thread Initialization Routine:

- 1. The purpose of the thread initialization routine is to have a user-specified routine initialize the user environment for each new task that is created to process thread requests, and to control the processing of each thread that is to be run on that task.
- 2. The thread initialization routine is first given control when a new CMS task is created to process a thread request. At this point, the initialization routine should set up the user environment for the new task. After performing its initialization, the initialization routine can retrieve the first thread to process by invoking the pthread_exit_and_get (BPX1PTX) service.
- 3. This routine performs its own initialization and cleanup processing for each thread that is to be processed.
- 4. When this routine gains control, signals and cancellation requests are blocked.
- 5. Upon entry to the initialization routine, the register contents are as follows:

R1

Contains the address of a Type 1 parameter list. The parameter list consists of the following parameters:

- a. The address of an initial work area for use by the initialization routine during its setup processing.
- b. The address of a fullword field that contains the length of the initial work area.

R2-R12

Unspecified.

R13

Contains the address of a 144-byte save area for use by the initialization routine to allow it to perform standard save area linkage.

R14

Contains the return address for the initialization routine to return control to the system. This address must be preserved by the initialization routine. The high-order bit (bit 0) of this address is always ON. This bit indicates the addressing mode, which must always be AMODE(31).

R15

Contains the address of the initialization routine.

- 6. After the first thread request is received, the most efficient mechanism for the initialization routine to process subsequent thread requests is for it to call the pthread_exit_and_get (BPX1PTX) service within a loop, which causes an exit of the previous thread and the obtaining of a new thread to process.
- 7. To provide the most efficient interface with the high-level-language environment, the following characteristics apply to the thread initialization routine:
 - a. Only one thread initialization routine is allowed per process image. When a process image is cleaned up after an invocation of the exec (BPX1EXC) service, this address can be changed. If the specified address is different within a given process image, the pthread_create (BPX1PTC) request fails with a return value of -1, a return code of EINVAL, and a reason code of JRInitRtn.
 - b. The work area and pthread attribute area are passed through from pthread_create (BPX1PTC) to the caller of pthread_exit_and_get (BPX1PTX) without each being copied. Thus the caller of pthread_create (BPX1PTC) must ensure that the storage provided for these items is not released or modified prior to the use of these items by the caller of pthread_exit_and_get (BPX1PTX).

Thread IDs:

- 1. Threads created by pthread_create (BPX1PTC) are represented by 8-character thread IDs. A thread ID is unique only for a given process; in other words, it is possible for multiple processes to have threads represented by the same thread ID.
- 2. Threads to be managed by a user application should represent their threads with 8-character values, as well. To distinguish between thread IDs managed by the system and those managed by a user

application, the high-order bit of the thread ID indicates the origination of the thread ID. A thread ID managed by a user application must have its high-order bit turned on. A thread ID managed by the system has the high-order bit turned off.

3. Because thread IDs managed by the system can represent only mediumweight or heavyweight threads, those managed by a user application are considered to be lightweight threads. Any OpenExtensions service that expects a thread ID as input fails if the thread ID represents a user-application-managed, or lightweight, thread.

Other Usage Notes:

- 1. The pthread attribute area is passed as input to the pthread_create (BPX1PTC) service to describe the attributes of the thread to be created. The area is split into two sections. The first section is the system attribute area used by the system to build the new thread. The second section is the user area, intended for use by the thread initialization routine that receives the address of the entire pthread attribute area from pthread_exit_and_get (BPX1PTX).
- 2. The system offset and user offset fields indicate where the start of each area begins. The system offset field (PTATSYSOFFSET) must be set to (PTATSYSOFFVAL), or pthread_create (BPX1PTC) fails with a -1 return value, a return code of EINVAL, and a reason code indicating the exact error. The user offset field PTATUSEROFFSET must be set to 0 if no user attributes are specified.
- 3. The system length and user length fields indicate the length of each area. The system length field (PTATSYSLENGTH) must be set to PTATSYSLENVAL. If not, pthread_create (BPX1PTC) fails with a -1 return value, a return code of EINVAL, and a reason code indicating the exact error. The user length field PTATUSERLENGTH can be set to any length. However, if the sum of PTATUSERLENGTH + PTATSYSLENGTH does not equal PTATLENGTH, pthread_create (BPX1PTC) fails with a -1 return value, a return code of EINVAL, and a reason code indicating the exact error.
- 4. The following describes the characteristics of each thread attribute and its impact to the pthread_create (BPX1PTC) service:
 - **Detach state** specifies the detach state of the thread to be created. A thread created in a DETACHED state cannot be joined (with the pthread_join callable service) by other threads and has its system-obtained storage freed when it exits. A thread created in an UNDETACHED state can be joined by other threads and does not have its system-obtained storage freed until it has been detached with pthread_detach. If the pthread attribute area is not specified on a pthread_create invocation, the default value is UNDETACHED.
 - **Weight** specifies the weight of the thread to be created. Both MEDIUMWEIGHT and HEAVYWEIGHT attributes result in the creation of a new CMS thread, so currently these attributes are identical.
 - **Sync type** specifies the synchronous processing type of the thread to be created. The only supported sync type is SYNCHRONOUS. A SYNCHRONOUS thread is one that is created only if the resources are immediately available to create it. An EAGAIN return code is received from a pthread_create invocation for a SYNCHRONOUS thread, if the resources are not available. If the pthread attribute area is not specified on a pthread_create invocation, the default value is SYNCHRONOUS.

Example

The following code creates a new thread. This example follows the rules of reentrancy. For linkage information, see Appendix D, "Reentrant and Nonreentrant Linkage Examples," on page 551. For the data structure, see "BPXYPTAT — Map Attributes for the pthread_create Service" on page 453.

```
R15, BUFFERA
LA
                             Work area
ST
      R15,BUFA
                             ->above
      R15, PTAT
                             Area mapped by BPXYPTAT
LA
      R15, PTATA
ST
                             ->above
      PTATEYE, =C'BPXYPTAT'
MVC
                                          Set the eye-catcher
      PTATLENGTH,=A(PTATUSEROFFVAL)
MVC
                                          Length of structure
MVC
      PTATSYSOFFSET, =A(PTATSYSOFFVAL)
                                          Sys attr offset
MVC
      PTATSYSLENGTH, =A(PTATSYSLENVAL)
                                          Sys attr length
MVC
      PTATUSEROFFSET, =A(0)
                                          User attr offset
      PTATUSERLENGTH, =A(0)
                                          User attr length
MVC.
                             Get address of Init Rtn
      EP=INITRTN
LOAD
      R0, INITRTNA
ST
SPACE ,
```

CALL	BPXIPIC,				+
	(INITRTNA,	Input:	Init	routine address	+
	BUFA,	Input:	Work	area address	+
	PTATA,	Input:	Attr	area Address BPXYPTAT	+
	THID,	Thread	ID,	if Return value = 0	+
	RETVAL,	Return	value	e: 0 or -1	+
	RETCODE,	Return	code		+
	RSNCODE),	Reason	code		+
	VL,MF=(E,PLIST)				-

Return Codes and Reason Codes

This service can return the following return codes:

Return Code	Explanation
EAGAIN	The system lacked the necessary resources to create the new thread.
ECMSERR	The service was unsuccessful due to a CMS environmental or internal error.
	Consult the reason code to determine the exact reason the error occurred. The following reason code can accompany this return code: JRNotAuthorized.
EFAULT	One of the parameters specified contained an address of a storage area that is not accessible to the caller.
EINVAL	One of the parameters contains a value that is not correct.
	Consult the reason code to determine the exact reason the error occurred. The following reason codes can accompany this return code:
	JRPtatEye JRPtatSysLen JRPtatSysOff JRPtatLen JRPtatDetachState JRPtatSyncType.

For a complete list of return codes for OpenExtensions callable services, see <u>Appendix A</u>, "Return Codes," <u>on page 487</u>. For a complete list of reason codes for OpenExtensions callable services, with explanations and required actions, see <u>Appendix B</u>, "Reason Codes," on page 495.

Related Services

- "pthread_cancel (BPX1PTB) Cancel a Thread" on page 201
- "pthread_exit_and_get (BPX1PTX) Exit and Get a New Thread" on page 209
- "pthread_join (BPX1PTJ) Wait on a Thread" on page 212
- "pthread_kill (BPX1PTK) Send a Signal to a Thread" on page 214
- "pthread_self (BPX1PTS) Query Thread ID" on page 216.

pthread_detach (BPX1PTD) — Detach a Thread

BPX1PTD

thread_ID return_value return_code reason_code

Purpose

Use the pthread_detach (BPX1PTD) service to detach a thread in the calling process. When a thread is detached, its system storage can be reclaimed when the thread exits.

Parameters

thread_ID

(input,CHAR,8) is a variable for specifying the thread ID for the thread to be detached.

return_value

(output,INT,4) is a variable where the service returns 0 if the request is successful, or -1 if it is not successful.

return_code

(output,INT,4) is a variable where the service stores the return code. A return code is returned only if *return_value* is -1.

reason_code

(output,INT,4) is a variable where the service stores the reason code. A reason code is returned only if *return_value* is -1.

Example

The following code detaches a thread. This example follows the rules of reentrancy. For linkage information, see Appendix D, "Reentrant and Nonreentrant Linkage Examples," on page 551.

CALL	BPX1PTD, (THID,	pthread_detach Input: Thread ID	+++
	RETVAL,	Return value: 0 or -1	+
	RETCODE,	Return code	+
	RSNCODE),	Reason code	+
	VL,MF=(E,PLIST)		-

Return Codes and Reason Codes

This service can return the following return codes:

Return Code	Explanation
ECMSERR	The service was unsuccessful due to a CMS environmental or internal error.
EINVAL	The value specified by thread ID is not valid, it does not contain a value that is consistent with thread IDs managed by the system.
	Consult the reason code to determine the exact reason the error occurred. The following reason code can accompany this return code: JRLightWeightThid.

Return Code	Explanation
ESRCH	The system has detected that the value specified by <i>thread_ID</i> refers to a thread that is already detached or cannot be found.
	Consult the reason code to determine the exact reason the error occurred. The following reason codes can accompany this return code: JRThreadNotFound and JRAlreadyDetached.

For a complete list of return codes for OpenExtensions callable services, see <u>Appendix A</u>, "Return Codes," <u>on page 487</u>. For a complete list of reason codes for OpenExtensions callable services, with explanations and required actions, see <u>Appendix B</u>, "Reason Codes," on page 495.

Related Services

- "pthread_create (BPX1PTC) Create a Thread" on page 203
- "pthread_join (BPX1PTJ) Wait on a Thread" on page 212.

pthread_exit_and_get (BPX1PTX) - Exit and Get a New Thread

BPX1PTX

status_field options_field signal_setup_userdata return_value return_code reason_code

Purpose

Use the pthread_exit_and_get (BPX1PTX) service to exit a thread, get a new thread request to process, or both. To start a new thread request, use the pthread_create (BPX1PTC) service.

Parameters

status_field

(input,INT,4) is a variable for specifying the status of the exiting thread. This status is available to any other thread that uses the pthread_join (BPX1PTJ) service to wait for the termination of this thread.

options_field

(input,INT,4) is a variable for specifying one of the following option values:

PTEXITTHREAD

Exit the calling thread. This causes the cleanup of system related resources for the calling thread.

PTGETNEWTHREAD

Exit the last obtained thread and get the next available thread to process. The first invocation of pthread_exit_and_get (BPX1PTX) from the thread initialization routine must specify this option.

PTFAILIFLASTTHREAD

Exit the calling thread only if it is not the last thread in the process.

The default option value is PTEXITTHREAD. The option values are defined in the BPXYCONS macro. See <u>"BPXYCONS – Map Constants" on page 417</u>. These options can be combined by specifying them with a plus between them.

signal_setup_userdata

(input,CHAR,4) is a variable for specifying 4 bytes of user data normally supplied on the signal setup service, cmssigsetup (BPX1MSS). This field is used only when the PTGETNEWTHREAD option is specified. If this field contains a zero address, the signal setup user data is not changed for this thread. This field is ignored when the PTEXITTHREAD option is specified.

return_value

(output,INT,4) is a variable where the service stores the return value, which varies depending on the options specified, as follows:

• PTEXITTHREAD option specified:

-1

The caller asked to exit the calling thread, but the thread could not be exited. For an explanation of the error, see the return code and reason code.

0

The thread was successfully exited.

PTGETNEWTHREAD option specified:

-1

The caller asked for a new thread to process, but the thread request could not be satisfied. No new thread requests can be handled by the calling task. For an explanation of the error, see the return code and reason code.

>0

The address of the parameter list for the new thread request to be processed. The parameter list consists of the following:

- The user work area address specified on the pthread_create (BPX1PTC) call.
- The user attribute area address specified on the pthread_create (BPX1PTC) call.
- The address of an 8-byte field that contains the thread ID of the thread request.
- The address of a 4-byte thread run status field.

This parameter list is mapped by the BPXYPTXL macro. See <u>"BPXYPTXL – Map the Parameter List for the pthread_exit_and_get Service" on page 454</u>. The storage for the list is supplied by the system and should not be modified or freed by the caller of pthread_exit_and_get (BPX1PTX).

• PTFAILIFLASTTHREAD option specified:

-1

The caller asked to edit the calling thread only if it was not the last thread, but the thread could not be exited. See the return code and reason code for an explication of the error.

0

The thread was successfully exited.

return_code

(output,INT,4) is a variable where the service stores the return code. A return code is returned only if *return_value* is -1.

reason_code

(output,INT,4) is a variable where the service stores the reason code. A reason code is returned only if *return_value* is -1.

Usage Notes

- 1. The first call to pthread_exit_and_get (BPX1PTX) from the thread initialization routine must specify the PTGETNEWTHREAD option. On this first call, a thread request is retrieved without causing a thread exit to occur. All subsequent calls to the service result in a thread exit and then obtaining the next available thread request. If the PTGETNEWTHREAD option is not specified on the first call, the service fails with a -1 return value, an EINVAL return code, and a JRGetFirst reason code.
- 2. Using the PTGETNEWTHREAD option can cause failure if the process is being quiesced. If this happens, the pthread_exit_and_get (BPX1PTX) service fails with a -1 return value, an EINVAL return code, and a JRQuiesceInProgress reason code.. At this point, the caller should perform its own cleanup and return to the operating system to allow the task to terminate.
- 3. If the PTFAILIFLASTTHREAD option is specified, and pthread_exit_and_get (BPX1PTX) is issued from the last thread, the thread is not exited. The service fails with a -1 return value, an EINVAL return code, and a JrLastThread reason code. Any thread that has never issued a pthread_create or was not created with pthread_create is considered the last thread when using the PTFAILIFLASTTHREAD option.
- 4. When pthread_exit_and_get (BPX1PTX) is used to get a new thread request, the signal environment is inherited from the creator of the thread. The signal state for the newly created thread is roughly analogous to that of a newly created process after the spawn service has been performed. The one exception is that the new thread inherits the setup state from the creator.
- 5. A successful call to pthread_exit_and_get (BPX1PTX) awakens a thread that has used the pthread_join (BPX1PTJ) service to wait for the exiting thread. The thread exit status specified on the pthread_exit_and_get (BPX1PTX) call is made available to the waiting thread.

- 6. If pthread_exit_and_get (BPX1PTX) fails for any reason (with a return value of -1), the caller should perform cleanup and return to the operating system to allow the task to end.
- 7. When this service is called from the initial pthread, it waits for all threads created with pthread_create to end.
- 8. For information about the pthread attribute area, see <u>"pthread_create (BPX1PTC) Create a Thread"</u> on page 203.

Example

The following code exits a thread. This example follows the rules of reentrancy. For linkage information, see Appendix D, "Reentrant and Nonreentrant Linkage Examples," on page 551.

CALL	BPX1PTX, (STATFLD, OPTIONS, SIGNALREG, RETVAL, RETCODE, RSNCODE),	<pre>pthread_exit_and_get Input: Status field Input: Options field Input: Signal setup usrdata+ Return value: 0 or -1 ->BPXYPTXL Return code Reason code</pre>	+ + + +
	VL,MF=(E,PLIST)		•

Return Codes and Reason Codes

This service can return the following return codes:

Return Code	Explanation
ECMSERR	The service was unsuccessful due to a CMS environmental or internal error.
	Consult the reason code to determine the exact reason the error occurred. The following reason code can accompany this return code: JRAlreadyExited.
EINVAL	One of the parameters contains a value that is not valid.
	Consult the reason code to determine the exact reason the error occurred. The following reason codes can accompany this return code: JRInvOption, JRGetFirst, and JRHeavyWeight.

For a complete list of return codes for OpenExtensions callable services, see <u>Appendix A</u>, "Return Codes," <u>on page 487</u>. For a complete list of reason codes for OpenExtensions callable services, with explanations and required actions, see <u>Appendix B</u>, "Reason Codes," on page 495.

Related Services

- "pthread_create (BPX1PTC) Create a Thread" on page 203
- "pthread_join (BPX1PTJ) Wait on a Thread" on page 212.

pthread_join (BPX1PTJ) — Wait on a Thread

BPX1PTJ

thread_ID status_field_address return_value return_code reason_code

Purpose

Use the pthread_join (BPX1PTJ) service to obtain the termination status for a specific thread. This service waits only if the thread has not ended, is not in a detached state, and is not currently joined by another thread.

Parameters

thread_ID

(input,CHAR,8) is a variable for specifying the thread ID for the thread to be waited upon.

status_field_addr

(input,INT,4) is a variable for specifying the address of a status field where the service returns the exit status of the thread specified by the *thread_ID* parameter. If this field is zero, the thread exit status is not returned. This field is mapped by the BPXYWAST macro. See <u>"BPXYWAST – Map the Wait Status</u> Word" on page 486.

return_value

(output,INT,4) is a variable where the service returns 0 if the request is successful, or -1 if it is not successful.

return_code

(output,INT,4) is a variable where the service stores the return code. A return code is returned only if *return_value* is -1.

reason_code

(output,INT,4) is a variable where the service stores the reason code. A reason code is returned only if *return_value* is -1.

Usage Note

The pthread_join (BPX1PTJ) service can be called repeatedly for a thread until it is detached. However, a thread can be the target of only one pthread_join call at a time.

Example

The following code waits on a thread. This example follows the rules of reentrancy. For linkage information, see Appendix D, "Reentrant and Nonreentrant Linkage Examples," on page 551.

CALL	BPX1PTJ,	pthread_join	+
	(THID,	Input: Thread ID	+
	=A(0),	Input: ->Status Field or 0	+
	RETVAL,	Return value: 0 or -1	+
	RETCODE,	Return code	+
	RSNCODE),	Reason code	+
	VL,MF=(E,PLIST)		

Return Codes and Reason Codes

This service can return the following return codes:

Return Code	Explanation
ECMSERR	The service was unsuccessful due to a CMS environmental or internal error.
EDEADLK	A deadlock was detected, or the value specified by <i>thread_ID</i> refers to the calling thread.
	Consult the reason code to determine the exact reason the error occurred. The following reason codes can accompany this return code: JRJoinLoop and JRJoinToSelf.
EFAULT	One of the parameters specified contained an address of a storage area that is not accessible to the caller.
	Consult the reason code to determine the exact reason the error occurred. The following reason code can accompany this return code: JRJoinExitStatPtr.
EINTR	The calling process received a signal prior to the completion of an event that would cause the pthread_join (BPX1PTJ) service to return. The service was interrupted by a signal. In this case, the value contained in <i>status_field_address</i> is undefined.
EINVAL	The value specified by thread ID is not valid; it does not contain a value that is consistent with thread IDs managed by the system.
	Consult the reason code to determine the exact reason the error occurred. The following reason code can accompany this return code: JRLightWeightThread.
ESRCH	The value specified by <i>thread_ID</i> does not refer to a thread that is undetached.
	Consult the reason code to determine the exact reason the error occurred. The following reason codes can accompany this return code: JRThreadNotFound, JRAlreadyJoined, and JRAlreadyDetached.

For a complete list of return codes for OpenExtensions callable services, see <u>Appendix A</u>, "Return Codes," <u>on page 487</u>. For a complete list of reason codes for OpenExtensions callable services, with explanations and required actions, see <u>Appendix B</u>, "Reason Codes," on page 495.

Related Services

- "pthread_create (BPX1PTC) Create a Thread" on page 203
- "pthread_detach (BPX1PTD) Detach a Thread" on page 207.

pthread_kill (BPX1PTK) — Send a Signal to a Thread

BPX1PTK

thread_ID signal signal_options return_value return_code reason_code

Purpose

Use the pthread_kill (BPX1PTK) service to target a signal to a particular thread. This service is limited to interthread communication within a process.

Parameters

thread_ID

(input,CHAR,8) is a variable for specifying the thread ID for the thread to receive the signal.

signal

(input,INT,4) is a variable for specifying the signal number to be sent to the thread indicated by the *thread_ID* parameter. This must be one of the signals defined in the BPXYSIGH macro, or 0.

If the signal is 0, error checking takes place but no signal is sent. You can call the pthread_kill (BPX1PTK) service with a signal value of 0 to verify the *thread_ID* parameter is correct before you actually send the signal.

signal_options

(input,BINARY,4) is a variable for specifying the binary flags that describe how the signal is to be handled by both the OpenExtensions kernel and the user-supplied signal interface routine (SIR). The signaling options are passed to the SIR in the signal information control block mapped by the BPXYPPSD macro. See <u>"BPXYPPSD — Map the Signal Delivery Data Structure" on page 451</u>. The signal_options parameter is mapped as follows:

First 2 bytes

User-defined bytes delivered with the signal to the SIR in the signal information control block. These bytes are mapped by the BPXYPPSD macro.

Last 2 bytes

Reserved

return_value

(output,INT,4) is a variable where the service returns 0 if the request is successful, or -1 if it is not successful.

return_code

(output,INT,4) is a variable where the service stores the return code. A return code is returned only if *return_value* is -1.

reason_code

(output,INT,4) is a variable where the service stores the reason code. A reason code is returned only if *return_value* is -1.

Example

The following code signals a thread. This example follows the rules of reentrancy. For linkage information, see Appendix D, "Reentrant and Nonreentrant Linkage Examples," on page 551.

*	MVC MVC	SIGNAL,=A(SIGALRM#) SIGNALOPTIONS.=XL4'0	Input: SIGALRM 0000000' Input: Signal	BPXYSIGH
*	CALL	BPX1PTK,	pthread kill	+
		(THID,	Input: Thread ID	+
		SIGNAL,	Input: Signal or O	BPXYSIGH +
		SIGNALOPTIONS,	Input: Signal option	s +
		RETVAL,	Return value: 0 or -	1 +
		RETCODE,	Return code	+
		RSNCODE),	Reason code	+
		VL,MF=(E,PLIST)		

VM-Related Information

See Appendix E, "The Relationship of OpenExtensions Signals to Callable Services," on page 557.

Return Codes and Reason Codes

This service can return the following return codes:

Return Code	Explanation
ECMSERR	The service was unsuccessful due to a CMS environmental or internal error. Consult the reason code to determine the exact reason the error occurred.
EINVAL	One of the following conditions causes this return code:
	• The value of <i>signal</i> is not valid or is not the number of a supported signal.
	 The thread corresponding to thread_ID was not found, is not valid, or has ended.
	Consult the reason code to determine the exact reason the error occurred. The following reason codes can accompany this return code: JRInvalidSignal, JRLightWeightThid, JRThreadNotFound, and JRThreadTerm.

For a complete list of return codes for OpenExtensions callable services, see <u>Appendix A</u>, "<u>Return Codes</u>," <u>on page 487</u>. For a complete list of reason codes for OpenExtensions callable services, with explanations and required actions, see <u>Appendix B</u>, "<u>Reason Codes</u>," on page 495.

Related Services

- "kill (BPX1KIL) Send a Signal to a Process" on page 146
- "sigaction (BPX1SIA) Examine or Change a Signal Action" on page 315.

pthread_self (BPX1PTS) — Query Thread ID

BPX1PTS

thread_ID

Purpose

Use the pthread_self (BPX1PTS) service to get the thread ID of the calling thread.

Parameters

thread_ID

(output,CHAR,8) is a variable where the service returns the thread ID of the calling thread.

Usage Notes

- 1. The caller should invoke this service only once when needing the thread ID of the active thread. It should save a copy of the thread ID in its own storage for repetitive usage.
- 2. If this service fails, the calling thread abends.

Example

The following code gets the thread ID of the calling thread. This example follows the rules of reentrancy. For linkage information, see Appendix D, "Reentrant and Nonreentrant Linkage Examples," on page 551.

```
CALL BPX1PTS,
(THID),
VL,MF=(E,PLIST)
```

```
pthread_self +
Output: Thread ID +
```

Related Service

Another callable service related to this service is:

• "pthread_create (BPX1PTC) - Create a Thread" on page 203.

pthread_setintr (BPX1PSI) — Examine and Change Interrupt State

BPX1PSI

interrupt_state return_value return_code reason_code

Purpose

Use the pthread_setintr (BPX1PSI) service to set the interruptibility state of the calling thread and atomically return the previous interruptibility state.

Parameters

interrupt_state

(input,INT,4) is a variable for specifying the interrupt state to be set. The following constants defined in the BPXYCONS macro define the valid states. See "BPXYCONS — Map Constants" on page 417.

Constant

Description

PTHREAD_INTR_ENABLE#

Enables interruptibility, so new or pending cancellation requests against the target thread are acted upon according to the interruptibility type set by the pthread_setintrtype (BPX1PST) service.

PTHREAD_INTR_DISABLE#

Disables interruptibility, so cancellation requests against the target thread are held pending.

return_value

(output,INT,4) is a variable where the service returns the previous interrupt state, or -1 if the service did not complete successfully.

return_code

(output,INT,4) is a variable where the service stores the return code. A return code is returned only if *return_value* is -1.

reason_code

(output,INT,4) is a variable where the service stores the reason code. A reason code is returned only if *return_value* is -1.

Usage Notes

- 1. Setting the interruptibility state allows a user to control when cancellation requests sent by the BPX1PTB service are handled.
- 2. BPX1PSI and BPX1PST establish three interruptibility states:

Disabled

Cancellation requests are left pending.

Controlled

Cancellation requests are left pending until the next cancellation point is reached. Cancellation points are defined as:

- When the pthread_testintr (BPX1PTI) service is invoked.
- When a thread is placed in an unbounded wait during a call of an OpenExtensions service. Some examples of these types of calls are

- <u>"cond_timed_wait (BPX1CTW)</u> Suspend a Thread for a Limited Time or for an Event" on page 52
- "pause (BPX1PAS) Suspend a Process Pending a Signal" on page 197
- "sleep (BPX1SLP) Suspend Execution of a Process for an Interval of Time" on page 328
- "sigsuspend (BPX1SSU) Change the Signal Mask and Suspend the Thread Until a Signal Is Delivered" on page 324
- "sigwait (BPX1SWT) Wait for a Signal" on page 326.

Asynchronous

Cancellation requests can be delivered any time.

- 3. The default interrupt state for newly created threads and the initial thread is PTHREAD_INTR_ENABLE#.
- 4. The default interrupt type for newly created threads and the initial thread is PTHREAD_INTR_CONTROLLED#.
- 5. The interrupt types of controlled and asynchronous are set with the pthread_setintrtype (BPX1PST) service. See "pthread_setintrtype (BPX1PST) Examine and Change Interrupt Type" on page 219. These states are acted upon only if thread interruption is enabled. If a cancellation request is pending and the interrupt state or type is set to allow asynchronous cancellation requests, the thread is canceled before control is returned to the invoker.

Example

CA

The following code examines and changes the interrupt state of the calling thread. This example follows the rules of reentrancy. For linkage information, see <u>Appendix D</u>, "Reentrant and Nonreentrant Linkage Examples," on page 551.

ALL.	BPX1PSI, (INTRSTATE,	Examine and change interrupt state Input: Interrupt state BPXYCONS	
	· · ·		T
	RETVAL,	Return value: 0 or -1	+
	RETCODE,	Return code	+
	RSNCODE),	Reason code	+
	VL,MF=(E,PLIST)		-

Return Codes and Reason Codes

This service can return the following return code:

EINVAL One of the parameters contains a value that is not valid.

For a complete list of return codes for OpenExtensions callable services, see <u>Appendix A</u>, "Return Codes," <u>on page 487</u>. For a complete list of reason codes for OpenExtensions callable services, with explanations and required actions, see Appendix B, "Reason Codes," on page 495.

Related Services

- "pthread_cancel (BPX1PTB) Cancel a Thread" on page 201
- "pthread_setintrtype (BPX1PST) Examine and Change Interrupt Type" on page 219
- "pthread_testintr (BPX1PTI) Cause a Cancellation Point to Occur" on page 221.

pthread_setintrtype (BPX1PST) — Examine and Change Interrupt Type

BPX1PST

interrupt_type return_value return_code reason_code

Purpose

Use the pthread_setintrtype (BPX1PST) service to set the interruptibility type of the calling thread and atomically return the previous interruptibility type.

Parameters

interrupt_type

(input,INT,4) is a variable for specifying the interrupt type to be set. The following constants defined in the BPXYCONS macro define the valid states.

Constant

Description

PTHREAD_INTR_ASYNCHRONOUS#

When interruptibility is enabled, cancellation requests can be acted upon any time.

PTHREAD_INTR_CONTROLLED#

When interruptibility is enabled, cancellation requests are held pending until a cancellation point is reached. See the usage notes for the definition of cancellation points.

return_value

(output,INT,4) is a variable where the service returns the previous interrupt type, or -1 if the service did not complete.

return_code

(output,INT,4) is a variable where the service stores the return code. A return code is returned only if *return_value* is -1.

reason_code

(output,INT,4) is a variable where the service stores the reason code. A reason code is returned only if *return_value* is -1.

Usage Notes

- 1. The default interrupt type for newly created threads and the initial thread is PTHREAD_INTR_CONTROLLED#. If a cancellation request is pending and the interrupt state is set to PTHREAD_INTR_ASYNCHRONOUS#, the cancellation request is acted upon before control is returned to the invoker.
- 2. For more information on controlling cancellation requests, see the usage notes for <u>"pthread_setintr</u> (BPX1PSI) Examine and Change Interrupt State" on page 217.

Example

The following code examines and changes the interrupt type of the calling thread. This example follows the rules of reentrancy. For linkage information, see <u>Appendix D</u>, "Reentrant and Nonreentrant Linkage Examples," on page 551.

CALL	BPX1PST, (INTRTYPE,	Examine and change interrupt type Input: Interrupt type BPXYCONS	
			+
	RETVAL,	Return value: 0 or -1	+
	RETCODE,	Return code	+
	RSNCODE),	Reason code	+
	VL,MF=(E,PLIST)		-

Return Codes and Reason Codes

This service can return the following return code:

Return Code	Explanation	
-------------	-------------	--

EINVAL One of the parameters contains a value that is not valid.

For a complete list of return codes for OpenExtensions callable services, see <u>Appendix A</u>, "Return Codes," <u>on page 487</u>. For a complete list of reason codes for OpenExtensions callable services, with explanations and required actions, see <u>Appendix B</u>, "Reason Codes," on page 495.

Related Services

- "pthread_cancel (BPX1PTB) Cancel a Thread" on page 201
- "pthread_setintr (BPX1PSI) Examine and Change Interrupt State" on page 217
- "pthread_testintr (BPX1PTI) Cause a Cancellation Point to Occur" on page 221.

pthread_testintr (BPX1PTI) - Cause a Cancellation Point to Occur

BPX1PTI

return_value return_code reason_code

Purpose

Use the pthread_testintr (BPX1PTI) service to cause a cancellation point to occur. If a cancellation request is pending, the pending request is acted upon before this service returns.

Parameters

return_value

(output,INT,4) is a variable where the service returns a 0 if the thread did not have any pending cancellation requests, or -1 if the service did not complete (the cancellation request was not tested).

return_code

(output,INT,4) is a variable where the service stores the return code. A return code is returned only if *return_value* is -1.

reason_code

(output,INT,4) is a variable where the service stores the reason code. A reason code is returned only if *return_value* is -1.

Usage Notes

- 1. If a cancellation request is pending at the time of the invocation of this service, control is not returned.
- 2. Invoking the pthread_testintr service does not affect the interrupt state or type.
- 3. For more information on using this service, see the usage notes for <u>"pthread_setintr (BPX1PSI)</u> Examine and Change Interrupt State" on page 217.

Example

The following code causes a cancellation point to occur. This example follows the rules of reentrancy. For linkage information, see Appendix D, "Reentrant and Nonreentrant Linkage Examples," on page 551.

CALL BPX1PTI, (RETVAL, RETCODE, RSNCODE), VL,MF=(E,PLIST)

Cause an interrupt point to occur + Return value: 0 or -1 + Return code + Reason code +

Return Codes and Reason Codes

For a complete list of return codes for OpenExtensions callable services, see <u>Appendix A</u>, "Return Codes," <u>on page 487</u>. For a complete list of reason codes for OpenExtensions callable services, with explanations and required actions, see <u>Appendix B</u>, "Reason Codes," on page 495.

Related Services

- "pthread_cancel (BPX1PTB) Cancel a Thread" on page 201
- "pthread_setintr (BPX1PSI) Examine and Change Interrupt State" on page 217

• "pthread_setintrtype (BPX1PST) — Examine and Change Interrupt Type" on page 219.

queue_interrupt (BPX1SPB) — Return the Last Interrupt Delivered

BPX1SPB

return_value return_code reason_code

Purpose

Use the queue_interrupt (BPX1SPB) service to return the last interrupt delivered to the signal interface routine (SIR) back to the OpenExtensions kernel. The interrupt can be a signal, a cancellation request, or a quiesce request.

Parameters

return_value

(output,INT,4) is a variable where the function returns 0 if it has permission to return the specified interrupt for delivery at the next kernel call. If no interrupt is returned, -1 is returned.

return_code

(output,INT,4) is a variable where the service stores the return code. A return code is returned only if *return_value* is -1.

reason_code

(output,INT,4) is a variable where the service stores the reason code. A reason code is returned only if *return_value* is -1.

Usage Notes

- 1. The the data mapped by the PPSD will be used by the queue_interrupt service and, therefore, should not be modified by the invoker as this may result in an EINVAL.
- 2. The queue_interrupt service will return the interrupt back to the OpenExtensions kernel and restore the signal blocking mask to its pre-interrupt state. The interrupt will then be delivered to this thread upon the next syscall invocation.

Characteristics and Restrictions

The intended use of the queue_interrupt (BPX1SPB) service is from the signal interface routine specified on <u>"cmssigsetup (BPX1MSS) — Set Up CMS Signals" on page 40</u>. Although the queue_interrupt service can be used anywhere, all signals must be blocked and the task must have setup signals by invoking the cmssigsetup service before calling queue_interrupt. See <u>Appendix E</u>, <u>"The Relationship of</u> OpenExtensions Signals to Callable Services," on page 557.

Return Codes and Reason Codes

This service can return the following return codes:

Return Code Explanation

EINVAL

The value of Signal in the PPSD at the time this service was invoked was an unsupported signal. Either there was a storage overlay in the PPSD, or no signal was ever delivered to this task.

Return CodeExplanationEPERMThe caller does not have permission to return the interrupt now. All signals
must be blocked, and the task must invoke cmssigsetup (BPX1MSS) before
the queue_interrupt service is invoked.
Consult the reason code to determine the exact reason the error
occurred. The following reason codes can accompany this return code:
JRSignalsNotBlocked and JRNotSigsetup.

The following code uses the queue_interrupt to return the last signal delivered to the signal interface routine (SIR). This example follows the rules of reentrancy. For linkage information, see <u>Appendix D</u>, "Reentrant and Nonreentrant Linkage Examples," on page 551.

CALL	BPX1SPB, (RETVAL,	Queue the signal Return value: 0 or -1	+++
	RETCODE,	Return code	+
	RSNCODE),	Reason code	+
	VL,MF=(E,PLIST)		

For a complete list of return codes for OpenExtensions callable services, see <u>Appendix A</u>, "<u>Return Codes</u>," <u>on page 487</u>. For a complete list of reason codes for OpenExtensions callable services, with explanations and required actions, see <u>Appendix B</u>, "Reason Codes," on page 495.

Related Services

- "cmssigsetup (BPX1MSS) Set Up CMS Signals" on page 40
- "pthread_cancel (BPX1PTB) Cancel a Thread" on page 201.

quiesce_threads (BPX1PTQ) — Quiesce Threads in a Process

BPX1PTQ

quiesce_type user_data return_value return_code reason_code

Purpose

Use the quiesce_threads (BPX1PTQ) service to perform one of the following functions:

- Synchronously quiesce the initial thread of the process and all threads created with the pthread_create (BPX1PTC) service
- · Query the thread environment in the current process

Parameters

quiesce_type

(input,INT,4) is a variable for specifying one of the following values to indicate the type of function to be performed:

QUIESCE_TERM

Quiesce the initial thread and all threads created with pthread_create, allowing the signal interface routine to receive control when the quiesce request is delivered.

QUIESCE_FORCE

Quiesce the initial thread and all threads created with pthread_create, not allowing the signal interface routine to receive control when the quiesce request is delivered.

QUIESCE_QUERY

Count the number of POSIX threads in the current process, which includes the initial thread of the process and all threads created with pthread_create, and return the count in *return_value*.

The quiesce_type values are defined in the BPXYCONS macro. See <u>"BPXYCONS – Map Constants" on</u> page 417.

user_data

(input,CHAR,4) is a variable for specifying user data to be passed to the signal interface routine when the quiesce request is delivered.

return_value

(output,INT,4) is a variable where the service returns a value that depends on the *quiesce_type* specified:

• For QUIESCE_TERM or QUIESCE_FORCE:

-1

The caller asked to quiesce all threads in the current process, but all threads may not have been quiesced. For an explanation of the error, see the return code and reason code.

0

All threads in the current process are successfully quiesced.

• For QUIESCE_QUERY:

-1

The caller asked to query the number of threads in the process, but the request could not be completed. For an explanation of the error, see the return code and reason code.

1

The calling thread is the initial thread, and no threads created with pthread_create exist in the current process.

>1

This is the count of all the POSIX threads in the current process (the initial thread plus all threads created with pthread_create).

return_code

(output,INT,4) is a variable where the service stores the return code. A return code is returned only if *return_value* is -1.

reason_code

(output,INT,4) is a variable where the service stores the reason code. A reason code is returned only if *return_value* is -1.

Usage Notes

- Invoking quiesce_threads (BPX1PTQ) delivers a quiesce request to the initial thread and all threads created with pthread_create in the process. When *quiesce_type* is QUIESCE_TERM, the request is delivered to each thread by the signal interface routine (SIR), if the process is set up to intercept the quiesce request. If the process is not set up for quiesce request interception, or if *quiesce_type* is QUIESCE_FORCE, the CMS OpenExtensions kernel performs the quiesce request for each thread. For details on how to intercept quiesce requests, see <u>"cmssigsetup (BPX1MSS) – Set Up CMS Signals" on</u> page 40.
- 2. When quiescing threads before an exec (BPX1EXC) call, the quiesce_threads service should be invoked from the exec user exit. This invocation allows the probable success of the exec to be determined before all other threads in the process are quiesced.
- 3. The quiesce_threads service should be invoked before an _exit (BPX1EXI) call to prevent the other threads in the process from receiving an asynchronous abend. The quiesce_threads service ends the other threads in the CMS OpenExtensions kernel, preventing them from being asynchronously abended at an unknown point.
- 4. The quiesce_threads service posts all threads that are in pthread_exit_and_get (BPX1PTX) waiting for more work. The pthread_exit_and_get service returns to the invoker with a -1 return value. The invoker can then clean up the related resources before the normal end of the thread.

Example

The following code terminates all other pthreads in the caller's process. This example follows the rules of reentrancy. For linkage information, see <u>Appendix D</u>, "Reentrant and Nonreentrant Linkage Examples," on page 551. For the data structure, see "BPXYCONS – Map Constants" on page 417.

CALL	BPX1PTQ,	pthread_quiesce	+
	(=A(QUIESCE_TERM),	Input: Quiesce type	BPXYCONS +
	=A(0),	Input: User data - Catch	data PPSD+
	RETVAL,	Return value: 0 or -1	+
	RETCODE,	Return code	+
	RSNCODE,	Reason code	+
	VL,MF=(E,PLIST)		

Return Codes and Reason Codes

This service can return one of the following return codes:

Return Code	Explanation
ECMSERR	A CMS environment or internal error has occurred.
	Consult the reason code to determine the exact reason the error occurred. The following reason code can accompany this return code: JRQuiesceInProgress.

Return Code	Explanation
EINTR	The quiesce was interrupted by a signal before all threads were quiesced.
EINVAL	The value specified for <i>quiesce_type</i> was incorrect.
	Consult the reason code to determine the exact reason the error occurred. The following reason code can accompany this return code: JRQuiesceTypeInvalid.

For a complete list of return codes for OpenExtensions callable services, see <u>Appendix A</u>, "<u>Return Codes</u>," <u>on page 487</u>. For a complete list of reason codes for OpenExtensions callable services, with explanations and required actions, see Appendix B</u>, "Reason Codes," on page 495.

Related Services

- "pthread_create (BPX1PTC) Create a Thread" on page 203
- "cmssigsetup (BPX1MSS) Set Up CMS Signals" on page 40.

read (BPX1RED) - Read from a File or Socket

BPX1RED

file_descriptor buffer_address buffer_ALET read_count return_value return_code reason_code

Purpose

Use the read (BPX1RED) service to read a specified number of bytes from a file or socket into a buffer that you provide.

Note: The read service is not related to the read shell command.

Parameters

file_descriptor

(input,INT,4) is a variable for specifying the file descriptor of the file or socket to be read. The file must be open.

buffer_address

(input,INT,4) is a variable for specifying the address of the buffer into which data is to be read.

buffer_ALET

(input,INT,4) is a variable for specifying the access list entry token (ALET) for the buffer.

Note: This parameter is ignored.

read_count

(input,INT,4) is a variable for specifying the number of bytes you want to read from the file or socket. This number must be less than or equal to the length of the buffer you provide for data to be read into.

return_value

(output,INT,4) is a variable where the service returns the number of bytes actually read (may be 0) if the request is successful, or -1 if it is not successful.

return_code

(output,INT,4) is a variable where the service stores the return code. A return code is returned only if *return_value* is -1.

reason_code

(output,INT,4) is a variable where the service stores the reason code. A reason code is returned only if *return_value* is -1.

Usage Notes

Access Time – A successful read updates the access time of the file read.

Origin of Bytes Read — If the file specified by *file_descriptor* is a regular file, or any other type of file where a seek operation is possible, bytes are read from the file offset associated with the file descriptor. A successful read increments the file offset by the number of bytes read.

For files where no seek operation is possible, there is no file offset associated with the file descriptor. Reading begins at the current position in the file. **Number of Bytes Read** — The value of *read_count* is not checked against any system limit, although a limit can be imposed by a high-level-language POSIX implementation.

When a read request completes, the *return_value* field shows the number of bytes actually read—a number less than or equal to the number specified as *read_count*. The following are some reasons why the number of bytes read might be less than the number of bytes requested:

- Fewer than the requested number of bytes remained in the file; the end of file was reached before *read_count* bytes were read.
- The service was interrupted by a signal after some but not all of the requested bytes were read. (If no bytes were read, the return value is set to -1 and an error is reported.)
- The file is a pipe, FIFO, or special file and fewer bytes than *read_count* specified were available for reading.

There are several reasons why a read request may complete successfully with no bytes read — that is, with *return_value* set to 0. For example, zero bytes are read in these cases:

- The service specified a *read_count* of zero.
- The starting position for the read was at or beyond the end of the file.
- The file being read is a FIFO file or a pipe, and no process has the pipe open for writing.
- The file being read is a terminal and a zero-length canonical file was read.

Nonblocking — If a process has a pipe open for writing with nonblocking specified, a request to read from the file ends with a return value of -1 and a "Resource temporarily unavailable" return code. But if nonblocking was not specified, the read request is blocked (does not return) until some data is written or the pipe is closed by all other processes that have the pipe open for writing.

Terminals operate this way too, except how they act depends on how they were opened. If the terminal is opened blocking, the reads are blocked if there is no data. If it is opened nonblocking, EAGAIN is returned if there is no data.

SIGTTIN Processing — This service causes signal **SIGTTIN** to be sent if all the following conditions are met:

- The process is attempting to read from its controlling terminal.
- The process is running in a background process group.
- The **SIGTTIN** signal is not blocked or ignored.
- The process group of the process is not orphaned.

If **SIGTTIN** has a handler, the handler gets control and the read ends with a return code of EINTR. If **SIGTTIN** is set to default, the process stops in the read and continues when the process is moved to the foreground.

Characteristics and Restrictions

If the file was opened by an authorized program, all subsequent reads and writes against the file must be issued from an authorized state.

Example

The following code reads 80 bytes from the specified file (FILEDESC) and place them in the area provided (BUFFERA). This example follows the rules of reentrancy. For linkage information, see <u>Appendix D</u>, "Reentrant and Nonreentrant Linkage Examples," on page 551.

LA ST	FILEDESC, R15,BUFFERA R15,BUFA BUFLENA,=F'80'	File descriptor Buffer Buffer address Read buffer length	
	, BPX1RED, (FILEDESC, BUFA,	Read from a file Input: File descriptor ->Buffer to read into	+ + +

PRIMARYALET,	Input:	Buffer	ALET +
BUFLENA,	Input:	Number	of bytes to read +
RETVAL,	Return	value:	0, -1, or char count+
RETCODE,	Return	code	+
RSNCODE),	Reason	code	+
VL,MF=(E,PLIST)			

Return Codes and Reason Codes

This service can return the following return codes:

Return Code	Explanation
EAGAIN	The file was opened with the nonblock option and data is not available to be read.
EBADF	The <i>file_descriptor</i> parameter does not contain the descriptor of an open file, or the file is not opened for read. The following reasons codes can accompany this return code: JRFileDesNotInUse, JRFileNotOpen.
EINTR	The service was interrupted by a signal before it could read any data.
EINVAL	The <i>read_count</i> parameter contains a value that is less than zero. The following reason code can accompany this return code: JRSocketCallParmError.
EIO	The process is in a background process group and is attempting to read from its controlling terminal. Either the process is ignoring or blocking the SIGTTIN signal, or the process group is orphaned.
ENOBUFS	A buffer could not be obtained.

For a complete list of return codes for OpenExtensions callable services, see <u>Appendix A</u>, "Return Codes," <u>on page 487</u>. For a complete list of reason codes for OpenExtensions callable services, with explanations and required actions, see <u>Appendix B</u>, "Reason Codes," on page 495.

Related Services

- "fcntl (BPX1FCT) Control Open File Descriptors" on page 88
- "lseek (BPX1LSK) Change the File Offset" on page 154
- "open (BPX10PN) Open a File" on page 181
- "pipe (BPX1PIP) Create an Unnamed Pipe" on page 199
- "write (BPX1WRT) Write to a File or Socket" on page 401

readdir (BPX1RDD) — Read an Entry from a Directory

BPX1RDD

directory_file_descriptor buffer_address buffer_ALET buffer_length return_value return_code reason_code

Purpose

Use the readdir (BPX1RDD) service to read multiple name entries from a directory.

Parameters

directory_file_descriptor

(input,INT,4) is a variable for specifying the directory file descriptor for the directory from which entries are to be read. This value was returned by the opendir (BPX10PD) callable service when the directory was opened.

buffer_address

(input,INT,4) is a variable for specifying the address of the buffer in which the service is to write the directory entries. The directory entries are mapped by the BPXYDIRE macro. See <u>"BPXYDIRE – Map</u> Directory Entries for the readdir Service" on page 420.

buffer_ALET

(input,INT,4) is a variable for specifying the access list entry token (ALET) for *buffer_address* that identifies the address space or data space where the buffer resides.

Note: This parameter is ignored in the OpenExtensions implementation.

buffer_length

(input,INT,4) is a variable for specifying the length in bytes of the buffer pointed to by *buffer_address*.

return_value

(output,INT,4) is a variable where the service returns the number of directory entries read into the buffer if the service is successful, or -1 if unsuccessful. A value of 0 indicates the end of the directory.

return_code

(output,INT,4) is a variable where the service stores the return code. A return code is returned only if *return_value* is -1.

reason_code

(output,INT,4) is a variable where the service stores the reason code. A reason code is returned only if *return_value* is -1.

Usage Notes

- 1. This interface differs from the POSIX C high-level-language interface in that it returns more than one directory entry, and it also returns the entries in the caller's buffer.
- 2. The buffer contains a variable number of variable-length directory entries. Only full entries are placed in the buffer, up to the buffer size specified, and the number of entries is returned.
- 3. Each directory entry returned has the following format:

entry_length

A 2-byte field that specifies the total length of the entry, including this field.

name_length

A 2-byte field that specifies the length of the following *member_name* field.

member_name

A character field of length name_length. This name is not null-terminated.

file_system_specific_data

If *name_length* + 4 = *entry_length*, this field is not present.

The entries are packed together, and the length fields are not aligned on any particular boundary.

- 4. The buffer returned by one call to the readdir (BPX1RDD) service must be used again on the next call to the readdir service to continue reading entries from where you left off. The buffer must not be altered between calls, unless the directory has been rewound.
- 5. The end of the directory is indicated in either of two ways:
 - A return_value of 0 entries is returned.
 - Some physical file systems may return a null name entry as the last entry in the caller's buffer. A null name entry has an *entry_length* of 4 and a *name_length* of 0.

Both conditions should be checked for by the caller of the readdir (BPX1RDD) service.

Example

The following code reads multiple name entries from the specified directory (DIRECTDES). This example follows the rules of reentrancy. For linkage information, see <u>Appendix D</u>, "Reentrant and Nonreentrant <u>Linkage Examples</u>," on page 551. For the data structure, see <u>"BPXYDIRE – Map Directory Entries for the readdir Service"</u> on page 420.

MVC LA ST MVC	DIRECTDES, R15,BUFFERA R15,BUFA BUFLENA,=F'1023'	Directory descriptor from opendia	r
CALL	BPX1RDD, (DIRECTDES, BUFA, PRIMARYALET, BUFLENA, RETVAL, RETCODE, RSNCODE), VL,MF=(E,PLIST)	Read entries from a directory Input: Directory file descriptor Output: ->buffer BPXYDIRE Input: buffer ALET Input: buffer size Return value: 0, -1, entries read Return code Reason code	+ +

Return Codes and Reason Codes

This service can return the following return codes:

Return Code	Explanation
EBADF	The <i>directory_file_descriptor</i> argument does not refer to an open directory.
EINVAL	The buffer is too small to contain any entries.

For a complete list of return codes for OpenExtensions callable services, see <u>Appendix A</u>, "<u>Return Codes</u>," <u>on page 487</u>. For a complete list of reason codes for OpenExtensions callable services, with explanations and required actions, see <u>Appendix B</u>, "<u>Reason Codes</u>," on page 495.

Related Services

- "closedir (BPX1CLD) Close a Directory" on page 36
- "opendir (BPX10PD) Open a Directory" on page 185

• <u>"rewinddir (BPX1RWD)</u> – Reposition a Directory Stream to the Beginning" on page 254.

read_external_link (BPX1RXL) — Read the Contents of a CMS External Link

BPX1RXL

link_name_length link_name buffer_length buffer_address return_value return_code reason_code

Purpose

Use the read_external_link (BPX1RXL) service to read the contents of a CMS external link into a buffer that you provide. The external link contains the data that was specified when the external link was defined by the create_external_link (BPX1ELN) service.

Parameters

link_name_length

(input,INT,4) is a variable for specifying the length of the *link_name* parameter.

link_name

(input,CHAR,*link_name_length*) is a variable for specifying the name of the external link to be read.

buffer_length

(input,INT,4) is a variable for specifying the length in bytes of the buffer pointed to by the *buffer_address* parameter.

buffer_address

(input,INT,4) is a variable for specifying the address of the buffer where the service is to return the contents of the external link.

return_value

(output,INT,4) is a variable where the service returns a count of the number of characters placed in the buffer if the request is successful, or -1 if it is not successful.

return_code

(output,INT,4) is a variable where the service stores the return code. A return code is returned only if *return_value* is -1.

reason_code

(output,INT,4) is a variable where the service stores the reason code. A reason code is returned only if *return_value* is -1.

Usage Notes

- 1. If the buffer supplied to BPX1RXL is too small to hold the contents of the external link, the contents are truncated to the length of the buffer (*buffer_length*). If the value returned in *return_value* is the length of the buffer, you can use the lstat (BPX1LST) service to determine the actual length of the external link. See <u>"lstat (BPX1LST) Get Status Information about a File or Symbolic Link by Path Name" on page 157.</u>
- 2. If *buffer_length* is specified as 0, the value returned in *return_value* is the number of bytes in the external link, and the buffer remains unchanged.

Example

The following code reads the contents of an external link named /u/dpt37/payroll into the buffer provided. This example follows the rules of reentrancy. For linkage information, see <u>Appendix D</u>, "Reentrant and Nonreentrant Linkage Examples," on page 551.

```
BUFFERB(19),=CL16'/u/dpt37/payroll'
BUFLENB,=F'16'
MVC
MVC
     R15,BUFFERA
R15,BUFA
LA
ST
MVC
     BUFLENA, =F'1023'
SPACE
CALL BPX1RXL
                            Read contents of an external link +
      (BUFLENB,
                           Input: Linkname length
                           Input: Link name
Input: Buffer size - 1023
      BUFFERB,
      BUFLENA,
                                                               +
      BUFA,
                            ->Buffer for external link
                                                               +
      RETVAL
                            Return value: 0, -1 or char count +
      RETCODE,
                            Return code
                                                               +
      RSNCODE),
                            Reason code
      VL,MF=(E,PLIST)
                             -----
```

Return Codes and Reason Codes

This service can return the following return codes:

Return Code	Explanation
EACCES	Search permission is denied for a component of the specified external link.
EINVAL	The file identified by <i>link_name</i> is not an external link, or there was a problem with the supplied buffer.
	Consult the reason code to determine the exact reason the error occurred. The following reason codes can accompany this return code: JRFileNotExtLink and JRRd1BuffLenInvalid.
ELOOP	A loop exists in the Mount External Links (MELs) encountered during resolution of the <i>link_name</i> argument, if more than eight MELs are detected.
ENAMETOOLONG	The <i>link_name</i> parameter is longer than 1023 characters, or some component of the link name is longer than 255 characters. CMS does not support name truncation.
ENOENT	No file named <i>link_name</i> was found.
	Consult the reason code to determine the exact reason the error occurred. The following reason code can accompany this return code: JRFileNotThere.
ENOTDIR	A component of the path prefix is not a directory.

For a complete list of return codes for OpenExtensions callable services, see <u>Appendix A</u>, <u>"Return Codes</u>," <u>on page 487</u>. For a complete list of reason codes for OpenExtensions callable services, with explanations and required actions, see <u>Appendix B</u>, <u>"Reason Codes</u>," <u>on page 495</u>.

Related Services

Other callable services related to this service is:

- "Istat (BPX1LST) Get Status Information about a File or Symbolic Link by Path Name" on page 157
- "symlink (BPX1SYM) Create a Symbolic Link to a Path Name" on page 345
- "unlink (BPX1UNL) Remove a Directory Entry" on page 379.

readlink (BPX1RDL) - Read the Value of a Symbolic Link

BPX1RDL

link_name_length link_name buffer_length buffer_address return_value return_code reason_code

Purpose

Use the readlink (BPX1RDL) service to read the contents of a symbolic link into a buffer that you provide. The symbolic link contains the path name that was specified when the symbolic link was defined by the symlink (BPX1SYM) service.

Parameters

link_name_length

(input,INT,4) is a variable for specifying the length of the *link_name* parameter.

link_name

(input,CHAR,*link_name_length*) is a variable for specifying the link name of the symbolic link to be read.

buffer_length

(input,INT,4) is a variable for specifying the length in bytes of the buffer pointed to by the *buffer_address* parameter.

buffer_address

(input,INT,4) is a variable for specifying the address of the buffer where the service is to return the value of the symbolic link. The value of the symbolic link is actually the path name that was specified when the symbolic link was created. The buffer must reside in the process's address space.

return_value

(output,INT,4) is a variable where the service returns a count of the number of characters placed in the buffer if the request is successful, or -1 if it is not successful.

return_code

(output,INT,4) is a variable where the service stores the return code. A return code is returned only if *return_value* is -1.

reason_code

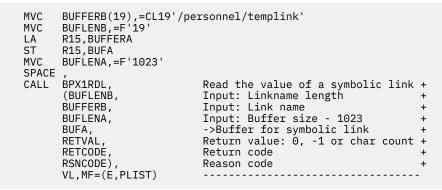
(output,INT,4) is a variable where the service stores the reason code. A reason code is returned only if *return_value* is -1.

Usage Notes

- 1. If the buffer supplied to readlink (BPX1RDL) is too small to contain the value of the symbolic link, the value is truncated to the length of the buffer (*buffer_length*). If the value returned is the length of the buffer, you can use the lstat (BPX1LST) service to determine the actual length of the symbolic link. See <u>"lstat (BPX1LST)</u> Get Status Information about a File or Symbolic Link by Path Name" on page 157.
- 2. If the *buffer_length* is 0, the value returned is the number of bytes in the symbolic link and the buffer remains unchanged.

Example

The following code reads the contents of symbolic link **/personnel/templink** into the buffer provided. This will be the path name that was specified when the symbolic link was defined. This example follows the rules of reentrancy. For linkage information, see <u>Appendix D</u>, "Reentrant and Nonreentrant Linkage Examples," on page 551.



Return Codes and Reason Codes

This service can return the following return codes:

Return Code	Explanation
EACCESS	Search permission is denied for a component of the path prefix.
EINVAL	The file named by <i>link_name</i> is not a symbolic link or there was a problem with the supplied buffer.
	Consult the reason code to determine the exact reason the error occurred. The following reason codes can accompany this return code: JRFileNotSymLink, and JRRdlBuffLenInvalid.
ELOOP	A loop exists in symbolic links encountered during resolution of the <i>link_name</i> argument. This error is issued if more than 8 symbolic links are detected in the resolution of <i>link_name</i> .
ENAMETOOLONG	The <i>link_name</i> parameter is longer than 1023 characters, or some component of the link name is longer than 255 characters. CMS does not support name truncation.
ENOENT	No file with the name specified by <i>link_name</i> was found.
	Consult the reason code to determine the exact reason the error occurred. The following reason code can accompany this return code: JRFileNotThere.
ENOTDIR	A component of the path prefix is not a directory.

For a complete list of return codes for OpenExtensions callable services, see <u>Appendix A, "Return Codes,"</u> <u>on page 487</u>. For a complete list of reason codes for OpenExtensions callable services, with explanations and required actions, see <u>Appendix B, "Reason Codes," on page 495</u>.

Related Services

Other callable services related to this service are:

- "Istat (BPX1LST) Get Status Information about a File or Symbolic Link by Path Name" on page 157
- "symlink (BPX1SYM) Create a Symbolic Link to a Path Name" on page 345
- "unlink (BPX1UNL) Remove a Directory Entry" on page 379.

readv (BPX1RDV) - Read Data and Store It in a Set of Buffers

BPX1RDV

socket_descriptor IOV_count IOV_structures IOV_ALET IOV_buffer_ALET return_value return_code reason_code

Purpose

Use the readv (BPX1RDV) service to read data from a socket and store it in a set of buffers.

Parameters

socket_descriptor

(input,INT,4) is a variable for specifying the descriptor of the socket.

IOV_count

(input,INT,4) is a variable for specifying the number of buffers that are pointed to by *IOV_structure*.

IOV_structures

(input,CHAR,*IOV_count* times length of BPXYIOV) is a variable for specifying the IOV structures that contain information about the buffers in which data is to be stored. The IOV structure is mapped by the BPXYIOV macro. See "BPXYIOV — Map the I/O Vector Structure" on page 430.

IOV_ALET

(input,INT,4) is a variable for specifying the access list entry token (ALET) for *IOV_structures*.

Note: This parameter is ignored.

IOV_buffer_ALET

(input,INT,4) is a variable for specifying the ALET for the buffers that are pointed to by IOV_structures.

Note: This parameter is ignored.

return_value

(output,INT,4) is a variable where the service returns the number of bytes that were read into the buffers if the request is successful, or -1 if it is not successful.

return_code

(output,INT,4) is a variable where the service stores the return code. A return code is returned only if *return_value* is -1.

reason_code

(output,INT,4) is a variable where the service stores the reason code. A reason code is returned only if *return_value* is -1.

Usage Notes

Socket Files — When used for datagram sockets, this service returns the entire datagram that was sent, providing that the datagram fits into the specified buffers. The excess is discarded. For stream sockets, data is not discarded. Multiple invocations of readv may be needed to return all the data.

Access Time - A successful read updates the access time of the socket read.

Number of Bytes Read — The number of bytes requested for reading is not checked against any system limit, although a limit can be imposed by a high-level-language POSIX implementation.

When a read request completes, the *return_value* field shows the number of bytes actually read — a number less than or equal to the number of bytes that were requested. The following are some reasons why the number of bytes read might be less than the number of bytes requested:

- Fewer than the requested number of bytes remained in the socket; the end of socket was reached before all requested bytes were read.
- The service was interrupted by a signal after some but not all of the requested bytes were read. (If no bytes were read, the return value is set to -1 and an error is reported.)

A read request may complete successfully with no bytes read — that is, with *return_value* set to 0. This can occur if the service specified that zero bytes are to be read.

SIGTTIN Processing — This service causes signal **SIGTTIN** to be sent if all the following conditions are met:

- The process is running in a background process group.
- The **SIGTTIN** signal is not blocked or ignored.
- The process group of the process is not orphaned.

If **SIGTTIN** has a handler, the handler gets control and the read ends with a return code of EINTR. If **SIGTTIN** is set to default, the process stops in the read and continues when the process is moved to the foreground.

Example

The following code issues a readv for a socket. SOCKDESC was returned previously from a call to either socket (BPX1SOC) or accept (BPX1ACP). This example follows the rules of reentrancy. For linkage information, see Appendix D, "Reentrant and Nonreentrant Linkage Examples," on page 551. For the data structures, see <u>"BPXYSOCK – Map the SOCKADDR Structure and Constants for Socket-Related Services</u>" on page 465 and "BPXYIOV – Map the I/O Vector Structure" on page 430.

SPACE	1		
LA	R2,BUFFERA		
ST	R2,IOV_BASE		
LA	R2,L'BUFFERA		
ST	R2,IOV LEN		
CALL	BPX1RDV,	Read into a vector of buffers	+
	(SOCKDESC,	Input: Socket Descriptor	+
	=A(1),	Input: Number of elements in iov	+
	IOV,	Input: Iov containing info	+
	PRIMARYALET,	Input: Alet where iov resides	+
	PRIMARYALET,	Input: Alet of buffers for data	+
	RETVAL,	Return value: Num bytes or -1	+
	RETCODE,	Return code	+
	RSNCODE),	Reason code	+
	VL,MF=(E,PLIST)		-

Return Codes and Reason Codes

This service can return the following return codes:

Return Code	Explanation
EAGAIN	The socket is marked nonblocking, and no data is waiting to be read.
EBADF	An incorrect file descriptor was specified. The following reason codes can accompany this return code: JRFileDesNotInUse, JRFileNotOpen, JRRFileWrOnly, JRWFileRdOnly.
EINTR	A signal interrupted the readv function before any data was available.

Return Code	Explanation
EINVAL	One of the input parameters was incorrect. The following reason codes can accompany this return code: JRBytes2RWZero, JROutOfRange, JRSocketCallParmError.
EIO	The process is in a background process group and is attempting to read from its controlling terminal. However, TOSTOP is set, the process is neither ignoring nor blocking SIGTTIN signals, and the process group of the process is orphaned. This can happen, for example, if a background job tries to write to the terminal after the user has logged off.
ENOBUFS	A buffer could not be obtained.
ENOTSOCK	socket_descriptor is a valid file descriptor, but not a socket.
ESHUTDOWN	There is no data to read on the socket, and it has been shut down for reading. For AF_INET or AF_INET6, 0 is returned instead of recognizing this error.

For a complete list of return codes for OpenExtensions callable services, see <u>Appendix A</u>, "<u>Return Codes</u>," <u>on page 487</u>. For a complete list of reason codes for OpenExtensions callable services, with explanations and required actions, see <u>Appendix B</u>, "Reason Codes," on page 495.

Related Service

Another callable service related to this service is:

• "writev (BPX1WRV) - Write Data from a Set of Buffers" on page 404

realpath (BPX1RPH) — Find the Absolute Path Name

BPX1RPH

relative_pathname_length relative_pathname_buffer absolute_pathname_length absolute_pathname_buffer return_value return_code reason_code

Purpose

Use the realpath (BPX1RPH) service to determine the absolute path name for a relative path name. Any dot (.) or dot dot (..) components, symbolic links, or mount external links included in the relative path name input are resolved in the absolute path name output.

Parameters

relative_pathname_length

(input,INT,4) is a variable for specifying the length of the *relative_pathname_buffer* parameter.

relative_pathname_buffer

(input,CHAR,*relative_pathname_length*) is a variable for specifying a relative path name. See "Understanding Byte File System (BFS) Path Name Syntax" on page 6.

absolute_pathname_length

(input/output,INT,4) is a variable for specifying, on input, the length of the *absolute_pathname_buffer* parameter. If 0 is specified, the length of the buffer is assumed to be PATH_MAX plus null (1024 bytes).

On output, this parameter contains the length of the path name returned in the *absolute_pathname_buffer* parameter.

absolute_pathname_buffer

(output,CHAR,*absolute_pathname_length*) is a variable where the service returns the absolute path name.

return_value

(output,INT,4) is a variable where the service returns 0 if the request completes successfully, or -1 if the request is not successful.

return_code

(output,INT,4) is a variable where the service stores the return code. A return code is returned only if *return_value* is -1.

reason_code

(output,INT,4) is a variable where the service stores the reason code. A reason code is returned only if *return_value* is -1.

Example

The following code finds the absolute path name for relative path name **../symlink1/data.file**. For linkage information, see Appendix D, "Reentrant and Nonreentrant Linkage Examples," on page 551.

```
MVC BUFLENA,=F'21'
```

MVC BUFFERA(11),=CL21'../symlink1/data.file'

MVC	BUFLENB,=F'0'	Buffer length = PATH_MAX + null	
SPACE	,		
CALL	BPX1RPH,	Find absolute pathname	+
	(BUFLENA,	Input: Relative pathname length	+
	BUFFERA,	Input: Relative pathname	+
	BUFLENB,	Input/output: Abs. pathname length	า+
	BUFFERB,	Output: Absolute pathname	+
	RETVAL,	Return value: 0 or -1	+
	RETCODE,	Return code	+
	RSNCODE),	Reason code	+
	VL,MF=(E,PLIST)		-

Return Codes and Reason Codes

This service can return the following return codes:

Return Code	Explanation
EINVAL	One of the input parameters is not valid.
ENOENT	The BFS object does not exist.
ERANGE	The output buffer is too small to hold the absolute path name.

For a complete list of return codes for OpenExtensions callable services, see <u>Appendix A</u>, "Return Codes," <u>on page 487</u>. For a complete list of reason codes for OpenExtensions callable services, with explanations and required actions, see <u>Appendix B</u>, "Reason Codes," on page 495.

recv (BPX1RCV) - Receive Data on a Socket and Store It in a Buffer

BPX1RCV

socket_descriptor buffer_length buffer buffer_ALET flags return_value return_code reason_code

Purpose

Use the recv (BPX1RCV) service to receive data on a socket and store it in a buffer. If no messages are available at the socket, the service either waits for a message to arrive, or fails with the EWOULDBLOCK return code, depending on whether the socket has been defined as blocking or nonblocking.

Parameters

socket_descriptor

(input,INT,4) is a variable for specifying the descriptor of the socket.

buffer_length

(input,INT,4) is a variable for specifying the length of the *buffer* parameter.

buffer

(output,CHAR,*buffer_length*) is a variable where the service stores the received data.

buffer_ALET

(input,INT,4) is a variable for specifying the access list entry token (ALET) for *buffer*.

Note: This parameter is ignored.

flags

(input,INT,4) is a variable for specifying information about how the data is to be received. This field is mapped by the BPXYMSGF macro. See "BPXYMSGF — Map the Message Flags" on page 441.

return_value

(output,INT,4) is a variable where the service returns one of the following:

- The number of bytes received into the buffer, if the request is successful.
- 0, indicating the connection is closed.
- -1, if the request is not successful.

return_code

(output,INT,4) is a variable where the service stores the return code. A return code is returned only if *return_value* is -1.

reason_code

(output,INT,4) is a variable where the service stores the reason code. A reason code is returned only if *return_value* is -1.

Usage Note

The recv callable service applies only to connected sockets. It can be used with datagram or stream sockets. For datagram sockets, the recv service returns the entire datagram that was sent, providing that the datagram fits into the specified buffers. The excess is discarded. For stream sockets, data is not discarded. Multiple invocations of the recv service may be needed to return all the data.

Example

The following code issues a recv for a socket. SOCKDESC was returned previously from a call to either socket (BPX1SOC) or accept (BPX1ACP). This example follows the rules of reentrancy. For linkage information, see Appendix D, "Reentrant and Nonreentrant Linkage Examples," on page 551. For the data structures, see <u>"BPXYSOCK – Map the SOCKADDR Structure and Constants for Socket-Related Services</u>" on page 465 and <u>"BPXYMSGF – Map the Message Flags</u>" on page 441.

SPACE	1		
CALL	BPX1RCV,	Receive data on from a socket	+
	(SOCKDESC,	Input: Socket Descriptor	+
	=A(L'BUFFERA),	Input: Length of input buffer	+
	BUFFERA,	Input: Address of input buffer	+
	PRIMARYALET,	Input: Alet of input buffer	+
	MSG_FLAGS,	Input: Flags	+
	RETVAL,	Return value: Num bytes, 0, or -1	+
	RETCODE,	Return code	+
	RSNCODE),	Reason code	+
	VL,MF=(E,PLIST)		

Return Codes and Reason Codes

CDACE

This service can return the following return codes:

Return Code	Explanation
EBADF	An incorrect file descriptor was specified. The following reason codes can accompany this return code: JRFileDesNotInUse, JRFileNotOpen.
EINTR	A signal interrupted the service before any data was available.
EINVAL	The socket is marked shutdown for read.
EIO	There has been a network or transport failure. The following reason code can accompany this return code: JRPrevSockError.
ENOBUFS	A buffer could not be obtained.
ENOTCONN	A receive was attempted on a connection-oriented socket that is not connected. For AF_INET or AF_INET6, 0 is returned instead of recognizing this error.
ENOTSOCK	<i>socket_descriptor</i> does not refer to a valid socket descriptor. The following reason code can accompany this return code: JRMustBeSocket.
ESHUTDOWN	There is no data to read on the socket, and it has been shut down for reading. For AF_INET or AF_INET6, 0 is returned instead of recognizing this error.
EWOULDBLOCK	The socket is marked nonblocking, and no data is waiting to be received.

For a complete list of return codes for OpenExtensions callable services, see <u>Appendix A</u>, "Return Codes," <u>on page 487</u>. For a complete list of reason codes for OpenExtensions callable services, with explanations and required actions, see <u>Appendix B</u>, "Reason Codes," on page 495.

Related Service

Another callable service related to this service is:

• "send (BPX1SND) — Send Data on a Socket" on page 277

recvfrom (BPX1RFM) — Receive Data from a Socket and Store It in a Buffer

BPX1RFM

socket_descriptor buffer_length buffer buffer_ALET flags sockaddr_length sockaddr return_value return_code reason_code

Purpose

Use the recvfrom (BPX1RFM) service to receive data on a socket and store it in a buffer. It can be used by an application program to receive data from sockets. When no data is available at the socket, the service either waits for data to arrive, or returns an EWOULDBLOCK return code, depending on whether the socket is defined as blocking or nonblocking.

Parameters

socket_descriptor

(input,INT,4) is a variable for specifying the descriptor of the socket.

buffer_length

(input,INT,4) is a variable for specifying the length of the *buffer* parameter.

buffer

(output,CHAR, *buffer_length*) is a variable for the buffer where the service stores the received data.

buffer_ALET

(input,INT,4) is a variable for specifying the access list entry token (ALET) for *buffer*.

Note: This parameter is ignored.

flags

(input,INT,4) is a variable for specifying information about how the data is to be received. This field is mapped by the BPXYMSGF macro. See "BPXYMSGF — Map the Message Flags" on page 441.

sockaddr_length

(input/output,INT,4) is a variable for specifying the length of the *sockaddr* parameter. This value should be large enough to accommodate the maximum length of the SOCKADDR structure to be returned in *sockaddr*, but less than 4096 bytes (4KB). On output, the service updates this field with the size of the data returned in *sockaddr*.

sockaddr

(output,INT,*sockaddr_length*) is a variable where the service returns the SOCKADDR structure containing the socket address of the sender of the data. This field is mapped by the BPXYSOCK macro. See <u>"BPXYSOCK – Map the SOCKADDR Structure and Constants for Socket-Related Services</u>" on page 465.

return_value

(output,INT,4) is a variable where the service returns the number of bytes received into the buffer if the request is successful, or -1 if it is not successful.

return_code

(output,INT,4) is a variable where the service stores the return code. A return code is returned only if *return_value* is -1.

reason_code

(output,INT,4) is a variable where the service stores the reason code. A reason code is returned only if *return_value* is -1.

Usage Note

The recvfrom callable service can be used with datagram or stream sockets. For datagram sockets, it returns the entire datagram that was sent, providing that the datagram fits into the specified buffer. The excess is discarded. For stream sockets, data is not discarded. Multiple invocations of recvfrom may be needed to return all the data.

Example

The following code issues a recv from a socket. SOCKDESC was returned from a previous call to either socket (BPX1SOC) or accept (BPX1ACP). This example follows the rules of reentrancy. For linkage information, see Appendix D, "Reentrant and Nonreentrant Linkage Examples," on page 551. For the data structures, see <u>"BPXYSOCK – Map the SOCKADDR Structure and Constants for Socket-Related Services</u>" on page 465 and "BPXYMSGF – Map the Message Flags" on page 441.

SPACE	, MSG FLAGS4,MSG PEEK		
	BPXIRFM,	Read from a socket	+
	(SOCKDESC,	Input: Socket Descriptor	+
	=A(L'BUFFERA),	Input: Length of the buffer	+
	BUFFERA,	Output: The data buffer	+
	PRIMARYALET,	Input: Alet of the buffer	+
	MSG FLAGS,	Input: Flags	+
	=A(L'SOCKADDR),	Input: Length of the socket addr	+
	SOCKADDR,	Output: The socket address	+
	RETVAL,	Return value: Num bytes or -1	+
	RETCODÉ,	Return code	+
	RSNCODE),	Reason code	+
	VL,MF=(E,PLIST)		-

Return Codes and Reason Codes

This service can return the following return codes:

Return Code	Explanation
EBADF	An incorrect file descriptor was specified. The following reason codes can accompany this return code: JRFileDesNotInUse, JRFileNotOpen.
EINTR	A signal interrupted the recvfrom function before any data was available.
EINVAL	One of the input parameters was incorrect. The following reason code can accompany this return code: JRSocketCallParmError.
EIO	There was an I/O error. The following reason code can accompany this return code: JRPrevSockError.
ENOBUFS	A buffer could not be obtained.
ENOTCONN	A receive was attempted on a connection-oriented socket that is not connected. For AF_INET, 0 is returned instead of recognizing this error.
ENOTSOCK	<i>socket_descriptor</i> does not refer to a valid socket descriptor. The following reason code can accompany this return code: JRMustBeSocket.

Return Code	Explanation
ESHUTDOWN	There is no data to read on the socket, and it has been shut down for reading. For AF_INET or AF_INET6, 0 is returned instead of recognizing this error.
EWOULDBLOCK	The socket is marked nonblocking, and no data is waiting to be read.

For a complete list of return codes for OpenExtensions callable services, see <u>Appendix A</u>, "Return Codes," <u>on page 487</u>. For a complete list of reason codes for OpenExtensions callable services, with explanations and required actions, see <u>Appendix B</u>, "Reason Codes," on page 495.

Related Services

Another callable service related to this service is:

• "sendto (BPX1STO) — Send Data on a Socket" on page 283

recvmsg (BPX2RMS) — Receive Messages on a Socket and Store Them in Message Buffers

BPX2RMS

socket_descriptor message_header flags IOV_ALET IOV_buffer_ALET return_value return_code reason_code

Purpose

Use the recvmsg (BPX2RMS) service to receive messages on a socket and store them in a set of buffers. The socket can be either connected or unconnected. If no messages are available at the socket, the service either waits for a message to arrive or returns an EWOULDBLOCK return code, depending on whether the socket has been defined as blocking or nonblocking.

Parameters

socket_descriptor

(input,INT,4) is a variable for specifying the descriptor of the socket.

message_header

(input,CHAR,length of BPXYMSGH) is a variable for specifying the message header. This field is mapped by the BPXYMSGH macro. A message header contains a pointer to an I/O vector structure, which contains information about the buffers into which the messages are to be received, and a pointer to a SOCKADDR structure containing the socket address of the sender of the data. The I/O vector structure is mapped by the BPXYIOV macro. See <u>"BPXYMSGH – Map the Message Headers"</u> on page 443 and <u>"BPXYIOV – Map the I/O Vector Structure" on page 430</u>. The SOCKADDR structure is mapped by the BPXYSOCK macro. See <u>"BPXYSOCK – Map the SOCKADDR Structure and Constants</u> for Socket-Related Services" on page 465 for information on the BPXYSOCK macro.

flags

(input,INT,4) is a variable for specifying information about how the data is to be received. This field is mapped by the BPXYMSGF macro. See "BPXYMSGF — Map the Message Flags" on page 441.

IOV_ALET

(input,INT,4) is a variable for specifying the access list entry token (ALET) for the I/O vector (IOV) structure specified in *message_header*.

Note: This parameter is ignored.

IOV_buffer_ALET

(input,INT,4) is a variable for specifying the ALET for the buffers that are pointed to by the IOV structure in *message_header*.

Note: This parameter is ignored.

return_value

(output,INT,4) is a variable where the service returns the number of bytes read into the buffers if the request is successful, or -1 if it is not successful.

return_code

(output,INT,4) is a variable where the service stores the return code. A return code is returned only if *return_value* is -1.

reason_code

(output,INT,4) is a variable where the service stores the reason code. A reason code is returned only if *return_value* is -1.

Usage Note

The BPX2RMS call supersedes the BPX1RMS call, which is still available for migration purposes only.

Example

*

The following code issues a recvmsg for a socket. SOCKDESC was returned from a previous call to either socket (BPX1SOC) or accept (BPX1ACP). This example follows the rules of reentrancy. For linkage information, see Appendix D, "Reentrant and Nonreentrant Linkage Examples," on page 551. For the data structures, see <u>"BPXYSOCK – Map the SOCKADDR Structure and Constants for Socket-Related Services"</u> on page 465, <u>"BPXYMSGF – Map the Message Flags" on page 441, "BPXYMSGH – Map the Message Headers" on page 443, and "BPXYIOV – Map the I/O Vector Structure" on page 430.</u>

SPACE XC LA ST LA ST LA ST LA ST LA ST	MSGH, MSGH R2,SOCKADDR R2,MSGHNAMEPTR R2,SOCK#LEN+SOCK_SUN# R2,MSGHNAMELEN R2,IOV R2,MSGHIOVPTR MSGHIOVNUM,1 R2,BUFFERA R2,IOV_BASE R2,L'BUFFERA	Clear msgh Store the address of sockaddr LEN	
CALL	BPX2RMS, (SOCKDESC, MSGH, MSG_FLAGS, PRIMARYALET, PRIMARYALET, RETVAL, RETCODE, RSNCODE), VL,MF=(E,PLIST)	Receive a message from a socket Input: Socket Descriptor Input: Address of BPXYMSGH Input: Flags Input: Alet of the iov Input: Alet of the buffers in iov Return value: Num bytes or -1 Return code Reason code	+ + + + + + + + + + + + + + + + + + + +

Return Codes and Reason Codes

This service can return the following return codes:

Return Code	Explanation
EBADF	An incorrect file descriptor was specified. The following reason codes can accompany this return code: JRFileDesNotInUse, JRFileNotOpen.
EINTR	A signal interrupted the recvmsg service before any data was available.
EINVAL	One of the input parameters was incorrect. The following reason codes can accompany this return code: JROutOfRange, JRSocketCallParmError.
EIO	There was an I/O error. The following reason code can accompany this return code: JRPrevSockError.
ENOBUFS	A buffer could not be obtained.
ENOTCONN	A receive was attempted on a connection-oriented socket that is not connected. For AF_INET, 0 is returned instead of recognizing this error.

Return Code	Explanation
ENOTSOCK	<i>socket_descriptor</i> does not refer to a valid socket descriptor. The following reason code can accompany this return code: JRMustBeSocket.
ESHUTDOWN	There is no data to read on the socket, and it has been shut down for reading. For AF_INET or AF_INET6, 0 is returned instead of recognizing this error.
EWOULDBLOCK	The socket is marked nonblocking, and no data is waiting to be read.

For a complete list of return codes for OpenExtensions callable services, see <u>Appendix A</u>, "Return Codes," <u>on page 487</u>. For a complete list of reason codes for OpenExtensions callable services, with explanations and required actions, see Appendix B, "Reason Codes," on page 495.

Related Service

Another callable service related to this service is:

• "sendmsg (BPX2SMS) — Send Messages on a Socket" on page 280

rename (BPX1REN) - Rename a File or Directory

BPX1REN

old_name_length old_name new_name_length new_name return_value return_code reason_code

Purpose

Use the rename (BPX1REN) service to change the name of a file or directory.

Parameters

old_name_length

(input,INT,4) is a variable for specifying the length of the current path name of the file or directory to be renamed.

old_name

(input,CHAR,*old_name_length*) is a variable for specifying the current path name of the file or directory.

new_name_length

(input,INT,4) is a variable for specifying the length of the new path name of the file or directory.

new_name

(input,CHAR,*new_name_length*) is a variable for specifying the new path name of the file or directory.

return_value

(output,INT,4) is a variable where the service returns 0 if the request is successful, or -1 if it is not successful.

return_code

(output,INT,4) is a variable where the service stores the return code. A return code is returned only if *return_value* is -1.

reason_code

(output,INT,4) is a variable where the service stores the reason code. A reason code is returned only if *return_value* is -1.

Usage Notes

The rename (BPX1REN) service changes the name of a file or directory from *old_name* to *new_name*. When renaming completes successfully, the change and modification times for the parent directories of *old_name* and *new_name* are updated.

For renaming to succeed, the calling process needs write permission for the directory containing *old_name* and the directory containing *new_name*. If *old_name* and *new_name* are the names of directories, the caller does not need write permission for the directories themselves.

Renaming Files: If *old_name* and *new_name* are links referring to the same file, rename (BPX1REN) simply returns successfully.

If *old_name* is the name of a file, *new_name* must also name a file, not a directory. If *new_name* is an existing file, it is unlinked. Then the file specified as *old_name* is renamed to *new_name*. The path name

new_name always stays in existence; at the beginning of the operation, *new_name* refers to its original file, and at the end, it refers to the file that used to be *old_name*.

Renaming Directories: If *old_name* is the name of a directory, *new_name* must also name a directory, not a file. If *new_name* is an existing directory, it must be empty, containing no files or subdirectories. If empty, it is removed, as described in "rmdir (BPX1RMD) — Remove a Directory" on page 256.

The *new_name* directory cannot be a directory under *old_name*; that is, the old directory cannot be part of the path name prefix of the new one.

Example

The following code change the directory name of a file from **usr/sam** to **usr/samantha**. This example follows the rules of reentrancy. For linkage information, see <u>Appendix D</u>, "Reentrant and Nonreentrant Linkage Examples," on page 551.

```
BUFFERB(07),=CL07'usr/sam'
BUFLENB,=F'07'
MVC
MVC
       BUFFERA(12),=CL12'usr/samantha'
BUFLENA,=F'12'
MVC
MVC
SPACE
CALL BPX1REN,
                                      Rename a file
                      Input: Old name
Input: Old name
Input: New name
Input: New name
Return value: 0
Return code
Reason code
        (BUFLENB,
                                      Input: Old name length
                                                                                       +
+
        BUFFERB,
        BUFLENA,
                                      Input: New name length
                                                                                       +
        BUFFERA,
                                                                                       +
        RETVAL,
                                    Return value: 0 or -1
Return code
                                                                                       +
        RETCODE
                                                                                       +
        RSNCODE),
                                      Reason code
        VL,MF=(É,PLIST)
```

Return Codes and Reason Codes

This service can return the following return codes:

Return Code	Explanation
EACCES	The process did not have search permission on some component of the old or new path name, or did not have write permission on the parent directory of the file or directory to be renamed.
EBUSY	The <i>old_name</i> and <i>new_name</i> parameters specify directories, but one of them cannot be renamed because it is in use as a root or a mount point.
	Consult the reason code to determine the exact reason the error occurred. The following reason code can accompany this return code: JRIsFSRoot.
EINVAL	This error is returned for one of the following reasons:
	 The old_name value is part of the path name prefix of new_name.
	 The old_name value is either . (dot) or (dot-dot).
	 The new_name value is either . (dot) or (dot-dot).
	Consult the reason code to determine the exact reason the error occurred. The following reason codes can accompany this return code: JRDotOrDotDot and JROldPartOfNew.
EISDIR	The <i>new_name</i> parameter identifies a directory, but the <i>old_name</i> parameter is not a directory.
	Consult the reason code to determine the exact reason the error occurred. The following reason code can accompany this return code: JRNewIsDir.
ELOOP	A loop exists in symbolic links encountered during resolution of the <i>old_name</i> or <i>new_name</i> argument. This error is issued if more than 8 symbolic links are detected in the resolution of <i>old_name</i> or <i>new_name</i> .

Return Code	Explanation
ENAMETOOLONG	The <i>old_name</i> or <i>new_name</i> parameter is longer than 1023 bytes, or a component of those names is longer than 255 bytes. CMS does not support name truncation.
ENOENT	No file or directory named <i>old_name</i> was found, or either <i>old_name</i> or <i>new_name</i> was not specified.
	Consult the reason code to determine the exact reason the error occurred. The following reason code can accompany this return code: JROldNoExist.
ENOSPC	The directory intended to contain <i>new_name</i> cannot be extended.
ENOTDIR	A component of either path name prefix is not a directory, or <i>old_name</i> is a directory and <i>new_name</i> is a file that is not a directory.
	Consult the reason code to determine the exact reason the error occurred. The following reason code can accompany this return code: JRNewNotDir.
ENOTEMPTY	The <i>new_name</i> parameter identifies a directory, but the directory is not empty. It contains files or subdirectories.
EROFS	Performing the requested service would make it necessary to write on a read-only file system.
	Consult the reason code to determine the exact reason the error occurred. The following reason code can accompany this return code: JRReadOnlyFS.
EXDEV	The <i>old_name</i> and <i>new_name</i> parameters identify files or directories on different file systems. CMS does not support renaming across file systems.
	Consult the reason code to determine the exact reason the error occurred. The following reason code can accompany this return code: JRDiffFileSets.

For a complete list of return codes for OpenExtensions callable services, see <u>Appendix A</u>, "Return Codes," <u>on page 487</u>. For a complete list of reason codes for OpenExtensions callable services, with explanations and required actions, see Appendix B, "Reason Codes," on page 495.

Related Services

Other callable services related to this service are:

- "link (BPX1LNK) Create a Link to a File" on page 149
- "rmdir (BPX1RMD) Remove a Directory" on page 256
- "unlink (BPX1UNL) Remove a Directory Entry" on page 379.

rewinddir (BPX1RWD) — Reposition a Directory Stream to the Beginning

BPX1RWD

directory_file_descriptor return_value return_code reason_code

Purpose

Use the rewinddir (BPX1RWD) service to "rewind", or reset to the beginning, an open directory. The next call to the readdir (BPX1RDD) service reads the first entry in the directory.

Parameters

directory_file_descriptor

(input,INT,4) is a variable for specifying the directory file descriptor of the directory to be "rewound". This value was returned by the opendir (BPX10PD) service when the directory was opened.

return_value

(output,INT,4) is a variable where the service returns 0 if the request is successful, or -1 if it is not successful.

return_code

(output,INT,4) is a variable where the service stores the return code. A return code is returned only if *return_value* is -1.

reason_code

(output,INT,4) is a variable where the service stores the reason code. A reason code is returned only if *return_value* is -1.

Usage Note

If the contents of the directory you specify have changed since the directory was opened, a call to the rewinddir (BPX1RWD) service updates the directory and a subsequent call to the read service reads the new contents.

Example

The following code resets the open directory to the beginning. This example follows the rules of reentrancy. For linkage information, see <u>Appendix D</u>, "Reentrant and Nonreentrant Linkage Examples," on page 551.

MVC DIRECTDES,.. CALL BPX1RWD, (DIRECTDES, RETVAL, RETCODE, RSNCODE), VL,MF=(E,PLIST) File descriptor from opendir Reposition directory at beginning + Input: Directory file descriptor + Return value: 0 or -1 + Return code + Reason code +

Return Codes and Reason Codes

This service can return the following return code:

Return Code Explanation EBADF The directory_file_descriptor parameter does not represent an open directory. Consult the reason code to determine the exact reason the error occurred. The following reason code can accompany this return code: JRRwdFileNotDir.

For a complete list of return codes for OpenExtensions callable services, see <u>Appendix A</u>, "Return Codes," <u>on page 487</u>. For a complete list of reason codes for OpenExtensions callable services, with explanations and required actions, see Appendix B, "Reason Codes," on page 495.

Related Services

Other callable services related to this service are:

- "closedir (BPX1CLD) Close a Directory" on page 36
- "opendir (BPX10PD) Open a Directory" on page 185
- "readdir (BPX1RDD) Read an Entry from a Directory" on page 231.

rmdir (BPX1RMD) - Remove a Directory

BPX1RMD

directory_name_length directory_name return_value return_code reason_code

Purpose

Use the rmdir (BPX1RMD) service to remove a directory. The directory must be empty.

Parameters

directory_name_length

(input,INT,4) is a variable for specifying the length of the *directory_name* parameter.

directory_name

(input,CHAR,*directory_name_length*) is a variable for specifying the path name of the directory to be removed.

return_value

(output,INT,4) is a variable where the service returns 0 if the request is successful, or -1 if it is not successful.

return_code

(output,INT,4) is a variable where the service stores the return code. A return code is returned only if *return_value* is -1.

reason_code

(output,INT,4) is a variable where the service stores the reason code. A reason code is returned only if *return_value* is -1.

Usage Notes

- 1. The directory must be empty.
- 2. If the directory is successfully removed, the change and modification times for the parent directory are updated.
- 3. If the link count of the directory becomes zero and no process has the directory open, the directory itself is deleted. The space occupied by the directory is freed for new use and the contents of the file are lost.
- 4. If any process has the directory open when the last link is removed, the directory itself is not removed until the last process closes the directory. New files cannot be created under a directory after the last link is removed, even if the directory is still open.

Example

The following code removes directory **applib/user02**. This example follows the rules of reentrancy. For linkage information, see Appendix D, "Reentrant and Nonreentrant Linkage Examples," on page 551.

MVC BUFFERA(13),=CL13'applib/user02' MVC BUFLENA,=F'13' SPACE , CALL BPX1RMD, Remove a directory + (BUFLENA, Input: Directory name length + BUFFERA, Input: Directory to be removed +

REIVAL,
RETCODE,
RSNCODE),
VL, MF=(E, PLIST)

Return value: 0 or -1 Return code Reason code

+ +

Return Codes and Reason Codes

This service can return the following return codes:

Return Code	Explanation
EACCES	The process did not have search permission for some component of <i>directory_name</i> , or did not have write permission for the directory containing the directory to be removed.
EBUSY	The directory cannot be removed, because it is being used by a process.
	Consult the reason code to determine the exact reason the error occurred. The following reason code can accompany this return code: JRRootNode.
ECMSERR	An internal error occurred.
EINVAL	The argument supplied was incorrect. Examples of incorrect arguments are . (dot) and (dot-dot).
	Consult the reason code to determine the exact reason the error occurred. The following reason code can accompany this return code: JRDotOrDotDot.
ELOOP	A loop exists in symbolic links encountered during resolution of the <i>directory_name</i> argument. This error is issued if more than 8 symbolic links are detected in the resolution of <i>directory_name</i> .
ENAMETOOLONG	The name of the directory is longer than 1023 characters, or some component of the path name is longer than 255 characters. This could be as a result of encountering a symbolic link during resolution of <i>directory_name</i> , and the substituted string is longer than 1023 characters.
ENOENT	The directory specified by <i>directory_name</i> was not found, or no <i>directory_name</i> parameter was specified.
	Consult the reason code to determine the exact reason the error occurred. The following reason code can accompany this return code: JRFileNotThere.
ENOTDIR	Some component of <i>directory_name</i> is not a directory.
	Consult the reason code to determine the exact reason the error occurred. The following reason code can accompany this return code: JRPathNotDir.
ENOTEMPTY	The directory contains files or subdirectories.
EROFS	The directory to be removed is on a read-only file system.
	Consult the reason code to determine the exact reason the error occurred. The following reason code can accompany this return code: JRReadOnlyFS.

For a complete list of return codes for OpenExtensions callable services, see <u>Appendix A</u>, "Return Codes," <u>on page 487</u>. For a complete list of reason codes for OpenExtensions callable services, with explanations and required actions, see <u>Appendix B</u>, "Reason Codes," on page 495.

Related Services

Other callable services related to this service are:

- "mkdir (BPX1MKD) Make a Directory" on page 160
- "unlink (BPX1UNL) Remove a Directory Entry" on page 379.

select/selectex (BPX1SEL) — Select on File Descriptors and Message Queues

BPX1SEL

msgfd_count read_list_length read_list write_list_length write_list exception_list_length exception_list timeout_pointer ECB_pointer user_option_field return_value return_code reason code

Purpose

Use the select/selectex (BPX1SEL) service to check the I/O status of multiple open file descriptors and message queues. The file descriptors can be for character special files, pipes, sockets, or files.

Parameters

msgfd_count

(input,INT,4) is a variable for specifying the number of items to be checked. The first halfword (the high-order 16 bits) indicates the number of message queues. The second halfword (the low-order 16 bits) indicates the number of file descriptors.

The number of message queues indicates the number of elements (queue IDs) in each of the arrays contained in *read_list*, *write_list*, and *exception_list*. For example, if you specify a value of 10 in the first halfword of *msgfd_count*, it is expected that *read_list*, *write_list*, and *exception_list* each contain an array of 10 elements. If you specify a value of 0, it is assumed that no arrays are given and no message queues are to be checked. The maximum number of message queues that you can specify is 32 767.

The number of file descriptors is the highest file descriptor that is being checked for status, plus 1. For example, if you are interested in the I/O status of file descriptors 5 and 8, the second halfword of *msgfd_count* should be 9. (Numbering of file descriptors begins with 0, so fd 8 is actually the 9th file descriptor.) If you want to check file descriptors for status along with message queues, the highest file descriptor you can specify is 2046.

read_list_length

(input,INT,4) is a variable for specifying the length of the *read_list* parameter. This length is the sum of the length of the bit set specifying file descriptors, rounded up to a multiple of 4 bytes, and the length of the array of message queue identifiers. When both file descriptors and message queues are specified, this field should contain a value greater than 256 bytes. If 0 is specified, the *read_list* is not checked by the service. The value can be in the range from 0 to 5000.

read_list

(input/output,CHAR,*read_list_length*) is a variable for specifying a structure that contains the bit set for the specified file descriptors and the array of message queue identifiers.

The bit set must be padded with extra bytes, if necessary, to round up its length to the next multiple of 4 bytes. The bits in the bit set should be turned on for the corresponding descriptors to be checked for reading. The format of the bits can be specified with the *user_option_field* parameter. On return, the service sets the bits for those descriptors that are ready for reading.

If *read_list* contains both a bit set and an array of message queue identifiers, the bit set must be 256 bytes in length. If only file descriptors are to be checked, the bit set can have any valid size.

Each element of the array of message queue identifiers is 4 bytes in length. Elements with a value of -1 are acceptable and are ignored. On return, the service replaces message queue identifiers that do not meet the criterion with a value of -1.

write_list_length

(input,INT,4) is a variable for specifying the length of the *write_list* parameter. This length is the sum of the length of the bit set specifying file descriptors, rounded up to a multiple of 4 bytes, and the length of the array of message queue identifiers. When both file descriptors and message queues are specified, this field should contain a value greater than 256 bytes. If 0 is specified, the *write_list* is not checked by the service. The value can be in the range from 0 to 5000.

write_list

(input/output,CHAR,*write_list_length*) is a variable for specifying a structure that contains the bit set for the specified file descriptors and the array of message queue identifiers.

The bit set must be padded with extra bytes, if necessary, to round up its length to the next multiple of 4 bytes. The bits in the bit set should be turned on for the corresponding descriptors to be checked for writing. The format of the bits can be specified with the *user_option_field* parameter. On return, the service sets the bits for those descriptors that are ready for writing.

If *write_list* contains both a bit set and an array of message queue identifiers, the bit set must be 256 bytes in length. If only file descriptors are to be checked, the bit set can have any valid size.

Each element of the array of message queue identifiers is 4 bytes in length. Elements with a value of -1 are acceptable and are ignored. On return, the service replaces message queue identifiers that do not meet the criterion with a value of -1.

exception_list_length

(input,INT,4) is a variable for specifying the length of the *exception_list* parameter. This length is the sum of the length of the bit set specifying file descriptors, rounded up to a multiple of 4 bytes, and the length of the array of message queue identifiers. When both file descriptors and message queues are specified, this field should contain a value greater than 256 bytes. If 0 is specified, the *exception_list* is not checked by the service. The value can be in the range from 0 to 5000.

exception_list

(input/output,CHAR,*exception_list_length*) is a variable for specifying a structure that contains the bit set for the specified file descriptors and the array of message queue identifiers.

The bit set must be padded with extra bytes, if necessary, to round up its length to the next multiple of 4 bytes. The bits in the bit set should be turned on for the corresponding descriptors to be checked for exceptions. The format of the bits can be specified with the *user_option_field* parameter. On return, the service sets the bits for those descriptors that have had exceptions.

If *exception_list* contains both a bit set and an array of message queue identifiers, the bit set must be 256 bytes in length. If only file descriptors are to be checked, the bit set can have any valid size.

Each element of the array of message queue identifiers is 4 bytes in length. Elements with a value of -1 are acceptable and will be ignored. On return, the service replaces message queue identifiers that do not meet the criterion with a value of -1.

timeout_pointer

(input,PTR,4) is a variable for specifying a pointer to a timeout value that controls how the file descriptors are checked:

0

Wait indefinitely. If the pointer is zero, the service waits (indefinitely) until one of the selected descriptors is ready.

>0

Wait for a specified period of time. If *timeout_pointer* is greater than zero, it points to the location of the timeout value. The service waits the amount of time specified in the timeout value for one of the conditions to occur before returning to the caller. The timeout value is mapped by the BPXYSELT macro (see <u>"BPXYSELT – Map the Timeout Value for the select/selectex Service"</u> on page 458) and consists of two fields, seconds and microseconds:

- Microseconds can be a value in the range from 0 to 1,000,000. (1,000,000 microseconds equal 1 second.)
- Seconds can be a value in the range from 0 to 2,147,483. (2,147,483 seconds equal approximately 24.85 days.)

Notes:

- 1. Microseconds and seconds are added together to determine the timeout value.
- 2. If the timeout value is more than 0 and less than 300 microseconds, the value is rounded up to 300 microseconds.
- 3. The maximum time that can be specified is 2,147,483 seconds and 647,000 microseconds (2³¹-1 microseconds).
- 4. A timeout value of **0** means **Do not wait.** The service returns immediately after checking the selected descriptors; no waiting is done.

ECB_pointer

(input,PRT,4) is a variable for specifying one of the following:

- A pointer to a user event control block (ECB). The high-order bit in ECB_pointer must be set to B'0'.
- A pointer to a list of ECBs. The high-order bit in ECB_pointer must be set to B'1'.
- 0, indicating no ECBs are specified.

user_option_field

(input/output,INT,4) is a variable for specifying the format of the read, write, and exception bit lists.

On input, specify one of the following (the values are defined in the BPXYSEL macro; <u>"BPXYSEL – Map</u> Options for the select/selectex Service" on page 456):

• SEL#BITSBACKWARD - Bit-backward order by word

Bits are read from right to left within each word, with the low-order bit on the right and the high-order bit on the left. For example:

 Word 1
 Word 2
 Word 3

 31 30 29...3 2 1 0
 63 62 61...35 34 33 32
 95 94 93...67 66 65 64

Note: In this example, file descriptor 0 is represented by the last bit on the right in Word 1.

• SEL#BITSFORWARD - Bit-forward order by word

Bits are read from left to right within each word, with the low-order bit on the left and the high-order bit on the right. For example:

 Word 1
 Word 2
 Word 3

 0 1 2 3...29 30 31
 32 33 34 35...61 62 63
 64 65 66.67...93 94 95

Note: In this example, file descriptor 0 is represented by the first bit on the left in Word 1.

On output, the service returns one of the following:

- -1, indicating that all the selected file descriptors supported the select service.
- The first selected file descriptor that did not support the select service.

return_value

(output,INT,4) is a variable where the service returns one of the following:

- The number of read, write, and exceptional conditions that were found among the specified message queues and file descriptors. The first halfword indicates the number of exceptions in the messages queues; the second halfword indicates the number of exceptions in the file descriptors. If the value for the message queues exceeds 32 767, only 32 767 is reported. This is to ensure that *return_value* does not appear to be negative. Should the value for the file descriptors be greater than 65 535, only 65 535 is reported.
- 0, if the timeout value expired before any of the conditions were met.
- -1, if the request is not successful.

return_code

(output,INT,4) is a variable where the service stores the return code. A return code is returned only if *return_value* is -1.

reason_code

(output,INT,4) is a variable where the service stores the reason code. A reason code is returned only if *return_value* is -1.

Usage Notes

- 1. The bit set for the *read_list*, *write_list*, and *exception_list* is a string of bits such that if X is an element of the set, the bit that represents X is set to 1. For example, if descriptor 1 is to be checked, bit 1 should be turned on in the bit set. Here is how that byte would look:
 - Bit-forward order: B'01000000'.
 - Bit-backward order: B'00000010'.
- 2. When a positive value is specified for the number of file descriptors:
 - At least one bit set (read, write, or exception) must be specified, and its length must be large enough (rounded up to the next multiple of 4) to contain the bit that represents the largest descriptor you specified.
 - If more than one bit set is specified, each bit set must be the same length.

For example, if you want to check the read status for file descriptor 59 and the write status for file descriptor 6:

- a. Number of fds = 60 (the largest fd plus 1)
- b. read_list_length = 8
- c. *read_list* = the bit representing fd 59 is set on (see *user_option_field* to determine which bit that would be)
- d. write_list_length = 8
- e. *write_list* = the bit representing fd 6 is set on (see *user_option_field* to determine which bit that would be)
- f. exception_list_length = 0
- 3. When both the first and second halfwords of *msgsfd_count* contain a positive value, *read_list*, *write_list*, and *exception_list* must each contain both a bit set and an array of message queue identifiers, unless a value of 0 is specified for its length. The following example illustrates what you must do.

Suppose you want to check the read status for file descriptors 3 and 5 and the write status for message queues whose identifiers are 7 and 8:

a. Number of fds = 6 (the largest fd plus 1)

- b. Number of message queues = 2
- c. read_list_length = 264 (256 byte bit set length + 8 byte array length)
- d. *read_list* = the 256-byte bit set with appropriate bits set on for fds 3 and 5, followed by a twoelement array that contains the value of -1 in both elements.
- e. write_list_length = 264 (same length as for read)
- f. *write_list* = the 256-byte bit set with all its bits set off followed by the two-element array that contains the numbers 7 and 8.
- g. exception_list_length = 0
- 4. You can use the select service as a timer-only function by specifying zero for either or both of the following:
 - msgfd_count
 - read_list_length, write_list_length, and exception_list_length

and by specifying *timeout_pointer* and a timeout value. If you specify zero for *timeout_pointer*, the select service blocks forever. If you specify a timeout value of zero, no blocking is done, and the select service returns immediately to the caller.

- 5. You can also specify *ECB_pointer* with the timer-only function.
- 6. Regular files are always ready for reading and writing.

Example

The following code issues a select for a previously connected socket. SOCKDESC was returned when the socket was created. In this case, the select is for a single socket for read, write and exception. Do not request waiting. There are no ECBs. This example follows the rules of reentrancy. For linkage information, see Appendix D, "Reentrant and Nonreentrant Linkage Examples," on page 551. For the data structures, see <u>"BPXYSOCK – Map the SOCKADDR Structure and Constants for Socket-Related Services" on page 465 and "BPXYSEL – Map Options for the select/selectex Service" on page 456.</u>

```
SPACE ,
*
                 MVC SELLIST(4),=XL4'80000000'
                                                                      Turn on the bit representing sd 0
                                                            Select on a set of sockets +
Input: Number of file descriptors +
Input: Length of read list +
                 CALL BPX1SEL,
                            (SOCKDESC+1,
                                                  Input: Length of read list
Input: Address of read list
Input: Length of write list
Input: Address of write list
Input: Length of exception list
Input: Address of exception list
Input: Timeout value
Input: FCB pointer
                            =A(4),
                            SELLIST,
                            =A(4)
                            SELLIST,
                            =A(4),
SELLIST,
                            =A(0),
                                                                      Input: ECB pointer
                            =A(0),
                            =A(0), == input: ecb pointer
=A(SEL#BITSFORWARD), Input: Option - bits forward +
RETVAL, Return value: Num found, 0, or -1 +
RETCODE, Return code +
                            RSNCODE),
                                                                     Reason code
                            VL,MF=(E,PLIST)
```

Return Codes and Reason Codes

This service can return the following return codes:

Return_code	Explanation
ECANCELED	The asynchronous I/O request was canceled. The following reason code can accompany this return code: JREcbError.
ECMSERR	A CMS environmental or internal error has occurred. The following reason code can accompany this return code: JRInternalError.

Return_code	Explanation
ECMSSTORAGE	There was a storage management error. The following reason codes can accompany this return code: JRStorageObtainErr, JRStorageReleaseErr.
EINTR	The select service request was interrupted by a signal for the caller.
EINVAL	One of the input parameters was not correct. The following reason codes can accompany this return code: JREcbError2, JRInvUserOp, JRListLenBad, JRListTooShort, JRMsOutOfRange, JRNoFdsTooManyQIds, JRNoLists, JRSecOutOfRange, JRTooManyFds.
EIO	There was an I/O error.

For a complete list of return codes for OpenExtensions callable services, see <u>Appendix A</u>, "Return Codes," <u>on page 487</u>. For a complete list of reason codes for OpenExtensions callable services, with explanations and required actions, see <u>Appendix B</u>, "Reason Codes," on page 495.

semctl (BPX1SCT) — Perform Semaphore Control Operations

BPX1SCT

semaphore_set_ID semaphore_number command value_or_address return_value return_code reason_code

Purpose

Use the semctl (BPX1SCT) service to do various semaphore control operations, including getting status, changing variables, and removing a semaphore set from the system.

Parameters

semaphore_set_ID

(input,INT,4) is a variable for specifying the semaphore set identifier. This value is returned by the semget (BPX1SGT) service.

semaphore_number

(input,INT,4) is a variable for specifying the number of a particular semaphore in *semaphore_set_ID*. This value can range from zero to one less than the number of semaphores in the semaphore set. Use this parameter with the SEM_GETVAL, SEM_SETVAL, SEM_GETNCNT, or SEM_GETZCNT command. The parameter is ignored for all other commands.

command

(input,INT,4) is a variable for specifying a command that identifies the operation to be performed. The SEM_ command constants are defined in the BPXYSEM macro. The IPC_ command constants are defined in the BPXYIPCP macro. See <u>"BPXYSEM – Map Interprocess Communications Semaphores"</u> on page 459 and <u>"BPXYIPCP – Map Interprocess Communications Permissions" on page 431</u>. The possible commands are:

SEM_GETVAL

Gets the value of *semval* for the specified *semaphore_number*. The current process must have read permission.

SEM_SETVAL

Sets the value of *semval* for the specified *semaphore_number* to the value contained in the *value_or_address* parameter. The current process must have alter permission.

When the service completes successfully, the *semadj* values corresponding to the specified *semaphore_number* for all processes are cleared.

SEM_GETPID

Gets the process ID of the most recent process to update the specified *semaphore_number*. The current process must have read permission.

SEM_GETNCNT

Gets the number of threads waiting for the *semval* of the specified *semaphore_number* to become greater than the current value. The current process must have read permission.

SEM_GETZCNT

Gets the number of threads waiting for the *semval* of the specified *semaphore_number* to become zero. The current process must have read permission.

SEM_GETALL

Gets the *semval* for all the semaphores in *semaphore_set_ID* and stores them into the array of halfwords pointed to by the address contained in the *value_or_address* parameter. The current process must have read permission.

It is the responsibility of the caller to ensure that the storage allocated for the array is large enough to hold all the semaphore elements. The number of semaphore values stored into the array is equal to the value contained in the SEM_NSEMS field of the SEMID_DS data structure in the BPXYSEM macro.

SEM_SETALL

Sets the *semval* for all the semaphores in *semaphore_set_ID*, according to the values contained in the array pointed to by the *value_or_address* parameter. The current process must have alter permission. Each value specified in the array must be either zero or positive. When this command is successfully executed, the *semadj* values corresponding to each of the semaphores in this semaphore set in all processes are cleared.

It is the responsibility of the caller to ensure that the storage allocated for the array is large enough for all the semaphore elements. The number of semaphore values read from the array is equal to the value contained in the SEM_NSEMS field of the SEMID_DS data structure in the BPXYSEM macro.

IPC_STAT

Obtains status information about *semaphore_set_ID*. The current process must have read permission. This information is stored in the buffer pointed to by the *value_or_address* parameter and mapped by the SEMID_DS data structure in the BPXYSEM macro.

IPC_SET

Sets the values of IPC_UID, IPC_GID, and IPC_MODE for *semaphore_set_ID*. The values to be set are taken from the SEMID_DS data structure in the buffer pointed to by the *value_or_address* parameter. You can specify any value for IPC_UID and IPC_GID. For IPC_MODE, you can specify only the mode bits defined for the *semaphore_flags* parameter of the semget (BPX1SGT) service.

Note: The IPC_ values set with this command are defined in the BPXYIPCP macro and mapped into the SEM_PERM field of the SEMID_DS structure in the BPXYSEM macro. In addition, the IPC_MODE field in BPXYIPCP is mapped by the BPXYMODE macro.

IPC_RMID

Removes *semaphore_set_ID* from the system. This operation removes the identifier and destroys the set of semaphores and the SEMID_DS data structure associated with it.

The IPC_SET and IPC_RMID operations can be performed only by a process that has either appropriate privileges or an effective user ID equal to the value of IPC_CUID or IPC_UID in the SEMID_DS data structure associated with *semaphore_set_ID*.

For the SEMID_DS data structure, see <u>"BPXYSEM – Map Interprocess Communications Semaphores"</u> on page 459.

value_or_address

(input,INT,4) is a variable for specifying a value, an address, or a null, depending on the specified *command*. Table 3 on page 265 shows the relationship of the *semaphore_number*, *command*, *value_or_address*, and *return_value* parameters. (The return value shown is for successful completion.) A dash "—" in the table means the parameter is ignored.

semaphore_number	command	value_or_address	return_value
semaphore number	GETVAL	_	current semval
semaphore number	SETVAL	new semval	Θ
semaphore number	GETPID	_	last sempid
semaphore number	GETNCNT	-	semncnt

Table 3.	Contents	of va	lue or	add	lress F	Parameter

semaphore_number	command	value_or_address	return_value
semaphore number	GETZCNT	-	semzcnt
_	GETALL	address of array	Θ
_	SETALL	address of array	Θ
_	STAT	address of buffer	0
_	SET	address of buffer	Θ
_	RMID	-	Θ

Table 3. Contents of value_or_address Parameter (continued)

return_value

(output,INT,4) is a variable where the service returns a value or 0 (see <u>Table 3 on page 265</u>) if the request is successful, or -1 if it is unsuccessful.

return_code

(output,INT,4) is a variable where the service stores the return code. A return code is returned only if *return_value* is -1.

reason_code

(output,INT,4) is a variable where the service stores the reason code. A reason code is returned only if *return_value* is -1.

Usage Notes

1. Each semaphore in the semaphore set is represented by an anonymous data structure defined as follows:

semval

unsigned halfword semaphore value

sempid

process ID of the last operation

semncnt

unsigned halfword number of processes waiting for *semval* to become greater than the current value

semzcnt

unsigned halfword number of processes waiting for semval to become zero

- A semadj variable is maintained by the process for all of its threads. This adjustment value allows the kernel to restore semaphore values in the event a process terminates before it can issue a semop (BPX1SOP) call. Maintaining semadj values for process termination is the application's responsibility.
- 3. The IPC_SET operation can change permissions, which may affect the ability of a thread to use the semaphore callable services.
- 4. When an IPC_RMID command is processed, all waiting threads regain control with a return value of -1, a return code of EIDRM, and a reason code of JRIpcRemoved.
- 5. For an IPC_RMID operation, the removal of the semaphore set will be complete by the time control is returned to the caller.

Characteristics and Restrictions

The invoker is restricted by the ownership, read, and read-write permissions defined by the semget (BPX1SGT) and semctl (BPX1SCT) services.

Example

The following code retrieves the PID of the last process to update semaphore 4 from the SEM_ID semaphore set. For the data structure, see <u>"BPXYSEM – Map Interprocess Communications</u> Semaphores" on page 459.

ST	R15,BUFFERA R15,BUFA SEM_NUMBER(4),4	Semaphore number 4 in set	
CALL	BPX1SCT, (SEM_ID, SEM_NUMBER, =A(SEM_GETPID), BUFA, RETVAL, RETCODE, RSNCODE),	Semaphore control operations Input: Semaphore set ID Input: Semaphore number (0 based) Input: Action to take BPXYSEM Input: Value Buffer Array 0 Return value: 0, -1 or value Return code Reason code	+
	VL,MF=(E,PLIST)		-

Return Codes and Reason Codes

This service can return the following return codes:

Return Code	Explanation
EACCES	Operation permission (read or alter) is denied to the calling process.
	The following reason code can accompany this return code: JRIpcDenied.
EFAULT	The <i>value_or_address</i> parameter specified an address that caused the service to program check.
	The following reason code can accompany this return code: JRBadAddress.
EINVAL	One of the following conditions is true:
	 semaphore_set_ID is not a valid semaphore set identifier.
	 semaphore_number is less than zero, or greater than or equal to the number of semaphores in this set.
	 command is not a valid command.
	 The mode bits set by the IPC_SET command were not valid.
	The following reason codes can accompany this return code: JRIpcBadFlags, JRIpcBadID, JRSema4BadSemN, JRBadEntryCode.
EPERM	The IPC_SET or IPC_RMID command was specified, but the caller has neither appropriate privileges nor an effective user ID equal to the value of IPC_CUID or IPC_UID in the SEMID_DS data structure associated with <i>semaphore_set_ID</i> .
	The following reason code can accompany this return code: JRIpcDenied.
ERANGE	The value specified in the <i>value_or_address</i> parameter with the SEM_SETVAL or SEM_SETALL command exceeds the system-imposed maximum defined by SEM#MAX_VAL in the BPXYSEM macro.
	The following reason code can accompany this return code: JRSema4BadValue.

For a complete list of return codes for OpenExtensions callable services, see <u>Appendix A</u>, "Return Codes," <u>on page 487</u>. For a complete list of reason codes for OpenExtensions callable services, with explanations and required actions, see Appendix B, "Reason Codes," on page 495.

Related Services

Other callable services related to this service are:

- <u>"cmsprocclp (BPX1MPC) Clean Up Kernel Resources" on page 38</u>
- "semget (BPX1SGT) Create or Find a Set of Semaphores" on page 269
- "semop (BPX1SOP) Perform Semaphore Serialization Operations" on page 273

semget (BPX1SGT) – Create or Find a Set of Semaphores

BPX1SGT

key number_of_semaphores semaphore_flags return_value return_code reason_code

Purpose

Use the semget (BPX1SGT) service to create a new semaphore set or find an existing semaphore set (if the user is allowed to access it). The service returns a system-assigned semaphore set identifier.

Parameters

key

(input,INT,4) is a variable for specifying a user-defined value that identifies a semaphore set. The *key* serves as a lookup value to determine if an associated semaphore set identifier already exists. If an associated semaphore set identifier does not already exist, the *key* value becomes associated with the semaphore set identifier created by this request.

The reserved key value IPC_PRIVATE may also be specified. IPC_PRIVATE is sometimes used when a process does not want to share a semaphore set or when it wants to privately control access to the semaphore set by other processes. The IPC_PRIVATE constant is defined in the BPXYIPCP macro. See "BPXYIPCP — Map Interprocess Communications Permissions" on page 431.

number_of_semaphores

(input,INT,4) is a variable for specifying the number of semaphores to be allocated to this set. The maximum value for this variable is controlled by the installation. If the application knows that the semaphore set associated with *key* already exists, a value of zero may be specified; this value must not be greater than the number of semaphores in the existing set. A value of zero is not allowed with the IPC_PRIVATE key or the IPC_CREAT flag.

semaphore_flags

(input,INT,4) is a variable for specifying the type of action to be performed and the permissions to be assigned. Valid values for this parameter include any combination of the following flags (additional bits will cause an EINVAL return code):

• These flags are defined in the BPXYIPCP macro and the values are mapped onto the S_TYPE field in the BPXYMODE macro:

IPC_CREAT

Creates a semaphore set if the specified *key* is not associated with a semaphore set identifier. IPC_CREAT is ignored when the IPC_PRIVATE reserved key is specified.

IPC_EXCL

Causes the service to fail if the specified *key* has an associated semaphore set identifier. IPC_EXCL is ignored when the IPC_PRIVATE reserved key is specified or the IPC_CREAT flag is not set.

• These flags are defined in the BPXYMODE macro and are a subset of the access permissions that apply to files:

S_IRUSR

Permits the process that owns the semaphore set to read it.

S_IWUSR

Permits the process that owns the semaphore set to alter it.

S_IRGRP

Permits the group associated with the semaphore set to read it.

S_IWGRP

Permits the group associated with the semaphore set to alter it.

S_IROTH

Permits others to read the semaphore set.

S_IWOTH

Permits others to alter the semaphore set.

See <u>"BPXYIPCP – Map Interprocess Communications Permissions" on page 431</u> and <u>"BPXYMODE – Map Mode Constants" on page 437</u>.

return_value

(output,INT,4) is a variable where the service returns the semaphore set identifier associated with *key* if the request is successful, or -1 if it is not successful.

return_code

(output,INT,4) is a variable where the service stores the return code. A return code is returned only if *return_value* is -1.

reason_code

(output,INT,4) is a variable where the service stores the reason code. A reason code is returned only if *return_value* is -1.

Usage Notes

1. Each semaphore in the semaphore set is represented by an anonymous data structure defined as follows:

semval

unsigned halfword semaphore value

sempid

process ID of the last operation

semncnt

unsigned halfword number of processes waiting for *semval* to become greater than the current value

semzcnt

unsigned halfword number of processes waiting for semval to become zero

- 2. When a semaphore set is created, the value of *semval* for all semaphores is set to zero.
- 3. As long as a thread knows the semaphore set identifier and access is permitted, the thread can issue semctl (BPX1SCT) or semop (BPX1SOP) calls for that semaphore set, and semget is not needed.
- 4. This service creates a data structure defined by SEMID_DS and an array containing the number of semaphores specified, if either of the following is true:
 - IPC_PRIVATE is specified in the key parameter.
 - The IPC_CREAT flag is set, and the specified *key* value does not already have a semaphore set identifier associated with it.

The SEMID_DS data structure is defined in the BPXYSEM macro, and some values are mapped into it from the BPXYIPCP macro. See <u>"BPXYSEM – Map Interprocess Communications Semaphores" on</u> page 459 and <u>"BPXYIPCP – Map Interprocess Communications Permissions" on page 431.</u>

5. Upon creation, the SEMID_DS data structure is initialized as follows:

- IPC_CUID and IPC_UID are set to the effective user ID of the calling process.
- IPC_CGID and IPC_GID are set to the effective group ID of the calling process.

- The low-order 9-bits of IPC_MODE are equal to the low-order 9-bits of the *semaphore_flags* parameter.
- SEM_NSEMS is set equal to the value of the *number_of_semaphores* parameter.
- SEM_OTIME is set to 0 and SEM_CTIME is set to the current time.
- 6. If the key parameter is not IPC_PRIVATE, and the IPC_EXCL flag is not set, and a semaphore set identifier already exists for the specified key, the value of the number_of_semaphores parameter may not exceed the number of semaphores specified on the semget request that created the semaphore set.
- 7. The semaphore set is removed from the system by calling the semctl (BPX1SCT) service with the IPC_RMID command.
- 8. Users of semaphore sets are responsible for removing them when they are no longer needed. Failure to do so will tie up system resources.

Characteristics and Restrictions

There is a maximum number of semaphore sets and semaphores allowed in the system.

The invoker is restricted by the ownership, read, and read-write permissions for the specified semaphore set as defined by the semget (BPX1SGT) and semctl (BPX1SCT) services.

Example

The following code creates a private set of 10 semaphores. For the data structure, see <u>"BPXYSEM – Map</u> Interprocess Communications Semaphores" on page 459.

MVI	S_TYPE, IPC_CREAT+IPC_E S_MODE1,0 S_MODE2,S_IRUSR S_MODE3,S_IWUSR+S_IRGF) Local to this family EXCL Must not already exist Not used All read and write permissions RP+S_IWGRP+S_IROTH+S_IWOTH 10 semaphores this set	
	BPX1SGT, (KEY, NUMB_SEMS, S_MODE, RETVAL, RETCODE, RSNCODE), VL,MF=(E,PLIST)	Create a set of semaphores Input: Semaphore key Input: Number semaphores in set Input: Flags BPXYMODE/BPXYIPCP Return value: -1 or Semaphore ID Return code Reason code	+ + + + + + + + + + + + + + + + + + + +
	, R15,B'1111',RETVAL PSEUDO R15,SEM_ID	Test return value Branch on semget failure Store SEM_ID associated with key	

Return Codes and Reason Codes

Return Code	Explanation
EACCES	A semaphore set identifier exists for the specified <i>key</i> , but access permission, as specified by the low-order 9-bits of the <i>semaphore_flags</i> parameter (the S_flags) is not granted.
	The following reason code can accompany this return code: JRIpcDenied.
EEXIST	A semaphore set identifier exists for the specified <i>key</i> , and the IPC_CREAT and IPC_EXCL flags are both set.
	The following reason code can accompany this return code: JRIpcExists.

Return Code	Explanation
EINVAL	One or more of the following conditions exist:
	 number_of_semaphores is not valid because:
	 A semaphore set identifier exists for the specified key, and number_of_semaphores exceeds the number of semaphores previously defined.
	 number_of_semaphores is zero.
	 number_of_semaphores exceeds the system limit.
	 semaphore_flags includes bits not supported by this service.
	The following reason codes can accompany this return code: JRSema4BadNSems, JRSema4ZeroNSems, JRSema4BigNSems, JRIpcBadFlags.
ENOENT	A semaphore set identifier does not exist for the specified <i>key</i> , and the IPC_CREAT flag is not set.
	The following reason code can accompany this return code: JRIpcNoExists.
ENOSPC	A semaphore set is to be created, but the system-imposed limit on the maximum number of semaphore set identifiers allocated system-wide would be exceeded.
	The following reason code can accompany this return code: JRIpcMaxIDs.

For a complete list of return codes for OpenExtensions callable services, see <u>Appendix A</u>, "Return Codes," <u>on page 487</u>. For a complete list of reason codes for OpenExtensions callable services, with explanations and required actions, see <u>Appendix B</u>, "Reason Codes," on page 495.

Related Services

- <u>"w_getipc (BPX1GET)</u> Query Interprocess Communications" on page 391
- "semctl (BPX1SCT) Perform Semaphore Control Operations" on page 264
- "semop (BPX1SOP) Perform Semaphore Serialization Operations" on page 273

semop (BPX1SOP) - Perform Semaphore Serialization Operations

BPX1SOP

semaphore_set_ID semaphore_operations number_of_semaphore_operations return_value return_code reason_code

Purpose

Use the semop (BPX1SOP) service to perform a group of semaphore operations atomically.

Parameters

semaphore_set_ID

(input,INT,2) is a variable for specifying the semaphore set identifier.

semaphore_operations

(input,INT,4) is a variable for specifying the address of an array of data structures mapped by SEM_BUF_ELE in the BPXYSEM macro. See <u>"BPXYSEM – Map Interprocess Communications</u> Semaphores" on page 459. Each SEM_BUF_ELE element contains the following:

SEM_NUM

This is a halfword semaphore number in the set identified by *semaphore_set_ID*. References to the *semval, sempid, semncnt,* and *semzcnt* values are to this element in the semaphore set. (See usage note <u>"1" on page 274</u> for definitions of these terms.) SEM_NUM can range from 0 to *number_of_semaphores* - 1.

SEM_OP

This is a signed halfword with three different operations for modifying the *semval* for the semaphore identified by SEM_NUM:

SEM_OP < 0

Evaluates *semval* + SEM_OP (remember that SEM_OP is negative in this case). If the operation yields a negative number, the operation either returns to the caller (EAGAIN) or suspends execution of the calling thread until the operation yields a non-negative number. The *semncnt* will be incremented for each thread waiting and decremented when waiting is complete. When complete, *semval* = *semval* + SEM_OP.

SEM_OP > 0

Sets *semval* = *semval* + SEM_OP.

SEM_OP = 0

Tests the *semval*. If it is not zero, the operation either returns to the caller (EAGAIN) or suspends execution of the calling thread until *semval*=0. The *semzcnt* will be incremented for each thread waiting and decremented when waiting is complete.

All updates to the *semval* for all of the semaphores in the set are made atomically when this service completes successfully. Partial updates to the *semval* are not performed.

SEM_FLGS

This field contains the IPC_NOWAIT and SEM_UNDO bits. IPC_NOWAIT causes SEM_OP=0 and SEM_OP<0 to return immediately with a return code of EAGAIN if the condition cannot be met; otherwise, processing is suspended. SEM_UNDO instructs the process to maintain an adjustment value for SEM_OP \neg = 0.

number_of_semaphore_operations

(input,INT,4) is a variable for specifying the number of SEM_BUF_ELE elements in the array located at *semaphore_operations*. A value of zero up to the maximum allowed by the system may be specified.

return_value

(output,INT,4) is a variable where the service returns 0 if the request is successful (all of the SEM_OP operations were performed), or -1 if it is unsuccessful (none of the SEM_OP operations were performed).

return_code

(output,INT,4) is a variable where the service stores the return code. A return code is returned only if *return_value* is -1.

reason_code

(output,INT,4) is a variable where the service stores the reason code. A reason code is returned only if *return_value* is -1.

Usage Notes

1. Each semaphore in the semaphore set is represented by an anonymous data structure defined as follows:

semval

unsigned halfword semaphore value

sempid

process ID of the last operation

semncnt

unsigned halfword number of processes waiting for *semval* to become greater than the current value

semzcnt

unsigned halfword number of processes waiting for semval to become zero

- 2. A nonzero SEM_OP value requires write permission (or an EACCES return code results).
- 3. A zero SEM_OP value requires read permission (or an EACCES return code results).
- 4. Upon successful completion, sempid will equal the process ID of the calling process.
- 5. Waiters will be served on a FIFO basis.
- 6. Waiting is done on a thread basis. Multiple threads (even within a single process) could be waiting on the same semaphore.
- 7. Adjustments are maintained on a process basis and can be changed by threads outside or within the process.
- 8. Within an array of semaphore operations, either all of the operations or none of the operations will be performed.
- 9. Incorrect usage of semaphores may result in the application being deadlocked and waiting forever. Techniques such as designing semaphore hierarchy so that the semaphores are obtained in a specific order will avoid deadlocks.
- 10. If the *number_of_semaphore_operations* is zero, the service returns successfully with no semaphore operation being performed.

Characteristics and Restrictions

The invoker is restricted by ownership, read, and read-write permissions defined by the semget (BPX1SGT) and semctl (BPX1SCT) services.

Example

The following code retrieves the PID of the last process to update semaphore 4 from the SEM_ID semaphore set. For the data structure, see <u>"BPXYSEM – Map Interprocess Communications</u> Semaphores" on page 459.

```
R5, BUFFERA
                                       ->Utility buffer
LA
ST R5,BUFA
USING SEM_BUF_ELE,R5
                                       ->1st SEM_BUF_ELE
MVC
        SEM_NUM(2),=AL2(0)
                                      Semaphore number 0
        SEM_OP(2),=AL2(-1) take the resource
SEM_FLG(2),=AL2(SEM_UNDO) flags (undo,wait)
R5_SEM#BUFLEN(,R5) ->next SEM_BUF_ELE
MVC
MVC
LA
MVC
        SEM_NUM(2),=AL2(2)
                                          number 2
       SEM_NUM(2),-DL2(2)release the fourthSEM_OP(2),=AL2(1)release the fourthSEM_FLG(2),=AL2(IPC_NOWAIT)flags (nowait)R5.SEM#BUFLEN(,R5)->next SEM_BUF_ELEnumber 8
MVC
                                                    release the resource
MVC
IA
MVC
MVC
        SEM_OP(2),=AL2(0)
                                                    test for no resource
MVC
        SEM FLG(2),=AL2(0)
                                                    flags (wait)
SPACE
MVC
        ,
NUMB_SEM_OPS(4),=AL2(3) number of SEM_BUF_ELE in BUFFERA
SPACE
                                    Semaphore control operations
CALL
        BPX1SOP,
                                                                                       +
        BPX1SUP,Semaphore control operations(SEM_ID,Input: Semaphore set IDBUFA,Input: ->SEM_BUF_ELENUMB_SEM_OPS,Input: Action to takeRETVAL,Return value: 0, -1 or value
                                                                                       +
                                                                         BPXYSEM +
                                                                                      +
                                                                                      +
        RETCODE,
                                     Return code
                                                                                       +
        RSNCODE),
                                      Reason code
                                                                                       +
                                       -----
        VL,MF=(E,PLIST)
```

Return Codes and Reason Codes

Return Code	Explanation
EACCESS	Permission is denied.
	The following reason code can accompany this return code: JRIpcDenied.
EAGAIN	The operation would result in suspension of the calling process, but the NOWAIT flag was specified.
	The following reason code can accompany this return code: JRIpcRetry.
EDEADLK	The combination of operations can never be satisfied. This condition is detected by analyzing the operations requested and the system maximums; it does not include interactions with other threads. For example, an operation could add 1 to a semaphore, and a later operation in the same SEM_BUF could test it for zero.
	The following reason code can accompany this return code: JRDeadlock.
EFAULT	The <i>semaphore_operations</i> parameter specified an address that caused the service to program check.
	The following reason code can accompany this return code: JRBadAddress.
EFBIG	SEM_NUM exceeds number_of_semaphores - 1.
	The following reason code can accompany this return code: JRSema4BadSemN.
EIDRM	<i>semaphore_set_ID</i> was removed from the system while the invoker was waiting.
	The following reason code can accompany this return code: JRIpcRemoved.

Return Code	Explanation
EINTR	The service was interrupted by a signal.
	The following reason code can accompany this return code: JRIpcSignaled.
EINVAL	The <i>semaphore_set_ID</i> does not represent a semaphore set.
	The following reason code can accompany this return code: JRIpcBadID.
ENOSPC	The space allotted for all semaphore data would be exceeded by the addition of the UNDO structure for this request.
	The following reason code can accompany this return code: JRSemStorageLimit.
ERANGE	An operation would cause <i>semval</i> or <i>semadj</i> to overflow the system- imposed limit. These system limits are defined in the SEM#MAX_VAL and SEM#MAX_ADJ fields of the BPXYSEM macro.
	The following reason codes can accompany this return code: JRSema4BadValue, JRSema4BadAdj.
E2BIG	<i>number_of_semaphore_operations</i> exceeds the maximum allowed by the system.
	The following reason code can accompany this return code: JRSema4BadNOps.

For a complete list of return codes for OpenExtensions callable services, see <u>Appendix A</u>, "Return Codes," <u>on page 487</u>. For a complete list of reason codes for OpenExtensions callable services, with explanations and required actions, see <u>Appendix B</u>, "Reason Codes," on page 495.

Related Services

- "cmsprocclp (BPX1MPC) Clean Up Kernel Resources" on page 38
- "semctl (BPX1SCT) Perform Semaphore Control Operations" on page 264
- "semget (BPX1SGT) Create or Find a Set of Semaphores" on page 269

send (BPX1SND) - Send Data on a Socket

BPX1SND

socket_descriptor buffer_length buffer buffer_ALET flags return_value return_code reason_code

Purpose

Use the send (BPX1SND) service to send data on a socket.

Parameters

socket_descriptor

(input,INT,4) is a variable for specifying the descriptor of the socket.

buffer_length

(input,INT,4) is a variable for specifying the length of the *buffer* parameter.

buffer

(input,CHAR, *buffer_length*) is a variable for specifying the data to be sent.

buffer_ALET

(input,INT,4) is a variable for specifying the access list entry token (ALET) for *buffer*.

Note: This parameter is ignored.

flags

(input,INT,4) is a variable for specifying information about how the data is to be sent. This field is mapped by the BPXYMSGF macro. See "BPXYMSGF — Map the Message Flags" on page 441.

return_value

(output,INT,4) is a variable where the service returns one of the following:

- The number of bytes sent from the buffer, if the request is successful.
- 0, indicating the connection is closed.
- -1, if the request is not successful.

return_code

(output,INT,4) is a variable where the service stores the return code. A return code is returned only if *return_value* is -1.

reason_code

(output,INT,4) is a variable where the service stores the reason code. A reason code is returned only if *return_value* is -1.

Usage Notes

1. The socket must be connected.

2. If there is not enough room to write the data to the output buffer, the service either blocks waiting for room, or returns an EWOULDBLOCK, depending on whether the socket is marked as blocking or nonblocking.

Example

The following code issues a send for a socket. SOCKDESC was returned previously from a call to socket (BPX1SOC). This example follows the rules of reentrancy. For linkage information, see <u>Appendix D</u>, "Reentrant and Nonreentrant Linkage Examples," on page 551. For the data structures, see <u>"BPXYSOCK</u> — Map the SOCKADDR Structure and Constants for Socket-Related Services" on page 465 and "BPXYMSGF — Map the Message Flags" on page 441.

MVC MVC	BUFLENA,=F'16' BUFFERA(16),=CL16'Here is the data'		
SPACE			
CALL	BPX1SND,	Send data on a socket	+
	(SOCKDESC,	Input: Socket Descriptor	+
	=A(L'BUFFERA),	Input: Length of input buffer	+
	BUFFERA,	Input: Address of input buffer	+
	PRIMARYALET,	Input: Alet of input buffer	+
	MSG FLAGS,	Input: Flags	+
	RETVAL,	Return value: Num bytes, 0, or -1	+
	RETCODÉ,	Return code	+
	RSNCODE),	Reason code	+
	VL,MF=(É,PLIST)		

Return Codes and Reason Codes

This service can return the following return codes:

Return Code	Explanation
EBADF	<i>socket_descriptor</i> does not refer to a valid descriptor. The following reason codes can accompany this return code: JRFileDesNotInUse, JRFileNotOpen.
ECONNRESET	Connection reset by peer.
EINTR	A signal interrupted the send before any data was written.
EIO	There has been a network or transport failure. The following reason code can accompany this return code: JRPrevSockError.
EMSGSIZE	The message is too large to be sent all at once, as the socket requires.
ENOBUFS	A buffer could not be obtained.
ENOTCONN	The socket is not connected. The following reason code can accompany this return code: JRSocketNotCon.
ENOTSOCK	<i>socket_descriptor</i> does not refer to a valid socket descriptor. The following reason code can accompany this return code: JRMustBeSocket.
EPIPE	An attempt was made to send to a socket that is shut down or closed.
	This error also generates a SIGPIPE signal.
ESHUTDOWN	There is no data to read on the socket, and it has been shut down for reading.
EWOULDBLOCK	The socket is marked nonblocking, and no space is available for data to be written.

For a complete list of return codes for OpenExtensions callable services, see <u>Appendix A, "Return Codes,"</u> on page 487. For a complete list of reason codes for OpenExtensions callable services, with explanations and required actions, see <u>Appendix B</u>, "Reason Codes," on page 495.

Related Services

- "read (BPX1RED) Read from a File or Socket" on page 228
- "readv (BPX1RDV) Read Data and Store It in a Set of Buffers" on page 238
- "recv (BPX1RCV) Receive Data on a Socket and Store It in a Buffer" on page 243
- <u>"recvfrom (BPX1RFM)</u> Receive Data from a Socket and Store It in a Buffer" on page 245
- <u>"recvmsg (BPX2RMS)</u> Receive Messages on a Socket and Store Them in Message Buffers" on page 248
- "sendmsg (BPX2SMS) Send Messages on a Socket" on page 280
- "sendto (BPX1STO) Send Data on a Socket" on page 283
- "write (BPX1WRT) Write to a File or Socket" on page 401
- "writev (BPX1WRV) Write Data from a Set of Buffers" on page 404

sendmsg (BPX2SMS) – Send Messages on a Socket

BPX2SMS

socket_descriptor message_headers flags IOV_ALET IOV_buffer_ALET return_value return_code reason_code

Purpose

Use the sendmsg (BPX2SMS) service to send messages on a socket.

Parameters

socket_descriptor

(input,INT,4) is a variable for specifying the descriptor of the socket.

message_headers

(input,CHAR,length of BPXYMSGH) is a variable for specifying the message headers. This field is mapped by the BPXYMSGH macro. Each message header contains a pointer to an I/O vector structure, which contains information about the buffers from which the messages are to be sent. The I/O vector structure is mapped by the BPXYIOV macro. See <u>"BPXYMSGH – Map the Message Headers" on page</u> 443 and "BPXYIOV – Map the I/O Vector Structure" on page 430.

flags

(input,INT,4) is a variable for specifying information about how the data is to be sent. This field is mapped by the BPXYMSGF macro. See "BPXYMSGF — Map the Message Flags" on page 441.

IOV_ALET

(input,INT,4) is a variable for specifying the access list entry token (ALET) for the I/O vector (IOV) structure specified in *message_headers*.

Note: This parameter is ignored.

IOV_buffer_ALET

(input,INT,4) is a variable for specifying the ALET for the buffers that are pointed to by the IOV structure in *message_headers*.

Note: This parameter is ignored.

return_value

(output,INT,4) is a variable where the service returns the number of bytes sent from the buffers if the request is successful, or -1 if it is not successful.

return_code

(output,INT,4) is a variable where the service stores the return code. A return code is returned only if *return_value* is -1.

reason_code

(output,INT,4) is a variable where the service stores the reason code. A reason code is returned only if *return_value* is -1.

Usage Notes

- 1. The socket can be either connected or unconnected. For connected sockets, the sockaddr portion of the msghdr structure is ignored.
- 2. If there is not enough room to write the data to an output buffer, the service either blocks waiting for an output buffer to become available, or returns an EWOULDBLOCK, depending on whether the socket is marked as blocking or nonblocking.
- 3. When sending IPv6 Raw packets to an IPv4 mapped address, the data must be a valid IPv4 datagram, including the IPv4 header.

Example

The following code sends a message on a socket. SOCKDESC was returned from a previous call to socket (BPX1SOC). This example follows the rules of reentrancy. For linkage information, see Appendix D, "Reentrant and Nonreentrant Linkage Examples," on page 551. For the data structures, see "BPXYSOCK — Map the SOCKADDR Structure and Constants for Socket-Related Services" on page 465, "BPXYIOV — Map the I/O Vector Structure" on page 430, and "BPXYMSGF — Map the Message Flags" on page 441.

	XC LA ST LA ST LA ST MVI	MSGH, MSGH R2, SOCKADDR R2, MSGHNAMEPTR R2, SOCK#LEN+SOCK_SUN#H R2, MSGHNAMELEN R2, IOV R2, MSGHIOVPTR MSGHIOVNUM, 1	Clear msgh Store the address of sockaddr LEN
*	LA ST LA ST MVC	R2,BUFFERA R2,IOV_BASE R2,16 R2,IOV_LEN BUFFERA(16),=CL16'Here	e is the data'
*	CALL	BPX2SMS, (SOCKDESC, MSGH, MSG_FLAGS, PRIMARYALET, PRIMARYALET, RETVAL, RETCODE, RSNCODE), VL,MF=(E,PLIST)	Send a message on a socket Input: Socket Descriptor Input: Address of BPXYMSGH Input: Flags Input: Alet of the iov Input: Alet of the buffers in iov Return value: Num bytes or -1 Return code Reason code

Return Codes and Reason Codes

Return Code	Explanation
EAFNOSUPPORT	The address family that was specified in the message header is not the same as the address family that owns the socket.
EBADF	A file descriptor that was not valid was supplied. The following reason codes can accompany this return code: JRFileDesNotInUse, JRFileNotOpen.
ECONNRESET	Connection reset by peer.
EINTR	A signal interrupted the sendmsg service before any data was written.
EINVAL	One of the input parameters was incorrect. The following reason codes can accompany this return code: JROutOfRange, JRSocketCallParmError, JRSockNoName.
EIO	There was an I/O error. The following reason code can accompany this return code: JRPrevSockError.
EMSGSIZE	The message is too large to be sent all at once, as the socket requires.

Return Code	Explanation
ENOBUFS	A buffer could not be obtained.
ENOTCONN	The socket was not connected. The following reason code can accompany this return code: JRSocketNotCon.
ENOTSOCK	<i>socket_descriptor</i> does not refer to a valid socket descriptor. The following reason code can accompany this return code: JRMustBeSocket.
EPIPE	An attempt was made to send a message to a socket that is shut down or closed.
	This error also generates a SIGPIPE signal.
ESHUTDOWN	There is no data to read on the socket, and it has been shut down for reading.
EWOULDBLOCK	The socket is marked nonblocking, and no space is available for data to be written.

For a complete list of return codes for OpenExtensions callable services, see <u>Appendix A</u>, "Return Codes," <u>on page 487</u>. For a complete list of reason codes for OpenExtensions callable services, with explanations and required actions, see <u>Appendix B</u>, "Reason Codes," on page 495.

Related Service

Another callable service related to this service is:

• <u>"recvmsg (BPX2RMS) – Receive Messages on a Socket and Store Them in Message Buffers" on page</u> 248

sendto (BPX1STO) - Send Data on a Socket

BPX1STO

socket_descriptor buffer_length buffer buffer_ALET flags sockaddr_length sockaddr return_value return_code reason_code

Purpose

Use the sendto (BPX1STO) service to send data on a socket.

Parameters

socket_descriptor

(input,INT,4) is a variable for specifying the descriptor of the socket.

buffer_length

(input,INT,4) is a variable for specifying the length of the *buffer* parameter.

buffer

(input,CHAR, buffer_length) is a variable for specifying the buffer from which the data is to be sent.

buffer_ALET

(input,INT,4) is a variable for specifying the access list entry token (ALET) for *buffer*.

Note: This parameter is ignored.

flags

(input,INT,4) is a variable for specifying information about how the data is to be sent. This field is mapped by the BPXYMSGF macro. See "BPXYMSGF — Map the Message Flags" on page 441.

sockaddr_length

(input,INT,4) is a variable for specifying the length of the *sockaddr* parameter. This value should be less than 4096 bytes (4KB).

sockaddr

(input,INT,sockaddr_length) is a variable for specifying the SOCKADDR structure containing the socket address to which the data is to be sent. This field is mapped by the BPXYSOCK macro. See "BPXYSOCK — Map the SOCKADDR Structure and Constants for Socket-Related Services" on page 465. For connected sockets, this address is ignored.

return_value

(output,INT,4) is a variable where the service returns the number of bytes sent on the socket if the request is successful, or -1 if it is not successful.

return_code

(output,INT,4) is a variable where the service stores the return code. A return code is returned only if *return_value* is -1.

reason_code

(output,INT,4) is a variable where the service stores the reason code. A reason code is returned only if *return_value* is -1.

Usage Notes

- 1. A datagram socket can be unconnected.
- 2. If the sending socket has no space to hold the message that is to be transmitted, the sendto service either blocks waiting for an output buffer to become available, or returns an EWOULDBLOCK, depending on whether the socket is marked blocking or nonblocking.
- 3. When sending IPv6 Raw packets to an IPv4 mapped address, the data must be a valid IPv4 datagram, including the IPv4 header.

Example

The following code issues a sendto for a socket. SOCKDESC was returned from a previous call to either socket (BPX1SOC) or accept (BPX1ACP). This example follows the rules of reentrancy. For linkage information, see Appendix D, "Reentrant and Nonreentrant Linkage Examples," on page 551. For the data structures, see <u>"BPXYSOCK – Map the SOCKADDR Structure and Constants for Socket-Related Services"</u> on page 465 and "BPXYMSGF – Map the Message Flags" on page 441.

```
MVC
       BUFFERA(16),=CL16'Here is the data'
       R2, BUFFERA
LA
ST
       R2, IOV_BASE
       IOV_LEN,16
MVI
SPACE
                                    Send data to a socket
Input: Socket Descriptor
       BPX1ST0
CALL
       (SOCKDESC, Input: Socket Descriptor +
=A(L'BUFFERA), Input: Length of the input buffer +
                                  Input: Address of the input buffer+
Input: Alet of the input buffer +
       BUFFERA,
       PRIMARYALET,
       MSG_FLAGS,
=A(L'SOCKADDR),
                                    Input: Flags
                                   Input: Length of the socket addr
Input: The socket address
       SOCKADDR,
       RETVAL,
                                    Return value: Num bytes or -1
                                                                                  +
       RETCODÉ,
                                    Return code
                                                                                  +
       RSNCODE),
                                    Reason code
       VL, MF=(É, PLIST)
```

Return Codes and Reason Codes

Return Code	Explanation
EAFNOSUPPORT	The address family that was specified in the sockaddr is not the same address family as the socket.
EBADF	A file descriptor that was not valid was specified.The following reason codes can accompany this return code: JRFileDesNotInUse, JRFileNotOpen.
ECONNRESET	Connection reset by peer. The following reason code can accompany this return code: JRSocketNotCon.
EINTR	A signal interrupted the sendto service before any data was written.
EINVAL	One of the input parameters was incorrect. The following reason codes can accompany this return code: JRSocketCallParmError, JRSockNoName.
EIO	There was an I/O error. The following reason code can accompany this return code: JRPrevSockError.
EMSGSIZE	The message is too large to be sent all at once, as the socket requires.
ENOBUFS	A buffer could not be obtained.

Return Code	Explanation
ENOTCONN	The socket was not connected. The following reason code can accompany this return code: JRSocketNotCon.
ENOTSOCK	<i>socket_descriptor</i> does not refer to a valid socket descriptor. The following reason code can accompany this return code: JRMustBeSocket.
EPIPE	An attempt was made to send to a socket that is shut down or closed.
	This error also generates a SIGPIPE signal.
EPROTOTYPE	The address specifies a socket that is not the correct type for this request.
ESHUTDOWN	There is no data to read on the socket, and it has been shut down for reading.
EWOULDBLOCK	The socket is marked nonblocking, and no space is available for data to be written.

The following are for AF_UNIX only:

Return Code	Explanation
EACCES	The process does not have search permission on a component of the path prefix, or it does not have write access to the named socket.
EIO	An I/O error occurred while reading from or writing to the file system.
ELOOP	Too many symbolic links were encountered in translating the path name in the socket address.
ENAMETOOLONG	A component of a path name exceeded NAME_MAX characters, or an entire path name exceeded PATH_MAX characters.
ENOENT	A component of the path name does not name an existing file, or the path name is an empty string.
ENOTDIR	A component of the path prefix of the path name in the socket address is not a directory.

For a complete list of return codes for OpenExtensions callable services, see <u>Appendix A</u>, "Return Codes," <u>on page 487</u>. For a complete list of reason codes for OpenExtensions callable services, with explanations and required actions, see <u>Appendix B</u>, "Reason Codes," on page 495.

Related Services

- "read (BPX1RED) Read from a File or Socket" on page 228
- "readv (BPX1RDV) Read Data and Store It in a Set of Buffers" on page 238
- "recv (BPX1RCV) Receive Data on a Socket and Store It in a Buffer" on page 243
- "recvfrom (BPX1RFM) Receive Data from a Socket and Store It in a Buffer" on page 245
- <u>"recvmsg (BPX2RMS)</u> Receive Messages on a Socket and Store Them in Message Buffers" on page 248
- "send (BPX1SND) Send Data on a Socket" on page 277
- "sendmsg (BPX2SMS) Send Messages on a Socket" on page 280
- "write (BPX1WRT) Write to a File or Socket" on page 401
- "writev (BPX1WRV) Write Data from a Set of Buffers" on page 404

setegid (BPX1SEG) — Set the Effective Group ID

BPX1SEG

group_ID return_value return_code reason_code

Purpose

Use the setegid (BPX1SEG) service to set the effective group ID (GID) of a process.

Parameters

group_ID

(input,INT,4) is a variable for specifying the group ID the calling process wishes to assume.

return_value

(output,INT,4) is a variable where the service returns 0 if the request is successful, or -1 if it is not successful.

return_code

(output,INT,4) is a variable where the service stores the return code. A return code is returned only if *return_value* is -1.

reason_code

(output,INT,4) is a variable where the service stores the reason code. A reason code is returned only if *return_value* is -1.

Usage Notes

- 1. If *group_ID* is equal to the real group ID or saved set-group-ID of the process, the effective group ID is set to *group_ID*.
- 2. If the calling process has the appropriate privileges, the effective group ID is set to *group_ID*. Refer to "Authorization" on page 10 for information on appropriate privileges.
- 3. The setegid (BPX1SEG) service does not change any supplementary group IDs of the calling process.

Example

The following code sets the effective group ID of the invoker to 1. This example follows the rules of reentrancy. For linkage information, see <u>Appendix D</u>, "Reentrant and Nonreentrant Linkage Examples," on page 551.

+

+

+

+

Return Codes and Reason Codes

Return Code	Explanation
ECMSERR	A CMS error was detected during CP processing.
	Either the POSIX communication area was not previously defined to CP, or the active PID in the POSIX communication area was not allocated to the caller. The following reason code can accompany this return code: JrInternalError.
ECPERR	An error was detected during CP processing.
	Either the parameter list passed to CP contained incorrect values, the specified group ID was not found in the group database, or the group database contained invalid data or was inaccessible. Consult the reason code to determine the exact reason the error occurred. The following reason code can accompany this return code: JrCPInternalError.
EINVAL	The group_ID specified is invalid or undefined.
EPERM	The process does not have the appropriate privileges to set the group ID. Refer to <u>"Authorization" on page 10</u> for information on appropriate privileges.

For a complete list of return codes for OpenExtensions callable services, see <u>Appendix A</u>, "Return Codes," <u>on page 487</u>. For a complete list of reason codes for OpenExtensions callable services, with explanations and required actions, see <u>Appendix B</u>, "Reason Codes," on page 495.

Related Services

- "exec (BPX1EXC) Run a Program" on page 72
- "getegid (BPX1GEG) Get the Effective Group ID" on page 114
- "getgid (BPX1GID) Get the Real Group ID" on page 116
- "setgid (BPX1SGI) Set the Group ID" on page 290
- "setuid (BPX1SUI) Set User IDs" on page 299.

seteuid (BPX1SEU) — Set the Effective User ID

BPX1SEU

user_ID return_value return_code reason_code

Purpose

Use the seteuid (BPX1SEU) service to set the effective user ID (UID) of a process.

Parameters

user_ID

(input,INT,4) is a variable for specifying the user ID the calling process wishes to assume.

return_value

(output,INT,4) is a variable where the service returns 0 if the request is successful, or -1 if it is not successful.

return_code

(output,INT,4) is a variable where the service stores the return code. A return code is returned only if *return_value* is -1.

reason_code

(output,INT,4) is a variable where the service stores the reason code. A reason code is returned only if *return_value* is -1.

Usage Note

If *user_ID* is the same as the process's real user ID or saved set-user-ID, or the user has the appropriate privilege, the seteuid (BPX1SEU) service sets the effective user ID to be the same as *user_ID*. See "Authorization" on page 10.

Example

The following code sets the effective user ID of the invoker to 1. This example follows the rules of reentrancy. For linkage information, see <u>Appendix D</u>, "Reentrant and Nonreentrant Linkage Examples," on page 551.

+

+

+

+

+

Return Codes and Reason Codes

Return Code	Explanation
ECMSERR	A CMS error was detected during CP processing.
	Either the POSIX communication area was not previously defined to CP, or the active PID in the POSIX communication area was not allocated to the caller. The following reason code can accompany this return code: JrInternalError.
ECPERR	An error was detected during CP processing.
	Either the parameter list passed to CP contained incorrect values, the specified user ID was not found in the user database, or the user database contained invalid data or was inaccessible. Consult the reason code to determine the exact reason the error occurred. The following reason code can accompany this return code: JrCPInternalError.
EINVAL	The <i>user_ID</i> specified is invalid or undefined.
EPERM	The process does not have the appropriate privileges to set the user ID. See "Authorization" on page 10.

For a complete list of return codes for OpenExtensions callable services, see <u>Appendix A</u>, "Return Codes," <u>on page 487</u>. For a complete list of reason codes for OpenExtensions callable services, with explanations and required actions, see <u>Appendix B</u>, "Reason Codes," on page 495.

Related Services

- "geteuid (BPX1GEU) Get the Effective User ID" on page 115
- "getuid (BPX1GUI) Get the Real User ID" on page 141
- "setuid (BPX1SUI) Set User IDs" on page 299.

setgid (BPX1SGI) — Set the Group ID

BPX1SGI

group_ID return_value return_code reason_code

Purpose

Use the setgid (BPX1SGI) service to set the real, effective, and saved-set group IDs (GIDs) for the calling process.

Parameters

group_ID

(input,INT,4) is a variable for specifying the group ID the calling process wishes to assume.

return_value

(output,INT,4) is a variable where the service returns 0 if the request is successful, or -1 if it is not successful.

return_code

(output,INT,4) is a variable where the service stores the return code. A return code is returned only if *return_value* is -1.

reason_code

(output,INT,4) is a variable where the service stores the reason code. A reason code is returned only if *return_value* is -1.

Usage Notes

- 1. If *group_ID* is equal to the real group ID or saved set-group-ID of the process, the effective group ID is set to *group_ID*.
- 2. If the calling process has the appropriate privileges, then the real, saved set, and effective group IDs are set to group_ID. See "Authorization" on page 10.
- 3. The setgid (BPX1SGI) service does not change any supplementary group IDs of the calling process.

Example

The following code sets the real, effective, and save group IDs to 1. The caller has an effective user UD of 0. This example follows the rules of reentrancy. For linkage information, see <u>Appendix D</u>, "Reentrant and <u>Nonreentrant Linkage Examples</u>," on page 551.

USERID,=XL4'00000001' Value of new group user ID MVC SPACE Β́ΡΧ1SGI, Set group ID CALL + (GROUPID, Input: Group ID + RETVAL, Return value: 0 or -1 + RETCODE Return code RSNCODE), VL,MF=(E,PLIST) Reason code

Return Codes and Reason Codes

Return Code	Explanation
ECMSERR	A CMS error was detected during CP processing.
	Either the POSIX communication area was not previously defined to CP, or the active PID in the POSIX communication area was not allocated to the caller. The following reason code can accompany this return code: JRInternalError.
ECPERR	An error was detected during CP processing.
	Either the parameter list passed to CP contained incorrect values, the specified group ID was not found in the group database, or the group database contained invalid data or was inaccessible.
	Consult the reason code to determine the exact reason the error occurred. The following reason code can accompany this return code: JRCPInternalError.
EINVAL	The group_ID specified is invalid or undefined.
EPERM	The process does not have the appropriate privileges to set the group ID. See "Authorization" on page 10.

For a complete list of return codes for OpenExtensions callable services, see <u>Appendix A</u>, "Return Codes," <u>on page 487</u>. For a complete list of reason codes for OpenExtensions callable services, with explanations and required actions, see Appendix B, "Reason Codes," on page 495.

Related Services

- "exec (BPX1EXC) Run a Program" on page 72
- "getegid (BPX1GEG) Get the Effective Group ID" on page 114
- "getgid (BPX1GID) Get the Real Group ID" on page 116
- "setegid (BPX1SEG) Set the Effective Group ID" on page 286
- "setuid (BPX1SUI) Set User IDs" on page 299.

setopen (BPX1VM6) — Perform OpenExtensions Platform Set Functions

BPX1VM6

function_code return_value return_code reason_code

Purpose

Use the setopen (BPX1VM6) service to set certain flags specific to the OpenExtensions platform without creating a new POSIX process in the virtual machine.

Parameters

function_code

(input,INT,4) is a variable for specifying the function to be performed. This variable is mapped by the BPXYVM6 macro. See <u>"BPXYVM6 – Map the Function Code Values for the setopen Service" on page</u> 483. The possible function codes are:

Function Code	Meaning
VM6_EXECLEVEL_OFF	Turn off the exec level processing flag so CMS will create a new POSIX process when invoking an OpenExtensions service.
VM6_EXECLEVEL_ON	Turn on the exec level processing flag so CMS will not create a new POSIX process when invoking an OpenExtensions service.

return_value

(output,INT,4) is a variable where the service returns 0 if the request completes successfully, or -1 if the request is not successful.

return_code

(output,INT,4) is a variable where the service stores the return code. A return code is returned only if *return_value* is -1.

reason_code

(output,INT,4) is a variable where the service stores the reason code. A reason code is returned only if *return_value* is -1.

Usage Notes

1. OpenExtensions services make use of CMS Multitasking services. An application that uses OpenExtensions services cannot issue OpenExtensions calls from interrupt handlers and cannot use non-CMS Multitasking wait services.

Example

For linkage information, see <u>Appendix D</u>, "Reentrant and Nonreentrant Linkage Examples," on page 551. For the data structure, see <u>"BPXYVM6 – Map the Function Code Values for the setopen Service" on page</u> 483.

> LA R15,VM6_EXECLEVEL_ON ST R15,VMFUNC SPACE , CALL BPX1VM6, Perform OpenExtensions set func

+

+ +

(VMFUNC,	
RETVAL,	
RETCODE,	
RSNCODE),	
VL,MF=(E,PLIST)	

Input: setopen, BPXYVM6 Return value: 0 or -1 Return code Reason code

Return Codes and Reason Codes

This service can return the following return codes:

Return Code	Explanation
EINVAL	The <i>function_code</i> parameter is incorrect.

For a complete list of return codes for OpenExtensions callable services, see <u>Appendix A</u>, "Return Codes," <u>on page 487</u>. For a complete list of reason codes for OpenExtensions callable services, with explanations and required actions, see Appendix B, "Reason Codes," on page 495.

setpgid (BPX1SPG) — Set a Process Group ID for Job Control

BPX1SPG

process_ID process_group_ID return_value return_code reason_code

Purpose

Use the setpgid (BPX1SPG) service to place the calling process or a child process of the calling process in a process group. You identify the group by specifying a process group ID. You can assign a process to a different group, or you can start a new group with that process as its leader.

Parameters

process_ID

(input,INT,4) is a variable for specifying the ID of the process to be placed in the process group. If the ID is specified as 0, the system uses the process ID of the calling process.

process_group_ID

(input,INT,4) is a variable for specifying the ID of the process group where *process_ID* is assigned. If the ID is specified as 0, the system uses the process group ID indicated by the *process_ID* parameter.

return_value

(output,INT,4) is a variable where the service returns 0 if the request is successful, or -1 if it is not successful.

return_code

(output,INT,4) is a variable where the service stores the return code. A return code is returned only if *return_value* is -1.

reason_code

(output,INT,4) is a variable where the service stores the reason code. A reason code is returned only if *return_value* is -1.

Usage Notes

1. The process group ID to be assigned to the group must be within the calling process's session.

2. The process identified by the process_ID parameter:

- Must be the calling process or a child process of the calling process
- If it is a child process of the calling process, must not have successfully issued one of the exec() functions or must not have been created by one of the spawn() functions
- Must be in the same session as the process that issued the service
- Cannot be the session leader.
- 3. You cannot use the setpgid service to set the process group ID for a child process created by the spawn service, because spawn automatically invokes the exec service for the child. If you want to set a process group ID for the child process that is different from the process group ID of the parent, you must specify the process group ID for the child when you invoke spawn.

Characteristics and Restrictions

See the conditions described under *return_code*.

Example

The following code places the invoking process in its own process group (zeros indicate that the process group ID is to be set to the process ID). This example follows the rules of reentrancy. For linkage information, see Appendix D, "Reentrant and Nonreentrant Linkage Examples," on page 551.

```
Process ID - current to leader
Group ID - current to leader
MVC
       PROCID, =A(0)
MVC
       GROUP, =A(0)
SPACE
CALL BPX1SPG,
                                  Set process group ID for Job Ctl +
                                  Input: Process to be placed in grp+
       (PROCID,
                                  Input: Target group
Return value: 0 or -1
       GROUP,
                                                                            +
       RETVAL,
                                                                            +
       RETCODE,
                                  Return code
                                                                            +
       RSNCODE),
                                  Reason code
                                                                            +
       VL,MF=(E,PLIST)
```

Return Codes and Reason Codes

This service can return the following return codes:

Return Code	Explanation
EACCES	The value of <i>process_ID</i> matches the process ID of a child of the calling process, but the child either has successfully invoked one of the exec() functions or was created by one of the spawn() functions.
	Access to the target process was denied.
	Consult the reason code to determine the exact reason the error occurred. The following reason code can accompany this return code: JRSetpgidAfterSpawn.
EINVAL	The <i>process_group_ID</i> parameter is less than zero or has some other unsupported value.
	Consult the reason code to determine the exact reason the error occurred. The following reason code can accompany this return code: JRNoSuchPid.
EPERM	The calling process cannot change the process group ID of the specified process.
	Consult the reason code to determine the exact reason the error occurred. The following reason codes can accompany this return code: JRPidEQSessLeader, JRPidDifferentSession, and JrPgidDifferentSession.
ESRCH	The specified <i>process_ID</i> is not that of the calling process nor of any of its children.
	Consult the reason code to determine the exact reason the error occurred. The following reason codes can accompany this return code: JRNoSuchPid and JRNotDescendant.

For a complete list of return codes for OpenExtensions callable services, see <u>Appendix A</u>, "Return Codes," <u>on page 487</u>. For a complete list of reason codes for OpenExtensions callable services, with explanations and required actions, see <u>Appendix B</u>, "Reason Codes," on page 495.

Related Services

setpgid (BPX1SPG)

- <u>"exec (BPX1EXC) Run a Program" on page 72</u>
- "getpgrp (BPX1GPG) Get the Process Group ID" on page 129
- "setsid (BPX1SSI) Create a Session and Set the Process Group ID" on page 297
- <u>"tcsetpgrp (BPX1TSP)</u> Set the Foreground Process Group ID" on page 369.

setsid (BPX1SSI) — Create a Session and Set the Process Group ID

BPX1SSI

process_group_ID return_code reason_code

Purpose

Use the setsid (BPX1SSI) service to create a new session with the calling process as its session leader. The caller becomes the process group leader of a new process group.

Parameters

process_group_ID

(output,INT,4) is a variable where, if successful, the service returns the process group ID of the new group. The new process group ID is the same as the process ID of the caller.

If not successful in creating a new session, the service returns -1 as the *process_group_ID* value.

return_code

(output,INT,4) is a variable where the service stores the return code. A return code is returned only if *process_group_ID* is -1.

reason_code

(output,INT,4) is a variable where the service stores the reason code. A reason code is returned only if *process_group_ID* is -1.

Usage Note

The calling process does not have a controlling terminal.

Characteristics and Restrictions

The calling process must not already be a process group leader.

Example

The following code creates a session and a process group (and is the leader of both). This example follows the rules of reentrancy. For linkage information, see <u>Appendix D</u>, "Reentrant and Nonreentrant Linkage Examples," on page 551.

CALL	BPX1SSI, (RETVAL, RETCODE, RSNCODE),	value: code	process new ses	
	VL,MF=(E,PLIST)	 	 	

Return Codes and Reason Codes

Return Code	Explanation	
EPERM	The caller is already a process group leader, or the caller's process ID matches the process group ID of some other process.	
	Consult the reason code to determine the exact reason the error occurred. The following reason code can accompany this return code: JRCallerIsPgLeader.	

For a complete list of return codes for OpenExtensions callable services, see <u>Appendix A</u>, "Return Codes," <u>on page 487</u>. For a complete list of reason codes for OpenExtensions callable services, with explanations and required actions, see <u>Appendix B</u>, "Reason Codes," on page 495.

Related Services

- "exec (BPX1EXC) Run a Program" on page 72
- "_exit (BPX1EXI) End a Process and Bypass the Cleanup" on page 79
- "getpid (BPX1GPI) Get the Process ID" on page 130
- <u>"kill (BPX1KIL) Send a Signal to a Process" on page 146</u>
- "setpgid (BPX1SPG) Set a Process Group ID for Job Control" on page 294
- "sigaction (BPX1SIA) Examine or Change a Signal Action" on page 315
- "spawn (BPX1SPN) Spawn a Process" on page 333.

setuid (BPX1SUI) - Set User IDs

BPX1SUI

user_ID return_value return_code reason_code

Purpose

Use the setuid (BPX1SUI) service to set the real, effective, and saved set user IDs for the current process.

Parameters

user_ID

(input,INT,4) is a variable for specifying the user ID the process wants to assume.

return_value

(output,INT,4) is a variable where the service returns 0 if the request is successful, or -1 if it is not successful.

return_code

(output,INT,4) is a variable where the service stores the return code. A return code is returned only if *return_value* is -1.

reason_code

(output,INT,4) is a variable where the service stores the reason code. A reason code is returned only if *return_value* is -1.

Usage Notes

- 1. If *user_ID* is the same as the process's real user ID or saved-set user ID, the setuid (BPX1SUI) service sets the effective user ID to be the same as *user_ID*.
- 2. If the calling process has appropriate privileges, then the real, effective, and saved-set user IDs are set to *user_ID*. See "Authorization" on page 10.

Example

The following code sets the effective user ID to 1. The calling process has an effective UID of 3 and a real UID of 1. This example follows the rules of reentrancy. For linkage information, see <u>Appendix D</u>, "Reentrant and Nonreentrant Linkage Examples," on page 551.

```
USERID,=XL4'00000001' Value of new user ID
MVC.
MVC
      USERID,..
                            User ID to be set from a getuid
SPACE
     .
BPX1SUI,
CALL
                           Set user ID
      (USERID,
                            Input: User ID to be set
                                                               +
      RETVAL,
                            Return value: 0 or -1
                                                               +
      RETCODE,
                            Return code
                                                               +
      RSNCODE)
                            Reason code
      VL,MF=(É,PLIST)
```

Return Codes and Reason Codes

Return Code	Explanation
ECMSERR	A CMS error was detected during CP processing.
	Either the POSIX communication area was not previously defined to CP, or the active PID in the POSIX communication area was not a PID allocated to the caller. The following reason codes can accompany this return code: JrInternalError.
ECPERR	An error was detected during CP processing.
	Either the parameter list passed to CP contained incorrect values, the specified user ID was not found in the user database, or the user database contained invalid data or was inaccessible. Consult the reason code to determine the exact reason the error occurred. The following reason code can accompany this return code: JrCPInternalError.
EINVAL	The user ID specified is invalid or undefined.
EPERM	The process does not have the appropriate privileges to set the user ID. See <u>"Authorization" on page 10</u> .

For a complete list of return codes for OpenExtensions callable services, see <u>Appendix A</u>, "Return Codes," <u>on page 487</u>. For a complete list of reason codes for OpenExtensions callable services, with explanations and required actions, see Appendix B, "Reason Codes," on page 495.

Related Services

- "exec (BPX1EXC) Run a Program" on page 72
- "geteuid (BPX1GEU) Get the Effective User ID" on page 115
- "getuid (BPX1GUI) Get the Real User ID" on page 141
- "seteuid (BPX1SEU) Set the Effective User ID" on page 288
- "setgid (BPX1SGI) Set the Group ID" on page 290.

shmat (BPX1MAT) – Attach a Shared Memory Segment

BPX1MAT

shared_memory_ID shared_memory_address shared_memory_flag return_value return_code reason_code

Purpose

Use the shmat (BPX1MAT) service to attach a shared memory segment.

Parameters

shared_memory_segment_ID

(input,INT,4) is a variable for specifying the shared memory segment identifier. This value is obtained by the shmget (BPX1MGT) service.

shared_memory_address

(input,INT,4) is a variable for specifying the address in the caller's address space where storage is to be obtained and the shared memory segment is to be attached. This must be 0, which specifies that the segment is to be attached at the first available address selected by the system on a page boundary.

shared_memory_flag

(input,INT,4) is a variable for specifying additional characteristics:

SHM_RDONLY

Specifies that the segment is to be attached for read only. Otherwise, the segment is attached for read and write.

SHM_RND

Causes the storage address specified in *shared_memory_address* to be truncated to a page boundary (that is, the last 12 bits will be zero).

These flags are defined in the BPXYSHM macro. See <u>"BPXYSHM – Map Interprocess Communications</u> Shared Memory Segments" on page 461.

return_value

(output,INT,4) is a variable where the service returns the address of the segment if the request is successful, or -1 if it is not successful.

return_code

(output,INT,4) is a variable where the service stores the return code. A return code is returned only if *return_value* is -1.

reason_code

(output,INT,4) is a variable where the service stores the reason code. A reason code is returned only if *return_value* is -1.

Usage Notes

1. If an attempt is made to access memory outside the shared memory segment, normal address space storage is accessed.

- 2. It is the application's responsibility to determine the length of the shared memory segment that is attached.
- 3. If the SHM_RDONLY flag is set, read-only access is enforced only for subsequent calls to shared memory segment (shmxxx) services. It cannot be enforced to prevent actual updating of the shared memory segment. It is the responsibility of the application to behave correctly.
- 4. Because of the nature of mapping a shared memory segment to different addresses within the multiple processes it is attached to, relative addresses should be used as pointers within the shared memory segment.

Characteristics and Restrictions

The invoker is restricted by ownership, read, and read-write permissions defined by the shmget (BPX1MGT) and shmctl (BPX1MCT) services.

Example

The following code attaches a shared memory segment. For the data structure, see <u>"BPXYSHM – Map</u> Interprocess Communications Shared Memory Segments" on page 461.

CALL	BPX1MAT,			segment control	+
	(SHM_ID,	Input:	Shared	memory segment ID	+
	SEGADDR,	Input:	ST loc	for seg address	+
	=A(0),	Input:	Flags	BPXYSHM	+
	RETVAL,	Return	value:	0, -1 or value	+
	RETCODE,	Return	code		+
	RSNCODE),	Reason	code		+
	VL,MF=(E,PLIST)				-

Return Codes and Reason Codes

Return Code	Explanation
EACCES	Operation permission is denied to the caller. The combination of shared_memory_flag and permissions denies the requester access.
	The following reason code can accompany this return code: JRIpcDenied.
EINVAL	One or more of the following conditions exist:
	 shared_memory_segment_ID is not a valid shared memory segment identifier.
	 shared_memory_address is not zero.
	 shared_memory_address is not on a page boundary, and SHM_RND was not specified.
	The following reason codes can accompany this return code: JRIpcBadID, JRBadAddress, JRNotKey8.
EMFILE	The number of shared memory segments attached to the caller's process exceeds the system-imposed maximum.
	The following reason code can accompany this return code: JRShmMaxAttach.
ENOMEM	The available system storage is not large enough to accommodate the shared memory segment.
	The following reason codes can accompany this return code: JRNoUserStorage, JRSMNoStorage, JRIarvserv, JRShrStgShortage.

For a complete list of return codes for OpenExtensions callable services, see <u>Appendix A</u>, "Return Codes," <u>on page 487</u>. For a complete list of reason codes for OpenExtensions callable services, with explanations and required actions, see Appendix B, "Reason Codes," on page 495.

Related Services

- "shmctl (BPX1MCT) Perform Shared Memory Segment Control Operations" on page 304
- "shmdt (BPX1MDT) Detach a Shared Memory Segment" on page 307
- "shmget (BPX1MGT) Create or Find a Shared Memory Segment" on page 309

shmctl (BPX1MCT) — Perform Shared Memory Segment Control Operations

BPX1MCT

shared_memory_segment_ID command buffer_address return_value return_code reason_code

Purpose

Use the shmctl (BPX1MCT) service to do various shared memory segment control operations, including getting status, changing variables, and removing a segment from the system.

Parameters

shared_memory_segment_ID

(input,INT,4) is a variable for specifying the shared memory segment identifier. This value is returned by the shmget (BPX1MGT) service.

command

(input,INT,4) is a variable for specifying a command that identifies the operation to be performed. The command constants are defined in the BPXYIPCP macro. See <u>"BPXYIPCP – Map Interprocess</u> Communications Permissions" on page 431. The possible commands are:

Command

Operation

IPC_STAT

Obtains status information about *shared_memory_segment_ID*, if the current process has read permission. This information is stored in the area pointed to by the *buffer_address* parameter and mapped by the SHMID_DS data structure in the BPXYSHM macro.

IPC_SET

Sets the values of IPC_UID, IPC_GID, and IPC_MODE for *shared_memory_segment_ID*. The values to be set are taken from the SHMID_DS data structure pointed to by the *buffer_address* parameter. You can specify any values for IPC_UID and IPC_GID. For IPC_MODE, you can specify only the mode bits defined for the *shared_memory_flags* parameter of the shmget (BPX1MGT) service.

Note: The IPC_ values set with this command are defined in the BPXYIPCP macro and mapped into the SHM_PERM field of the SHMID_DS structure in the BPXYSHM macro. In addition, the IPC_MODE field in BPXYIPCP is mapped by the BPXYMODE macro.

IPC_RMID

Removes *shared_memory_segment_ID* from the system. This operation removes the identifier and destroys the segment and the data structure associated with it.

The IPC_SET and IPC_RMID operations can be performed only by a process that has either appropriate privileges or an effective user ID equal to the value of IPC_CUID or IPC_UID in the SHMID_DS data structure associated with *shared_memory_segment_ID*.

For the SHMID_DS data structure, see <u>"BPXYSHM – Map Interprocess Communications Shared</u> Memory Segments" on page 461.

buffer_address

(input,INT,4) is a variable for specifying the address of the buffer to be used for shared memory segment information. The buffer is mapped by the SHMID_DS data structure in the BPX1SHM macro.

return_value

(output,INT,4) is a variable where the service returns 0 if the request is successful, or -1 if it is not successful.

return_code

(output,INT,4) is a variable where the service stores the return code. A return code is returned only if *return_value* is -1.

reason_code

(output,INT,4) is a variable where the service stores the reason code. A reason code is returned only if *return_value* is -1.

Usage Notes

- 1. The shmctl (BPX1MCT) service assumes that the size of the buffer pointed to by the *buffer_address* parameter is at least as large as the SHMID_DS data structure.
- 2. The IPC_SET operation can change permissions, which may affect the ability of a thread to use the shared memory segment callable services.
- 3. The IPC_MODE permissions in effect at the time a process attaches a segment will remain even if the permissions are changed by the IPC_SET operation.
- 4. When an IPC_RMID command is processed, no further attaches are allowed. The shared memory segment is not removed from the system until all users have called the shmdt (BPX1MDT) service to detach the segment or have terminated.
- 5. If an IPC_RMID command is processed before a call to the fork (BPX1FRK) service, the child is not attached to the shared memory segment.

Characteristics and Restrictions

The invoker is restricted by the ownership, read, and read-write permissions for the specified shared memory segment as defined by the shmget (BPX1MGT) and shmctl (BPX1MCT) services.

Example

The following code retrieves the size of the shared memory segment. For the data structure, see "BPXYSHM — Map Interprocess Communications Shared Memory Segments" on page 461.

```
R15,BUFFERA
LA
ST
      R15, BUFA
SPACE
      BPX1MCT,
                              Shared memory segment control
CALL
                             Input: Shared memory segment ID
      (SHM ID.
                             Input: Command
Input: ->SHMID_DS or 0
      =A(IPC_STAT),
                                                          BPXYIPCP+
      BUFA,
                                                          BPXYSHM +
      RETVAL
                              Return value: 0, -1 or value
                                                                   +
      RETCODE
                              Return code
      RSNCODE),
                             Reason code
                                                                   +
      VL, MF=(É, PLIST)
```

Return Codes and Reason Codes

This service can return the following return codes:

Return Code	Explanation
EACCES	The IPC_STAT command was specified, but the calling process does not have read permission.
	The following reason code can accompany this return code: JRIpcDenied.

Chapter 2. Callable Service Descriptions 305

Return Code	Explanation
EFAULT	The <i>buffer_address</i> parameter specified an address that caused the service to program check.
	The following reason code can accompany this return code: JRBadAddress.
EINVAL	One of the following conditions is true:
	 shared_memory_segment_ID is not a valid shared memory segment identifier.
	 command is not a valid command.
	 The mode bits set by the IPC_SET command were not valid.
	The following reason codes can accompany this return code: JRIpcBadFlags, JRIpcBadID, JRBadEntryCode.
EPERM	The IPC_RMID or IPC_SET command was specified, but the caller has neither appropriate privileges nor an effective user ID equal to the value of IPC_CUID or IPC_UID in the SHMID_DS data structure associated with <i>shared_memory_segment_ID</i> .
	The following reason code can accompany this return code: JRIpcDenied.

For a complete list of return codes for OpenExtensions callable services, see <u>Appendix A</u>, "Return Codes," <u>on page 487</u>. For a complete list of reason codes for OpenExtensions callable services, with explanations and required actions, see <u>Appendix B</u>, "Reason Codes," on page 495.

Related Services

- "w_getipc (BPX1GET) Query Interprocess Communications" on page 391
- "shmat (BPX1MAT) Attach a Shared Memory Segment" on page 301
- "shmdt (BPX1MDT) Detach a Shared Memory Segment" on page 307
- "shmget (BPX1MGT) Create or Find a Shared Memory Segment" on page 309

shmdt (BPX1MDT) – Detach a Shared Memory Segment

BPX1MDT

shared_memory_address return_value return_code reason_code

Purpose

Use the shmdt (BPX1MDT) service to detach a shared memory segment.

Parameters

shared_memory_address

(input,INT,4) is a variable for specifying the starting address of a shared memory segment. This is the return value from the shmat (BPX1MAT) service.

return_value

(output,INT,4) is a variable where the service returns 0 if the request was successful, or -1 if it was unsuccessful.

return_code

(output,INT,4) is a variable where the service stores the return code. A return code is returned only if *return_value* is -1.

reason_code

(output,INT,4) is a variable where the service stores the reason code. A reason code is returned only if *return_value* is -1.

Characteristics and Restrictions

The invoker is restricted by ownership, read, and read-write permissions defined by the shmget (BPX1MGT) and shmctl (BPX1MCT) services.

Example

C

The following code detaches a shared memory segment. For the data structure, see <u>"BPXYSHM – Map</u> Interprocess Communications Shared Memory Segments" on page 461.

CALL	BPX1MDT, (SEGADDR, RETVAL, RETCODE, RSNCODE),	Input:	Shared value: code	segment detach memory segment addr 0, -1 or value	+ + + + +
	VL,MF=(E,PLIST)				-

Return Codes and Reason Codes

This service can return the following return codes:

Return Code Explanation

EINVAL shared_memory_address is not the data segment start address of a shared memory segment attached to the caller's process.

The following reason code can accompany this return code: JRBadAddress.

For a complete list of return codes for OpenExtensions callable services, see <u>Appendix A</u>, "<u>Return Codes</u>," <u>on page 487</u>. For a complete list of reason codes for OpenExtensions callable services, with explanations and required actions, see <u>Appendix B</u>, "<u>Reason Codes</u>," <u>on page 495</u>.

Related Services

- "shmat (BPX1MAT) Attach a Shared Memory Segment" on page 301
- "shmctl (BPX1MCT) Perform Shared Memory Segment Control Operations" on page 304
- "shmget (BPX1MGT) Create or Find a Shared Memory Segment" on page 309

shmget (BPX1MGT) - Create or Find a Shared Memory Segment

BPX1MGT

key shared_memory_size shared_memory_flags return_value return_code reason_code

Purpose

Use the shmget (BPX1MGT) service to create a new shared memory segment or find an existing shared memory segment (if the user is allowed to access it). The service returns a system-assigned shared memory segment identifier.

Parameters

key

(input,INT,4) is a variable for specifying a user-defined value that identifies a shared memory segment. The *key* serves as a lookup value to determine if an associated shared memory segment identifier already exists. If an associated shared memory segment identifier does not already exist, the *key* value becomes associated with the shared memory segment identifier created by this request.

The reserved key value IPC_PRIVATE may also be specified. IPC_PRIVATE is sometimes used when a process does not want to share a memory segment or when it wants to privately control access to the memory segment by other processes. The IPC_PRIVATE constant is defined in the BPXYIPCP macro. See "BPXYIPCP — Map Interprocess Communications Permissions" on page 431.

shared_memory_size

(input,INT,4) is a variable for specifying the number of bytes of shared memory that are required.

shared_memory_flags

(input,INT,4) is a variable for specifying the type of action to be performed and the permissions to be assigned. Valid values for this parameter include any combination of the following flags (additional bits will cause an EINVAL return code):

• These flags are defined in the BPXYIPCP macro and the values are mapped onto the S_TYPE field in the BPXYMODE macro:

Value

Action

IPC_CREAT

Creates a shared memory segment if the specified *key* is not associated with a shared memory segment identifier. IPC_CREAT is ignored when the IPC_PRIVATE reserved key is specified.

IPC_EXCL

Causes the service to fail if the specified *key* has an associated shared memory segment identifier. IPC_EXCL is ignored when the IPC_PRIVATE reserved key is specified or the IPC_CREAT flag is not set.

 These values are defined in the BPXYMODE macro and are a subset of the access permissions that apply to files:

S_IRUSR

Permits the process that owns the memory segment to read it.

S_IWUSR

Permits the process that owns the memory segment to alter it.

S_IRGRP

Permits the group associated with the memory segment to read it.

S_IWGRP

Permits the group associated with the memory segment to alter it.

S_IROTH

Permits others to read the memory segment.

S_IWOTH

Permits others to alter the memory segment.

See <u>"BPXYIPCP – Map Interprocess Communications Permissions" on page 431</u> and <u>"BPXYMODE – Map Mode Constants" on page 437</u>.

return_value

(output,INT,4) is a variable where the service returns the shared memory segment identifier associated with *key* if the request is successful, or -1 if it is not successful.

return_code

(output,INT,4) is a variable where the service stores the return code. A return code is returned only if *return_value* is -1.

reason_code

(output,INT,4) is a variable where the service stores the reason code. A reason code is returned only if *return_value* is -1.

Usage Notes

- 1. When a shared memory segment has been created, subsequent shmget (BPX1MGT) calls to find the existing shared memory segment must request a size that is less than or equal to the value specified when the shared memory segment was created.
- 2. As long as a thread knows the shared memory segment identifier and access is permitted, the thread can issue shmat (BPX1MAT), shmctl (BPX1MCT), or shmdt (BPX1MDT) calls for that segment, and shmget is not needed.
- 3. This service creates a data structure defined by SHMID_DS, if either of the following is true:
 - IPC_PRIVATE is specified in the key parameter.
 - The IPC_CREAT flag is set, and the specified *key* value does not already have a shared memory segment identifier associated with it.

The SHMID_DS data structure is defined in the BPXYSHM macro, and some values are mapped into it from the BPXYIPCP macro. See <u>"BPXYSHM – Map Interprocess Communications Shared Memory Segments" on page 461</u> and <u>"BPXYIPCP – Map Interprocess Communications Permissions" on page 431</u>.

4. Upon creation, the SHMID_DS data structure is initialized as follows:

- IPC_CUID and IPC_UID are set to the effective user ID of the calling process.
- IPC_CGID and IPC_GID are set to the effective group ID of the calling process.
- The low-order 9-bits of IPC_MODE are equal to the low-order 9-bits of the *shared_memory_flags* parameter.
- SHM_OTIME is set to 0 and SHM_CTIME is set to the current time.
- The storage will be initialized to nulls when the segment is created.
- 5. The shared memory segment is removed from the system when the shmctl (BPX1MCT) service is called with the IPC_RMID command and all users have used the shmdt (BPX1MDT) service to detach the segment or have terminated.

Characteristics and Restrictions

There is a maximum number of shared memory segments allowed in the system.

The invoker is restricted by the ownership, read, and read-write permissions for the specified shared memory segment as defined by the shmget (BPX1MGT) and shmctl (BPX1MCT) services.

Example

The following code creates a private shared memory segment of 500 bytes. For the data structure, see "BPXYSEM — Map Interprocess Communications Semaphores" on page 459.

Return Codes and Reason Codes

This service can return the following return codes:

Return Code	Explanation
EINVAL	One or more of the following conditions exist:
	 A shared memory segment identifier does not exist for the specified key, and the shared_memory_size parameter is either zero or greater than the system-imposed maximum.
	 A shared memory segment identifier exists for the specified key, but the size of the segment associated with it is less than the shared_memory_size parameter, and the shared_memory_size parameter is not equal to 0.
	 The shared_memory_flags parameter includes bits not supported by this function.
	The following reason codes can accompany this return code: JRShmBadSize, JRIpcBadFlags.
EACCES	A shared memory segment identifier exists for the specified <i>key</i> , but access permission, as specified by the low-order 9-bits of the <i>shared_memory_flags</i> parameter (the S_ flags) is not granted.
	The following reason code can accompany this return code: JRIpcDenied.
EEXIST	A shared memory segment identifier exists for the specified <i>key</i> , and the IPC_CREAT and IPC_EXCL flags are both set.
	The following reason code can accompany this return code: JRIpcExists.
ENOENT	A shared memory segment identifier does not exist for the specified <i>key</i> , and the IPC_CREAT flag is not set.
	The following reason code can accompany this return code: JRIpcNoExists.

Return Code	Explanation
ENOMEM	A shared memory segment is to be created, but the amount of system storage would exceed the system-imposed limit.
	The following reason code can accompany this return code: JRShmMaxSpages.
ENOSPC	A shared memory segment is to be created, but the system-imposed limit on the maximum number of shared memory segment identifiers allocated system-wide would be exceeded.
	The following reason code can accompany this return code: JRIpcMaxIDs.

For a complete list of return codes for OpenExtensions callable services, see <u>Appendix A</u>, "Return Codes," <u>on page 487</u>. For a complete list of reason codes for OpenExtensions callable services, with explanations and required actions, see <u>Appendix B</u>, "Reason Codes," on page 495.

Related Services

- "shmat (BPX1MAT) Attach a Shared Memory Segment" on page 301
- "shmctl (BPX1MCT) Perform Shared Memory Segment Control Operations" on page 304
- "shmdt (BPX1MDT) Detach a Shared Memory Segment" on page 307
- <u>"w_getipc (BPX1GET)</u> Query Interprocess Communications" on page 391

shutdown (BPX1SHT) — Shut Down All or Part of a Duplex Socket Connection

BPX1SHT

socket_descriptor how return_value return_code reason_code

Purpose

Use the shutdown (BPX1SHT) service to shut down all or part of a duplex socket connection.

Parameters

socket_descriptor

(input,INT,4) is a variable for specifying the descriptor of the socket.

how

(input,INT,4) is a variable for specifying a value that indicates the condition of the shutdown:

SOCK#SHUTDOWNREAD

Ends communication from the socket (Read)

SOCK#SHUTDOWNWRITE

Ends communication to the socket (Write)

SOCK#SHUTDOWNBOTH

Ends communication both to and from the socket

Equates for these values are defined in the BPXYSOCK macro. See <u>"BPXYSOCK – Map the SOCKADDR</u> Structure and Constants for Socket-Related Services" on page 465.

return_value

(output,INT,4) is a variable where the service returns 0 if the request is successful, or -1 if it is not successful.

return_code

(output,INT,4) is a variable where the service stores the return code. A return code is returned only if *return_value* is -1.

reason_code

(output,INT,4) is a variable where the service stores the reason code. A reason code is returned only if *return_value* is -1.

Usage Notes

- A shutdown for read means that future write operations from the other end of this socket are rejected. Any data that was already written before the shutdown occurred are available for the application that issued the shutdown to read. The data is read until a read is done that returns zero bytes, indicating that there is no more data for that socket.
- A shutdown for write means that any future writes by the application that issued the shutdown request are rejected.
- Regardless of the How option specified, reads are not rejected.

Example

The following code issues a shutdown to stop socket writes to this socket connection. SOCKDESC was returned from a previous call to socket (BPX1SOC). This example follows the rules of reentrancy. For linkage information, see Appendix D, "Reentrant and Nonreentrant Linkage Examples," on page 551.

Shutdown communication	_
	-
Input: How - shutdown writes	-
Return value: 0 or -1	-
Return code	-
Reason code	-
	Return value: 0 or -1 Return code

Return Codes and Reason Codes

This service can return the following return codes:

Return Code	Explanation
EBADF	An incorrect file descriptor was supplied. The following reason codes can accompany this return code: JRFileDesNotInUse, JRFileNotOpen.
EINVAL	The <i>how</i> parameter is incorrect. It is not SOCK#SHUTDOWNREAD, SOCK#SHUTDOWNWRITE, or SOCK#SHUTDOWNBOTH. The following reason code can accompany this return code: JRBadEntryCode.
ENOBUFS	A buffer could not be obtained.
ENOTSOCK	<i>socket_descriptor</i> does not refer to a valid socket descriptor. The following reason code can accompany this return code: JRMustBeSocket.

For a complete list of return codes for OpenExtensions callable services, see <u>Appendix A</u>, "Return Codes," <u>on page 487</u>. For a complete list of reason codes for OpenExtensions callable services, with explanations and required actions, see <u>Appendix B</u>, "Reason Codes," on page 495.

sigaction (BPX1SIA) — Examine or Change a Signal Action

BPX1SIA

signal new_sa_handler_address new_sa_mask new_sa_flags old_sa_handler_address old_sa_mask old_sa_flags user_data return_value return_code reason_code

Purpose

Use the sigaction (BPX1SIA) service to examine, change, or both examine and change the action associated with a specific signal. You can use this service in a multithreaded process to establish actions to take when the signal is received.

Note: The signal handlers, a set of additional signals to be masked, and flags specified by this service are shared by all threads within a process.

Parameters

signal

(input,INT,4) is a variable for specifying the number of the signal you want to examine, change, or both examine and change the action for.

new_sa_handler_address

(input,INT,4) is a variable for specifying either zero or the address of a fullword containing the new signal action:

- If zero, no new action is set for this signal.
- If not zero, the signal action is set using the options described below and in the BPXYSIGH macro. See "BPXYSIGH Map Signal Constants" on page 462.

Constant	Description
SIG_DFL#	Take the default action for this signal.
SIG_IGN#	Ignore this signal.
Address	Address of the signal catcher function.

new_sa_mask

(input,CHAR,8) is a variable for specifying a 64-bit mask of the signals to be blocked during execution of the signal-catching function. The leftmost bit represents signal number 1, and the rightmost bit represents signal number 64. Bits set to 1 represent signals that are blocked.

You must always provide this parameter, even though it is not used when *new_sa_handler_address* is specified as 0.

new_sa_flags

(input,INT,4) is a variable for specifying the signal action flags.

You must always provide this parameter, even though it is not used when *new_sa_handler_address* is specified as 0.

You can set this parameter to the following constants defined in the BPXYSIGH macro:

Constant	Description
SA_FLAGS_DFT#	None of the following functions.
SA_NOCLDSTOP#	Do not generate SIGCHLD signals to the calling process when its children stop (used only when <i>signal</i> is set to SIGCHLD).
SA_OLD_STYLE#	This is provided for the C Compiler Runtime Library to implement old-style signal callable service functions.

old_sa_handler_address

(input,INT,4) is a variable for specifying either zero or the address of a fullword where the service returns the old (current) signal action. If you specify this parameter as 0, the old signal action, *old_sa_mask*, and *old_sa_flags* are not returned.

old_sa_mask

(output,CHAR,8) is a variable where the service returns the old (current) value of the 64-bit mask of signals blocked during execution of the signal-catching function. Bits set to 1 represent signals that are blocked.

You must always provide this parameter, even though a value is not returned when *old_sa_handler_address* is specified as 0.

old_sa_flags

(output,INT,4) is a variable where the service returns the old (current) signal action flags.

You must always provide this parameter, even though a value is not returned when *old_sa_handler_address* is specified as 0.

user_data

(input,CHAR,4) is a variable for specifying user-supplied data that is passed to the signal interface routine when the signal is delivered.

return_value

(output,INT,4) is a variable where the service returns 0 if the request is successful, or -1 if it is not successful.

return_code

(output,INT,4) is a variable where the service stores the return code. A return code is returned only if *return_value* is -1.

reason_code

(output,INT,4) is a variable where the service stores the reason code. A reason code is returned only if *return_value* is -1.

Usage Notes

- 1. If *new_sa_handler_address* value is set to the action SIG_DFL for a signal that cannot be caught or ignored, the sigaction (BPX1SIA) request is ignored and *return_value* is set to 0.
- 2. Setting a signal action to ignore for a signal that is pending causes the pending signal to be discarded.
- 3. Setting signal action SIG_IGN or catch for signals **SIGSTOP** or **SIGKILL** is not allowed.
- 4. Setting signal action SIG_IGN for **SIGCHLD** or **SIGIO** is not allowed.
- 5. The user data is delivered on a per singal basis for the specific signal specified on this invocation. This field must be respecified if user data is desired for the next signal.

- 6. The sigaction (BPX1SIA) caller's thread must be registered for signals. This occurs by calling the cmssigsetup (BPX1MSS) service or by being created with the pthread_create (BPX1PTC) service after signals are set up. If neither of these conditions exist, the sigaction (BPX1SIA) service fails with a return code of EINVAL and a reason code of JRNotSigSetup. See <u>"cmssigsetup (BPX1MSS) Set Up</u> CMS Signals" on page 40.
- 7. Constants used for this callable service are defined in the BPXYSIGH macro. See <u>"BPXYSIGH Map</u> Signal Constants" on page 462.

Characteristics and Restrictions

In a multithreaded process, the new signal action set by the sigaction (BPX1SIA) service changes the signal action for all threads in the process.

Example

The following code sets new action for SIGALRM to default processing and returns the previous action for SIGALARM. This example follows the rules of reentrancy. For linkage information, see <u>Appendix D</u>, <u>"Reentrant and Nonreentrant Linkage Examples," on page 551</u>. For the data structure, see <u>"BPXYSIGH —</u> Map Signal Constants" on page 462.

XC LA ST	NEWMASK, NEWMASK R15, NCATCHER R15, NEWHANDL	Don't block additional signals New catcher (NCATCHER=0,1 ->)	
LA ST SPACE	R15,OCATCHER R15,OLDHANDL	Old catcher (NCATCHER=0,1 ->)	
CALL	, BPX1SIA, (=A(SIGALRM♯), NEWHANDL, NEWMASK, =A(0), OLDHANDL, OLDHANDL, OLDHAGS, RETVAL, RETCODE, RSNCODE), VL,MF=(E,PLIST)	Examine or change signal action Input: Signal constant BPXYSIGH Input: 0, ->0, ->1 or ->catcher Input: 64Bit mask of signals Input: Action, BPXYSIGH 0, ->XL4 (return 0, 1 ->catcher) 64 bit mask of signals Action, BPXYSIGH Return value: 0 or -1 Return code Reason code	+ + + + + + + + + + + + + + + + + + + +

Return Codes and Reason Codes

This service can return the following return codes:

Return Code	Explanation
ECMSERR	A CMS environmental or internal error has occurred.
	Consult the reason code to determine the exact reason the error occurred. The following reason codes can accompany this return code: JRNotSigSetUp and JRWrongSsave.
EFAULT	The specified address for <i>new_sa_handler_address</i> or <i>old_sa_handler_address</i> was incorrect.
EINVAL	The specified <i>signal</i> value is incorrect or is an unsupported signal number, or an attempt was made to catch a signal that cannot be caught, or an attempt was made to ignore a signal that can not be ignored.
	Consult the reason code to determine the exact reason the error occurred. The following reason codes can accompany this return code: JRInvalidSignal and JRInvalidSigact.

For a complete list of return codes for OpenExtensions callable services, see <u>Appendix A</u>, "Return Codes," <u>on page 487</u>. For a complete list of reason codes for OpenExtensions callable services, with explanations and required actions, see Appendix B, "Reason Codes," on page 495.

Related Services

- "exec (BPX1EXC) Run a Program" on page 72
- <u>"kill (BPX1KIL)</u> Send a Signal to a Process" on page 146
- <u>"cmssigsetup (BPX1MSS) Set Up CMS Signals" on page 40</u>
- "sigprocmask (BPX1SPM) Examine or Change a Thread's Signal Mask" on page 321
- <u>"sigsuspend (BPX1SSU)</u> Change the Signal Mask and Suspend the Thread Until a Signal Is Delivered" on page 324.

sigpending (BPX1SIP) - Examine Pending Signals

BPX1SIP

signal_pending_mask return_value return_code reason_code

Purpose

Use the sigpending (BPX1SIP) service to return the union of the set of signals pending on the thread and the set of signals pending on the process. Pending signals at the process level are moved to the thread that called this service.

Parameters

signal_pending_mask

(output,CHAR,8) is a variable where the service returns a 64-bit signal pending mask. Each bit set on (set to 1) represents a signal that is 1) currently pending at either the process level or the thread level and 2) blocked by the current thread's signal mask. The leftmost bit represents signal 1, and the rightmost bit represents signal 64.

return_value

(output,INT,4) is a variable where the service returns 0 if the request is successful, or -1 if it is not successful.

return_code

(output,INT,4) is a variable where the service stores the return code. A return code is returned only if *return_value* is -1.

reason_code

(output,INT,4) is a variable where the service stores the reason code. A reason code is returned only if *return_value* is -1.

Characteristics and Restrictions

See Appendix E, "The Relationship of OpenExtensions Signals to Callable Services," on page 557.

Example

The following code retrieves the mask used for pending and blocked signals. This example follows the rules of reentrancy. For linkage information, see <u>Appendix D</u>, "Reentrant and Nonreentrant Linkage Examples," on page 551.

CALL	BPX1SIP, (SIGRET,	Determine pending signals Signal mask return area (XL8)	++
	RETVAL,	Return value: 0 or -1	+
	RETCODÉ,	Return code	+
	RSNCODE),	Reason code	+
	VL,MF=(E,PLIST)		-

Return Codes and Reason Codes

This service can return the following return code:

Return_code	Explanation
ECMSERR	A CMS environmental or internal error has occurred.
	Consult the reason code to determine the exact reason the error occurred. The following reason code can accompany this return code: JRWrongSsave.

For a complete list of return codes for OpenExtensions callable services, see <u>Appendix A</u>, "Return Codes," <u>on page 487</u>. For a complete list of reason codes for OpenExtensions callable services, with explanations and required actions, see <u>Appendix B</u>, "Reason Codes," on page 495.

Related Services

Another service related to this service is:

• "sigprocmask (BPX1SPM) - Examine or Change a Thread's Signal Mask" on page 321.

sigprocmask (BPX1SPM) — Examine or Change a Thread's Signal Mask

BPX1SPM

how new_signal_mask old_signal_mask return_value return_code reason_code

Purpose

Use the sigprocmask (BPX1SPM) service to examine, change, or both examine and change the calling thread's signal mask.

Parameters

how

(input,INT,4) is a variable for specifying a value that identifies the action to be taken on the thread's signal mask. The following constants defined in the BPXYSIGH macro define the possible actions. See "BPXYSIGH – Map Signal Constants" on page 462.

Constant	Description
SIG_BLOCK#	Add the signals in <i>new_signal_mask</i> to those to be blocked for this thread.
SIG_UNBLOCK#	Delete the signals in <i>new_signal_mask</i> from those blocked for this thread.
SIG_SETMASK#	Replace the thread's signal mask with <i>new_signal_mask</i> .

new_signal_mask

(input,INT,4) is a variable for specifying either 0 or the address of an 8-byte area that contains the 64-bit new signal mask. The new signal mask is applied to the thread's current signal mask as specified by the *how* parameter. The leftmost bit of the signal mask represents signal number 1, and the rightmost bit represents signal number 64. Mask bits set to 1 represent signals that are blocked. If this parameter is set to 0, the signal mask is not changed and the *how* parameter is ignored.

old_signal_mask

(input,INT,4) is a variable for specifying either 0 or the address of an 8-byte area where the service returns the signal mask that was in effect prior to the call, showing the signals that were blocked. The leftmost bit in the signal mask represents signal number 1, and the rightmost bit represents signal number 64. Mask bits set to 1 represent signals that were blocked. If this parameter is set to 0, no signal mask is returned.

return_value

(output,INT,4) is a variable where the service returns 0 if the request is successful, or -1 if it is not successful.

return_code

(output,INT,4) is a variable where the service stores the return code. A return code is returned only if *return_value* is -1.

reason_code

(output,INT,4) is a variable where the service stores the reason code. A reason code is returned only if *return_value* is -1.

Usage Notes

- 1. The sigprocmask (BPX1SPM) service examines, changes, or both examines and changes the signal mask for the calling thread. This mask is called the thread's signal mask. If there are any pending unblocked signals, either at the process level or at the current thread's level after changing the signal mask, at least one of the signals is delivered to the thread before the sigprocmask (BPX1SPM) service returns.
- 2. In a multithreaded process, the sigprocmask (BPX1SPM) service is used to control to which thread in the process a signal generated by the kill (BPX1KIL) service is delivered. For example, if two threads in a process have **SIGUSR1** signals blocked and one thread does not, the **SIGUSR1** signal generated by the kill (BPX1KIL) service from another process is delivered to the thread that does not have the signal blocked.
- 3. You cannot block the **SIGKILL** and the **SIGSTOP** signals. If you call the sigprocmask (BPX1SPM) service with a request that would block those signals, that part of your request is ignored and no error is indicated.
- 4. A request to block signals that are not supported is accepted, and a return value of zero is returned.
- 5. All pending unblocked signals are moved from the process level to the current thread.

Characteristics and Restrictions

See Appendix E, "The Relationship of OpenExtensions Signals to Callable Services," on page 557.

Example

The following code changes the signal mask to block signals 1 through 16. This example follows the rules of reentrancy. For linkage information, see <u>Appendix D</u>, "Reentrant and Nonreentrant Linkage Examples," on page 551. For the data structure, see "BPXYSIGH — Map Signal Constants" on page 462.

+

+

+

+

+

```
R15,=XL8'FFFF000000000000'
                                    Block signals 1 thru 16
                     New mask address
ST
      R15, NEWMASKA
      R15,OLDMASK
R15,OLDMASKA
LA
                             Old signal mask
ST
                            Old mask address
SPACE
CALL
      BPX1SPM,
                             Examine or change signal mask
      (=A(SIG_BLOCK#), Input: How parameter BPXYSIGH
                             Input: 0, ->CL8
Input: 0 | ->returned mask
      NEWMASKA,
      OLDMASKA,
      RETVAL,
                             Return value: 0 or -1
      RETCODE
                             Return code
      RSNCODE),
                             Reason code
      VL, MF=(E, PLIST)
```

Return Codes and Reason Codes

This service can return the following return codes:

Return Code	Explanation
ECMSERR	A CMS environmental or internal error occurred.
	Consult the reason code to determine the exact reason the error occurred. The following reason code can accompany this return code: JRWrongSsave.
EINVAL	The value of the <i>how</i> parameter is not one of the allowed values.

For a complete list of return codes for OpenExtensions callable services, see <u>Appendix A, "Return Codes,"</u> <u>on page 487</u>. For a complete list of reason codes for OpenExtensions callable services, with explanations and required actions, see <u>Appendix B</u>, "Reason Codes," on page 495.

Related Services

- "kill (BPX1KIL) Send a Signal to a Process" on page 146
- "cmssigsetup (BPX1MSS) Set Up CMS Signals" on page 40
- "sigaction (BPX1SIA) Examine or Change a Signal Action" on page 315
- "sigpending (BPX1SIP) Examine Pending Signals" on page 319
- <u>"sigsuspend (BPX1SSU) Change the Signal Mask and Suspend the Thread Until a Signal Is Delivered"</u> on page 324.

sigsuspend (BPX1SSU) — Change the Signal Mask and Suspend the Thread Until a Signal Is Delivered

BPX1SSU

signal_mask return_value return_code reason_code

Purpose

Use the sigsuspend (BPX1SSU) service to replace a thread's current signal mask with a new signal mask. The thread is then suspended until delivery of a signal whose action is either to process a signal-catching service or to end the thread.

Parameters

signal_mask

(input,CHAR,8) is a variable for specifying the 64-bit signal mask that is set before waiting for a signal and during the execution of any signal catcher. The leftmost bit represent signals 1 and the rightmost bit represents signal 64. Bits set to 1 represent signals that are blocked.

return_value

(output,INT,4) is a variable where the service returns a -1 if it returns to its caller.

return_code

(output,INT,4) is a variable where the service stores the return code. A return code is returned only if *return_value* is -1.

reason_code

(output,INT,4) is a variable where the service stores the reason code. A reason code is returned only if *return_value* is -1.

Usage Notes

- 1. The caller's thread starts running again when it receives one of the signals not blocked by the mask set by this call, or a system failure occurs that sets *return_code* to some value other than EINTR.
- 2. The signal mask represents a set of signals that will be blocked. Blocked signals do not "wake up" the suspended service. The signals **SIGSTOP** and **SIGKILL** cannot be blocked or ignored; they are delivered to the program no matter what the signal mask specifies.
- 3. If the signal action is to end the thread, the sigsuspend service does not return.
- 4. If the signal action is to process a signal-catching service, the signal interface routine (SIR), defined by the cmssigsetup (BPX1MSS) service, is given control with the signal mask that is used during handler processing (the PpsdSaMask field of control block BPXYPPSD). The PpsdSaMask field is set to the value specified by the *Signal_mask* parameter and the current signal mask (the PpsdCurrentMask field of control block BPXYPPSD) is set to the signal mask that existed prior to the sigsuspend service.
- 5. All pending unblocked signals are moved from the process level to the current thread.

Characteristics and Restrictions

See Appendix E, "The Relationship of OpenExtensions Signals to Callable Services," on page 557.

+

+

+

Example

The following code replaces the invoker's current mask to block signals 1 through 16 and suspend until a signal is delivered. This example follows the rules of reentrancy. For linkage information, see <u>Appendix D</u>, "Reentrant and Nonreentrant Linkage Examples," on page 551.

```
MVC WAITMASK(8),=XL8'FFFF00000000000' Blocks 1 thru 16
SPACE,
CALL BPX1SSU, Wait for a signal
(WAITMASK, Input: Wait mask, XL8
RETVAL, Return value: -1 or not returned
RETCODE, Return code
RSNCODE), Reason code
VL,MF=(E,PLIST)
```

Return Codes and Reason Codes

This service can return the following return codes:

Return Code	Explanation
ECMSERR	A CMS environmental or internal error occurred.
	Consult the reason code to determine the exact reason the error occurred. The following reason code can accompany this return code: JRWrongSsave.
EINTR	A signal was received and handled successfully.

For a complete list of return codes for OpenExtensions callable services, see <u>Appendix A</u>, "<u>Return Codes</u>," <u>on page 487</u>. For a complete list of reason codes for OpenExtensions callable services, with explanations and required actions, see <u>Appendix B</u>, "<u>Reason Codes</u>," on page 495.

Related Services

- "pause (BPX1PAS) Suspend a Process Pending a Signal" on page 197
- "sigaction (BPX1SIA) Examine or Change a Signal Action" on page 315
- <u>"sigpending (BPX1SIP)</u> Examine Pending Signals" on page 319
- "sigprocmask (BPX1SPM) Examine or Change a Thread's Signal Mask" on page 321.

sigwait (BPX1SWT) — Wait for a Signal

BPX1SWT

signal_mask return_value return_code reason_code

Purpose

Use the sigwait (BPX1SWT) service to wait for an asynchronous signal. If a signal specified in the signal set is sent to the caller of this service, the value of that signal is returned to the caller and the service ends.

Parameters

signal_mask

(input,CHAR,8) is a variable for specifying a 64-bit signal mask that contains the set of signals this task is to wait on. The leftmost bit represent signal 1, and the rightmost bit represents signal 64. Bits set to 1 represent signals that are waited on.

return_value

(output,INT,4) is a variable where the service returns 0 if the request is successful, or -1 if it is not successful.

return_code

(output,INT,4) is a variable where the service stores the return code. A return code is returned only if *return_value* is -1.

reason_code

(output,INT,4) is a variable where the service stores the reason code. A reason code is returned only if *return_value* is -1.

Usage Notes

- 1. If any signals specified in *signal_mask* are pending when the sigwait (BPX1SWT) service is called, the value of one of those signals is returned to the caller and that signal is cleared from the set of pending signals.
- 2. If none of the signals specified in *signal_mask* are pending, the sigwait (BPX1SWT) service waits until a signal specified in *signal_mask* is generated. If the signal mask is zero (no bit set on), the sigwait (BPX1SWT) service waits forever (that is, until the thread is terminated).
- 3. If sigwait (BPX1SWT) is called for a **SIGKILL** or **SIGSTOP** signal and a **SIGKILL** or **SIGSTOP** signal arrives, the value of the signal is not returned to the caller. Rather, the **SIGKILL** or **SIGSTOP** action occurs.
- 4. The current sigaction associated with a signal that is returned is not performed. (See <u>"sigaction</u> (BPX1SIA) Examine or Change a Signal Action" on page 315.) This action also remains unchanged by the use of the sigwait (BPX1SWT) service.
- 5. If multiple threads in a process issue a sigwait (BPX1SWT) call for the same signal, only one of these threads shall return from sigwait (BPX1SWT) with the signal number if the signal was directed at the process.

Example

The following code causes the caller to wait for a signal. This example follows the rules of reentrancy. For linkage information, see Appendix D, "Reentrant and Nonreentrant Linkage Examples," on page 551.

SPACE,	MVC	WAITMASK(8),=XL8'0004	10000000000000 '	
JI ACE,	CALL	BPX1SWT, (WAITMASK,	Wait for asynchronous signal Input: Signal mask SIGALRM	+ +
		RETVAL, RETCODE,	Return value: 0 or -1 Return code	+ +
		RSNCODE), VL,MF=(E,PLIST)	Reason code	-

Return Codes and Reason Codes

This service can return the following return code:

Return Code	Explanation
EINVAL	The <i>signal_mask</i> argument had a signal specified that represents an incorrect signal number.
	Consult the reason code to determine the exact reason the error occurred. The following reason code can accompany this return code: JRInvalidSignal.

For a complete list of return codes for OpenExtensions callable services, see <u>Appendix A</u>, "Return Codes," <u>on page 487</u>. For a complete list of reason codes for OpenExtensions callable services, with explanations and required actions, see Appendix B, "Reason Codes," on page 495.

Related Services

- "kill (BPX1KIL) Send a Signal to a Process" on page 146
- "sigprocmask (BPX1SPM) Examine or Change a Thread's Signal Mask" on page 321.

sleep (BPX1SLP) — Suspend Execution of a Process for an Interval of Time

BPX1SLP

seconds return_value

Purpose

Use the sleep (BPX1SLP) service to suspend running of the calling thread (process) until either the number of seconds specified on the call has elapsed or a signal is delivered to the calling thread to either invoke a signal-catching function or end the thread.

Parameters

seconds

(input,INT,4) is a variable for specifying the number of seconds for the calling thread to sleep. Because of processor delays, the calling thread may sleep slightly longer than this specified time.

return_value

(output,INT,4) is a variable where the service returns the "remaining sleep time" value, which is the difference between *seconds* and the number of seconds that elapsed before the thread was awakened. The return value is rounded to the nearest second. (If the thread was awakened by the ending of the elapsed time specified by *seconds*, the return value is 0.) If a signal arrives and the remaining time left in the sleep is less than a half second, a value of 0 is returned.

Usage Notes

- 1. The suspension can actually be longer than the requested time due to the scheduling of other activity by the system.
- 2. An unblocked signal received during the suspension prematurely "wakes up" the thread. The appropriate signal-handling function is then invoked to handle the signal. When that signal-handling function returns, the sleep (BPX1SLP) service returns immediately even if there is "sleep time" remaining.
- 3. The sleep (BPX1SLP) service returns a zero if it slept for the number of seconds specified. If the time specified by the *seconds* parameter has not elapsed when the service is interrupted due to delivery of a signal, the sleep (BPX1SLP) service returns the unslept amount of time (the requested time minus the time actually slept before the signal was delivered) in seconds. Any time consumed by signal-catching functions is not reflected in the value returned by the sleep (BPX1SLP) service.
- 4. The following lists usage notes for a **SIGALRM** signal generated by the alarm (BPX1ALR) or kill (BPX1KIL) calls during the execution of the sleep (BPX1SLP) call:
 - If the calling thread has **SIGALRM** blocked prior to calling the sleep (BPX1SLP) service, the sleep (BPX1SLP) service does not return when **SIGALRM** is generated and the **SIGALRM** signal is left pending when sleep (BPX1SLP) returns.
 - If the calling process has **SIGALRM** ignored when the **SIGALRM** signal is generated, then the sleep (BPX1SLP) service does not return and the **SIGALRM** signal is ignored.
 - If the calling process has **SIGALRM** set to a signal-catching function, that function interrupts the sleep (BPX1SLP) service and receives control. The sleep (BPX1SLP) service returns any unslept amount of time, as it does for any other type of signal.

- 5. If a signal-catching function interrupts the sleep (BPX1SLP) service and either examines or changes the time a **SIGALRM** is scheduled to be generated, the action associated with the **SIGALRM** signal is the same as when the signal-catching function interrupts any other function.
- 6. If a signal-catching function interrupts the sleep (BPX1SLP) service and restores a previously saved environment and does not return, the action associated with the **SIGALRM** signal that was saved prior to the sleep (BPX1SLP) service is the same as when the signal-catching function interrupts any other function.
- When the sleep (BPX1SLP) service returns, any previous alarm time that has not elapsed is restored before any signal-catcher gets control. Signal catchers can change this alarm setting. See <u>"alarm</u> (BPX1ALR) – Set an Alarm" on page 18.

Characteristics and Restrictions

See Appendix E, "The Relationship of OpenExtensions Signals to Callable Services," on page 557.

Example

The following code suspends running for 8 seconds or until a signal is delivered (whichever comes first). This example follows the rules of reentrancy. For linkage information, see <u>Appendix D</u>, "Reentrant and Nonreentrant Linkage Examples," on page 551.

MVC SECONDS,=F'8' 8 seconds SPACE , CALL BPX1SLP, Temporarily suspend execution + (SECONDS, Input: Sleep interval in seconds + RETVAL), Return value: 0 or sleep time + VL,MF=(E,PLIST)

VM-Related Information

Both the alarm (BPX1ALR) service and the sleep (BPX1SLP) service use CMS Timer Services. If the process invokes TimerStopAll, any outstanding timers set by the alarm or sleep service are also canceled.

If a timer set by the alarm or sleep service is canceled by TimerStopAll or expires, a SIGALRM signal is generated and a VMTIMER event is signalled. For more information on TimerStopAll and the VMTIMER event, see *z/VM: CMS Application Multitasking*.

Related Services

- "alarm (BPX1ALR) Set an Alarm" on page 18
- "sigaction (BPX1SIA) Examine or Change a Signal Action" on page 315
- "sigprocmask (BPX1SPM) Examine or Change a Thread's Signal Mask" on page 321
- <u>"sigsuspend (BPX1SSU) Change the Signal Mask and Suspend the Thread Until a Signal Is Delivered"</u> on page 324.

socket (BPX1SOC) - Create a Socket

BPX1S	50C
	domain
	type
	protocol
	dimension
	socket_vector
	return_value
	return_code
	reason_code

Purpose

Use the socket (BPX1SOC) service to create a socket for communication. A descriptor is returned for the socket that identifies the socket in subsequent operations.

Parameters

domain

(input,INT,4) is a variable for specifying the socket domain (address family) for the socket. Values for this field are defined in the BPXYSOCK macro. See <u>"BPXYSOCK – Map the SOCKADDR Structure and</u> Constants for Socket-Related Services" on page 465.

type

(input,INT,4) is a variable for specifying the type of socket to be created. Some of the socket types are:

SOCK#_STREAM

Provides sequenced, two-way byte streams that are reliable and connection-oriented. They support out-of-band data. This type is supported in the AF_INET, AF_INET6, AF_IUCV, and AF_UNIX domains.

SOCK#_DGRAM

Provides datagrams, which are connectionless messages of a fixed maximum length whose reliability is not guaranteed. Datagrams can be corrupted, received out of order, lost, or delivered multiple times. This type is supported in only the AF_INET and AF_INET6 domains.

SOCK#_RAW

Supports AF_INET and AF_INET6. You must be a superuser to use this type.

Values for this field are defined in the BPXYSOCK macro. See <u>"BPXYSOCK – Map the SOCKADDR</u> Structure and Constants for Socket-Related Services" on page 465.

protocol

(input,INT,4) is a variable for specifying the communication protocol. Values for this field are defined in the BPXYSOCK macro. See <u>"BPXYSOCK – Map the SOCKADDR Structure and Constants for Socket-</u> Related Services" on page 465.

dimension

(input,INT,4) is a variable for specifying a value that indicates the number of sockets to be created. The only supported value is:

SOCK#DIM_SOCKET

This invokes the socket service to create a single socket.

This value is defined in the BPXYSOCK macro. See <u>"BPXYSOCK – Map the SOCKADDR Structure and</u> Constants for Socket-Related Services" on page 465.

socket_vector

(output,INT,8) is a variable where the service stores the socket descriptor. (The first four bytes contain the socket descriptor; the second four bytes are undefined.)

return_value

(output,INT,4) is a variable where the service returns 0 if the request is successful, or -1 if it is not successful.

return_code

(output,INT,4) is a variable where the service stores the return code. A return code is returned only if *return_value* is -1.

reason_code

(output,INT,4) is a variable where the service stores the reason code. A reason code is returned only if *return_value* is -1.

Characteristics and Restrictions

Protocols 0, 41, 43, 50, 51, 59, and 60 are not valid for AF_INET6 raw sockets.

Example

The following code creates a stream socket in the AF_UNIX domain. This example follows the rules of reentrancy. For linkage information, see <u>Appendix D</u>, "Reentrant and Nonreentrant Linkage Examples," on page 551. For the data structure, see <u>"BPXYSOCK – Map the SOCKADDR Structure and Constants for</u> Socket-Related Services" on page 465.

CALL	BPX1SOC,	Create a socket	
	(=A(AF_UNIX),	Input: Domain of AF_UNIX	
	=A(SOCK#_STREAM),	Input: Type of socket stream	
	=A(IPPROTO_IP),	Input: Défault protocol	
	=A(SOCK#DIM_SOCKET),	Input: Dimension for single	
	SOCKET,	Output: Socket descriptor	
	RETVAL,	Return value: 0 or -1	
	RETCODE,	Return code	
	RSNCODE),	Reason code	
	VL,MF=(E,PLIST)		

Return Codes and Reason Codes

This service can return the following return codes:

Return Code	Explanation
EACCES	Permission is denied.
EAFNOSUPPORT	The address family that was specified with the <i>domain</i> parameter is not supported. The following reason code can accompany this return code: JRSocketCallParmError.
EAGAIN	The resource is temporarily unavailable. The following reason code can accompany this return code: JRPfsSuspend.
ECMSPFSPERM	The physical file system encountered a system error. The following reason code can accompany this return code: JRInvalidVnode.
EINVAL	The value for <i>dimension</i> is not valid. Only SOCK#DIM_SOCKET can be specified for this parameter. The following reason code can accompany this return code: JRInvalidParms.
EIO	There was an I/O error. The following reason code can accompany this return code: JRPfsDead.
ENOBUFS	A buffer could not be obtained.

+ +

+ + + + + +

+

Return Code

Explanation

EPROTOTYPE

The socket type is incorrect. The following reason codes can accompany this return code: JRSocketCallParmError, JRSocketTypeNotSupported.

For a complete list of return codes for OpenExtensions callable services, see <u>Appendix A</u>, "Return Codes," <u>on page 487</u>. For a complete list of reason codes for OpenExtensions callable services, with explanations and required actions, see <u>Appendix B</u>, "Reason Codes," on page 495.

spawn (BPX1SPN) – Spawn a Process

BPX1SPN

pathname_length pathname argument_count argument_length_list argument_list environment_count environment_data_length environment_data_list filedesc_count filedesc_list inherit_area_length inherit_area return_value return_code reason_code

Purpose

Use the spawn (BPX1SPN) service to create a child process to run the specified executable file. This service combines the semantics of the fork (BPX1FRK) and exec (BPX1EXC) services.

Parameters

pathname_length

(input,INT,4) is a variable for specifying the length of the *pathname* parameter.

pathname

(input,CHAR,*pathname_length*) is a variable for specifying the path name of the file to be run. See "Understanding Byte File System (BFS) Path Name Syntax" on page 6.

The name specified in this parameter is case-sensitive (not automatically uppercased), whether the file resides in BFS or outside of BFS. For information on how the spawn service searches for the specified file, see usage note <u>"3" on page 335</u>.

argument_count

(input,INT,4) is a variable for specifying the number of elements in the arrays specified in the *argument_length_list* and *argument_list* parameters. If the program needs no arguments, specify 0.

argument_length_list

(input,INT,*argument_count*) is a variable for specifying an array of 4-byte pointers, each of which is the address of a fullword containing the length of an argument to be passed to the specified program. If the program needs no arguments, specify 0.

argument_list

(input,INT,*argument_count*) is a variable for specifying an array of 4-byte pointers, each of which is the address of a character string to be passed to the specified program as an argument. The length of each argument is specified by the corresponding element in the *argument_length_list* parameter. If the program needs no arguments, specify 0.

environment_count

(input,INT,4) is a variable for specifying the number of elements in the arrays specified in the *environment_data_length* and *environment_data_list* parameters. If the program needs no environment data, specify 0.

environment_data_length

(input,INT,*environment_count*) is a variable for specifying an array of 4-byte pointers, each of which is the address of a fullword containing the length of an environment variable to be passed to the specified program. If the program does not use environment variables, specify 0.

environment_data_list

(input,INT,*environment_count*) is a variable for specifying an array of 4-byte pointers, each of which is the address of a character string to be passed to the specified program as an environment variable. The length of each environment variable is specified by the corresponding element in the *environment_data_length* parameter. If the program does not use environment variables, specify 0.

filedesc_count

(input,INT,4) is a variable for specifying the number of file descriptors the child process shall inherit. This is also the number of elements in the array specified in the *filedesc_list* parameter. Values from 0 to OPEN_MAX are valid. If you specify 0, all file descriptors from the parent are inherited without remapping by the child, and the *filedesc_list* parameter is ignored.

filedesc_list

(input,INT,*filedesc_count*) is a variable for specifying an array of 4-byte values, each of which indicates how one of the child's file descriptors is to be remapped from one of the caller's (parent's) file descriptors. Except for those file descriptors designated by SPAWN_FDCLOSED in the supplied array, the child's file descriptor 0 is remapped using the first value in the *filedesc_list* array, the child's file descriptor 1 is remapped using the second value in the *filedesc_list* array, and so on. For example, assume the caller supplies an array of 3 entries with the values 7, 5, and 4. This would cause the child's file descriptor 0 to be remapped to the parent's file descriptor 2 to be remapped to the parent's file descriptor 2 to be remapped to the parent's file descriptor 4. The constant SPAWN_FDCLOSED is defined in the BPXYCONS macro.

inherit_area_length

(input,INT,4) is a variable for specifying the length of the inheritance structure that is to follow. If you specify 0, the *inherit_area* parameter is ignored.

inherit_area

(input,CHAR,INHE#LENGTH) is a variable for a data area that contains the inheritance structure for the child process. See <u>"BPXYINHE – Map the Inheritance Structure for the spawn Service" on page</u> 426 for the details of the inheritance structure, including the definition of INHE#LENGTH.

return_value

(output,INT,4) is a variable where the service returns the process ID of the newly created child process if the request is successful, or -1 if it is not successful.

return_code

(output,INT,4) is a variable where the service stores the return code. A return code is returned only if *return_value* is -1.

reason_code

(output,INT,4) is a variable where the service stores the reason code. A reason code is returned only if *return_value* is -1.

Usage Notes

- 1. The new process (called the *child*) inherits the following attributes from the process that calls spawn (called the *parent*):
 - Session membership
 - Real user ID
 - Real group ID
 - Supplementary group IDs

- Priority
- Working directory
- Root directory
- File creation mask
- The process group ID of the parent is inherited by the child, unless the INHESETGROUP flag in the inheritance structure is set on, which indicates that the value specified in the INHEPGROUP field is to be used to determine the child's process group. If the value in INHEPGROUP is set to INHE#NEWPGROUP, the child is placed into a new process group with a process group ID set to the child's process ID. Otherwise, the child is placed into the process group represented by the value specified in INHEPGROUP.
- Signals set to be ignored in the parent are set to be ignored in the child, unless the INHESETSIGDEF flag in the inheritance structure is set on and the INHESIGDEF field specifies an overriding value.
- The signal mask is inherited from the parent, unless the INHESETSIGMASK flag in the inheritance structure is set on and the INHESIGMASK field specifies an overriding value.
- 2. The new child process has the following differences from the parent process:
 - The child process has a unique process ID (PID) that does not match any active process group ID.
 - The child has a different parent process ID (namely, the process ID of the process that called spawn).
 - If the *filedesc_count* parameter is specified as 0, the child has its own copy of the parent's file descriptors except for those files that are marked FCTLCLOEXEC or FCTLCLOFORK. The files marked FCTLCLOEXEC or FCTLCLOFORK are not inherited by the child. If a value greater than 0 is specified for *filedesc_count*, the parent's file descriptor's are remapped for the child as specified in the *filedesc_list* array. Those file descriptors from *filedesc_count* through OPEN_MAX in the parent are closed in the child, as are any elements in the *filedesc_list* array that are designated SPAWN_FDCLOSED. See the BPXYCONS macro for the definition of the SPAWN_FDCLOSED constant. The FCTLCLOFORK and FCTLCLOEXEC flags have no effect on inheritance when the *filedesc_list* is used to map the child's file descriptors.
 - The FCTLCLOEXEC and FCTLCLOFORK flags are not inherited from the parent's file descriptors to the child's.
 - If the INHESETTCPGRP flag is set in the inheritance structure, INHECTLTTYFD must be set to the file descriptor associated with the controlling terminal for this session. The foreground process group for this session will be set to the PGID of this child process, thus placing the child process in the foreground process group. (This is done by issuing a tcsetpgrp() syscall as part of spawn processing.)
 - If INHESETTCPGRP is not set, the foreground process group of the session remains unchanged.
 - The process and system utilization times for the child are set to zero.
 - Any file locks previously set by the parent are not inherited by the child.
 - The child process has no alarms set (similar to the results of a call to the alarm service with Wait_time specified as zero) and has no interval timers set.
 - The child has no pending signals.
 - The child gets a new process image to run the executable file, which is not a copy of the parent's.
 - Signals set to be caught are reset to their default action.
 - If the set-user-ID mode bit of the new executable file is set, the effective user ID and saved set-user-ID mode of the process are set to the group ID of the new executable file. See <u>"BPXYMODE</u> — Map Mode Constants" on page 437.
 - If the set-group-ID mode bit of the new executable file is set, the effective group ID and saved setgroup-ID bit of the process are set to the owner user ID of the new executable file. See <u>"BPXYMODE</u> — Map Mode Constants" on page 437.
- 3. The file to be invoked must be a relocatable executable CMS module created by the GENMOD command, the BIND command, the c89 utility, or the cxx utility. The file type does not have to be MODULE. If the file is not relocatable, results are unpredictable.

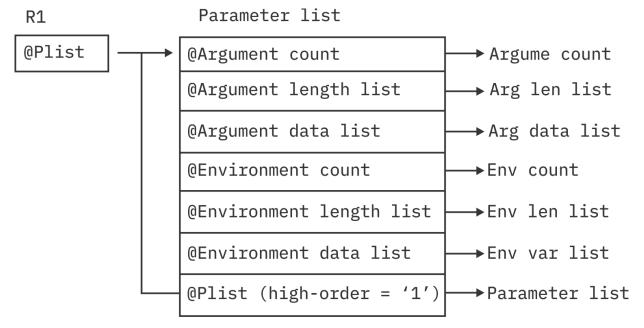
The file can reside in the byte file system or in the CMS record file system. The spawn service first looks for an executable file in the byte file system. If this fails, the service looks for an external link with a subtype of FST_EXEC. If the file is not an external link, the service parses the path name into a CMS file ID and looks for the file in the record file system.

If the file is either an external link or a CMS file ID and the file type is not specified, MODULE is assumed. If the file mode is not specified, * is assumed. If the file type is MODULE or *, and the file mode is *, the spawn service searches for a nucleus extension.

To ensure that a nucleus extension is run in the calling process, it must have been established in the CMS Commands process. Otherwise, if the nucleus extension uses OpenExtensions services, results are unpredictable.

If the file is not a nucleus extension, or no search was made for a nucleus extension because the file ID criteria described above were not met, the spawn service then searches for the file on the accessed minidisks and directories.

- 4. If the CMS module file to be executed contains MAP information, it is copied into the loader tables. However, because the loader tables are shared among all the processes in the virtual machine, the information in the loader tables cannot safely be relied upon in a multitasking environment.
- 5. The information that the service passes to the executable file to be run is a parameter list, which is pointed to by register 1. The parameter list consists of the following parameter addresses. In the last parameter address, the high-order bit is 1.



The last parameter that spawn passed to the executable file identifies the caller of the file as the exec or spawn service.

- 6. The child process will share the address space with its parent.
- 7. If the set-user-ID or set-group-ID mode bit of the executable file is set and will result in a change to the effective user ID or effective group ID, then the requestor must be authorized to have its IDs changed, and the file server on which the file resides must be authorized to change the IDs of another user.

The following authorization applies to the requestor:

- The External Security Manager (ESM) must grant the requestor authority to have its IDs changed, or
- An ESM must not be installed or must defer authorization to CP, and:
 - The effective UID of the active process must be 0, or

 The requesting VM user ID must have the attribute POSIXOPT EXEC_SETIDS ALLOW set, either through a statement in its CP directory entry or through a specified or defaulted setting in the system configuration file that is not overridden in the directory entry.

The following authorization applies to the file server on which the file resides:

- The ESM must have identified to CP that the file server is authorized to change the IDs of another user when the file server logged on, or
- An ESM must not be installed or must defer authorization to CP, and the file server must have the attribute POSIXOPT SETIDS ALLOW set through a statement in its CP directory entry.

Example

The following code gives control to program ictasma located at **ict/bin** as a child process of the caller and passes arguments WK18, DEPT37A, and RATE(STD,NOEXC,NOSPEC). No environment arguments are passed. The file descriptor count is set to 0 indicating that the child shall inherit all of the parent's file descriptors. The inheritance area that is passed is set to indicate that the child process will be the process group leader of a new process group, and this process group is to be put in the foreground, with file descriptor 0 as the controlling terminal. This example follows the rules of reentrancy. For linkage information, see <u>Appendix D</u>, "Reentrant and Nonreentrant Linkage Examples," on page 551. For the data structure, see "BPXYINHE — Map the Inheritance Structure for the spawn Service" on page 426.

	MVC MVC MVC	BUFLENA,=F'15' BUFFERA(15),=C'ict/bi ARGCNT,=F'3'	n/ictasma'	
*	LA ST LA ST	R15,4 R15,ARGLLST+00 R15,=CL4'WK18' R15,ARGSLST+00	First Length Length parm list Argument Argument address parm list	
*	LA ST LA ST	R15,7 R15,ARGLLST+04 R15,=CL7'DEPT37A' R15,ARGSLST+04	Second Length Length parm list Argument Argument address parm list Third	
*	LA ST LA ST	R15,22 R15,ARGLLST+08 R15,=CL22'RATE(STD,NO R15,ARGSLST+08	Length parm list	
	MVC MVC MVC	ENVCNT,=F'0' ENVLENS,=F'0' ENVPARMS,=F'0'	Number of env. data items passed Addr of end. data length list Add of env. data	
*	MVC MVC	FDCNT,=F'0' FDLST,=F'0'	Zero file descriptors passed File descriptor list	
*	MVC LA STH LA STH	INHEEYE,=C'INHE' R15,INHE#LENGTH R15,INHELENGTH R15,INHE#VER R15,INHE#VER R15,INHEVERSION	Move eye catcher Get length of structure Put it in structure Get version Put it in structure	
*	Put c XC OI LA ST LA ST	hild in new process gr INHEFLAGS,INHEFLAGS INHEFLAGS0,INHESETPGR R15,INHE#NEWPGROUP R15,INHEPGROUP R15,0 R15,INHECTLTTYFD	Clear the flags	
*	SPACE CALL		<pre>+ Input: Pathname length + Input: Pathname + Input: Argument count + Input: Argument length list + Input: Environment count + Input: Environment length list + Input: Environment address list + Input: File descriptor count + Input: File descriptor list + Input: Length of Inheritance area +</pre>	

INHE,	Input: Inheritance area	+
RETVAL,	Return value: -1 or not return	+
RETCODE,	Return code	+
RSNCODE),	Reason code	+
VL,MF=(E,PLIST)		-

Return Codes and Reason Codes

This service can return the following return codes:

Return Code	Explanation
EACCES	The caller does not have appropriate permissions to run the specified file:
	 The caller may lack permission to search a directory named in the pathname parameter.
	 The caller may lack execute permission for the file to be run.
	 The file to be run is not a regular file, and the system cannot run files of its type.
EAGAIN	The resources required to let another process be created are not available now; or you have already reached the maximum number of processes you are allowed to create.
	Consult the reason code to determine the exact reason the error occurred.
EBADF	An entry in the file descriptor list is not a valid file descriptor, or the controlling terminal file descriptor specified in the inheritance structure is not valid.
ECMSERR	An internal error occurred.
	Consult the reason code to determine the exact reason the error occurred. The following reason code can accompany this return code: JRNoStorage.
EINVAL	The process group ID specified in the inheritance structure is less than zero or has some other unsupported value.
ELOOP	A loop exists in symbolic links encountered during resolution of the <i>pathname</i> argument. This error is issued if more than 8 symbolic links are detected in the resolution of the path name.
EMFILE	The process has reached the maximum number of file descriptors it can have open.
ENAMETOOLONG	The <i>pathname</i> parameter is longer than 1023 characters, or some component of the path name is longer than 255 characters. CMS does not support name truncation.
ENFILE	CMS has reached the maximum number of file descriptors it can have open.
ENOENT	No path name was specified, or one or more of the components of the specified path name were not found.
	Consult the reason code to determine the exact reason the error occurred.
ENOEXEC	The specified file has execute permission, but is not in the proper format to be a process image file.
ENOMEM	The new process requires more memory than is permitted by the hardware or the operating system.
	Consult the reason code to determine the exact reason the error occurred.
ENOTDIR	A directory component of <i>pathname</i> is not a directory.

Return Code	Explanation
ENOTTY	The tcsetpgrp failed for the specified controlling terminal file descriptor in the inheritance structure. The failure occurred because the calling process does not have a controlling terminal, or the specified file descriptor is not associated with the controlling terminal, or the controlling terminal is no longer associated with the session of the calling process.
EPERM	The tcsetpgrp failed because the spawned process is not a process group leader.
ESRCH	The specified process group ID in the inheritance structure is not that of a process group in the calling process's session.

For a complete list of return codes for OpenExtensions callable services, see <u>Appendix A</u>, "Return Codes," <u>on page 487</u>. For a complete list of reason codes for OpenExtensions callable services, with explanations and required actions, see <u>Appendix B</u>, "Reason Codes," on page 495.

Related Services

- "alarm (BPX1ALR) Set an Alarm" on page 18
- "chmod (BPX1CHM) Change the Mode of a File or Directory by Path Name" on page 28
- <u>"exec (BPX1EXC) Run a Program" on page 72</u>
- "fcntl (BPX1FCT) Control Open File Descriptors" on page 88
- "fork (BPX1FRK) Create a New Process" on page 96
- <u>"sigpending (BPX1SIP) Examine Pending Signals" on page 319</u>
- <u>"setpgid (BPX1SPG) Set a Process Group ID for Job Control" on page 294</u>
- "sigprocmask (BPX1SPM) Examine or Change a Thread's Signal Mask" on page 321
- "stat (BPX1STA) -- Get Status Information about a File by Path Name" on page 340
- "tcsetpgrp (BPX1TSP) Set the Foreground Process Group ID" on page 369
- "umask (BPX1UMK) Set or Return the File Mode Creation Mask" on page 374

stat (BPX1STA) -- Get Status Information about a File by Path Name

BPX1STA

pathname_length pathname status_area_length status_area return_value return_code reason_code

Purpose

Use the stat (BPX1STA) service to obtain status information about a file identified by its path name. If the specified path name refers to a symbolic link, the symbolic link name is resolved to a file and the status information for that file is returned.

For the corresponding service using a file descriptor, see <u>"fstat (BPX1FST) -- Get Status Information about</u> a File by Descriptor" on page 102.

To obtain status information about a symbolic link, rather than for a file to which it refers, see <u>"lstat</u> (BPX1LST) — Get Status Information about a File or Symbolic Link by Path Name" on page 157.

Parameters

pathname_length

(input,INT,4) is a variable for specifying the length of the *pathname* parameter.

pathname

(input,CHAR,*pathname_length*) is a variable for specifying the path name of the file for which you want to obtain status. See "Understanding Byte File System (BFS) Path Name Syntax" on page 6.

status_area_length

(input,INT,4) is a variable for specifying the length of the *status_area* parameter. To determine the value of *status_area_length*, use the BPXYSTAT macro. See <u>"BPXYSTAT — Map the File Status</u> Structure for the stat Service" on page 473.

status_area

(input/output,CHAR,*status_area_length*) is a variable for a buffer where the the service returns the status information for the file. The status area is mapped by the BPXYSTAT macro. See <u>"BPXYSTAT —</u> Map the File Status Structure for the stat Service" on page 473.

return_value

(output,INT,4) is a variable where the service returns 0 if the request is successful, or -1 if it is not successful.

return_code

(output,INT,4) is a variable where the service stores the return code. A return code is returned only if *return_value* is -1.

reason_code

(output,INT,4) is a variable where the service stores the reason code. A reason code is returned only if *return_value* is -1.

Usage Notes

- All modified data in the file identified by the *pathname* parameter is written to permanent storage when this service is requested. See <u>"fsync (BPX1FSY) – Write Changes to Direct-Access Storage" on</u> page 106.
- 2. All time fields in the *status_area* are in POSIX format, which is the number of seconds since January 1, AD 1970, 00:00:00 UTC. If you need to perform conversions on POSIX times, see the DateTimeSubtract CSL routine in the *z/VM: CMS Application Multitasking* or the DATECONVERT stage in the *z/VM: CMS Pipelines User's Guide and Reference*.
- 3. The File Mode field in the *status_area* is mapped by the BPXYMODE macro. See "BPXYMODE Map Mode Constants" on page 437. For information on the values for file type, see "BPXYFTYP – Map File Type Definitions" on page 423.

Characteristics and Restrictions

To obtain information about a file, you need not have permissions for the file itself; however, you must have search permission for all the directory components of the path name.

Example

The following code obtains status about file **labrec/qual/current**. This example follows the rules of reentrancy. For linkage information, see <u>Appendix D</u>, "Reentrant and Nonreentrant Linkage Examples," on page 551. For the data structure, see <u>"BPXYSTAT – Map the File Status Structure for the stat Service" on page 473</u>.

```
BUFFERA(19),=CL19'labrec/qual/current'
MVC
MVC
      BUFLENA, =F'19'
SPACE
CALL BPX1STA,
                            Get file status
      (BUFLENA,
                            Input: Pathname length
                                                                +
                           Input: Pathname
      BUFFERA,
                                                                +
      STATL,
                           Input: Length of buffer needed
                                                                +
      STAT,
                            Buffer, BPXYSTAT
                                                                +
      RETVAL,
                            Return value: 0 or -1
                                                                +
      RETCODE,
                            Return code
                                                                +
      RSNCODE),
                            Reason code
      VL, MF=(E, PLIST)
```

Return Codes and Reason Codes

This service can return the following return codes:

Return Code	Explanation
EACCES	The process does not have permission to search some component of the path name prefix.
ECMSERR	An internal error occurred.
EINVAL	Parameter error—for example, a zero-length buffer.
	Consult the reason code to determine the exact reason the error occurred. The following reason code can accompany this return code: JRBuffTooSmall.
ELOOP	A loop exists in symbolic links encountered during resolution of the <i>pathname</i> argument. This error is issued if more than 8 symbolic links are detected in the resolution of the path name.
ENAMETOOLONG	The <i>pathname</i> argument is longer than 1023 characters, or some component of the path name is longer than 255 characters. This could be as a result of encountering a symbolic link during resolution of <i>pathname</i> , and the substituted string is longer than 1023 characters.

Return Code	Explanation
ENODEV	An attempt was made to use a character special file for a device not supported by OpenExtensions.
ENOENT	No file named <i>pathname</i> was found, or a path name was not specified.
	Consult the reason code to determine the exact reason the error occurred. The following reason code can accompany this return code: JRFileNotThere.
ENOTDIR	A component of the path name prefix is not a directory.

For a complete list of return codes for OpenExtensions callable services, see <u>Appendix A</u>, "Return Codes," <u>on page 487</u>. For a complete list of reason codes for OpenExtensions callable services, with explanations and required actions, see <u>Appendix B</u>, "Reason Codes," on page 495.

Related Services

- "chmod (BPX1CHM) Change the Mode of a File or Directory by Path Name" on page 28
- <u>"exec (BPX1EXC) Run a Program" on page 72</u>
- "fpathconf (BPX1FPC) Determine Configurable Path Name Variables Using a Descriptor" on page 99
- "fstat (BPX1FST) -- Get Status Information about a File by Descriptor" on page 102
- "link (BPX1LNK) Create a Link to a File" on page 149
- "mkdir (BPX1MKD) Make a Directory" on page 160
- "open (BPX10PN) Open a File" on page 181
- <u>"pipe (BPX1PIP) Create an Unnamed Pipe" on page 199</u>
- "read (BPX1RED) Read from a File or Socket" on page 228
- "symlink (BPX1SYM) Create a Symbolic Link to a Path Name" on page 345
- "unlink (BPX1UNL) Remove a Directory Entry" on page 379
- "utime (BPX1UTI) -- Set File Access and Modification Times" on page 382
- "write (BPX1WRT) Write to a File or Socket" on page 401.

statvfs (BPX1STV) — Get Status Information about a File System by Path Name

BPX1STV

pathname_length pathname status_area_length status_area return_value return_code reason_code

Purpose

Use the statvfs (BPX1STV) service to obtain status information about a file system identified by its path name.

For the corresponding service using a file descriptor, see <u>"fstatvfs (BPX1FTV) – Get Status Information</u> <u>about File System by Descriptor" on page 104</u>. For the corresponding service using a file system name, see <u>"w_statvfs (BPX1STF) – Get Status Information about a File System by File System Name" on page 407</u>.

Parameters

pathname_length

(input,INT,4) is a variable for specifying the length of the *pathname* parameter.

pathname

(input,CHAR,*pathname_length*) is a variable for specifying the path name of the file system. See <u>"Understanding Byte File System (BFS) Path Name Syntax" on page 6</u> and <u>"Understanding Network</u> File System (NFS) Path Name Syntax" on page 9.

status_area_length

(input,INT,4) is a variable for specifying the length of the *status_area* parameter.

status_area

(output,CHAR,*status_area_length*) is a variable for the area where the service returns the status information for the file system. This area is mapped by the BPXYSSTF macro. See <u>"BPXYSSTF – Map</u> the File System Status Structure" on page 471.

return_value

(output,INT,4) is a variable where the service returns the length of the data returned in *status_area* if the request is successful, or -1 if it is not successful.

return_code

(output,INT,4) is a variable where the service stores the return code. A return code is returned only if *return_value* is -1.

reason_code

(output,INT,4) is a variable where the service stores the reason code. A reason code is returned only if *return_value* is -1.

Usage Notes

- 1. It is not considered an error if the passed *status_area_length* is not sufficient to hold all the returned information. (In other words, future expansion is allowed for.) As much information as will fit is written to *status_area*, and this amount is returned.
- 2. The amount of valid data returned in the *status_area* is indicated by the *return_value*. This allows for differences in the release levels of z/VM and the physical file systems.

Example

The following code requests information about file system containing the file identified by pathname.

```
MVC BUFFERA(8),CL8'/usr/inv'
MVC BUFLENA,=F'8'
SPACE ,
CALL BPX1STV, Get file system status +
(BUFLENA Input: Pathname length +
BUFFERA, Input: Pathname +
SSTFL, Input: Length of BPXYSSTF +
SSTF, Buffer, BPXYSSTF +
RETVAL, Return value: Status length or -1 +
RETCODE, Return code +
RSNCODE), Reason code +
VL,MF=(E,PLIST)
```

Return Codes and Reason Codes

This service can return the following return codes:

Return Code	Explanation
EACCES	The calling process does not have permission to search some component of the path name prefix.
EAGAIN	Information is temporarily unavailable. This can occur because the mount process for the file system is incomplete.
EINVAL	Parameter error. For example, <i>status_area_length</i> is too small.
	The following reason code can accompany this return code: JRBuffTooSmall.
ELOOP	A loop exists in symbolic links encountered during resolution of the <i>pathname</i> argument. This error is issued if more than 24 symbolic links are detected in the resolution of path name.
ENAMETOOLONG	The <i>pathname</i> parameter is longer than 1023 characters, or a component of the path name is longer than 255 characters.
ENOENT	A component of <i>pathname</i> was not found, or no path name was specified.
	The following reason code can accompany this return code: JRFileNotThere.
ENOTDIR	A component of <i>pathname</i> is not a directory.

For a complete list of return codes for OpenExtensions callable services, see <u>Appendix A</u>, "<u>Return Codes</u>," <u>on page 487</u>. For a complete list of reason codes for OpenExtensions callable services, with explanations and required actions, see <u>Appendix B</u>, "<u>Reason Codes</u>," on page 495.

Related Services

- "fstatvfs (BPX1FTV) Get Status Information about File System by Descriptor" on page 104.
- <u>"w_statvfs (BPX1STF)</u> Get Status Information about a File System by File System Name" on page 407.

symlink (BPX1SYM) — Create a Symbolic Link to a Path Name

BPX1SYM

pathname_length pathname link_name_length line_name return_value return_code reason_code

Purpose

Use the symlink (BPX1SYM) service to create a symbolic link to a path name. A file of type "symbolic link" is created.

Parameters

pathname_length

(input,INT,4) is a variable for specifying the length of the *pathname* parameter.

pathname

(input,CHAR,*pathname_length*) is a variable for specifying the path name for which you are creating a symbolic link. See "Understanding Byte File System (BFS) Path Name Syntax" on page 6.

link_name_length

(input,INT,4) is a variable for specifying the length of the *link_name* parameter.

link_name

(input,CHAR,*link_name_length*) is a variable for specifying the symbolic link being created.

return_value

(output,INT,4) is a variable where the service returns 0 if the request is successful, or -1 if it is not successful.

return_code

(output,INT,4) is a variable where the service stores the return code. A return code is returned only if *return_value* is -1.

reason_code

(output,INT,4) is a variable where the service stores the reason code. A reason code is returned only if *return_value* is -1.

Usage Notes

The symlink (BPX1SYM) service creates a symbolic link (*link_name*) with the file you specify (*pathname*).

Like a hard link (described in <u>"link (BPX1LNK)</u> — Create a Link to a File" on page 149), a symbolic link allows a file to have more than one name. The presence of a hard link guarantees the existence of a file, even after the original name has been removed. A symbolic link, however, provides no such assurance; in fact, the file identified by *pathname* need not exist when the symbolic link is created. In addition, a symbolic link can cross file system boundaries.

When a component of a path name refers to a symbolic link rather than to a directory, the path name contained in the symbolic link is resolved. If the path name in the symbolic link begins with / (slash), the symbolic link path name is resolved relative to the process root directory. If the path name in the symbolic

link does not begin with /, the symbolic link path name is resolved relative to the directory that contains the symbolic link.

If the symbolic link is not the last component of the original path name, remaining components of the original path name are resolved from there.

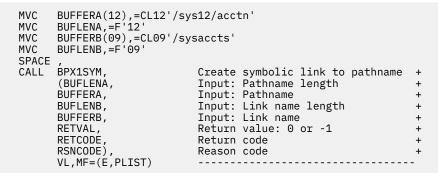
When a symbolic link is the last component of a path name, it may or may not be resolved. Resolution depends on the function using the path name. For example, a rename request does not have a symbolic link resolved when it appears as the final component of either the new or old path name. However, an open request does have a symbolic link resolved when it appears as the last component.

When a slash is the last component of a path name, and it is preceded by a symbolic link, the symbolic link is always resolved.

Because the mode of a symbolic link cannot be changed, its mode is ignored during the lookup process. Any files and directories to which a symbolic link refers are checked for access permission.

Example

The following code creates a symbolic link **/sysaccts** for path name **/sys12/acctn**. This example follows the rules of reentrancy. For linkage information, see <u>Appendix D</u>, "Reentrant and Nonreentrant Linkage Examples," on page 551.



Return Codes and Reason Codes

This service can return the following return codes:

Return Code	Explanation
EACCES	The requested operation requires writing in a directory with a mode that denies write permission.
EEXIST	The link name already exists.
	Consult the reason code to determine the exact reason the error occurred. The following reason code can accompany this return code: JRSymFileAlreadyExists.
EINVAL	This return code may be returned for any of the following reasons:
	 A component of the path prefix of the path name or the entire path name exceeds the maximum allowed.
	 The value of <i>pathname_length</i> is less than or equal to zero.
	 A null character appears in <i>pathname</i>.
	 The <i>link_name</i> has a slash as its last component, which indicates that the preceding component is a directory. A symbolic link cannot be a directory.
	Consult the reason code to determine the exact reason the error occurred. The following reason codes can accompany this return code: JRCompNotDir, JRInvalidSymLinkCom, JRInvalidSymLinkLen, and JRNullInPath.

Return Code	Explanation
ELOOP	A loop exists in symbolic links encountered during resolution of the <i>link_name</i> argument. This error is issued if more than 8 symbolic links are detected in the resolution of the link name.
ENAMETOOLONG	The <i>pathname</i> or <i>link_name</i> argument is longer than 1023 characters, or some component of that name is longer than 255 characters. CMS does not support name truncation.
ENOSPC	The directory in which the entry for the symbolic link is being placed cannot be extended; not enough space remains in the file system.
ENOTDIR	A component of the path prefix of <i>link_name</i> is not a directory.
EROFS	The requested operation requires writing in a directory on a read-only file system.
	Consult the reason code to determine the exact reason the error occurred. The following reason code can accompany this return code: JRReadOnlyFS.

For a complete list of return codes for OpenExtensions callable services, see <u>Appendix A</u>, "Return Codes," <u>on page 487</u>. For a complete list of reason codes for OpenExtensions callable services, with explanations and required actions, see <u>Appendix B</u>, "Reason Codes," on page 495.

Related Services

- "chown (BPX1CHO) Change the Owner or Group of a File or Directory" on page 31
- "mkdir (BPX1MKD) Make a Directory" on page 160
- "mknod (BPX1MKN) Make a FIFO or Character Special File" on page 163
- "Istat (BPX1LST) Get Status Information about a File or Symbolic Link by Path Name" on page 157
- "open (BPX1OPN) Open a File" on page 181
- "readlink (BPX1RDL) Read the Value of a Symbolic Link" on page 236
- "rename (BPX1REN) Rename a File or Directory" on page 251
- "rmdir (BPX1RMD) Remove a Directory" on page 256
- "unlink (BPX1UNL) Remove a Directory Entry" on page 379.

sysconf (BPX1SYC) — Determine System Configuration Options

BPX1SYC

sysconf_name return_value return_code reason_code

Purpose

Use the sysconf (BPX1SYC) service to get the value of a configurable system variable.

Parameters

sysconf_name

(input,INT,4) is a variable for specifying the configurable system variable to be retrieved. Each configurable system variable is mapped to a specific value as defined in the BPXYCONS macro. See "BPXYCONS – Map Constants" on page 417.

Constant	Configurable System Variable Returned
SC_ARG_MAX	The constant for ARG_MAX
SC_CHILD_MAX	The constant for CHILD_MAX
SC_CLK_TCK	The constant for CLK_TCK
SC_JOB_CONTROL	The constant for _POSIX_JOB_CONTROL
SC_NGROUPS_MAX	The constant for NGROUPS_MAX
SC_OPEN_MAX	The constant for OPEN_MAX
SC_SAVED_IDS	The constant for _POSIX_SAVED_IDS
SC_TZNAME_MAX	The constant for TZNAME_MAX
SC_VERSION	The constant for _POSIX_VERSION
SC_2_CHAR_TERM	The constant for CHAR_TERM
SC_THREAD_TASKS_MAX_NP	The constant for _THREAD_TASKS_MAX_NP

return_value

(output,INT,4) is a variable where the service returns the actual value of the configurable system variable if the request is successful, or -1 if it is not successful.

return_code

(output,INT,4) is a variable where the service stores the return code. A return code is returned only if *return_value* is -1.

reason_code

(output,INT,4) is a variable where the service stores the reason code. A reason code is returned only if *return_value* is -1.

Usage Note

If the variable corresponding to *sysconf_name* exists but is not supported by the system, the sysconf service sets the return value to -1 but does not change the value of the return code.

Example

The following code gets the maximum number of children allowed by the configuration variable. This example follows the rules of reentrancy. For linkage information, see Appendix D, "Reentrant and Nonreentrant Linkage Examples," on page 551. For the data structure, see "BPXYCONS - Map Constants" on page 417.

```
CALL BPX1SYC,
                                    Get configuration variable
       BPX1SYC,
(=A(SC_CHILD_MAX),
                                   Input: Config variable BPXYCONS
Return value: -1 or variable
                                                                                +
       RETVAL,
                                                                                +
       RETCODE
                                   Return code
                                                                                +
       RSNCODE),
VL,MF=(E,PLIST)
                                    Reason code
                                                                                +
```

Return Codes and Reason Codes

This service can return the following return code:

Return Code	Explanation
EINVAL	The value of the <i>sysconf_name</i> argument is not valid.

For a complete list of return codes for OpenExtensions callable services, see Appendix A, "Return Codes," on page 487. For a complete list of reason codes for OpenExtensions callable services, with explanations and required actions, see Appendix B, "Reason Codes," on page 495.

Related Service

Another callable service related to this service is:

• "pathconf (BPX1PCF) - Determine Configurable Path Name Variables Using Path Name" on page 194.

takesocket (BPX1TAK) – Acquire a Socket from Another Program

BPX1TAK

client_ID socket_ID return_value return_code reason_code

Purpose

Use the takesocket (BPX1TAK) service to acquire a specified socket from a specified program. A new socket descriptor is returned.

Parameters

client_ID

(input,INT,length of BPXYCID) is a variable for specifying a structure that identifies the (server) program from which the socket is to be taken. This information is typically obtained with the getclientid (BPX1GCL) service, issued by the server and passed to the taking program.

The client ID structure is mapped by the BPXYCID macro. See <u>"BPXYCID – Map the Client ID</u> Structure" on page 415. The structure may contain the following:

CIdDomain

Domain of the socket to be taken. Values for this field are defined in the BPXYSOCK macro. See <u>"BPXYSOCK – Map the SOCKADDR Structure and Constants for Socket-Related Services" on page</u> 465.

CIdName

The server virtual machine's user ID, left-justified and padded with blanks.

CIdTask

The server program's subtask name.

CIdReserved

Binary zeros.

socket_ID

(input,INT,4) is a variable for specifying an identifier for the socket being taken. This is supplied by the server program. It is the socket descriptor obtained from an accept (BPX1ACP) call.

return_value

(output,INT,4) is a variable where the service returns the new socket descriptor if the request is successful, or -1 if it is not successful.

return_code

(output,INT,4) is a variable where the service stores the return code. A return code is returned only if *return_value* is -1.

reason_code

(output,INT,4) is a variable where the service stores the reason code. A reason code is returned only if *return_value* is -1.

Usage Notes

1. The client ID output of getclientid (BPX1GCL) that is issued by the server program and passed to the secondary is intended to be used as the input client ID of the takesocket service. This identifies the program from which the socket is to be taken.

Example

The following code takes a socket that was given by the program identified by CID (client ID). SOCKDESC and CID information are passed by the program that did the givesocket (BPX1GIV). SOCKDESC is the giver's descriptor. When takesocket completes successfully, RETVAL will contain the taker's new socket descriptor. This example follows the rules of reentrancy. For linkage information, see <u>Appendix D</u>, <u>"Reentrant and Nonreentrant Linkage Examples," on page 551</u>. For the data structure, see <u>"BPXYCID –</u> Map the Client ID Structure" on page 415.

CALL BPX1TAK, (CID, SOCKDESC, RETVAL, RETCODE,	Take a socket from another program Input: Clientid of giver Input: Giver's socket descriptor Return value: -1 or new descriptor Return code	+ +
RSNCODE), VL,MF=(E,PLIST)	Reason code	+
L R2,RETVAL ST R2,SOCKDES2	Store the new socket descriptor	

Return Codes and Reason Codes

This service can return the following return codes:

Return Code	Explanation
EACCES	Permission is denied. The following reason code can accompany this return code: JRUserNotAuthorized.
EAFNOSUPPORT	The address family is not supported.
EBADF	<i>socket_ID</i> does not specify a valid socket that is owned by the other application, or the socket has already been taken.
ECMSSTORAGE	There was a storage management error. The following reason code can accompany this return code: JRStorageReleaseErr.
EINVAL	The <i>client_ID</i> parameter does not specify a valid client identifier: either the client's process cannot be found, or the client's process was found, but it has no outstanding givesockets. The following reason code can accompany this return code: JRSocketCallParmError.
EMFILE	The socket descriptor table is already full.
EPFNOSUPPORT	The domain field of the <i>client_ID</i> parameter is not AF_INET or AF_INET6.

For a complete list of return codes for OpenExtensions callable services, see <u>Appendix A</u>, "Return Codes," <u>on page 487</u>. For a complete list of reason codes for OpenExtensions callable services, with explanations and required actions, see <u>Appendix B</u>, "Reason Codes," on page 495.

Related Services

- "accept (BPX1ACP) Accept a Connection Request from a Client Socket" on page 12
- "getclientid (BPX1GCL) Obtain the Calling Program's Identifier" on page 110
- "givesocket (BPX1GIV) Give a Socket to Another Program" on page 142

tcdrain (BPX1TDR) — Wait Until Output Has Been Transmitted

BPX1TDR

file_descriptor return_value return_code reason_code

Purpose

Use the tcdrain (BPX1TDR) service to wait until all output sent to a device has actually been sent.

Parameters

file_descriptor

(input,INT,4) is a variable for specifying the file descriptor that represents the output device.

return_value

(output,INT,4) is a variable where the service returns 0 if the request is successful, or -1 if it is not successful.

return_code

(output,INT,4) is a variable where the service stores the return code. A return code is returned only if *return_value* is -1.

reason_code

(output,INT,4) is a variable where the service stores the reason code. A reason code is returned only if *return_value* is -1.

Usage Notes

- 1. Data is considered written when it is transmitted to the terminal from the output queue.
- 2. The following table defines the processing of the **SIGTTOU** signal when the tcdrain (BPX1TDR) service is called from a background session against a controlling terminal:

SIGTTOU Processing	Expected Behavior
Default or signal handler	The SIGTTOU signal is generated. The function is not performed. The <i>return_value</i> is set to -1, and the <i>return_code</i> is set to EINTR.
Ignored or blocked	The SIGTTOU signal is not sent. The function continues normally.

Example

The following code waits until all output sent to the standard output file has been transmitted. This example follows the rules of reentrancy. For linkage information, see <u>Appendix D</u>, "Reentrant and Nonreentrant Linkage Examples," on page 551.

CALL BPX1TDR,	Wait for output transmittal	+	
(=A(STDOUT_FILENO), Input: File descriptor	+	
RETVAL,	Return value: 0 or -1	+	
RETCODE,	Return code	+	

RSNCODE),	Reason code	+
VL,MF=(E,PLIST)		

Return Codes and Reason Codes

This service can return the following return codes:

Return Code	Explanation
EBADF	The <i>file_descriptor</i> argument does not describe a valid open file.
EINTR	A signal interrupted the service before all output had been sent.
ENOTTY	The specified file descriptor is not associated with a terminal.

For a complete list of return codes for OpenExtensions callable services, see <u>Appendix A</u>, "<u>Return Codes</u>," <u>on page 487</u>. For a complete list of reason codes for OpenExtensions callable services, with explanations and required actions, see <u>Appendix B</u>, "<u>Reason Codes</u>," on page 495.

Related Services

- "tcflow (BPX1TFW) Suspend or Resume Data Flow on a Terminal" on page 354
- <u>"tcflush (BPX1TFH) Flush Input or Output on a Terminal" on page 356</u>
- "tcsendbreak (BPX1TSB) Send a Break Condition to a Terminal" on page 363.

tcflow (BPX1TFW) — Suspend or Resume Data Flow on a Terminal

BPX1TFW

file_descriptor action return_value return_code reason_code

Purpose

Use the tcflow (BPX1TFW) service to suspend or resume data flow on a terminal.

Parameters

file_descriptor

(input,INT,4) is a variable for specifying the file descriptor for the terminal device.

action

(input,INT,4) is a variable for specifying an indicator of the action to be taken. The possible constants are mapped in the BPXYTIOS macro. See "BPXYTIOS – Map the termios Structure" on page 477.

Constant	Description
TCIOFF	Send a STOP character to the terminal to stop the terminal from sending any further input.
TCION	Send a START character to the terminal to start the terminal sending input.
TCOOFF	Suspend output to the terminal.
TCOON	Resume output to the terminal.

return_value

(output,INT,4) is a variable where the service returns 0 if the request is successful, or -1 if it is not successful.

return_code

(output,INT,4) is a variable where the service stores the return code. A return code is returned only if *return_value* is -1.

reason_code

(output,INT,4) is a variable where the service stores the reason code. A reason code is returned only if *return_value* is -1.

Usage Note

The following table defines the processing of the **SIGTTOU** signal when the tcflow (BPX1TFW) service is called from a background session against a controlling terminal:

SIGTTOU Processing Expected Behavior

Default or signal handler	The SIGTTOU signal is generated.
	The function is not performed.
	The <i>return_value</i> is set to -1,
	and the <i>return_code</i> is set to EINTR.

SIGTTOU Processing Expected Behavior

Ignored or blocked

The **SIGTTOU** signal is not sent. The function continues normally.

Example

The following code resumes data flow (TCION transmits a START character) on the standard input file. This example follows the rules of reentrancy. For linkage information, see <u>Appendix D</u>, "Reentrant and <u>Nonreentrant Linkage Examples," on page 551</u>. For the data structure, see <u>"BPXYTIOS – Map the termios</u> Structure" on page 477.

CALL	BPX1TFW,	Suspend or resume data flow	+
	(=A(STDIN_FILENO),	Input: File descriptor	+
	=A(TCION),	Input: Action BPXYTIOS	+
	RETVAL,	Return value: 0 or -1	+
	RETCODE,	Return code	+
	RSNCODE),	Reason code	+
	VL,MF=(E,PLIST)		-

Return Codes and Reason Codes

This service can return the following return codes:

Return Code	Explanation
EBADF	The <i>file_descriptor</i> argument does not describe a valid open file.
EINTR	A signal interrupted the call.
EINVAL	The <i>action</i> parameter does not contain one of the expected values.
ENOTTY	The specified file descriptor is not associated with a terminal.

For a complete list of return codes for OpenExtensions callable services, see <u>Appendix A</u>, "<u>Return Codes</u>," <u>on page 487</u>. For a complete list of reason codes for OpenExtensions callable services, with explanations and required actions, see <u>Appendix B</u>, "<u>Reason Codes</u>," on page 495.

Related Services

- "tcdrain (BPX1TDR) Wait Until Output Has Been Transmitted" on page 352
- "tcflush (BPX1TFH) Flush Input or Output on a Terminal" on page 356
- "tcsendbreak (BPX1TSB) Send a Break Condition to a Terminal" on page 363.

tcflush (BPX1TFH) — Flush Input or Output on a Terminal

BPX1TFH

file_descriptor queue_selector return_value return_code reason_code

Purpose

Use the tcflush (BPX1TFH) service to flush all data sent to a device. Depending on the value of the *queue_selector* parameter, any data written but not sent, or any data received but not read, is discarded.

Parameters

file_descriptor

(input,INT,4) is a variable for specifying the file descriptor of the terminal.

queue_selector

(input,INT,4) is a variable for specifying the queues to be flushed. The constants are mapped in the BPXYTIOS macro. See <u>"BPXYTIOS – Map the termios Structure"</u> on page 477.

Constant	Description
TCIFLUSH	Flush data received but not read
TCOFLUSH	Flush data written but not sent
TCIOFLUSH	Flush both data received but not read and data written but not sent

return_value

(output,INT,4) is a variable where the service returns 0 if the request is successful, or -1 if it is not successful.

return_code

(output,INT,4) is a variable where the service stores the return code. A return code is returned only if *return_value* is -1.

reason_code

(output,INT,4) is a variable where the service stores the reason code. A reason code is returned only if *return_value* is -1.

Usage Note

SIGTION Brossesing

The following table defines the processing of the **SIGTTOU** signal when the tcflush (BPX1TFH) service is called from a background session against a controlling terminal:

Expected Rehavior

SIGITOU Processing	Expected Benavior
Default or signal handler	The SIGTTOU signal is generated. The function is not performed. The <i>return_value</i> is set to -1, and the <i>return_code</i> is set to EINTR.

SIGTTOU Processing

Expected Behavior

Ignored or blocked

The **SIGTTOU** signal is not sent. The function continues normally.

Example

The following code flushes all the data in the standard input file. This example follows the rules of reentrancy. For linkage information, see <u>Appendix D</u>, "Reentrant and Nonreentrant Linkage Examples," on page 551. For the data structure, see "BPXYTIOS – Map the termios Structure" on page 477.

CALL BPX1TFH, Line control fl (=A(STDIN_FILENO), =A(TCIFLUSH), Input: File des RETVAL, Return value: 6 RETCODE, Return code RSNCODE), Reason code VL,MF=(E,PLIST)	scriptor + elector BPXYTIOS +
---	----------------------------------

Return Codes and Reason Codes

This service can return the following return codes:

Return Code	Explanation
EBADF	The <i>file_descriptor</i> argument is not a valid open file descriptor.
EINTR	A signal interrupted the call.
EINVAL	The queue_selector specified was incorrect.
ENOTTY	The file associated with the file descriptor is not a terminal.

For a complete list of return codes for OpenExtensions callable services, see <u>Appendix A</u>, "Return Codes," <u>on page 487</u>. For a complete list of reason codes for OpenExtensions callable services, with explanations and required actions, see Appendix B, "Reason Codes," on page 495.

Related Services

- "tcdrain (BPX1TDR) Wait Until Output Has Been Transmitted" on page 352
- "tcflow (BPX1TFW) Suspend or Resume Data Flow on a Terminal" on page 354
- "tcsendbreak (BPX1TSB) Send a Break Condition to a Terminal" on page 363.

tcgetattr (BPX1TGA) — Get the Attributes for a Terminal

BPX1TGA

file_descriptor termios_structure return_value return_code reason_code

Purpose

Use the tcgetattr (BPX1TGA) service to get control information for a terminal and store it in a termios data area that you provide.

Parameters

file_descriptor

(input,INT,4) is a variable for specifying the file descriptor of the terminal for which you want attributes.

termios_structure

(output,CHAR,BPXYTIOS#LENGTH field in BPXYTIOS macro) is a variable for an area where the service returns a structure that contains the terminal control modes, input modes, output modes, local modes, and special control characters as defined by the POSIX standard. This structure is mapped by the BPXYTIOS macro. See "BPXYTIOS — Map the termios Structure" on page 477.

return_value

(output,INT,4) is a variable where the service returns 0 if the request is successful, or -1 if it is not successful.

return_code

(output,INT,4) is a variable where the service stores the return code. A return code is returned only if *return_value* is -1.

reason_code

(output,INT,4) is a variable where the service stores the reason code. A reason code is returned only if *return_value* is -1.

Usage Notes

- 1. The BPXYTIOS macro should be used to map the termios structure and define the equates for bits and values. Note the following about BPXYTIOS:
 - BPXYTIOS generates standard POSIX-defined names, with the exception that all names are uppercase. In addition, all names can have a user-specified prefix.
 - When testing or setting bits in flag fields, you should use an offset name to define which byte in the flag field contains the bit. For instance: TM C_CFLAG+HUPCL_O,HUPCL.
 - CS5 through CS8 values can be contained in CSIZE. CSIZE is essentially a 2-bit integer that can contain decimal values 0 through 3, as defined by CS5 through CS8.
 - BPXYTIOS can be used to define either a DSECT or an inline structure. This is determined by the DSECT= keyword.
 - The C_CC field is an array of 1-byte fields, indexed by the various special character equates. These equates can be used as offsets into C_CC, or can be put into a register to be used with indexing instructions. For instance:

MVC	C_CC+VSUSP,NEWVAL	То	set a new value
LA	R10,VSUSP	То	set an register to use as an index
			in a later IC or STC instructions

2. You can run the tcgetattr (BPX1TGA) service either in a foreground or in a background process. However, if the process is in the background, a foreground process can later change the attributes that you obtained.

Example

The following code retrieves control information about the standard input file. This example follows the rules of reentrancy. For linkage information, see <u>Appendix D</u>, "Reentrant and Nonreentrant Linkage <u>Examples</u>," on page 551. For the data structure, see <u>"BPXYTIOS – Map the termios Structure" on page</u> 477.

CALL	BPX1TGA,	Get a terminal control structure	+
	<pre>(=A(STDIN_FILENO),</pre>	Input: File descriptor	+
	TIOS,	Termio structure, BPXYTIOS	+
	RETVAL,	Return value: 0 or -1	+
	RETCODE,	Return code	+
	RSNCODE),	Reason code	+
	VL,MF=(E,PLIST)		-

Return Codes and Reason Codes

This service can return the following return codes:

Return Code	Explanation
EBADF	The <i>file_descriptor</i> argument is not a valid open file descriptor.
ENOTTY	The file associated with the file descriptor is not a terminal, or the process does not have a controlling terminal, or the file is not the controlling terminal for the process.

For a complete list of return codes for OpenExtensions callable services, see <u>Appendix A</u>, "Return Codes," <u>on page 487</u>. For a complete list of reason codes for OpenExtensions callable services, with explanations and required actions, see Appendix B, "Reason Codes," on page 495.

Related Service

Another callable service related to this service is:

• "tcsetattr (BPX1TSA) - Set the Attributes for a Terminal" on page 365.

tcgetpfx (BPX1TGX) — Get the Control Sequence Prefix

BPX1TGX

control_character_prefix

Purpose

Use the tcgetpfx (BPX1TGX) service to obtain the control sequence prefix for the terminal associated with the calling process.

Parameters

control_sequence_prefix

(output,CHAR,1) is a variable where the service returns the control sequence prefix.

Example

The following code retrieves the prefix for the terminal. This example follows the rules of reentrancy. For linkage information, see Appendix D, "Reentrant and Nonreentrant Linkage Examples," on page 551.

CALL BPX1TGX, (PREFIX), VL,MF=(E,PLIST) Determine prefix + Output: Prefix +

Related Service

Another callable service related to this service is:

• "tcsetpfx (BPX1TSX) - Set the Control Sequence Prefix" on page 368

tcgetpgrp (BPX1TGP) — Get the Foreground Process Group ID

BPX1TGP

file_descriptor return_value return_code reason_code

Purpose

Use the tcgetpgrp (BPX1TGP) service to get the process group ID of the foreground process group associated with a terminal identified by its file descriptor.

Parameters

file_descriptor

(input,INT,4) is a variable for specifying the file descriptor for the terminal.

return_value

(output,INT,4) is a variable where the service returns the process group ID of the foreground process group associated with the terminal if the request is successful, or -1 if it is not successful. If there is no foreground process group, a positive value, not equal to any existing process group, is returned.

return_code

(output,INT,4) is a variable where the service stores the return code. A return code is returned only if *return_value* is -1.

reason_code

(output,INT,4) is a variable where the service stores the reason code. A reason code is returned only if *return_value* is -1.

Example

The following code gets the foreground process group ID associated with the controlling terminal. For this example to work, STDIN must be associated with the controlling terminal. This example follows the rules of reentrancy. For linkage information, see <u>Appendix D</u>, "Reentrant and Nonreentrant Linkage Examples," on page 551.

CALL BPX1TGP, Get the foreground process grp ID + (=A(STDIN_FILENO), RETVAL, RETURD, RETCODE, Return value -1, fgrd proc grp ID + RSNCODE), Reason code + VL,MF=(E,PLIST)

Return Codes and Reason Codes

This service can return the following return codes:

Return Code	Explanation
EBADF	The <i>file_descriptor</i> argument does not specify a valid open file descriptor.
ENOTTY	The file descriptor is not associated with a terminal.

For a complete list of return codes for OpenExtensions callable services, see <u>Appendix A</u>, "Return Codes," <u>on page 487</u>. For a complete list of reason codes for OpenExtensions callable services, with explanations and required actions, see Appendix B, "Reason Codes," on page 495.

Related Services

- <u>"setpgid (BPX1SPG) Set a Process Group ID for Job Control" on page 294</u>
- <u>"setsid (BPX1SSI) Create a Session and Set the Process Group ID" on page 297</u>
- <u>"tcsetpgrp (BPX1TSP)</u> Set the Foreground Process Group ID" on page 369.

tcsendbreak (BPX1TSB) - Send a Break Condition to a Terminal

BPX1TSB

file_descriptor duration return_value return_code reason_code

Purpose

Use the tcsendbreak (BPX1TSB) service to send a BREAK signal to a terminal that uses asynchronous serial data transmission.

Note: Because OpenExtensions terminals do not use asynchronous serial data transmission, this function does not send a BREAK signal. Instead, it returns without any action.

Parameters

file_descriptor

(input,INT,4) is a variable for specifying the file descriptor for the terminal device to which the break is to be sent.

duration

(input,INT,4) is a variable for specifying the duration of the break transmission.

Note: Because this service has no effect on OpenExtensions terminals, the *duration* value is ignored.

return_value

(output,INT,4) is a variable where the service returns 0 if the request is successful, or -1 if it is not successful.

return_code

(output,INT,4) is a variable where the service stores the return code. A return code is returned only if *return_value* is -1.

reason_code

(output,INT,4) is a variable where the service stores the reason code. A reason code is returned only if *return_value* is -1.

Usage Notes

1. The following table defines the processing of the SIGTTOU signal when the tcsendbreak (BPX1TSB) service is called from a background session against a controlling terminal:

SIGTTOU Processing	Expected Behavior
Default or signal handler	The SIGTTOU signal is generated. The function is not performed. The return value is set to -1, and the return code is set to EINTR.
Ignored or blocked	The SIGTTOU signal is not sent. The function continues normally.

Example

The following code requests sending a break to the standard input file. This example follows the rules of reentrancy. For linkage information, see <u>Appendix D</u>, "Reentrant and Nonreentrant Linkage Examples," on page 551.

CALL	BPX1TSB, (=A(STDIN FILENO),	Send break condition to terminal Input: File descriptor	+
	=A(0),	Duration, not used in OpenExtensi	
	(-)		0115-
	RETVAL,	Return value: 0 or -1	+
	RETCODE,	Return code	+
	RSNCODE),	Reason code	+
	VL,MF=(E,PLIST)		-

Return Codes and Reason Codes

This service can return the following return codes:

Return Code	Explanation
EBADF	The <i>file_descriptor</i> argument is not a valid open file descriptor.
EINTR	The service was called from a background job, and the SIGTTOU signal had either a default action or a signal handler. The function was not performed.
ENOTTY	The specified file descriptor is not associated with a terminal.

For a complete list of return codes for OpenExtensions callable services, see <u>Appendix A</u>, "Return Codes," <u>on page 487</u>. For a complete list of reason codes for OpenExtensions callable services, with explanations and required actions, see <u>Appendix B</u>, "Reason Codes," on page 495.

Related Services

- "tcdrain (BPX1TDR) Wait Until Output Has Been Transmitted" on page 352
- "tcflow (BPX1TFW) Suspend or Resume Data Flow on a Terminal" on page 354
- "tcflush (BPX1TFH) Flush Input or Output on a Terminal" on page 356.

tcsetattr (BPX1TSA) — Set the Attributes for a Terminal

BPX1STA

file_descriptor actions termios_structure return_value return_code reason_code

Purpose

Use the tcgetattr (BPX1TSA) service to set control information for a terminal from a termios data area that you provide.

Parameters

file_descriptor

(input,INT,4) is a variable for specifying the file descriptor of the terminal for which you want to set attributes.

actions

(output,INT,4) is a variable where the service returns a value that indicates how the attributes are to be set. The following possible values for this parameter are defined in the BPXYTIOS macro. See "BPXYTIOS — Map the termios Structure" on page 477.

Constant	Description
TCSANOW	Change the terminal attributes immediately.
TCSADRAIN	Change the terminal attributes when all output to the terminal has been sent.
TCSAFLUSH	Change the terminal attributes when all output to the terminal has been sent, and all input that has been received but not read is to be discarded.

termios_structure

(input,CHAR,BPXYTIOS#LENGTH field in BPXYTIOS macro) is a variable for an area containing a termios structure in which you specify the attributes you want to set. The termios structure contains the terminal control modes, input modes, output modes, local modes, and special control characters as defined by the POSIX standard. The structure is mapped by the BPXYTIOS macro. See <u>"BPXYTIOS</u> — Map the termios Structure" on page 477.

return_value

(output,INT,4) is a variable where the service returns 0 if the request is successful, or -1 if it is not successful.

return_code

(output,INT,4) is a variable where the service stores the return code. A return code is returned only if *return_value* is -1.

reason_code

(output,INT,4) is a variable where the service stores the reason code. A reason code is returned only if *return_value* is -1.

Usage Notes

- 1. A program should always issue the tcsetattr (BPX1TSA) callable service using a termios structure returned from a previous call to the tcgetattr (BPX1TGA) service, with appropriate changes to the various fields.
- 2. The BPXYTIOS macro should be used to map the termios structure and define the equates for bits and values. Note the following about BPXYTIOS:
 - BPXYTIOS generates standard POSIX-defined names, with the exception that all names are uppercase. In addition, all names can have a user-specified prefix.
 - When testing or setting bits in flag fields, you should use an offset name to define which byte in the flag field contains the bit. For instance: TM C_CFLAG+HUPCL_O,HUPCL.
 - CS5 through CS8 values can be contained in CSIZE. CSIZE is essentially a 2-bit integer that can contain decimal values 0 through 3, as defined by CS5 through CS8.
 - BPXYTIOS can be used to define either a DSECT or an inline structure. This is determined by the DSECT= keyword.
 - The C_CC field is an array of 1-byte fields, indexed by the various special character equates. These equates can be used as offsets into C_CC, or can be put into a register to be used with indexing instructions. For instance:

MVC	C_CC+VSUSP,NEWVAL	To set a new value
LA	R10,VSUSP	To set an register to use as an index
		in a later IC or STC instructions

3. The following table defines the processing of the SIGTTOU signal when the tcsetattr (BPX1TSA) service is called from a background session against a controlling terminal:

SIGTTOU Processing	Expected Behavior
Default or signal handler	The SIGTTOU signal is generated. The function is not performed. The return value is set to -1, and the return code is set to EINTR.
Ignored or blocked	The SIGTTOU signal is not sent. The function continues normally.

Example

The following code turns off the HUPCL (hang up on last close) bit for the standard input file. This example follows the rules of reentrancy. For linkage information, see <u>Appendix D</u>, "Reentrant and Nonreentrant Linkage Examples," on page 551. For the data structure, see <u>"BPXYTIOS – Map the termios Structure" on page 477</u>.

*	NI C_CFLAG+HUPCL_O,X'FF' termios was retrieved by a		
	CALL BPX1TSA,	Set terminal attributes	+
	(=A(STDIN_FILENO),	Input: File descriptor	+
	=A(TCSADRAIN),	Input: Action	BPXYTIOS +
	TIOS,	Input: Terminos struct	BPXYTIOS +
	RETVÁL,	Return value: 0 or -1	+
	RETCODE,	Return code	+
	RSNCODE),	Reason code	+
	VL,MF=(E,PLIST)		

Return Codes and Reason Codes

This service can return the following return codes:

Return Code	Explanation
EBADF	The <i>file_descriptor</i> argument is an incorrect open file descriptor.
EINTR	A signal interrupted the call.
EINVAL	An action or value specified was incorrect.

Return CodeExplanationENOTTYThe file associated with the file descriptor is not a terminal.

For a complete list of return codes for OpenExtensions callable services, see <u>Appendix A</u>, "<u>Return Codes</u>," <u>on page 487</u>. For a complete list of reason codes for OpenExtensions callable services, with explanations and required actions, see Appendix B</u>, "Reason Codes," on page 495.

Related Service

Another callable service related to this service is:

• <u>"tcgetattr (BPX1TGA)</u> – Get the Attributes for a Terminal" on page 358.

tcsetpfx (BPX1TSX) – Set the Control Sequence Prefix

BPX1TSX

control_character_prefix

Purpose

Use the tcsetpfx (BPX1TSX) service to set the control sequence prefix for the terminal associated with the calling process.

Parameters

control_sequence_prefix

(input,CHAR,1) is a variable for specifying the new control sequence prefix.

Example

The following code sets the prefix for the terminal. This example follows the rules of reentrancy. For linkage information, see Appendix D, "Reentrant and Nonreentrant Linkage Examples," on page 551.

```
MVC PREFIX,C'!'
SPACE ,
CALL BPX1TSX,
(PREFIX),
VL,MF=(E,PLIST)
```

Put the desired prefix into var. Set prefix + Input: Prefix +

Related Service

Another callable service related to this service is:

• "tcgetpfx (BPX1TGX) - Get the Control Sequence Prefix" on page 360

tcsetpgrp (BPX1TSP) — Set the Foreground Process Group ID

BPX1TSP

file_descriptor process_group_id return_value return_code reason_code

Purpose

Use the tcsetpgrp (BPX1TSP) service to move the requested process group into the foreground, replacing the current foreground process group. The current foreground process group then becomes the background process group.

Parameters

file_descriptor

(input,INT,4) is a variable for specifying the file descriptor of the terminal device.

process_group_ID

(input,INT,4) is a variable for specifying the ID of the process group you want to have associated with the controlling terminal.

return_value

(output,INT,4) is a variable where the service returns 0 if the request is successful, or -1 if it is not successful.

return_code

(output,INT,4) is a variable where the service stores the return code. A return code is returned only if *return_value* is -1.

reason_code

(output,INT,4) is a variable where the service stores the reason code. A reason code is returned only if *return_value* is -1.

Usage Notes

1. The terminal identified by the *file_descriptor* parameter must be the controlling terminal of the calling process, and must be currently associated with the session of the calling process. The file descriptor can be any of the descriptors representing the controlling terminal (such as standard input [stdin], standard output [stdout], and standard error [stderr]). This service affects future access from any file descriptor in use for the terminal.

Note: You must consider redirection when choosing the file descriptor to specify.

- 2. The *process_group_ID* must represent a process group in the same session as the calling process.
- 3. After the foreground process group is set, reads by the process group formerly in the foreground fail or cause the process group to stop from a SIGTTIN signal. Writes can also cause the process to stop (from a SIGTTOU signal) or can succeed, depending upon the current setting of TOSTOP (set by the tcsetattr (BPX1TSA) service) and the signal options for SIGTTOU.

Example

The following code sets the controlling terminal's foreground process group to a new value. For this example to work, STDIN must be associated with the controlling terminal. This example follows the rules

of reentrancy. For linkage information, see <u>Appendix D</u>, "Reentrant and Nonreentrant Linkage Examples," on page 551.

MVC SPACE	PROCID,	Process group ID set by setpgrp	
	, BPX1TSP, (=A(STDIN_FILENO), PROCID, RETVAL, RETCODE, RSNCODE), VL,MF=(E,PLIST)	Set foreground process group ID Input: File descriptor Input: Foreground process group I Return value: 0 or -1 Return code Reason code	+ + ED+ + + +

Return Codes and Reason Codes

This service can return the following return codes:

Return Code	Explanation
EBADF	The <i>file_descriptor</i> argument is not a valid open file descriptor.
EINVAL	The <i>process_group_ID</i> argument is not a process group ID supported by this implementation.
ENOTTY	The calling process does not have a controlling terminal, or <i>file_descriptor</i> is not associated with the controlling terminal, or the controlling terminal is no longer associated with the session of the calling process.
EPERM	The <i>process_group_ID</i> argument does not match the process group ID of any process in the same session as the calling process.

For a complete list of return codes for OpenExtensions callable services, see <u>Appendix A</u>, "Return Codes," <u>on page 487</u>. For a complete list of reason codes for OpenExtensions callable services, with explanations and required actions, see <u>Appendix B</u>, "Reason Codes," on page 495.

Related Services

- "setpgid (BPX1SPG) Set a Process Group ID for Job Control" on page 294
- "setsid (BPX1SSI) Create a Session and Set the Process Group ID" on page 297
- <u>"tcgetpgrp (BPX1TGP)</u> Get the Foreground Process Group ID" on page 361.

times (BPX1TIM) — Get Process and Child Process Times

BPX1TIM

time_data return_value return_code reason_code

Purpose

Use the times (BPX1TIM) service to gather information about processor time used by the current process or related processes.

Parameters

time_data

(output,CHAR,16) is a variable for an area where the service returns information about processor time used. This area is mapped by the BPXYTIMS macro. See <u>"BPXYTIMS – Map the Processor Time</u> Structure for the times Service" on page 475.

return_value

(output,INT,4) is a variable where the service returns the number of clock ticks (hundredths of a second) that have elapsed since the current address space became a POSIX process. If this value cannot be determined, the service returns -1.

return_code

(output,INT,4) is a variable where the service stores the return code. A return code is returned only if *return_value* is -1.

reason_code

(output,INT,4) is a variable where the service stores the reason code. A reason code is returned only if *return_value* is -1.

Usage Note

Processor times for a child process that has ended are not added to the TIMSCUTIME and TIMSCSTIME of the parent process until the parent issues a wait or waitpid for that child process. See <u>"wait (BPX1WAT)</u> Wait for a Child Process to End" on page 385 for more information on this subject.

Example

The following code gathers selected times about the invoker's CPU utilization. This example follows the rules of reentrancy. For linkage information, see <u>Appendix D</u>, "Reentrant and Nonreentrant Linkage <u>Examples," on page 551</u>. For the data structure, see <u>"BPXYTIMS – Map the Processor Time Structure for</u> the times Service" on page 475.

CALL	BPX1TIM,	Process CPU times	+
	(TIMS,	Input: Buffer BPXYTIMS	+
	RETVAL,	Return value: -1 or clock_t	+
	RETCODE,	Return code	+
	RSNCODE),	Reason code	+
	VL,MF=(E,PLIST)		-

VM-Related Information

The TIMSSTIME value returned by the times (BPX1TIM) service is the portion of time spent in the CMS root process and is accumulated from the most recent time the CMS session became a POSIX process.

The TIMSUTIME value is the portion of time spent in the CMS user process and is accumulated from the most recent time the CMS session became a POSIX process.

Return Codes and Reason Codes

This service can return the following return code:

Return Code	Explanation
ERANGE	An overflow occurred computing time values.

For a complete list of return codes for OpenExtensions callable services, see <u>Appendix A</u>, "Return Codes," <u>on page 487</u>. For a complete list of reason codes for OpenExtensions callable services, with explanations and required actions, see Appendix B, "Reason Codes," on page 495.

Related Services

- "exec (BPX1EXC) Run a Program" on page 72
- "cmsprocclp (BPX1MPC) Clean Up Kernel Resources" on page 38
- "spawn (BPX1SPN) Spawn a Process" on page 333
- "wait (BPX1WAT) Wait for a Child Process to End" on page 385.

ttyname (BPX1TYN) - Get the Name of a Terminal

BPX1TYN

file_descriptor terminal_name_length terminal_name

Purpose

Use the ttyname (BPX1TYN) service to obtain the path name of the terminal associated with the file descriptor.

Parameters

file_descriptor

(input,INT,4) is a variable for specifying the file descriptor of the terminal.

terminal_name_length

(input,INT,4) is a variable for specifying the size in bytes of the buffer referred to by the *terminal_name* parameter.

This length should be 1024 bytes (PATH_MAX+1), unless you know the path name is shorter.

terminal_name

(output,CHAR,*terminal_name_length*) is a variable for a buffer where the service returns either of the following:

- The path name of the terminal, terminated by a X'00'
- A single byte of X'00' (null string) if the file descriptor is not valid or does not represent a terminal.

Usage Notes

- 1. This service does not return -1 to indicate a failure (there is no return value parameter). If the file descriptor is incorrect, a null string is returned.
- 2. If the *terminal_name* buffer is smaller than the actual path name of the terminal, the name is truncated.

Example

The following code retrieves the path name for the standard error output file. This example follows the rules of reentrancy. For linkage information, see <u>Appendix D</u>, "Reentrant and Nonreentrant Linkage Examples," on page 551.

Related Service

Another callable service related to this service is:

• "isatty (BPX1ITY) - Determine If a File Descriptor Represents a Terminal" on page 145

+

+

+

umask (BPX1UMK) — Set or Return the File Mode Creation Mask

BPX1UMK

file_mode_creation_mask return_value

Purpose

Use the umask (BPX1UMK) service to change the file mode creation mask of your process. The file mode creation mask is used to turn off permission bits in the mode parameter specified. Bit positions that are set in the file mode creation mask are cleared in the mode of the created file.

Parameters

file_mode_creation_mask

(input,INT,4) is a variable for specifying the file mode creation mask. This mask turns off permission bits in the mode of files created by the process. The mask is mapped by the BPXYMODE macro. See "BPXYMODE — Map Mode Constants" on page 437.

return_value

(output,INT,4) is a variable where the service returns the previous value of the file mode creation mask. This fullword has the same mapping as the *file_mode_creation_mask* parameter.

Usage Notes

- 1. File permission bits turned ON in the file creation mask are turned OFF in the mode of files created by the process. For example, if a call to the open (BPX1OPN) service specifies a *mode* argument with file permission bits, any of those bits that have been set on in the file creation mask are turned off in the *mode* argument, and therefore in the mode of the created file.
- 2. Only the file permission bits of the new mask are used. For example, the type of file field in *file_mode* cannot be masked.

Example

The following code changes the process's file mode creation mask (to user read, group execute, other execute). This example follows the rules of reentrancy. For linkage information, see <u>Appendix D</u>, <u>"Reentrant and Nonreentrant Linkage Examples," on page 551</u>. For the data structure, see <u>"BPXYMODE –</u> Map Mode Constants" on page 437.

```
XC S_MODE,S_MODE
MVI S_MODE3,S_IXUSR+S_IXGRP+S_IXOTH Search permission
SPACE
CALL BPX1UMK, Set file creation mask +
(S_MODE, Input: Mode BPXYMODE +
RETVAL), Return value: previous mode mask +
VL,MF=(E,PLIST)
```

Related Services

- "mkdir (BPX1MKD) Make a Directory" on page 160
- "open (BPX1OPN) Open a File" on page 181.

umount (BPX1UMT) - Remove a Virtual File System

BPX1UMT

file_system_name_length file_system_name flags return_value return_code reason_code

Purpose

Use the umount (BPX1UMT) service to unmount a virtual file system (remove the virtual file system from the file tree).

Parameters

file_system_name_length

(input,INT,4) is a variable for specifying the length of the *file_system_name* parameter.

file_system_name

(input,CHAR,file_system_name_length) is a variable for a printable-character field that contains the name of the file system to be unmounted. The name must be left-justified and padded with blanks. The file system name can be a Byte File System (BFS) path name or a Network File System (NFS) path name. See usage note "2" on page 375.

flags

(input,INT,4) is a variable for a field containing binary flags that specify the unmount options. This field is mapped by the BPXYMTM macro. See <u>"BPXYMTM – Map the Modes for the mount and umount</u> Services" on page 445.

return_value

(output,INT,4) is a variable where the service returns 0 if the request is successful, or -1 if it is not successful.

return_code

(output,INT,4) is a variable where the service stores the return code. A return code is returned only if *return_value* is -1.

reason_code

(output,INT,4) is a variable where the service stores the reason code. A reason code is returned only if *return_value* is -1.

Usage Notes

- 1. When a file system is unmounted, all file systems mounted below it in the hierarchy are also unmounted.
- 2. The *file_system_name* can represent a BFS path name or an NFS path name:
 - To unmount a BFS file system, *file_system_name* must be a BFS path name. See <u>"Understanding</u> Byte File System (BFS) Path Name Syntax" on page 6.
 - To unmount an NFS file system, *file_system_name* must be a fully-qualified NFS path name. See "Understanding Network File System (NFS) Path Name Syntax" on page 9.

Example

The following code removes the virtual file system previously mounted at directory /u from the file tree. This example follows the rules of reentrancy. For linkage information, see <u>Appendix D</u>, "Reentrant and <u>Nonreentrant Linkage Examples</u>," on page 551. For the data structure, see <u>"BPXYMTM – Map the Modes</u> for the mount and umount Services" on page 445.



Return Codes and Reason Codes

This service can return the following return code:

Return Code	Explanation
EINVAL	An incorrect parameter was specified. The <i>file_system_name</i> value is not the name of a mounted file system.
	Consult the reason code to determine the exact reason the error occurred.

For a complete list of return codes for OpenExtensions callable services, see <u>Appendix A</u>, "Return Codes," <u>on page 487</u>. For a complete list of reason codes for OpenExtensions callable services, with explanations and required actions, see <u>Appendix B</u>, "Reason Codes," on page 495.

Related Service

Another callable service related to this service is:

• "mount (BPX1MNT) - Make a File System Available" on page 166

uname (BPX1UNA) — Display the Name of the Current Operating System

BPX1UNA

data_area_length data_area_address return_value return_code reason_code

Purpose

Use the uname (BPX1UNA) service to obtain information about the OpenExtensions system you are running on.

Parameters

data_area_length

(input,INT,4) is a variable for specifying the length of the data area pointed to by the *data_area_address* parameter. The area must be at least the size specified in the UTSN#LENGTH field of the BPXYUTSN macro. See <u>"BPXYUTSN — Map the System Information Structure for the uname</u> Service" on page 480.

data_area_address

(input,INT,4) is a variable for specifying the address of the buffer where the service is to return the system information. This data area is mapped by the BPXYUTSN macro. See <u>"BPXYUTSN – Map the</u> System Information Structure for the uname Service" on page 480.

return_value

(output,INT,4) is a variable where the service returns a nonnegative value if the request is successful, or -1 if it is not successful.

return_code

(output,INT,4) is a variable where the service stores the return code. A return code is returned only if *return_value* is -1.

reason_code

output,INT,4) is a variable where the service stores the reason code. A reason code is returned only if *return_value* is -1.

Example

The following code obtains information about the system on which the invoker is running. This example follows the rules of reentrancy. For linkage information, see <u>Appendix D</u>, "Reentrant and Nonreentrant <u>Linkage Examples</u>," on page 551. For the data structure, see <u>BPXYUTSN – Map the System Information</u> Structure for the uname Service" on page 480.

LA ST LA ST SPACE	R15,UTSN R15,UTSNA R15,UTSN#LENGTH R15,UTSNL		
CALL	BPX1UNA,	Identify system	+
	(UTSNL, UTSNA,	Input: Length of required buffer Output: ->UTSN BPXYUTSN	
	RETVAL,	Return value: -1 or >-1	+
	RETCODÉ,	Return code	+

RSNCODE),	Reason code	+
VL,MF=(E,PLIST)		

Return Codes and Reason Codes

This service can return the following return codes:

Return Code	Explanation
ECMSERR	A CMS environmental or internal error occurred.
	Consult the reason code to determine the exact reason the error occurred. The following reason codes can accompany this return code: JrIdentifyErr, JrStackReadErr, and JrQEFLErr.
EINVAL	The passed length of the invoker UTSN is not valid.
	Consult the reason code to determine the exact reason the error occurred. The following reason code can accompany this return code: JROK.

For a complete list of return codes for OpenExtensions callable services, see <u>Appendix A</u>, "Return Codes," <u>on page 487</u>. For a complete list of reason codes for OpenExtensions callable services, with explanations and required actions, see <u>Appendix B</u>, "Reason Codes," on page 495.

unlink (BPX1UNL) - Remove a Directory Entry

BPX1UNL

name_length name return_value return_code reason_code

Purpose

Use the unlink (BPX1UNL) service to remove a directory entry. A directory entry could be identified by a path name to a file, a link name to a file, or a symbolic link.

If a link to a file is removed, and the link count becomes zero, and no other process has the file open, the file itself is deleted.

Parameters

name_length

(input,INT,4) is a variable for specifying the length of the *name* parameter.

пате

(input,CHAR,*name_length*) is a variable for specifying the name of the directory entry to be removed. This name can be a path name to a file, a link name to a file, or a symbolic link name. The path name was specified when the file was created. (See <u>"open (BPX10PN) – Open a File" on page 181</u>.) The link name was specified when a link to the file was created or when the symbolic link was created. (See <u>"link (BPX1LNK) – Create a Link to a File" on page 149</u> or <u>"symlink (BPX1SYM) – Create a Symbolic Link to a Path Name" on page 345</u>.)

return_value

(output,INT,4) is a variable where the service returns 0 if the request is successful, or -1 if it is not successful.

return_code

(output,INT,4) is a variable where the service stores the return code. A return code is returned only if *return_value* is -1.

reason_code

(output,INT,4) is a variable where the service stores the reason code. A reason code is returned only if *return_value* is -1.

Usage Notes

1. If *name* refers to a symbolic link, then the symbolic link file named by *name* is deleted.

- 2. If a file is deleted—that is, if the unlink service request is successful and the link count becomes zero—the file is deleted. The contents of the file are discarded, and the space it occupied is freed for reuse. However, if another process (or more than one) has the file open when the last link is removed, the file is not removed until the last process closes it.
- 3. When the unlink (BPX1UNL) service is successful in removing the directory entry and decrementing the link count, whether or not the link count becomes zero, it returns control to the caller with *return_value* set to 0. It updates the change and modification times for the parent directory, and the change time for the file itself (unless the file is deleted).
- 4. Directories cannot be removed using unlink (BPX1UNL). To remove a directory, refer to <u>"rmdir</u> (BPX1RMD) Remove a Directory" on page 256.

Example

The following code removes path name **usr/dataproc/next.t** from the system. This example follows the rules of reentrancy. For linkage information, see <u>Appendix D</u>, "Reentrant and Nonreentrant Linkage Examples," on page 551.

+

+

+

+

```
BUFFERA(19),=CL19'usr/dataproc/next.t'
BUFLENA,=F'19'
MVC
MVC
SPACE
      ,
BPX1UNL,
CALL
                               Remove a directory entry
       (BUFLENA,
                             Input: Pathname length
Input: Pathname
      BUFFERA,
      RETVAL,
                               Return value: 0 or -1
      RETCODE,
                               Return code
      RSNCODE),
                                Reason code
      VL, MF=(É, PLIST)
```

Return Codes and Reason Codes

This service can return the following return codes:

Return Code	Explanation
EACCES	The calling process does not have permission to search some component of the path name, or did not have write permission for the directory containing the link to be removed.
EBUSY	The file cannot be unlinked because it is being used by the system.
EINVAL	The <i>name</i> parameter is incorrect. It contains a null character.
ELOOP	A loop exists in symbolic links encountered during resolution of the <i>name</i> argument. This error is issued if more than 8 symbolic links are detected in the resolution of <i>name</i> .
ENAMETOOLONG	The <i>name</i> argument is longer than 1023 characters, or some component of the name is longer than 255 characters. CMS does not support name truncation.
ENOENT	The <i>name</i> entry was not found, or no name was specified.
	Consult the reason code to determine the exact reason the error occurred. The following reason code can accompany this return code: JRUnlNoEnt.
ENOTDIR	Some component of the path name prefix is not a directory.
EPERM	The <i>name</i> argument refers to a directory. Directories cannot be removed using this service.
	Consult the reason code to determine the exact reason the error occurred. The following reason code can accompany this return code: JRUnlDir.
EROFS	The link to be removed is on a read-only file system.
	Consult the reason code to determine the exact reason the error occurred. The following reason code can accompany this return code: JRUnlMountRO.

For a complete list of return codes for OpenExtensions callable services, see <u>Appendix A</u>, "Return Codes," <u>on page 487</u>. For a complete list of reason codes for OpenExtensions callable services, with explanations and required actions, see Appendix B, "Reason Codes," on page 495.

Related Services

Other callable services related to this service are:

• "close (BPX1CLO) - Close a File or Socket" on page 34

- "link (BPX1LNK) Create a Link to a File" on page 149
- "open (BPX10PN) Open a File" on page 181
- <u>"rename (BPX1REN) Rename a File or Directory" on page 251</u>
- "rmdir (BPX1RMD) Remove a Directory" on page 256.

utime (BPX1UTI) -- Set File Access and Modification Times

BPX1UTI

pathname_length pathname newtimes return_value return_code reason code

Purpose

Use the utime (BPX1UTI) service to set the access and modification times of a file.

Parameters

pathname_length

(input,INT,4) is a variable for specifying the length of the *pathname* parameter.

pathname

(input,CHAR,*pathname_length*) is a variable for specifying the path name of the file. See "Understanding Byte File System (BFS) Path Name Syntax" on page 6.

newtimes

(input,CHAR,8) is a variable for specifying the access and modification times for the file. The first fullword contains the new access time, and the second fullword contains the new modification time. These times can be retrieved with <u>"stat (BPX1STA) -- Get Status Information about a File by Path Name" on page 340 or <u>"fstat (BPX1FST) -- Get Status Information about a File by Descriptor" on page 102.</u></u>

- Times are specified in POSIX format, which is the number of seconds since January 1, AD 1970, 00:00:00 UTC. The times must be specified as nonnegative values other than -1 (see below for the special case of -1).
- To request that the current time be used for both access and modification times, specify X'FFFFFFF' (-1) in either or both words of this field. The current time in the file's status is also updated.

return_value

(input,INT,4) is a variable where the service returns 0 if the request is successful, or -1 if it is not successful.

return_code

(input,INT,4) is a variable where the service stores the return code. A return code is returned only if *return_value* is -1.

reason_code

(output,INT,4) is a variable where the service stores the reason code. A reason code is returned only if *return_value* is -1.

Usage Note

If you need to perform conversions on POSIX times, see the DateTimeSubtract CSL routine in the <u>z/VM</u>: <u>CMS Application Multitasking</u> or the DATECONVERT stage in the <u>z/VM</u>: <u>CMS Pipelines User's Guide and</u> <u>Reference</u>.

Example

The following code changes the access and modification times of **/usr/private/workfile.t** to the current time. This example follows the rules of reentrancy. For linkage information, see <u>Appendix D</u>, "Reentrant and Nonreentrant Linkage Examples," on page 551.

Return Codes and Reason Codes

This service can return the following return codes:

Return Code	Explanation
EACCES	One of the following is true:
	 The process does not have search permission for some component of the path name prefix.
	• The <i>newtimes</i> value equals the current time, the effective ID does not match the file's owner, the process does not have write permission for the file, and the process does not have appropriate privileges.
EINVAL	The argument supplied is incorrect.
	Consult the reason code to determine the exact reason the error occurred. The following reason code can accompany this return code: JRNegativeValueInvalid.
ELOOP	A loop exists in symbolic links encountered during resolution of the <i>pathname</i> argument. This error is issued if more than 8 symbolic links are detected in the resolution of the path name.
ENAMETOOLONG	The length of <i>pathname</i> is greater than 1023 bytes, or some component of the fully qualified name is longer than 255 bytes. This could be as a result of encountering a symbolic link during resolution of the path name, and the substituted string is longer than 1023 characters.
ENODEV	An attempt was made to use a character special file for a device not supported by OpenExtensions.
ENOENT	No file named <i>pathname</i> was found, or the <i>pathname</i> parameter was blank.
	Consult the reason code to determine the exact reason the error occurred. The following reason code can accompany this return code: JRFileNotThere.
ENOTDIR	Some component of the path name prefix is not a directory.
EPERM	The <i>newtimes</i> value did not specify the current time, the effective user ID of the calling process does not match the owner of the file, and the calling process does not have appropriate privileges.
EROFS	The <i>pathname</i> file is on a read-only file system.
	Consult the reason code to determine the exact reason the error occurred. The following reason code can accompany this return code: JRReadOnlyFs.

For a complete list of return codes for OpenExtensions callable services, see <u>Appendix A</u>, "Return Codes," <u>on page 487</u>. For a complete list of reason codes for OpenExtensions callable services, with explanations and required actions, see <u>Appendix B</u>, "Reason Codes," on page 495.

Related Services

Other callable services related to this service are:

- "fstat (BPX1FST) -- Get Status Information about a File by Descriptor" on page 102
- "stat (BPX1STA) -- Get Status Information about a File by Path Name" on page 340.

wait (BPX1WAT) - Wait for a Child Process to End

BPX1WAT

process_ID options status_field_address return_value return_code reason_code

Purpose

Use the wait (BPX1WAT) service to obtain the status of a child process that has ended or stopped. The term *child* refers to a process created by the spawn (BPX1SPN) service.

Parameters

process_ID

(input,INT,4) is a variable for specifying a value that indicates the event to be waited on:

- A value greater than zero is assumed to be a process ID. The caller waits for the child with that specific process ID to end or stop.
- A value of zero indicates the caller is waiting for any children with a process group ID equal to the caller's to end or stop.
- A value of -1 indicates the caller is waiting for any of its children to end or stop.
- If the value is negative and less than -1, its absolute value is assumed to be a process group ID. The caller waits for any children with that process group ID to end or stop.

options

(input,INT,4) is a variable for specifying the wait options for this invocation. These options affect the actions taken by the service as described below. The options can be specified separately or in combination. A zero value for this parameter implies that the service performs its default processing—that is, it waits for a child process to end or stop.

The following flags defined in the BPXYCONS macro are the allowed wait options. See <u>"BPXYCONS –</u> Map Constants" on page 417.

Constant	Description
WNOHANG	The service does not suspend execution of the calling process if status is not immediately available for one of the child processes specified by <i>process_ID</i> .
WUNTRACED	The service also returns the status of any child processes specified by <i>process_ID</i> that are stopped, and whose status have not yet been reported since they stopped.

status_field_address

(input,INT,4) is a variable for specifying the address of a fullword where the service returns the status value for the child process that ended or stopped. The status value can be analyzed using the BPXYWAST macro. See <u>"BPXYWAST — Map the Wait Status Word" on page 486</u>. The status value is returned only if status is available for a child process.

return_value

(output,INT,4) is a variable where the service returns the process ID of the child the status information applied to if the request is successful, or -1 if it is not successful.

return_code

(output,INT,4) is a variable where the service stores the return code. A return code is returned only if *return_value* is -1.

reason_code

(output,INT,4) is a variable where the service stores the reason code. A reason code is returned only if *return_value* is -1.

Usage Notes

The wait (BPX1WAT) service suspends execution of the calling thread until one of the requested child processes ends or until it obtains information about the process. If a child has already ended but its status has not been reported when wait (BPX1WAT) is called, the routine immediately returns with that status information to the caller.

The wait service always returns status for the stopped processes, even if WUNTRACED is not specified.

If status is available for one or more processes, the order the status is reported is unspecified.

If the wait (BPX1WAT) service is invoked simultaneously from multiple threads within the same process, the following behavior should be noted:

- When multiple threads issue a spawn call followed by a call to the wait (BPX1WAT) service to wait for any child process to end, the status received by each thread may not be the status of the child created by that thread. If a thread wishes to receive the status of the child it created, the thread should specify the returned child Process Id when calling the wait (BPX1WAT) service to wait for the child process to end or stop.
- If the wait (BPX1WAT) service is called from multiple threads requesting status for the same process, which thread receives the status is not specified. The thread that does not receive the status is returned to with a return value of -1 and a return code of ECHILD.

Example

The following code waits for any of its children to end or stop. This example follows the rules of reentrancy. For linkage information, see <u>Appendix D</u>, "Reentrant and Nonreentrant Linkage Examples," on page 551. For the data structure, see "BPXYWAST – Map the Wait Status Word" on page 486 and "BPXYCONS – Map Constants" on page 417.

ST	R15,WAST R15,WASTA PROCID,=F'-1'	Resolve address of STATUS Save address of STATUS Wait for any child	
CALL	BPX1WAT, (PROCID, =A(WNOHANG), WASTA, RETVAL, RETCODE, RSNCODE), VL,MF=(E,PLIST)	Wait for a child process to end Input: PID being waited on Input: options BPXYCONS ->Exit status field, BPXTWAST Return value: -1, 0, child PID Return code Reason code	+ + + + + + + + + + -

Return Codes and Reason Codes

This service can return the following return codes:

Return Code Explanation

```
ECHILD
```

The caller has no appropriate child process; that is, no child process whose status has not already been obtained through earlier calls to the wait (BPX1WAT) service meets the criteria for waiting.

Return Code	Explanation
EINTR	The calling process received a signal prior to the completion of an event that would cause the wait (BPX1WAT) service to return. The service was interrupted by a signal. In this case, the value contained in <i>status_field_address</i> is undefined.
EINVAL	The value of the option is not valid.

For a complete list of return codes for OpenExtensions callable services, see <u>Appendix A</u>, "<u>Return Codes</u>," <u>on page 487</u>. For a complete list of reason codes for OpenExtensions callable services, with explanations and required actions, see <u>Appendix B</u>, "<u>Reason Codes</u>," on page 495.

Related Services

Other callable services related to this service are:

- "_exit (BPX1EXI) End a Process and Bypass the Cleanup" on page 79
- "pause (BPX1PAS) Suspend a Process Pending a Signal" on page 197
- "spawn (BPX1SPN) Spawn a Process" on page 333.

wait-extension (BPX1WTE) — Obtain Status Information for Child Processes

BPX1WTE

function_code ID_type ID stat_loc_ptr options info_area_ptr return_value return_code reason_code

Purpose

Use the wait-extension (BPX1WTE) service to obtain status information about child processes of the parent that calls the routine.

Parameters

function_code

(input,INT,4) is a variable for specifying a value that indicates the function to be performed:

Value

Description

#WAITID

The waitid() function is performed.

The #WAITID constant is defined in the BPXYCONS macro. See <u>"BPXYCONS – Map Constants" on</u> page 417.

ID_type

(input,INT,4) is a variable for specifying a value that indicates what type of child processes to wait for. The *ID_type* can be one of the following values:

Value

Description

P_PID

The waitid() function will wait for the child process whose process ID is equal to the value specified in the *id* parameter.

P_PGID

The waitid() function will wait for the child processes whose process group ID is equal to the value specified in the *id* parameter.

P_ALL

The waitid() function will wait for all child processes. The *ID* parameter is ignored.

The P_ constants are defined in the BPXYCONS macro.

ID

(input,INT,4) is a variable for specifying the process ID or process group ID of the child processes to wait for. Together with *ID_type*, *ID* is used to determine which child processes will be waited for.

stat_loc_ptr

(input,INT,4) is a variable for specifying the address of a fullword where this service can place the status value (wait status word) for the child process, if status is available. This parameter is not valid for the #WAITID function code and is ignored.

options

(input,INT,4) is a variable for specifying the wait options for this call:

• For function code #WAITID, this parameter specifies which state changes to wait for:

Option

Description

WEXITED

Wait for child processes that have exited.

WSTOPPED

Status will be returned for any child that has stopped upon receipt of a signal.

WCONTINUED

Status will be returned for any child that has stopped and has been continued.

WHOHANG

Return immediately if there are no children to wait for.

WHOWAIT

Keep the process whose status is returned in the *info_area_ptr* parameter in a waitable state. This will not affect the state of the process; the process may be waited for again after this call completes.

These option constants are defined in the BPXYCONS macro.

info_area_ptr

(input,INT,4) is a variable for specifying the address where the service returns information into a data structure:

• For function code #WAITID, this is the address of a Siginfo_t structure. The Siginfo_t structure type is defined in the BPXYSINF macro. See <u>"BPXYSINF – Map the Siginfo_t Structure for the</u> wait-extensions Service" on page 464. If this field is null, no information is returned.

return_value

(output,INT,4) is a variable where the service returns the following value if the request is successful:

• For function code #WAITID, the service returns 0.

If the request is not successful, the service returns -1.

return_code

(output,INT,4) is a variable where the service stores the return code. A return code is returned only if *return_value* is -1.

reason_code

(output,INT,4) is a variable where the service stores the reason code. A reason code is returned only if *return_value* is -1.

Usage Notes

1. When the Siginfo_t structure is returned, the following applies:

- SI_SIGNO is always set to SIGCHLD.
- SI_ERRNO is always set to 0.
- SI_CODE is set to CLD_EXITED, CLD_KILLED, CLD_DUMPED, CLD_TRAPPED, CLD_STOPPED, or CLD_CONTINUED. The CLD_ constants are defined in the BPXYSIGH macro. See <u>"BPXYSIGH Map Signal Constants"</u> on page 462.
- SI_PID is set to the process ID of the child status is being returned for.
- SI_UID is set to the user ID of the child status is being returned for.

- SI_ADDR is set to the faulting instruction if the child process terminated because of a SIGILL, SIGFPE, or SIGSEGV signal; otherwise, SI_ADDR is set to 0.
- SI_STATUS is set to the child's exit status. The exit status is mapped by the BPXYWAST macro.
- SI_BAND is always set to 0.
- 2. If the *options* parameter is set to 0, the wait-extension (BPX1WTE) service waits for processes that have exited.

Example

The following code uses the #WAITID function to wait for any of its children to end or stop. For the data structures, see <u>"BPXYWAST – Map the Wait Status Word" on page 486</u>, <u>"BPXYSINF – Map the Siginfo_t</u> Structure for the wait-extensions Service" on page 464, <u>"BPXYCONS – Map Constants" on page 417</u>, and "BPXYSIGH – Map Signal Constants" on page 462.

LA R15,WAST ST R15,WASTA LA R15,SIGINFO_T ST R15,SIGINFO_TA SPACE ,	Resolve address of WAST Save address of WAST Resolve address of SIGINFO_T Save address of SIGINFO_T	
CALL BPX1WTE, (=A(#WAITID), P_ALL, 0, WASTA, =A(WNOHANG), SIGINFO_T, RETVAL, RETCODE, RSNCODE);	Wait for a child process to end Input: function BPXYCONS Input: id type (any child) Input: id ->Exit status field, BPXYWAST Input: options BPXYCONS ->Siginfo structure, BPXYSINF Return value: -1, 0, child PID Return code Reason code	+ + + + + + + + + + + + + + + + + + +

Return Codes and Reason Codes

This service can return the following return codes:

Return Code	Explanation
ECHILD	The calling process has no existing unwaited-for child processes.
EFAULT	The address of a returned parameter is not valid.
	The following reason codes can accompany this return code: JRBadExitStatusAddr, JRBadSiginfoAddr, or JRBadRusageAddr.
EINTR	The function was interrupted because of the receipt of a signal by the calling process.
EINVAL	The specified option, idtype, or function_code was not valid.
	The following reason codes can accompany this return code: JRBadOptions, JRBadIdType, or JRBadEntryCode.

For a complete list of return codes for OpenExtensions callable services, see <u>Appendix A</u>, "Return Codes," <u>on page 487</u>. For a complete list of reason codes for OpenExtensions callable services, with explanations and required actions, see <u>Appendix B</u>, "Reason Codes," on page 495.

w_getipc (BPX1GET) - Query Interprocess Communications

BPX1GET

token_or_ID buffer_address buffer_length command return_value return_code reason_code

Purpose

Use the w_getipc (BPX1GET) service to query message queues, shared memory segments, and semaphore sets for a specified member or the next member to which the caller has read access.

Parameters

token_or_ID

(input,INT,4) is a variable for specifying one of the following:

- A token that corresponds to one member of a group that includes all the message queues, shared memory segments, and semaphore sets to which the caller has read access. That is, the member is a message queue, shared memory segment, or semaphore set in the group. (The *command* parameter indicates whether all of the members of the group are to be queried, or only the message queues, or only the shared memory segments, or only the semaphore sets.) A token of 0 represents the first member of the group to be queried. The token to be used in the next invocation of this service (to query the next member of the group) is passed back in the *return_value* parameter.
- The identifier of a specific message queue, shared memory segment, or semaphore set to be queried.

This parameter is ignored when the IPC_OVER command is specified.

buffer_address

(input,INT,4) is a variable for specifying the address of a buffer mapped by the IPCQ data structure in the BPXYIPCQ macro. See <u>"BPXYIPCQ – Map the Data Structure and Constants for the w_getipc</u> Service" on page 432.

buffer_length

(input,INT,4) is a variable for specifying the size of the buffer pointed to by the *buffer_address* parameter. This is set to IPCQ#LENGTH, which is defined in IPCQ. The IPCQLENGTH field of IPCQ will differ from IPCQ#LENGTH when the system call is at a different level than the included IPCQ. An error is returned if *buffer_length* is less than 4. The buffer will be filled to the lesser of IPCQ#LENGTH or the value specified here.

command

(input,INT,4) is a variable for specifying a command constant that identifies the type of query to be performed. The following command constants are defined in the BPXYIPCQ macro:

IPCQ#ALL

Retrieves data about the next message queue, shared memory segment, or semaphore set from the group.

IPCQ#MSG

Retrieves data about the next message queue from the group.

IPCQ#SEM

Retrieves data about the next semaphore set from the group.

IPCQ#SHM

Retrieves data about the next shared memory segment from the group.

IPCQ#OVER

Obtains an overview of system variables. When this command is specified, the *token_or_ID* parameter is ignored.

return_value

(output,INT,4) is a variable where:

- If a token is specified in the token_or_ID parameter, the service returns one of the following:
 - The token (a negative number other than -1) for the next member of the group to be queried
 - A value of 0, which indicates end of file (no more members to be queried)
 - A value of -1, which indicates the request failed
- If an identifier is specified in the *token_or_ID* parameter, the service returns a value of 0 if the request is successful, or -1 if it is not successful.

return_code

(output,INT,4) is a variable where the service stores the return code. A return code is returned only if *return_value* is -1.

reason_code

(output,INT,4) is a variable where the service stores the reason code. A reason code is returned only if *return_value* is -1.

Usage Notes

- 1. If a token is specified for *token_or_ID*, the *return_value* should be tested for 0 (end of file) or -1 (error). Any other value is negative and is the token to be used in the next invocation of the service.
- 2. If an identifier is specified for *token_or_ID*, the *return_value* should be tested for -1 (error).
- 3. A member's accessibility can change if the permissions are changed.
- 4. A token may not always retrieve the same member. If a specific member has been found by using a token, subsequent requests may place the member at that token or later, but never earlier.

Characteristics and Restrictions

There are no restrictions on the use of the w_getipc service.

Example

The following code retrieves information on the first semaphore defined to the system to which the caller has read access. For the data structure, see <u>"BPXYIPCQ – Map the Data Structure and Constants for the</u> w_getipc Service" on page 432.

LA	TOKEN, TOKEN R5, BUFFERA R5, BUFA	Zero, token for 1st member Area for query IPC return data R5 -> IPCQ
CALL	BPX1GET, (TOKEN, BUFA, =A(IPCQ#LENGTH), =A(IPCQ#SEM), RETVAL, RETCODE, RSNCODE), VL,MF=(E,PLIST)	Interprocess Communications + Input: member token + Input: ->IPCQ BPXYIPCQ+ Input: Length of IPCQ BPXYIPCQ+ Input: Request BPXYIPCQ+ Return value: 0, -1 or value + Return code + Reason code +
	R15,RETVAL R15,=F'-1'	Load return value Test for -1 return
BE	PSEUDO	Branch on error

LTR	R15,R15	Test for 0 return
BZ	PSEUDO	Branch on end of file
ST	R15,TOKEN	Save token for next w_semipc

Return Codes and Reason Codes

This service can return the following return codes:

Return Code	Explanation
EACCES	Operation permission (read) is denied to the calling process for the specified message queue identifier, shared memory segment identifier, or semaphore set identifier.
	The following reason code can accompany this return code: JRIpcDenied.
EINVAL	One of the following conditions is true:
	 The specified message queue identifier, shared memory segment identifier, or semaphore set identifier is not valid for the specified command.
	 command is not a valid command.
	 buffer_address is zero, or buffer_length is less than 4.
	The following reason codes can accompany this return code: JRBuffTooSmall, JRIpcBadID, JRBadEntryCode.
EFAULT	An input parameter specified an address that caused the callable service to program check.
	The following reason code can accompany this return code: JRBadAddress.

For a complete list of return codes for OpenExtensions callable services, see <u>Appendix A</u>, "<u>Return Codes</u>," <u>on page 487</u>. For a complete list of reason codes for OpenExtensions callable services, with explanations and required actions, see <u>Appendix B</u>, "<u>Reason Codes</u>," on page 495.

Related Services

Other callable services related to this service are:

- "msgget (BPX1QGT) Create or Find a Message Queue" on page 172
- "semget (BPX1SGT) Create or Find a Set of Semaphores" on page 269
- "shmget (BPX1MGT) Create or Find a Shared Memory Segment" on page 309

w_getpsent (BPX1GPS) -- Get Process Data

BPX1GPS

process_token buffer_length buffer_address return_value return_code reason_code

Purpose

Use the w_getpsent (BPX1GPS) service to get data describing the status of a process. This data includes, but is not limited to, running time, user IDs (UIDs), groups IDs (GIDs), and invocation parameters. Data is returned for the processes the caller can access.

Parameters

process_token

(input,INT,4) is a variable for specifying a process token that identifies the relative position of a process in the system. Zero represents the first process in the system.

buffer_length

(input,INT,4) is a variable for specifying the size of the buffer, which is specified in the PGPS#LENGTH field of the BPXYPGPS macro.

buffer_address

(input,INT,4) is a variable for specifying the address of the buffer where the service is to return the process data. These options are mapped by the BPXYPGPS macro. See <u>"BPXYPGPS — Map the Response Structure for the w_getpsent Service" on page 449</u>. Several fields in this buffer should be initialized as follows:

PGPSCONTTYBLEN	Length of PGPSCONTTYBUF
PGPSCONTTYPTR	Address of PGPSCONTTYBUF(Len¬=0)
PGPSPATHBLEN	Length of PGPSPATHBUF
PGPSPATHPTR	Address of PGPSPATHBUF (Len¬=0)
PGPSCMDBLEN	Length of PGPSCMDBUF
PGPSCMDPTR	Address of PGPSCMDBUF (Len¬=0)

return_value

(output,INT,4) is a variable where the service returns one of the following values:

Value	Explanation
Process Token	The process token of the next logical process in the system.
Θ	End of file. There are no active processes at or following the requested process which the user is allowed access.
-1	Error. See the return code for an explanation.

return_code

(output,INT,4) is a variable where the service stores the return code. A return code is returned only if *return_value* is -1.

reason_code

(output,INT,4) is a variable where the service stores the reason code. A reason code is returned only if *return_value* is -1.

Usage Notes

- 1. Information is returned only for processes in the caller's virtual machine.
- 2. Generally, the user starts with *process_token* at zero, and continues calling the w_getpsent (BPX1GPS) service with the process token returned as the *return_value* of the previous call until the value of 0, end of file, is reached.
- 3. The PGPSSTARTTIME field in the buffer is in POSIX format, which is the number of seconds since January 1, AD 1970, 00:00:00 UTC. If you need to perform conversions on POSIX times, see the DateTimeSubtract CSL routine in the *z/VM: CMS Application Multitasking* or the DATECONVERT stage in the *z/VM: CMS Pipelines User's Guide and Reference*.
- 4. PGPSUSERTIME and PGPSSYSTIME are task-elapsed times in 1/100ths of seconds.
- 5. The CONTTY, PATH, and CMD input fields are initialized by the BPXYPGPS macro when it is expanded in the program CSECT for a non-reentrant program.
- 6. If *buffer_length* does not match that used by the callable service, the service sets PGPSLENERR on. This can reflect a change in BPXYPGPS caused by the addition of functions in later releases. This could be intentional. Data is returned up to the length specified in *buffer_length*. If the length specified is less than the offset of PGPSCONTTYBLEN, BPX1GPS treats the request as if the three BLEN fields were zero.

Example

The following example starts with the first process (relative process zero) and reports the status for all processes for which the invoker is allowed access (by the security access facility).

This example follows the rules of reentrancy. For a nonreentrant example of this service, see "Nonreentrant Entry Linkage" on page 553.

BOOKSAM4 BOOKSAM4	AMODE	31	Reentrant linkage
BOOKSAM4		*,R15	Program addressability
@BEGIN0	B DROP	u	Branch around program header
	DC	C'Sequential w_getpse	nt'
@BEGIN1	LR LR USING L GETMA LR USING ST	R14,12,12(13) R2,13 R3,R1 12,R15 @BEGIN0,12 R0,@SIZEDAT IN RU,LV=(0) 13,R1 @DYNAM,13 R2.@BACK	Save caller's registers Hold address of caller's area Hold parameter register R12 program base register Program addressability Size this program's dynamic area Getmain dynamic storage R13 -> this program's dynamic/save Dynamic addressability Save caller's save area pointer
	ST	13,8(,R2)	Give caller out save area
@BEGIN2	EQU	R1,R3 * * * * * * *	Restore parameter register End of the entry linkage code
	SPACE MVC MVI	, WTOHEAD,WTOCONS DOT,C'.'	Initialize WTO line
* If BPX	1GPS h	as been link-edited wi	th this program, the V-CON will be
		e is stored.	loaded. In either case, the address
	BNZ	R0,B'1111',GPSVCON STGPSEP EP=BPX1GPS	BPX1GPS address if link edited Branch to store GPS entry point Load w getpsent stub
		R0,GPSENTRY	Store BPX1GPS entry point
* Initia	XC XC MVC LA ST	PGPSCONTTYBLEN,=A(L'P R2,PGPSCONTTYBUF	the loop. Start with 1st process GPSCONTTYBUF) Controlling TTY
	MVC LA ST	PGPSPATHBLEN, =A(L'PGP R2, PGPSPATHBUF R2, PGPSPATHPTR	SPATHBUF) Path name
	MVC LA ST	PGPSCMDBLEN,=A(L'PGPS R2,PGPSCMDBUF R2,PGPSCMDPTR	CMDBUF) Command
	LA	R2, PGPS	Address of PGPS buffer

ST R2, PGPSA SPACE GETPS R15, GPSENTRY Address of BPX1GPS load module L CALL (15)Get process data (PROCTOKEN, Relative process token + PGPSL, Length of buffer + Buffer, mapped by BPXYPGPS + Return value (next, eof or error) + Return code + PGPSA, RETVAL RETCODE RSNCODE), Reason code VL,MF=(É,PLIST) * * * * * * SPACE Test for end of file Load return value, set CCode 0 is end of file ICM R2,B'1111',RETVAL RETURN ΒZ RETURNRC BL -1 is error ST R2, PROCTOKEN Store the next process token SPACE , * * * * * * * XPID,C' ' Initialize WTO area and message MVI Blank variable portion of line XPID+1(WTO#BLANK-1),XPID MVC * Convert the process ID to printable hex. R8 = process ID To be placed at message start R8, PGPSPID R9,XPID IA 8 nibbles to convert (4 bytes) For 0-9 / A-F compare R15,8 LA R10,9 I A NIBBLE LR R11,R8 Target bits in 0-3 XYYYYYZ Bits 0-3 to 28-31 Drop bits 0-3 off end 0000000X SRL R11,28 SLL R8,4 YYYYYYZ0 CLR R11,R10 Are 4 bits 0-9 or A-F B'0010',AF R11,57(,R11) Branch if A-F BC Add for 0-9 (57+183=240 or F0) Add for 0-F (183+10=193 or C1) LA AF LA R11,183(,R11) R11,0(,R9) STC Store to results location Increment R9 to next location R9,1(,R9) IA BCT R15,NIBBLE Decrement half byte counter, loop * Go after the state of the process THREAD,C'1' Assume single task thread PGPSSTATUS1,PGPSMULTHREAD if multithread process MVI ТΜ B7 NOTMULT MVI THREAD,C'M' NOTMULT ТΜ PGPSSTATUS1, PGPSPTHREAD if pthread_create task(s) ΒZ NOTIPT THREAD, C'H' MVT STATE, PGPSSTATUS3 MVC NOTIPT Z, W, X, S, C, F, K, R ТΜ PGPSSTATUS0, PGPSSWAP if swapped out ΒZ NOTSWAP MVC SWAPA,=CL4'SWAP' PGPSSTATUS1, PGPSSTOPPED NOTSWAP TM if stopped NOTSTOP **R7** STOPA,=CL4'STOP' MVC NOTSTOP EQU SPACE Display message to operator * * * * * * MF=(E,WTOAREA) WTO Write to Operator Loop back SPACE * * * * * * В GETPS for the next Process data SPACE , R15,R15 RFTURN Zero return code XR RETURNRC L R0,@SIZEDAT Size this program's dynamic area R1,13 LR R1 -> this program's dynamic area R2 -> caller's save area 13,@BACK L DROP 13 FREEMAIN RU, LV=(0), A=(1)R14,12(,13) Restore caller's R14 Т R0,12,20(13) I M Restore caller's R0-R12 BSM 0,R14 Branch back to caller @SIZEDAT A(@ENDYN-@DYNAM) Size of dynamic storage DC SPACE * * * * * * * * * * * Program constants * * * * * * A(PGPS#LENGTH) PGPSL DC Length of process data buffer WXTRN BPX1GPS Weak to allow link edit or not Get Process data module GPSVCON V(BPX1GPS) DC WTOCONS DS Constant value for WTOHEAD 0CL8 DC AL2(WTO#LENGTH) Length of area WTO flags DC AL2(0) DC CL4'PID=' Process ID = SPACE , * * * * * Dynamic storage variables * @DYNAM DSECT @SAVE00 DS ΘD Standard save area - 72 Bytes DS А @BACK DS А Backwards savearea pointer @FORWARD DS Α Forwards savearea pointer DS 15A Regs 14,15,0-12 SPACE ,

WTOAREA		0F	WTO message
WTOHEAD XPID	DS DS	CL8 CL8	Mapped by WTOCONS Hex of process ID
	DS	CL1	nex of process in
THREAD	DS	CL1	1, M or H
CTATE	DS	CL1	
STATE	DS DS	CL1 CL1	Z, W, X, S, C, F, K, R
SWAPA	DS	CL4	SWAP or blank
STOPA	DS DS	CL1 CL4	STOP or blank
STOLA	DS	CL1	
TRACA		CL4	TRAC or blank
WTO#BLAN			Length to blank
DOT WTO#LENG	DS TH FOU	CL1 *-WTOAREA	Length of WTO area
	SPACE		
GPSENTRY		A	Address of BPX1GPS
PROCTOKE PLIST		F 6A	Relative process token Calling parameter list
RETVAL		F	Return value - next PROCTOKEN
RETCODE	DS	F	Return code
RSNCODE	DS	F	Reason code
PGPSA	SPACE DC	, A(PGPS)	->Process data buffer
T di SA		GPS DSECT=NO,	Place in current dsect +
	2	VARLEN=(0,0,0)	ConTty=0,Path=0,Cmd=0
@ENDYN	EQU	*	End_of dynamic storage
DO			*.* Register equates * * * * * * *
R0 R1	EQU EQU	0 1	Parameter list pointer
R2	EQU	2	
R3	EQU	3	
R4	EQU	4	
R5	EQU	5	
R6 R7	EQU EQU	6 7	
R8	EQU	8	
R9	EQU	9	
R10	EQU	10	
R11	EQU	11	Dregren hees register
*		12 13	Program base register Savearea and dynamic storage base
R14	EOU	14	Return address
R15	EQŬ	15	Branch location
	SPACE	,	
	END		

Return Codes and Reason Codes

This service can return the following return codes:

Return Code	Explanation
EFAULT	An input parameter contained the address of storage where the invoker is not authorized.
EINVAL	The specified <i>process_token</i> is not in the valid range.

For a complete list of return codes for OpenExtensions callable services, see <u>Appendix A</u>, "Return Codes," <u>on page 487</u>. For a complete list of reason codes for OpenExtensions callable services, with explanations and required actions, see <u>Appendix B</u>, "Reason Codes," on page 495.

w_ioctl (BPX1IOC) - Control I/O

BPX1IOC

file_descriptor command argument_length argument return_value return_code reason_code

Purpose

Use the w_ioctl (BPX1IOC) service to convey a command to a device. The specific actions performed by this service vary by device, and are defined by the device driver.

Parameters

file_descriptor

(input,INT,4) is a variable for specifying the descriptor of an open file or socket.

command

(input,INT,4) is a variable for specifying the ioctl command to be passed to the device driver. The values for this field are defined in the BPXYIOCC macro. See <u>"BPXYIOCC – Map Command Constants</u> for the w_ioctl Service" on page 427.

argument_length

(input/output,INT,4) is a variable for specifying the length of the *argument* parameter. This value must be an integer in the range 0–1024. On return from w_ioctl, the service updates this field with the length of the command output returned in the *argument* parameter.

argument

(input/output,INT,*argument_length*) is a variable for specifying the argument to be passed to the device driver. On return from w_ioctl, the service updates this field with the command output, if any.

return_value

(output,INT,4) is a variable where the service returns 0 if the request is successful, or -1 if it is not successful.

return_code

(output,INT,4) is a variable where the service stores the return code. A return code is returned only if *return_value* is -1.

reason_code

(output,INT,4) is a variable where the service stores the reason code. A reason code is returned only if *return_value* is -1.

Usage Notes

- 1. AF_UNIX domain sockets support the following commands:
 - FIONBIO
 - FIONREAD
 - SECIGET
 - SIOCATMARK

- 2. AF_INET and AF_INET6 sockets pass the ioctl command to TCP/IP. For the commands supported, refer to the XL C/C++ for z/VM: Runtime Library Reference.
- 3. Remote terminals support the TIOCGWINSZ and TIOCSWINSZ command to get and set the window size.
- 4. The pipe file system does not support ioctl.

Characteristics and Restrictions

The argument is limited to 1024 bytes.

Example

The following code conveys a command to the standard output device. To run properly, this example needs a command defined by the user for the COMMAND parameter. This command must be understood by the device driver providing support for the output device. This example follows the rules of reentrancy. For linkage information, see Appendix D, "Reentrant and Nonreentrant Linkage Examples," on page 551.

MVC	BUFLENA,=F'1024'		
MVC	COMMAND,=F'123'	User defined command	
SPACE	1		
CALL	BPX1IOC,	I/O Control	+
	(=A(STDOUT_FILENO),	Input: File descriptor	+
	COMMAND,	Input: Command	+
	BUFLENA,	Input: Argument length	+
	BUFFERA,	Argument buffer name	+
	RETVAL,	Return value: 0 or -1	+
	RETCODE,	Return code	+
	RSNCODE),	Reason code	+
	VL,MF=(E,PLIST)		-

Return Codes and Reason Codes

This service can return the following return codes:

Return Code	Explanation
EAFNOSUPPORT	The address family is not supported.
EALREADY	An attempt was made to unregister a file that is not registered.
EBADF	file_descriptor is not a valid socket descriptor.
EINVAL	One of the following occurred:
	 argument_length was not valid. The correct argument length range is 0 to 1024.
	• command was not valid.
	The following reason codes can accompany this return code: JRInvIoctlCmd, JRIOBufLengthInvalid.
EIO	One of the following occurred:
	 The process group of the process that is issuing the function is an orphaned, background process group, and the process that is issuing the function is not ignoring or blocking SIGTTOU.
	 There has been a network or transport failure.
	The following reason codes can accompany this return code: JRPrevSockError.
ENODEV	The device is incorrect. The function is not supported by the device driver. The following reason code can accompany this return code: JRFuncNotSupported.

Return Code

Explanation

ENOTTY

file_descriptor is incorrect. The file type is not character special. The following reason code can accompany this return code: JRNotSupportedForFileType.

For a complete list of return codes for OpenExtensions callable services, see <u>Appendix A</u>, "Return Codes," <u>on page 487</u>. For a complete list of reason codes for OpenExtensions callable services, with explanations and required actions, see <u>Appendix B</u>, "Reason Codes," on page 495.

write (BPX1WRT) - Write to a File or Socket

BPX1WRT

file_descriptor buffer_address buffer_ALET write_count return_value return_code reason_code

Purpose

Use the write (BPX1WRT) service to write data from a buffer to an open file or socket.

Note: The write service is not related to the write shell command.

Parameters

file_descriptor

(input,INT,4) is a variable for specifying the descriptor of the open file or socket. where data is to be written.

buffer_address

(input,INT,4) is a variable for specifying the starting address of a buffer containing the data to be written to the file or socket.

buffer_ALET

(input,INT,4) is a variable for specifying the access list entry token (ALET) for *buffer_address*.

Note: This parameter is ignored.

write_count

(input,INT,4) is a variable for specifying the number of bytes of data to be written to the file.

return_value

(output,INT,4) is a variable where the service returns the actual number of bytes written to the file if the request is successful, or -1 if it is not successful.

return_code

(output,INT,4) is a variable where the service stores the return code. A return code is returned only if *return_value* is -1.

reason_code

(output,INT,4) is a variable where the service stores the reason code. A reason code is returned only if *return_value* is -1.

Usage Notes

File Offset — If the *file_descriptor* parameter identifies a regular file or any other type of file on which you can seek, the service begins writing at the file offset associated with that file descriptor. A successful write operation increments the file offset by the number of bytes written. If the incremented file offset is greater than the previous length of the file, the file is extended; that is, the length of the file is set to the new file offset.

If the file descriptor refers to a file on which you cannot seek, the service begins writing at the current position. No file offset is associated with such a file.

If the file was opened with the "append" option, the service sets the file offset to the end of the file before writing output.

Number of Bytes Written — Ordinarily, the number of bytes written to the output file is the number you specify in the *write_count* parameter. The value of *write_count* is not checked against any system limit, although a limit can be imposed by a high-level-language POSIX implementation.

If you specify a write count of zero bytes, the service returns a return value of zero without attempting any other action.

If you specify a write count that is greater than the space remaining on the output device, fewer bytes than you requested are written. When at least 1 byte is written, the write is considered successful. The return value shows the number of bytes actually written. An attempt to write again to the same file, however, causes an ENOSPC error unless you are using a terminal. With a terminal, if there is not enough room in the buffer for the whole write, the number of bytes that fit are written and the number of bytes actually written is returned in the return value. However, on the next write attempt (assuming the buffer is still full), the write is blocked or EAGAIN is returned, depending on whether the file was opened blocking or nonblocking.

Similarly, fewer bytes than requested are written if the service is interrupted by a signal after some but not all the specified number of bytes are written. The return value shows the number of bytes written. But if no bytes were written before the routine was interrupted, the return value is -1 and an EINTR error is reported.

SIGTTOU Processing — This service causes signal **SIGTTOU** to be sent if all the following conditions are met:

- The process is attempting to write to its controlling terminal.
- TOSTOP is set as a terminal attribute (see <u>"tcgetattr (BPX1TGA) Get the Attributes for a Terminal" on</u> page 358 or <u>"tcsetattr (BPX1TSA) Set the Attributes for a Terminal" on page 365).</u>
- The process is running in a background process group.
- The SIGTTOU signal is not blocked or ignored.
- The process is not an orphan.

Characteristics and Restrictions

If the file was opened by an authorized program, all subsequent reads and writes against the file must be issued from an authorized state.

Example

The following code writes 80 bytes from the specified buffer to the file specified (FILEDESC). This example follows the rules of reentrancy. For linkage information, see <u>Appendix D</u>, "Reentrant and Nonreentrant Linkage Examples," on page 551.

*	FILEDESC, BUFLENA,=F'80' R15,BUFFERA R15,BUFA	File descriptor from open	
	, BPX1WRT, (FILEDESC, BUFA, PRIMARYALET, BUFLENA, RETVAL, RETVAL, RETCODE, RSNCODE), VL,MF=(E,PLIST)	Input: ->Buffer Input: Buffer ALET Input: Number of bytes to write Return value: -1 or bytes written	+ + + + + + + + + + + + + + + + + + + +

Return Codes and Reason Codes

This service can return the following return codes:

Return Code	Explanation
EAGAIN	Blocking is not in effect for the specified file, and output cannot be written immediately.
EBADF	The <i>file_descriptor</i> parameter does not contain the descriptor of an open file, or that file is not opened for write services. The following reason codes can accompany this return code: JRFileDesNotInUse, JRFileNotOpen.
ECONNRESET	Connection reset by peer. The following reason code can accompany this return code: JRSocketNotCon.
EFBIG	Writing to the specified file would exceed the maximum file size supported.
EINTR	The service was interrupted by a signal before it could write any data.
EINVAL	The <i>write_count</i> parameter contains a value that is less than zero. The following reason code can accompany this return code: JRSocketCallParmError.
EIO	The process is in a background process group and is attempting to write to its controlling terminal. However, TOSTOP is set, the process is neither ignoring nor blocking SIGTTOU signals, and the process group of the process is orphaned. For example, this can happen if a background job tries to write to the terminal after the user has logged off.
EMSGSIZE	The message was too large to be sent all at once, as socket protocol requires.
ENOBUFS	A buffer could not be obtained.
ENOSPC	There is no space left on the output device.
ENOTCONN	The socket was not connected. The following reason code can accompany this return code: JRSocketNotCon.
EPIPE	The request is for a write to a pipe that is not open for reading by any other process.
	This error also generates a SIGPIPE signal.
EWOULDBLOCK	A write was requested that would have caused a nonblocking socket to block.

For a complete list of return codes for OpenExtensions callable services, see <u>Appendix A</u>, "<u>Return Codes</u>," <u>on page 487</u>. For a complete list of reason codes for OpenExtensions callable services, with explanations and required actions, see <u>Appendix B</u>, "<u>Reason Codes</u>," on page 495.

Related Services

Other callable services related to this service are:

- "fcntl (BPX1FCT) Control Open File Descriptors" on page 88
- "lseek (BPX1LSK) Change the File Offset" on page 154
- <u>"open (BPX10PN) Open a File" on page 181</u>
- "pipe (BPX1PIP) Create an Unnamed Pipe" on page 199
- "read (BPX1RED) Read from a File or Socket" on page 228
- "socket (BPX1SOC) Create a Socket" on page 330.

writev (BPX1WRV) - Write Data from a Set of Buffers

BPX1WRV

socket_descriptor IOV_count IOV_structures IOV_ALET IOV_buffer_ALET return_value return_code reason_code

Purpose

Use the writev (BPX1WRV) service to write data from a set of buffers to a socket.

Parameters

socket_descriptor

(input,INT,4) is a variable for specifying the descriptor of the socket.

IOV_count

(input,INT,4) is a variable for specifying the number of buffers that are pointed to by *IOV_structures*.

IOV_structures

(input,CHAR,*IOV_count* times length of BPXYIOV) is a variable for specifying the IOV structures that contain information about the buffers from which data is to be retrieved. The IOV structure is mapped by the BPXYIOV macro. See "BPXYIOV — Map the I/O Vector Structure" on page 430.

IOV_ALET

(input,INT,4) is a variable for specifying the access list entry token (ALET) for *IOV_structures*.

Note: This parameter is ignored.

IOV_buffer_ALET

(input,INT,4) is a variable for specifying the ALET for the buffers that are pointed to by IOV_structures.

Note: This parameter is ignored.

return_value

(output,INT,4) is a variable where the service returns the number of bytes written from the buffers if the request is successful, or -1 if it is not successful.

return_code

(output,INT,4) is a variable where the service stores the return code. A return code is returned only if *return_value* is -1.

reason_code

(output,INT,4) is a variable where the service stores the reason code. A reason code is returned only if *return_value* is -1.

Usage Notes

Number of Bytes Written — Ordinarily, the number of bytes written to the output file is the number you request for writing. The number of bytes requested for writing is not checked against any system limit, although a limit can be imposed by a high-level-language POSIX implementation.

If you request zero bytes, the service returns a return value of zero without attempting any other action.

If you request a number of bytes that is greater than the remaining space on the output device, or greater than the file size limit of the physical file system, fewer bytes than you requested are written. When at least 1 byte is written, the write is considered successful. The return value shows the number of bytes actually written. An attempt to write again to the same file, however, causes an error. An error of ENOSPC is returned if there is no remaining space on the output device. An error of EFBIG is returned if the file size limit for the physical file system is exceeded.

Similarly, fewer bytes that requested are written if the service is interrupted by a signal after some but not all of the specified number of bytes are written. The return value shows the number of bytes written. But if no bytes were written before the routine was interrupted, the return value is -1 and an EINTR error is reported.

SIGTTOU Processing — This service causes signal **SIGTTOU** to be sent if all the following conditions are met:

- TOSTOP is set as a terminal attribute (see "tcgetattr (BPX1TGA) Get the Attributes for a Terminal" on page 358 or "tcsetattr (BPX1TSA) Set the Attributes for a Terminal" on page 365).
- The process is running in a background process group.
- The **SIGTTOU** signal is not blocked or ignored.
- The process is not an orphan.

Example

*

The following code issues a writev for a socket. SOCKDESC was returned from a previous call to either socket (BPX1SOC) or accept (BPX1ACP). This example follows the rules of reentrancy. For linkage information, see Appendix D, "Reentrant and Nonreentrant Linkage Examples," on page 551. For the data structures, see <u>"BPXYSOCK – Map the SOCKADDR Structure and Constants for Socket-Related Services</u>" on page 465 and "BPXYIOV – Map the I/O Vector Structure" on page 430.

MV(LA ST MV:	BUFFERA(16),=CL16'Here R2,BUFFERA R2,IOV_BASE IOV_LEN,16	e is the data'	
CAI	BPX1WRV, (SOCKDESC, =A(1), IOV, PRIMARYALET, PRIMARYALET, RETVAL, RETCODE, RSNCODE), VL,MF=(E,PLIST)	Write from a vector of buffers Input: Socket Descriptor Input: Single element in iov Input: Iov containing info Input: Alet where iov resides Input: Alet of buffers for data Return value: Num bytes or -1 Return code Reason code	+ + + + + + + + .

Return Codes and Reason Codes

This service can return the following return codes:

Return Code	Explanation
EBADF	An incorrect file descriptor was specified. The following reason codes can accompany this return code: JRFileDesNotInUse, JRFileNotOpen, JRRFileWrOnly, JRWFileRdOnly.
ECONNRESET	Connection reset by peer. The following reason code can accompany this return code: JRSocketNotCon.
EINTR	A signal interrupted the writev service before any data was written.
EINVAL	One of the input parameters was incorrect. The following reason codes can accompany this return code: JRBytes2RWZero, JROutofRange, JRSocketCallParmError.

Return Code	Explanation
EIO	The process is in a background process group and is attempting to write to its controlling terminal. However, TOSTOP is set, the process is neither ignoring nor blocking SIGTTOU signals, and the process group of the process is orphaned. This can happen, for example, if a background job tries to write to the terminal after the user has logged off.
EMSGSIZE	The message is too large to be sent all at once, as the socket requires.
ENOBUFS	A buffer could not be obtained.
ENOTCONN	The socket was not connected. The following reason code can accompany this return code: JRSocketNotCon.
ENOTSOCK	<i>socket_descriptor</i> does not refer to a valid socket descriptor. The following reason code can accompany this return code: JRMustBeSocket.
EPIPE	An attempt was made to write to a socket that is shut down or closed.
	This error also generates a SIGPIPE signal.
EPROTOTYPE	An incorrect socket type was supplied. The following reason code can accompany this return code: JRIncorrectSocketType.
EWOULDBLOCK	A write was requested that would have caused a nonblocking socket to block.

For a complete list of return codes for OpenExtensions callable services, see <u>Appendix A</u>, "Return Codes," <u>on page 487</u>. For a complete list of reason codes for OpenExtensions callable services, with explanations and required actions, see <u>Appendix B</u>, "Reason Codes," on page 495.

Related Service

Another callable service related to this service is:

• "readv (BPX1RDV) - Read Data and Store It in a Set of Buffers" on page 238

w_statvfs (BPX1STF) — Get Status Information about a File System by File System Name

BPX1STF

file_system_name status_area_length status_area return_value status_area return_code reason_code

Purpose

Use the w_statvfs (BPX1STF) service to obtain status information about a file system by its file system name.

For the corresponding service using a file descriptor, see <u>"fstatvfs (BPX1FTV) – Get Status Information</u> about File System by Descriptor" on page 104. For the corresponding service using a path name, see <u>"statvfs (BPX1STV) – Get Status Information</u> about a File System by Path Name" on page 343.

Parameters

file_system_name

(input,INT,4) is a variable for specifying the file system name whose status is to be returned.

status_area_length

(input,INT,4) is a variable for specifying the length of the *status_area* parameter.

status_area

(output,CHAR,*status_area_length*) is a variable for the area where the service returns the status information for the file system. This area is mapped by the BPXYSSTF macro. See <u>"BPXYSSTF – Map</u> the File System Status Structure" on page 471.

return_value

(output,INT,4) is a variable where the service returns the length of the data returned in *status_area* if the request is successful, or -1 if it is not successful.

return_code

(output,INT,4) is a variable where the service stores the return code. A return code is returned only if *return_value* is -1.

reason_code

(output,INT,4) is a variable where the service stores the reason code. A reason code is returned only if *return_value* is -1.

Usage Notes

- 1. It is not considered an error if the passed *status_area_length* is not sufficient to hold all the returned information. (In other words, future expansion is allowed for.) As much information as will fit is written to *status_area*, and this amount is returned.
- 2. If a buffer of length of zero is passed to this service, no data is returned and the return value is zero. You can check for the existence of a file system by passing such a length.
- 3. The amount of valid data returned in the *status_area* is indicated by the *return_value*. This allows for differences in the release levels of VM and the physical file systems.

Example

The following code requests information about file system TESTLIB.FILESYS1.

```
MVC FSNAME(44),=CL44'TESTLIB.FILESYS1'

SPACE,

CALL BPX1STF, Get file system status +

(FSNAME, Input: File system name (44 char) +

SSTFL, Input: Length of BPXYSSTF +

SSTF, Buffer, BPXYSSTF +

RETVAL, Return value: Status length or -1 +

RETCODE, Return code +

RSNCODE), Reason code +

VL,MF=(E,PLIST)
```

Return Codes and Reason Codes

This service can return the following return codes:

Return Code	Explanation
EAGAIN	Information is temporarily unavailable. This can occur because the mount process for the file system is incomplete.
EINVAL	Parameter error. For example, <i>file_system_name</i> was not found.
	The following reason code can accompany this return code: JRFileSysNotThere.

For a complete list of return codes for OpenExtensions callable services, see <u>Appendix A</u>, "Return Codes," <u>on page 487</u>. For a complete list of reason codes for OpenExtensions callable services, with explanations and required actions, see Appendix B, "Reason Codes," on page 495.

Related Services

Other callable services related to this service are:

- "fstatvfs (BPX1FTV) Get Status Information about File System by Descriptor" on page 104.
- "statvfs (BPX1STV) Get Status Information about a File System by Path Name" on page 343.

Chapter 3. Mapping Macro Descriptions

The Mapping macros described in this chapter map the parameter options, constants, and data returned in many OpenExtensions callable services. If a macro field contains the comment "Reserved for IBM Use" or similar words, that field is not a programming interface for customer use.

Most of the mapping macros can be expanded with or without a DSECT statement. The invocation parameter DSECT=YES (the default) can be used with either reentrant or nonreentrant programs with the appropriate rules governing the storage backed by the USING statement.

Many of the mapping macros exploit the fact that DC expands as a DS in a DSECT and as a DC with its initialized value in a CSECT. When these fields are expanded as or within DSECTs, the program is responsible for initializing the necessary fields.

To assemble a program using any of these macros, you must issue the GLOBAL command specifying MACLIB DMSGPI. This macro library is usually located on the system disk.

Understanding the Macro Syntax Diagrams

This section describes how to read the macro syntax diagrams in this chapter.

Getting Started: To read a syntax diagram, follow the path of the line. Read from left to right and top to bottom.

- The ► ► —— symbol indicates the beginning of a syntax diagram.
- The —— symbol, at the end of a line, indicates that the syntax diagram continues on the next line.
- The ----- symbol, at the beginning of a line, indicates that a syntax diagram continues from the previous line.
- The —— symbol indicates the end of a syntax diagram.

Syntax items (for example, a keyword or variable) may be:

- Directly on the line (required)
- Above the line (default)
- Below the line (optional).

Syntax Diagram Description	Example
Abbreviations: Uppercase letters denote the shortest acceptable abbreviation. If an item appears entirely in uppercase letters, it cannot be abbreviated.	► KEYWOrd →
You can type the item in uppercase letters, lowercase letters, or any combination.	
In this example, you can enter KEYWO, KEYWOR, or KEYWORD in any combination of uppercase and lowercase letters.	1

Syntax Diagram Description	Example
Symbols: You must code these symbols exactly as they appear in the syntax diagram.	* Asterisk
	: Colon
	, Comma
	= Equal Sign
	- Hyphen
	0 Parentheses
	• Period
Variables: Highlighted lowercase items (<i>like this</i>) denote variables.	► KEYWOrd — var_name →
In this example, <i>var_name</i> represents a variable you must specify when you code the KEYWORD command.	
Repetition: An arrow returning to the left means that the item can be repeated.	
A character within the arrow means you must separate repeated items with that character.	repeat
A footnote (1) by the arrow references a limit that tells how many times the item can be repeated.	repeat
	1_repeat
	Notes:
	¹ Specify <i>repeat</i> up to 5 times.
Required Choices: When two or more items are in a stack and one of them is on the line, you <i>must</i> specify one item.	► A - = A - = A -
In this example, you must choose A, B, or C.	
Optional Choice: When an item is below the line, the item is optional. In this example, you can choose A or nothing at all.	
When two or more items are in a stack below the line, all of them are optional. In this example, you can choose A, B, C, or nothing at all.	N

Defaults: Defaults are above the line. The system uses the default unless you override it. You can override the default by coding an option from the stack below the line.

In this example, A is the default. You can override A by choosing B or C.

Repeatable Choices: A stack of items followed by an arrow returning to the left means that you can select more than one item or, in some cases, repeat a single item.

In this example, you can choose any combination of A, B, or C.

Syntax Fragments: Some diagrams, because of their length, must fragment the syntax. The fragment name appears between vertical bars in the diagram. The expanded fragment appears in the diagram after a heading with the same fragment name.

In this example, the fragment is named "A Fragment."

Coding Conventions

, parameter

Coding conventions for OpenExtensions macros are the same as those for all assembler language macros. The macro format descriptions show optional parameters in the format:

indicating that if you are going to use this parameter, it must be preceded by a comma (unless it is the first parameter coded). If a macro statement overflows to a second line, you must use a continuation character in column 72.

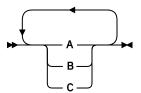
Note: No blanks may appear between parameters.

When a macro offers a choice of parameters, one and only one of which must be specified, the parameters are stacked one per line and shown below the line of the syntax diagram.

Many operands can be specified with an argument in the form of either an expression or a register containing a value. When this is the case, the macro expects a register designation to begin with a left parenthesis. Therefore, specifying an expression that starts with a left parenthesis will produce unpredictable results, just as specifying a register without parentheses would.

Incorrect coding of any macro may result in assembler errors and MNOTES. MNOTES are unnumbered responses that can result from executing system generation macroinstructions or service programs. They are documented in logic listings only.



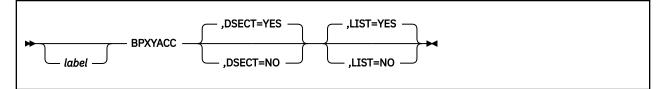


A Fragment





BPXYACC — Map Flag Values for the access Service



Purpose

Use the BPXYACC macro to map flag values for the access (BPX1ACC) callable service.

Parameters

label

is an optional assembler label for the statement.

DSECT=YES

creates a DSECT for the macro. This is the default. Addressability requires a USING statement and a register pointing to storage.

DSECT=NO

allocates space for the macro in the current DSECT or CSECT. In a reentrant program, DSECT=NO places the macro in the current DSECT, and addressability is accomplished without the individual USING statement required by DSECT=YES. In a nonreentrant program, DSECT=NO places the macro in the current CSECT, and addressability is obtained through the program base registers.

LIST=YES

causes the expansion of the macro to appear in the listing. This is the default.

LIST=NO

removes the macro expansion from the listing.

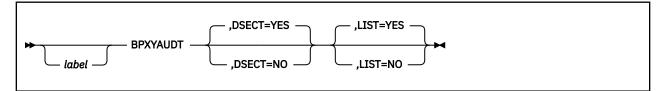
Usage Notes

1. The PRINT OFF assembler statement overrides LIST=YES.

2. The BPXYACC mapping macro expands as follows:

BPXYACC	,		
ACC	DSECT	,	
ACCRSRV	DS	CL3	Reserved for IBM use
ACCINTENTFLAGS	DS	XL1	Access Intent Flags
*	EQU	X'F0'	Reserved for IBM use
ACC_F_OK	EQU	X'08'	Check for file existence
ACC_R_OK	EQU	X'04'	Check for read access to file
ACC_W_OK	EÕU	X'02'	Check for write access to file
ACC_X_OK	EQU	X'01'	Check for execute access to file
ACC#LENGTH	EQU	*-ACC	Length of this structure

BPXYAUDT — Map Flag Values for the chaudit and fchaudit Services



Purpose

Use the BPXYAUDT macro to map flag values for the chaudit (BPX1CHA) and fchaudit (BPX1FCA) callable services.

Parameters

label

is an optional assembler label for the statement.

DSECT=YES

creates a DSECT for the macro. This is the default. Addressability requires a USING statement and a register pointing to storage.

DSECT=NO

allocates space for the macro in the current DSECT or CSECT. In a reentrant program, DSECT=NO places the macro in the current DSECT, and addressability is accomplished without the individual USING statement required by DSECT=YES. In a nonreentrant program, DSECT=NO places the macro in the current CSECT, and addressability is obtained through the program base registers.

LIST=YES

causes the expansion of the macro to appear in the listing. This is the default.

LIST=NO

removes the macro expansion from the listing.

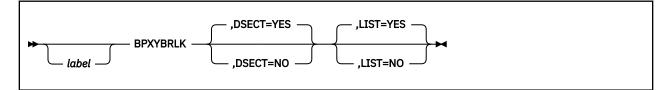
Usage Notes

1. The PRINT OFF assembler statement overrides LIST=YES.

2. The BPXYAUDT mapping macro expands as follows:

BPXYAUDT	,		
AUDT	DSECT	-,	
AUDTREADACCESS	DS	XL1	Read Access Auditing Flags
AUDTREADFAIL	EQU	X'02'	1 = audit failing read accesses
AUDTREADSUCC	EQU	X'01'	1 = audit successful read accesses
AUDTWRITEACCESS	DS	XL1	Write Access Auditing Flags
AUDTWRITEFAIL	EQU	X'02'	1 = audit failing write accesses
AUDTWRITESUCC	EQU	X'01'	1 = audit successful write accesses
AUDTEXECACCESS	DS	XL1	Execute/Search Auditing Flags
AUDTEXECFAIL	EQU	X'02'	1 = audit failing exec or search
AUDTEXECSUCC	EQU	X'01'	1 = audit successful exec or search
AUDTRSRV	DS	XL1	Flag byte 4 -Reserved for IBM use
AUDT#LENGTH	EQU	*-AUDT	Length of this structure

BPXYBRLK — Map the Byte Range Lock Request for the fcntl Service



Purpose

Use the BPXYBRLK macro to map the byte range lock request for the fcntl (BPX1FCT) callable service.

Parameters

label

is an optional assembler label for the statement.

DSECT=YES

creates a DSECT for the macro. This is the default. Addressability requires a USING statement and a register pointing to storage.

DSECT=NO

allocates space for the macro in the current DSECT or CSECT. In a reentrant program, DSECT=NO places the macro in the current DSECT, and addressability is accomplished without the individual USING statement required by DSECT=YES. In a nonreentrant program, DSECT=NO places the macro in the current CSECT, and addressability is obtained through the program base registers.

LIST=YES

causes the expansion of the macro to appear in the listing. This is the default.

LIST=NO

removes the macro expansion from the listing.

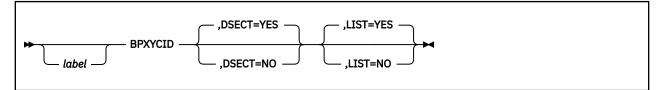
Usage Notes

1. The PRINT OFF assembler statement overrides LIST=YES.

2. The BPXYBRLK mapping macro expands as follows:

BPXYBRLK	,		
BRLK	DSECT	,	
L_TYPE	DS	Н	Requested lock type:
F_RDLCK	EQU	1	Shared or read lock
F_WRLCK	EQU EQU	2	Exclusive or write lock
F_UNLCK	EQU	3	Unlock
L_WHENCE	DS	Н	Flag for starting offset
L_START	DS	0CL8	Relative offset in bytes
L_START_H	DS	F	High word of relative offset
L_START_L	DS	F	Low word of relative offset
L_LEN	DS	0CL8	
L_LEN_H	DS	F	High word of size of lock in bytes
L_LEN_L	DS	F	Low word of size of lock in bytes
L_PID	DS	F	Process ID of process holding lock
BRLK#LENGTH	EQU	*-BRLK	Length of this area

BPXYCID — Map the Client ID Structure



Purpose

Use the BPXYCID macro to map the client ID data structure returned by the getclientid (BPX1GCL) callable service and used by the givesocket (BPX1GIV) and takesocket (BPX1TAK) callable services.

Parameters

label

is an optional assembler label for the statement.

DSECT=YES

creates a DSECT for the macro. This is the default. Addressability requires a USING statement and a register pointing to storage.

DSECT=NO

allocates space for the macro in the current DSECT or CSECT. In a reentrant program, DSECT=NO places the macro in the current DSECT, and addressability is accomplished without the individual USING statement required by DSECT=YES. In a nonreentrant program, DSECT=NO places the macro in the current CSECT, and addressability is obtained through the program base registers.

LIST=YES

causes the expansion of the macro to appear in the listing. This is the default.

LIST=NO

removes the macro expansion from the listing.

Usage Notes

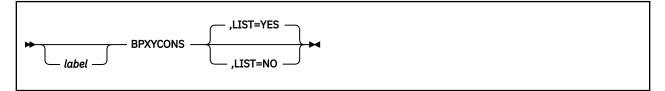
1. The PRINT OFF assembler statement overrides LIST=YES.

2. The BPXYCID macro expands as follows:

	YCID ,		
* CID CIDBEGIN *	DSEC DS	T, OD	ClientId structure
CIDDOMAIN CIDNAME CIDTASK CIDRESERVED	DS DS DS DS	F CL8 CL8 CL20	Domain Address space name Subtask name Reserved
× CID#LENGTH *	EQU	*-CID	Constant - Fixed length of CID
CIDNAMEUPPER CIDPID	ORG DS DS	CIDNAME F F	Binary zeroes Process Id
CIDTYPE CIDSPECIFIC	ORG DS DS	CIDRESERVED X CL19	Type of request
<pre>CIDSOCKTOKEN *</pre>	ORG DS DS ORG	CIDSPECIFIC CL3 F	Returned token
* CID#CLOSE CID#SELECT	EQU EQU	1 2	Close socket Giver will do select

* * * ** BPXYCID End

BPXYCONS – Map Constants



Purpose

Use the BPXYCONS macro to map the constants used by OpenExtensions callable services.

Parameters

label

is an optional assembler label for the statement.

LIST=YES

causes the expansion of the macro to appear in the listing. This is the default.

LIST=NO

removes the macro expansion from the listing.

Usage Notes

1. The DSECT= parameter is allowed but ignored.

- 2. The PRINT OFF assembler statement overrides LIST=YES.
- 3. The BPXYCONS macro expands as follows:

BPXYCONS	,		
DFLT_ARG_MAX	EQU	1048	576 Constant for default ARG MAX (1 MEG)
DFLT ^{CHILD} MAX	EÕU	32	Constant for default CHILD MAX
*			-
DFLT CLK TCK	EQU	100	Constant for default CLK TCK
*	L -		(100 ticks per second)
DFLT OPEN MAX	EQU	6553	6 Constant for default OPEN MAX
*			(POSIX OPEN MAX)
DFLT TZNAME MAX	EQU	5	Constant for default TZNAME_MAX
DFLT JOB CONTROL	EÕU		Constant for default JOB CONTROL
DFLT SAVED IDS		1	
DFLT VERSION			09 Constant for default VERSION
DFLT THREAD TASKS MA	L -		-1 Constant default THREAD TASKS MAX NP
DFLT 2 CHAR TERM	ĒQU		nstant default THREAD TASKS MAX NP
* items from sysconf			
SC ARG MAX	ÉOU	1	Constant for querying ARG MAX
SC CHILD MAX	EÕU	2	Constant for querying CHILD MAX
SC CLK TCK	ĒQŪ	3	Constant for querying CLK TCK
SC JOB CONTROL	EÕU	4	Constant for querying JOB_CONTROL
SC NGROUPS MAX	ĒÕU	5	Constant for querying NGROUPS MAX
SC OPEN MAX	EÕU	6	Constant for querying OPEN_MAX
SC SAVED IDS	ĒÕU	7	Constant for querying SAVED_IDS
SC TZNAME MAX	EQU	9	Constant for querying TZNAME_MAX
SC VERSION	EÕU	10	Constant for querying VERSION
SC THREAD TASKS MAX			Constant to query THREAD TASKS MAX NP
SC_2_CHAR_TERM	EQU	12	Constant for querying VERSION
* wait function code		12	constant for querying venoron
#WAITID	EQU	2	<pre>waitid() function code</pre>
* items from wait()	Lų̃O	2	
WNOHANG	EQU	1	Wait, do not suspend execution
WUNTRACED	EQU	2	Wait, return status of stopped child
WCONTINUED	EÕU	4	Wait, return status of continued child
WEXITED	EQU	8	Wait for processes that have exited
WSTOPPED		16	Wait, return status of stopped child
WNOWAIT		32	Wait, return status of a child without
*	ĽŲŪ	52	changing the state. The child can be
* waitid() id type a	ntiona		waited for again.
<pre>* waitid() id type o</pre>	PLIQUE		

0 Wait for the child with a process ID P PID EQU P_PGID EQU Wait for any child with a process 1 group ID Wait for any child P_ALL EQU 2 SPAWN_FDCLOSED Do not inherit this file descriptor EQU -1 PTEXITTHREAD EQU 0 Pthread exit Pthread get new Pthread fail if last thread EÕU PTGETNEWTHREAD 1 PTFAILIFLASTTHREAD EŲŪ 2 QUIESCE_TERM QUIESCE_FORCE quiesce_threads type = term
quiesce_threads type = force
Alias of pthread_query EQU 1 2 EQU QUIESCE_QUERY EQU 3

 QUIESCE_QUERY
 EQU
 3
 Allas of prinead_query

 PTHREAD_QUERY
 EQU
 3
 quiesce_threads type = query

 PTHREAD_INTR_ENABLE#
 EQU
 0
 Cancel request type = enabled

 PTHREAD_INTR_DISABLE#
 EQU
 1
 Cancel request type = disabled

 PTHREAD_INTR_CONTROLLED#
 EQU
 0
 Cancel request type = controlled

 PTHREAD_INTR_ASYNCHRONOUS#
 EQU
 1
 Cancel request type = Asynchronous

 CTDIN
 ETLENO
 EQU
 0
 Standard input yoluo

 Standard input value, file descriptor Standard output value, file descriptor Standard error value, file descriptor STDIN_FILENO STDOUT_FILENO EQU 0 ĒŲŪ 1 STDERR_FILENO EQU 2 The high-order two bytes of the reason codes returned by * OpenExtensions services contains a value that is used to * qualify the contents of the low order two bytes. If the contents of the high-order two bytes are within the range of #CMID_LO to * * #CMID_HI, the error represented by the reason code is defined by OpenExtensions. If the contents of the high-order two bytes lie outside the range, the error represented by the reason code * * * is not an OpenExtensions reason code. D_LOW EQU 0000 Low ran #CMID_LOW Low range #CMID_HI EQU 8447 High range

BPXYCW – Map Serialization Constants



Purpose

Use the BPXYCW macro to map the serialization constants used by OpenExtensions callable services.

Parameters

label

is an optional assembler label for the statement.

LIST=YES

causes the expansion of the macro to appear in the listing. This is the default.

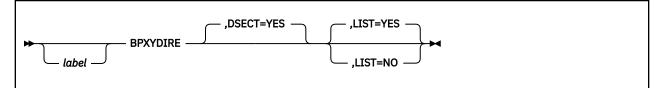
LIST=NO

removes the macro expansion from the listing.

- 1. The DSECT= parameter is allowed but ignored.
- 2. The PRINT OFF assembler statement overrides LIST=YES.
- 3. The BPXYCW macro expands as follows:

BPXYCW	,		
CW INTRPT	EQU	1	Thread interrupted by a signal
*	-		(x'0000 0001')
CW CONDVAR	EQU	32	Thread notified that some condition
*	-		has been met (x'0000 0020')
CW_TIMEOUT	EQU	64	Timeout occurred (x'0000 0040')
*			

BPXYDIRE — Map Directory Entries for the readdir Service



Purpose

Use the BPXYDIRE macro to map directory entries for the readdir (BPX1RDD) callable service.

Parameters

label

is an optional assembler label for the statement.

DSECT=YES

creates a DSECT for the macro. This is the default. Addressability requires a USING statement and a register pointing to storage.

LIST=YES

causes the expansion of the macro to appear in the listing. This is the default.

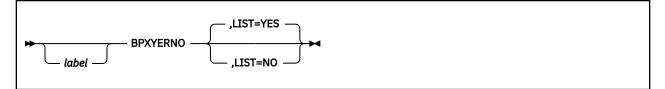
LIST=NO

removes the macro expansion from the listing.

- 1. DSECT=NO is not allowed. The basing for the PFSOTHER data is not known, as it depends on the length of the name.
- 2. The PRINT OFF assembler statement overrides LIST=YES.
- 3. The BPXYDIRE mapping macro expands as follows:

```
BPXYDIRE
* LA
          RegOne, buffer
                                      RegOne->BPX1RDD buffer and 1st DIRE
* USING DIRE, RegOne
                                      Addressability to DIRE
                       DSECT
DIRE
DIRENTINFO
                       DS
                              0X
                                      Fixed length information
                                      Entry length
Name length
DIRENTLEN
                       DS
                              Н
DIRENTNAML
                       DS
                              н
                              0C
DIRENTNAME
                       DS
                                      Name
* LR
          RegTwo,RegOne
                                      RegTwo->DIRE
          RegTwo, =F'4'
RegTwo, DIRENTNAML
                                      RegTwo->start of name
* A
                                      RegTwo->end of name+1
Addressability to DIRENTPFSDATA
* A
* USING DIRENTPFSDATA, RegTwo
DIRENTPFSDATA
                       DSECT
                                      Physical file system-specific data
                              ćL4
DIRENTPFSINO
                       DS
                                      File Serial Number = st_ino
DIRENTPFSOTHER
                       DS
                                      Other PFS specific data
                              0C
          RegOne, DIRENTLEN
                                      RegOne->Next DIRE in buffer
* A
* BCT
          Return_Value, Back_to_process_next_DIRE
```

BPXYERNO — Map Return Codes and Reason Codes



Purpose

Use the BPXYERNO macro to map the values for the return codes and reason codes generated by OpenExtensions callable services. BPXYERNO consists only of equates.

Parameters

label

is an optional assembler label for the statement.

LIST=YES

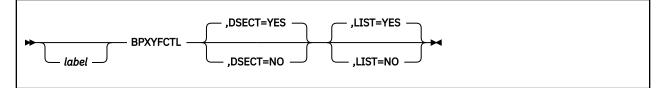
causes the expansion of the macro to appear in the listing. This is the default.

LIST=NO

removes the macro expansion from the listing.

- 1. The DSECT= parameter is allowed but ignored.
- 2. The PRINT OFF assembler statement overrides LIST=YES.
- 3. For information on the return codes and reason codes defined in the BPXYERNO macro, see <u>Appendix</u> <u>A</u>, "Return Codes," on page 487 and Appendix B, "Reason Codes," on page 495.

BPXYFCTL — Map Command Values and Flags for the fcntl Service



Purpose

Use the BPXYFCTL macro to map command values and flags for the fcntl (BPX1FCT) callable service.

Parameters

label

is an optional assembler label for the statement.

DSECT=YES

creates a DSECT for the macro. This is the default. Addressability requires a USING statement and a register pointing to storage.

DSECT=NO

allocates space for the macro in the current DSECT or CSECT. In a reentrant program, DSECT=NO places the macro in the current DSECT, and addressability is accomplished without the individual USING statement required by DSECT=YES. In a nonreentrant program, DSECT=NO places the macro in the current CSECT, and addressability is obtained through the program base registers.

2

LIST=YES

causes the expansion of the macro to appear in the listing. This is the default.

LIST=NO

removes the macro expansion from the listing.

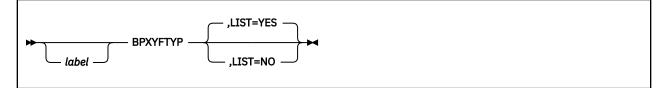
Usage Notes

1. The PRINT OFF assembler statement overrides LIST=YES.

2. The BPXYFCTL mapping macro expands as follows:

BPXYFCTL	,		
FCTL	DSECT	.,	
*			External file descriptor flags
FCTLFDFL1	DS	В	
FCTLRS01	EQU	X'80'	Reserved for IBM use
*		_	FCTLFDFLAGS must never be < 0
FCTLFDFL2	DS		Reserved for IBM use
FCTLFDFL3	DS		Reserved for IBM use
FCTLFDFL4	DS		4
FCTLCLOFORK		X'02' X'01'	
FCTLCLOEXEC *	EQU	× 01	1= close_on_exec Command value definitions
* F DUPFD	EQU	٥	Duplicate file descriptor
F GETFD	EQU	0 1	Get file descriptor flags
F SETFD	EQU	2	Set file descriptor flags
FGETFL	EQU	3	Set file status flags
FSETFL	EQU	1 2 3 4 5	Set file status flags
FGETLK	EÕU	5	Get record locking information
F_SETLK	EÕU	6	Set record locking information
F_SETLKW	EQU	7	Set record locking information,
*			wait if blocked
F_DUPFD2	EQU	8	Duplicate file descriptor, option 2
F_CLOSFD		9	
FCTL#LENGTH	EQU	*-FCTL	Length of this structure
** BPXYFCTL End			

BPXYFTYP — Map File Type Definitions



Purpose

Use the BPXYFTYP macro to map the file type definitions for OpenExtensions callable services.

Parameters

label

is an optional assembler label for the statement.

LIST=YES

causes the expansion of the macro to appear in the listing. This is the default.

LIST=NO

removes the macro expansion from the listing.

Usage Notes

_ _ _ _ . . _

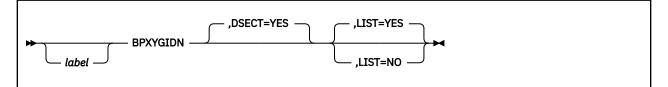
1. The DSECT= parameter is allowed but ignored.

2. The PRINT OFF assembler statement overrides LIST=YES.

3. The BPXYFTYP mapping macro expands as follows:

BPXYFTYP	,		
FT_DIR	EQU	1	Directory File
FT_CHARSPEC	EQU	2 3	Character Special File
FT_REGFILE	EQU	3	Regular File
FT_FIFO	EQU	4	Named Pipe (FIFO) File
FT_SYMLINK	EQU	5	Symbolic link
FT_BLKSPEC	EQU	6	Reserved for Block Special
FT_SOCKET	EQU	7	Sockets
FT_EXTLINK	EQU	254	External Link
**			
** External Link Sub	types		
FST_EXEC	EQU	1	Executable
FST_DATA	EQU	2	Data
FST_MEL	EQU	3	Mount
FST_SOCKET	EQU	4	Socket

BPXYGIDN — Map the Data Structure Returned for the getpwnam and getpwuid Services



Purpose

Use the BPXYGIDN macro to map the data structure returned for the getpwnam (BPX1GPN) and getpwuid (BPX1GPU) callable services.

Parameters

label

is an optional assembler label for the statement.

DSECT=YES

creates a DSECT for the macro. This is the default. Addressability requires a USING statement and a register pointing to storage.

LIST=YES

causes the expansion of the macro to appear in the listing. This is the default.

LIST=NO

removes the macro expansion from the listing.

Usage Notes

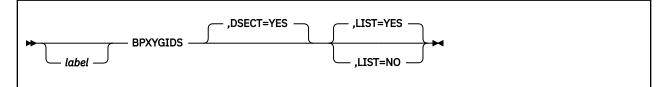
1. DSECT=NO is not allowed. The storage belongs to the service and a pointer is returned to the invoker.

2. The PRINT OFF assembler statement overrides LIST=YES.

3. The BPXYGIDN mapping macro expands as follows:

BPXYGIDN ,				
	DSECT ,		USING on Return_value of GPN	۱.
			Length of GIDN_U_NAME	
	DS 00		User name	
* Add GIDN_U_LEN to	Index or	: base	to access next field	
	DS F		Length of user ID	4
GIDN_USERID	DS F		User ID	
	DS F		Length of group ID	4
GIDN_GROUPID	DS F		Group ID	
GIDN_D_LEN	DS F DS F DS F		Length of GIDN_D_NAME	0-1023
GIDN D NAME	DS 00	2	Initial working directory na	ame
<pre>* Add GIDN_D_LEN to</pre>	Index or	base	to access next field	
GIDN P LEN	DS F		Length of GIDN P NAME	0-1023
GIDN_P_NAME	DS 00	2	Initial user program name	
GIDN_F_LEN	DS F		Length of GIDN_F_NAME	0-1023
GIDN F NAME	DS 00	2	FSRÕOT pathid	
GIDN₩LĒNGTH	EQU *-	GIDN	Length less U_LEN, D_LEN and	P_LEN

BPXYGIDS — Map the Data Structure Returned for the getgrnam and getgrgid Services



Purpose

Use the BPXYGIDS macro to map the data structure returned for the getgrnam (BPX1GGN) and getgrgid (BPX1GGI) callable services.

Parameters

label

is an optional assembler label for the statement.

DSECT=YES

creates a DSECT for the macro. This is the default. Addressability requires a USING statement and a register pointing to storage.

LIST=YES

causes the expansion of the macro to appear in the listing. This is the default.

LIST=NO

removes the macro expansion from the listing.

Usage Notes

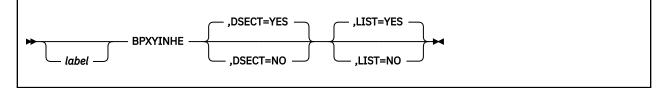
1. DSECT=NO is not allowed. The storage belongs to the service and a pointer is returned to the invoker.

2. The PRINT OFF assembler statement overrides LIST=YES.

3. The BPXYGIDS mapping macro expands as follows:

BPXYGIDS DSECT GIDS GIDS_G_LEN GIDS_G_NAME DS F Length of GIDS_G_NAME 0C DS Group name * Add GIDS_G_LEN to index or base to access following fields Length of group ID, always 4 DS F GIDS_GROUPID DS Group ID F GIDS COUNT DS Count of array elements F * Make a local copy of GIDS_COUNT * Test: if local copy of GIDS_COUNT zero, quit GIDS_M_LEN____DS_F____Length of (Length of GIDS_M_NAME 0C GIDS_M_NAME DS Member name * Add GIDS_M_LEN+4 to index or base * Decrement local copy of GIDS_COUNT, goto test. GIDS#LENGTH ÊOU *-GIDS Length less all variable fields

BPXYINHE — Map the Inheritance Structure for the spawn Service



Purpose

Use the BPXYINHE macro to map the inheritance structure used by the spawn (BPX1SPN) service.

Parameters

label

is an optional assembler label for the statement.

DSECT=YES

creates a DSECT for the macro. This is the default. Addressability requires a USING statement and a register pointing to storage.

DSECT=NO

allocates space for the macro in the current DSECT or CSECT. In a reentrant program, DSECT=NO places the macro in the current DSECT, and addressability is accomplished without the individual USING statement required by DSECT=YES. In a nonreentrant program, DSECT=NO places the macro in the current CSECT, and addressability is obtained through the program base registers.

LIST=YES

causes the expansion of the macro to appear in the listing. This is the default.

LIST=NO

removes the macro expansion from the listing.

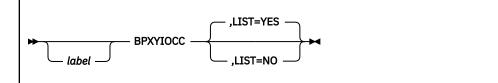
Usage Notes

1. The PRINT OFF assembler statement overrides LIST=YES.

2. The BPXYINHE macro expands as follows:

```
BPXYINHE
** BPXYINHE: Inheritance Area
** Used By: spawn() callable service
INHE
                      DSECT
INHEBEGIN
                            ΘD
                      DS
INHEEYE
                      DC
                            C'INHE' Eye catcher
INHELENGTH
                      DC
                            AL2(INHE#LÉNGTH)
                                   Length of this structure
TNHEVERSTON
                      DC
                            AL2(INHE#VER)
INHE#VER
                      EQU
                            1
                                  Version of this structure
INHEFLAGS
                      DŠ
                            0BL4
                                 Flags indicating contents of structure
                            XL1 1st byte
X'80' Set Process Group using INHEPGROUP
INHEFLAGS0
                      DS
                      EQU
INHESETPGROUP
                            X'40'
INHESETSIGMASK
                      EQU
                                  Set Signal Mask using INHESIGMASK
                            X'20'
INHESETSIGDEF
                      EQU
                                  Set Signal Defaults using INHESIGDEF
                            X'10' Set Cntl TTY Pgrp using INHECTLTTYFD
INHESETTCPGRP
                      EQU
                      DS
DS
INHEFLAGS1
                            XL1
                                  2nd byte
INHEFLAGS2
                            XL1
                                  3rd byte
INHEFLAGS3
                      DS
                            XL1
                                  4th byte
INHEPGROUP
                      DS
                            F
                                  Process Group for child
                                  Put child in a new proc grp of its own
INHE#NEWPGROUP
                            0
                      EQU
                                  Signal Mask for child
INHESIGMASK
                      DŠ
                            BL8
                      DS
INHESIGDEF
                            BL8
                                  Set of default signals for child
INHECTLTTYFD
                      DS
                            F
                                  Cntl TTY FD for tcsetgrp() in child
INHE#LENGTH
                      EQU
                            *-INHE
** BPXYINHE End
```

BPXYIOCC – Map Command Constants for the w_ioctl Service



Purpose

Use the BPXYIOCC macro to map command constants for the w_ioctl (BPX1IOC) callable service. BPXYIOCC consists only of equates.

Parameters

label

is an optional assembler label for the statement.

LIST=YES

causes the expansion of the macro to appear in the listing. This is the default.

LIST=NO

removes the macro expansion from the listing.

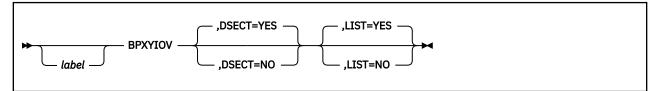
- 1. The DSECT= parameter is allowed but ignored.
- 2. The PRINT OFF assembler statement overrides LIST=YES.
- 3. The BPXYIOCC macro expands as follows:

```
BPXYIOCC
** BPXYIOCC: Ioctl Command Constant Definitions
** Used By: Ioctl syscalls
   Ioctl command constants - Range 1-255 reserved for VM
*
   Authorized/Tcpip CMD values
IOCC#TCI
                     EQU
                           5000 Cmd for Tcpip Initialization
                     EŎU
IOCC#TCC
                           5001 Cmd for Complete Tcpip Initialization
                           5002 Cmd for Tcpip Path Sever
IOCC#TCS
                     ΕŎU
IOCC#TCR
                     EQU
                           5003 Cmd for Tcpip Reply/Post call
IOCC#TCG
                     EQU
                           5004 Cmd for Tcpip SiGnal call
                           5006 Cmd for Tcpip End Registration
IOCC#TCCE
                     EQU
                     ΕŲŪ
                           5007 Cmd for Delete Route
SIOCMSDELRT
                                           (Pre-Router wrap)
SIOCMSADDRT
                           5008 Cmd for Add Route
                     EQU
                                           (Pre-Router wrap)
SIOCMSSIFADDR
                     EQU
                           5009 Cmd for Set Interface address
                                           (Pre-Router wrap)
SIOCMSSIFFLAGS
                           5010 Cmd for Set Interface Flags
                     EQU
                                           (Pre-Router wrap)
SIOCMSSIFDSTADDR
                     EQU
                           5011 Cmd for Set point-to-point interface
                                  address (Pre-Router wrap)
SIOCMSSIFBRDADDR
                     EOU
                           5012 Cmd for Set Broadcast address
                                           (Pre-Router wrap)
                           5013 Cmd for Set interface network
SIOCMSSIFNETMASK
                     EQU
                                  mask for an Internet address
                                           (Pre-Router wrap)
SIOCMSSIFMETRIC
                     EQU
                           5014 Cmd for Set Interface routing metric
                                           (Pre-Router wrap)
                           5015 Cmd for Set Routing table required
SIOCMSRBRTTABLE
                     EQU
                                           required request
                                           (Pre-Router wrap)
SIOMSMETRIC1RT
                     EQU
                           5016 Cmd for Set metric1
                                           (Pre-Router wrap)
SIOCMSICMPREDIRECT
                     EQU
                           5017 Cmd for Propagating ICMP redirects
                                           (Pre-Router wrap)
                           X'8008139A' 5018 Set Tcp/Ip master Tkn
SIOCSETTKN
                     EQU
```

Ioctl Command Constants - terminal control X'4008A368' TIOCGWINSZ EQU get window size set window size notify master by packet TIOCSWINSZ EÕU X'8008A367' TIOCNOTIFY X'8001A364' EQU Constants for argument when TIOCNOTIFY is specified IOCC#PWBEGIN EQU 1 Begin secure data IOCC#PWEND EQU 2 End secure data * Ioctl command constants - for Router query Gets Network Routing SIOCGRTTABLE EQU X'C008C980' Table SIOCSETRTTD EOU X'8008C981' Set Socket to be attached to 1 TD FIONBIO EQU X'8004A77E' set/reset nonblock I/0 X'4004A77F' FIONREAD EQU get number of readable bytes available X'8004A77D' FIOASYNC EOU set/clear async I/O EŲŪ X'8004A77C' FIOSETOWN set owner FIOGETOWN EQU X'4004A77B' get owner get security information IBM use only, Add routing EQU X'4010E401' SECIGET SIOCADDRT EÕU X'8030A70A' table entry X'4004A707' SIOCATMARK EQU Is current location pointing to out-of-band data? SIOCDELRT X'8030A70B' EQU IBM use only, Delete routing table entry X'8030A70C' IBM use only, Set metric1 Set Network interface addr STOMFTRTC1RT EOU X'8020A70C' EQU SIOCSIFADDR SIOCGIFADDR EQU X'C020A70D' Get Network interface address SIOCGIFBRDADDR EQU X'C020A712' Get Network interface Broadcast Address SIOCSIFBRDADDR EQU X'8020A713' Sets Network interface Broadcast Address X'C008A714' SIOCGIFCONF EQU Get Network interface Configuration ' Get Network interface X'C020A70F' SIOCGIFDSTADDR EQU Destination Address X'CO20A717' IBM use only, Gets Network Interface Routing Metric X'CO20A715' Get Network interface SIOCGIFFLAGS EQU Get Network interface Flags SIOCGIFMETRIC EŌU SIOCGIFNETMASK EOU Network Mask X'8020A716' SIOCSIFNETMASK EQU Set Network interface X'8020A70E' IBM use only, Sets Network Interface Destination Address X'8020A710' IBM use only Sete Net Network Mask SIOCSIFDSTADDR EQU STOCSTEEL AGS EQU X'8020A718' IRM USA Flags Interface Routing Metric X'8024A71E' IBM use only Crit SIOCSIFMETRIC IBM use only, Sets Network EQU SIOCSARP EQU Entry X'C024A71F' SIOCGARP EQU IBM use only, Gets ARP Entry SIOCDARP EQU X'8024A720' IBM use only, Deletes ARP Entry SIOCSHIWAT EQU X'8004A700' Set High Water Mark (Not Supported) Get High Water Mark SIOCGHIWAT EQU X'4004A701' (Not Supported) SIOCSLOWAT EQU X'8004A702' Set Low Water Mark (Not Supported) SIOCGLOWAT EQU X'4004A703' Get Low Water Mark (Not Supported) FIOFCTLNBIO EQU X'0000E402' change blocking/nonblocking IOCC#EDITACL EQU X'2000C100' Edit ACL I_LINK IOCC#ILINK EQU X'4004E21A' Constants for argument when FIONBIO is specified TOCC#BLOCK EOU X'0000000' Allow blocking to occur X'0000001' IOCC#NONBLOCK EQU Do not allow blocking to occur * Packet mode or Extended Packet mode data record control data. Returned on master read when no control information is pending. In packet mode one byte is returned. In extended packet mode, four * * bytes are returned. Data follows the control data. EQU X'00' TIOC_DATA Data packet * Packet mode control byte - returned on master read()

* A single control byte is returned in packet mode. In extended * * packet mode, four bytes are returned, with the non-extended bits * in the fourth byte. The equates below can be used against the * fourth byte (with TM, OI and NI) or against all four bytes (with * * * * OC, NC, etc.). * ***** TIOCPKT_FLUSHREAD TIOCPKT_FLUSHWRITE EQU X'01' EQU X'02' Input was flushed Output was flushed EQU EQU TIOCPKT_STOP TIOCPKT_START X'04' Stop output X'08' X'10' Start output STOP/START not standard STOP/START standard EQU TIOCPKT NOSTOP EQU TIOCPKT_DOSTOP EÕU X'20' * Extended Packet mode control byte - returned on master read() ****** EQU X'00000100' 3270 Passthrough mode EQU X'00000200' Not 3270 Passthrough mode EQU X'00000400' ECHO set on TIOCXPKT_PASSTHRU TIOCXPKT_NOPASSTHRU EQU TIOCXPKT_ECHO EQU X'00000800' TIOCXPKT_NOECHO EQŪ ECHO set off X'00001000' X'00002000' TIOCXPKT_CHCP TIOCXPKT_PWBEGIN EQU Code page change EÒU Begin secure data X'00004000' TIOCXPKT_PWEND EÕU End secure data * UPDTOFTE IOCC#UPDTOFTE EQU 20 UPDATE OFTE CMD EQU DSECT , F IOCUOFTE ARGUMENT BUFFER IOCUOCMD SUBCMD IOCUO#READ EQU 1 READ IOCUO#WRITE EQU 2 WRITE IOCUO#CS EŲŪ 3 COMPARE & SWAP VALUE TO/FROM STATE AREA OFFSET (>=0) LENGTH (>0) IOCUOVALUEBUFF DŠ 0F IOCUOVOFFSET DS F F IOCUOVLEN DS IOCUOVDATA DS 0C DATA DS DSECT , CL4 COMPARE VALUE FOR CS SUBCMD IOCUOCSBUFF OFFSET (BYTE BDY) LENGTH (BYTE BDY) IOCUOCSOFFSET IOCUOCSLEN DS CL4 IOCUOCSDATA DS 0C DATA IOCC#REGFILEINT EOU REGISTER FILE INTR 21 IOCC#FASTPATH EQU Set FastPath Ops 22 ** BPXYIOCC End

BPXYIOV – Map the I/O Vector Structure



Purpose

Use the BPXYIOV macro to map the socket I/O vector structure used by the readv (BPX1RDV), writev (BPX1WRV), sendmsg (BPX2SMS), and recvmsg (BPX2RMS) callable services.

Parameters

label

is an optional assembler label for the statement.

DSECT=YES

creates a DSECT for the macro. This is the default. Addressability requires a USING statement and a register pointing to storage.

DSECT=NO

allocates space for the macro in the current DSECT or CSECT. In a reentrant program, DSECT=NO places the macro in the current DSECT, and addressability is accomplished without the individual USING statement required by DSECT=YES. In a nonreentrant program, DSECT=NO places the macro in the current CSECT, and addressability is obtained through the program base registers.

LIST=YES

causes the expansion of the macro to appear in the listing. This is the default.

LIST=NO

removes the macro expansion from the listing.

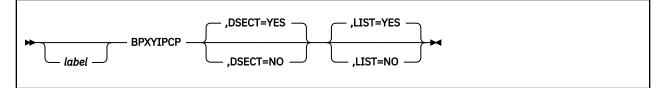
Usage Notes

1. The PRINT OFF assembler statement overrides LIST=YES.

2. The BPXYIOV macro expands as follows:

```
BPXYIOV
** BPXYIOV: Socket I/O Vectors
** Used By: FCT OPN
IOV
                      DSECT
IOV_ENTRY
                            0F
                      DS
IOV_BASE
IOV_LEN
                      DS
                                    Address of buffer
                            Α
                      DS
                            F
                                    Length of buffer
                                    MSG_FLAGS must never be < 0
IOV#LENGTH
                     EQU
                           *-IOV_ENTRY Length of this structure
** BPXYIOV End
```

BPXYIPCP – Map Interprocess Communications Permissions



Purpose

Use the BPXYIPCP macro to map the data structure for interprocess communications permissions and other constants used by OpenExtensions callable services.

Parameters

label

is an optional assembler label for the statement.

DSECT=YES

creates a DSECT for the macro. This is the default. Addressability requires a USING statement and a register pointing to storage.

DSECT=NO

allocates space for the macro in the current DSECT or CSECT. In a reentrant program, DSECT=NO places the macro in the current DSECT, and addressability is accomplished without the individual USING statement required by DSECT=YES. In a nonreentrant program, DSECT=NO places the macro in the current CSECT, and addressability is obtained through the program base registers.

LIST=YES

causes the expansion of the macro to appear in the listing. This is the default.

LIST=NO

removes the macro expansion from the listing.

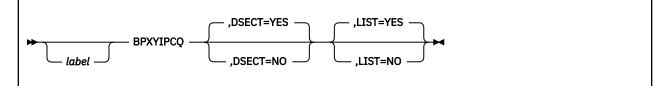
Usage Notes

1. The PRINT OFF assembler statement overrides LIST=YES.

2. The BPXYIPCP macro expands as follows:

```
BPXYIPCP
** BPXYIPCP: Interprocess Communications Permission
** Used By: MCT, MGT, SCT, SGT, QCT, QGT
IPC_PERM DSECT . Interpre-
                                      Interprocess Communications
IPC_UID
IPC_GID
IPC_CUID
                        DS
                                      Owner's effective user ID
                       DS
                              F
                                      Owner's effective group ID
                                      Creator's effective user ID
                       DS
                              F
IPC_CGID
                              F
                                      Creator's effective group ID
                       DS
IPC_MODE
                       DS
                              XL4
                                      Mode, mapped by BPXYMODE
IPC#LENGTH
                     *-IPC_PERM Length of Interprocess Control block
              EQU
* Key:
IPC_PRIVATE
                       EQU
                              0
                                      Private key
* Mode bits:
                                      Map over S_TYPE in BPXYMODE
IPC_CREAT
IPC_EXCL
                       EQU
                              1
                                      Create entry if key does not exist.
                       EQU
                              2
                                      Fail if key exists.
* Flag bits - semop,
                       msgrcv, msgsnd:
IPC_NOWAIT
                                      Error if request must wait.
                       EQU
                              1
* Control Command:
IPC_RMID
IPC_SET
IPC_STAT
                        EQU
                              1
                                      Remove identifier.
                       EÕU
                              2
                                      Set options.
                              3
                       EÕU
                                      Access status.
* CONSTANTS WHICH MAP OVER BYTE S_TYPE, SEE BPXYMODE
** BPXYIPCP End
```

BPXYIPCQ — Map the Data Structure and Constants for the w_getipc Service



Purpose

Use the BPXYIPCQ macro to map the data structure and constants used by the w_getipc (BPX1GET) callable service.

Parameters

label

is an optional assembler label for the statement.

DSECT=YES

creates a DSECT for the macro. This is the default. Addressability requires a USING statement and a register pointing to storage.

DSECT=NO

allocates space for the macro in the current DSECT or CSECT. In a reentrant program, DSECT=NO places the macro in the current DSECT, and addressability is accomplished without the individual USING statement required by DSECT=YES. In a nonreentrant program, DSECT=NO places the macro in the current CSECT, and addressability is obtained through the program base registers.

LIST=YES

causes the expansion of the macro to appear in the listing. This is the default.

LIST=NO

removes the macro expansion from the listing.

Usage Notes

1. The PRINT OFF assembler statement overrides LIST=YES.

2. The BPXYIPCQ macro expands as follows:

```
BPXYIPCO
** BPXYIPCQ: w_getipc interface mapping
** Used By: GET
                DSECT ,
F
IPCQ
                                 Interprocess Communications - Query
                                IPCQ#LENGTH used by system call. If not
equal, check BPXYIPCQ and system levels.
"IMSG", "ISEM", "ISHM", "OVER"
IPCQLENGTH
                                                                          Íf not
IPCQTYPE
                 DS
                        CL4
                                 OVERVIEW MAPPING STARTS HERE
IPCOOVER
                 DS
                        0F
IPCOMID
                 DS
                        FL4
                                 MEMBER ID
                        XL4
IPCQKEY
                 DS
                                 KEY
                                 MAPPED BY BPXYIPCP
IPCQIPCP
                 DS
                        CL20
IPCQGTIME
                 DS
                        XL4
                                 TIME_T OF LAST ...GET()
                                 TIME_T OF LAST ...CTL()
TIME_T CHANGED BY TERMINATION
                 DS
                        XL4
IPCQCTIME
IPCÕTTIME
                 DS
                        XL4
IPCQREST
                 DS
                                 IPCQMSG, IPCQSHM, IPCQSEM
                        0C
                 ORG
                        IPCQREST Message Queue unique data
                 DS
                        0F
IPCOBYTES
                 DS
                        F
                                 # BYTES OF MESSAGES ON QUEUE
IPCQQBYTES
                 DS
                        F
                                 MAX # BYTES OF MESSAGES ALLOWED ON QUEUE
IPCQLSPID
                 DS
                        F
                                 PID OF LAST MSGSND()
                        F
F
                                 PID OF LAST MSGRCV(
IPCQLRPID
                 DS
IPCQSTIME
                 DS
                                 TIME_T OF LAST MSGSND()
                                TIME_T OF LAST MSGRCV()
# OF MESSAGES ON QUEUE
                 DS
                        F
IPCORTIME
IPCQNUM
                 DS
                        F
```

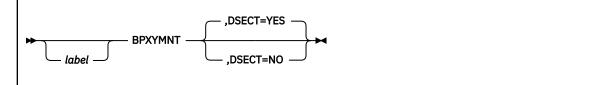
IPCQRCNT DS IPCQSCNT DS	F F	COUNT OF WAITING MSGRCV COUNT OF WAITING MSGSND
DS	0CL16 0CL8	MSGRCV AND MSGSND WAITERS MSGRCV - WAIT FOR TYPE
IPCQQRPID DS IPCQQRMSGTYPE DS	F	PROCESS ID MESSAGE TYPE
DS	0CL8	MSGSND - WAIT FOR ROOM TO SEND
IPCQQSPID DS IPCQQSMSGLEN DS	F	PROCESS ID MESSAGE LENGTH
DS ORG	9CL16	MSGSND AND MSGRCV WAITERS ST Semaphore Unique data
DS	0F	
IPCQLOPID DS IPCQOTIME DS	XL4 F	PID OF LAST SEMOP TIME_T LAST SEMOP
IPCQADJBADCNT DS IPCQNSEMS DS	F FL2	TERMINATION BUMPS SEM_VAL LIMITS NUMBER OF SEMAPHORES IN THIS SET
IPCQADJCNT DS IPCQNCNT DS	FL2 FL2	NUMBER OF UNDO STRUCTURES COUNT OF WAITERS FOR >0
IPCQZCNT DS	FL2	COUNT OF WAITERS FOR =0
DS DS	0CL16 0CL8	WAITERS AND ADJUSTERS WAITER
IPCQSWPID DS IPCQSWNUM DS	F H	PROCESS ID SEMAPHORE NUMBER
IPCQSWOP DS DS	H OCL8	SEMAPHORE OPERATION ADJUSTER
IPCQSAPID DS	F	PROCESS ID
IPCQSANUM DS IPCQSAADJ DS	H H	SEMAPHORE NUMBER SEMAPHORE OPERATION
DS ORG		WAITERS AND ADJUSTERS ST Shared Memory unique data
DS IPCQACNT DS	0F F	USE COUNT (#SHMAT - #SHMDT)
IPCQSEGSZ DS	F	MEMORY SEGMENT SIZE
IPCQDTIME DS IPCQATIME DS	F	TIME_T OF LAST SHMDT() TIME_T OF LAST SHMAT()
IPCQLPID DS IPCQCPID DS	F XL4	PID OF LAST SHMAT() OR SHMDT() PID OF CREATOR
IPCQATPID DS IPCQATADDRESS DS	F F	ATTACHED PROCESS ID SEGMENT ADDRESS FOR PROCESS
DS *	18F	MORE ATTACHED PROCESS IDS AND SEGMENT ADDRESS
ORG	TRCOOVE	
		ER Overview
DS IPCQOMSGNIDS DS	0F F	MESSAGE QUEUES Maximum number MSQs allowed
DS	0F F F	MESSAGE QUEUES
IPCQOMSGNIDS DS IPCQOMSGNIDS DS IPCQOMSGHIGHH20 DS IPCQOMSGFREE DS IPCQOMSGPRIVATE DS	ÖF F F F	MESSAGE QUEUES Maximum number MSQs allowed Most MSQs at one time Number MSQs available Number MSQs with Ipc_PRIVATE
DS IPCQOMSGNIDS DS IPCQOMSGHIGHH20 DS IPCQOMSGFREE DS IPCQOMSGPRIVATE DS IPCQOMSGKEYED DS IPCQOMSGREJECTS DS	ÖF F F F F	MESSAGE QUEUES Maximum number MSQs allowed Most MSQs at one time Number MSQs available Number MSQs with Ipc_PRIVATE Number MSQs with KEYs TIMES MSGGET DENIED
DS IPCQOMSGNIDS DS IPCQOMSGHIGHH20 DS IPCQOMSGFREE DS IPCQOMSGREVED DS IPCQOMSGREYED DS IPCQOMSGREJECTS DS IPCQOMSGQBYTES DS IPCQOMSGQMNUM DS	0F F F F F F F	MESSAGE QUEUES Maximum number MSQs allowed Most MSQs at one time Number MSQs available Number MSQs with Ipc_PRIVATE Number MSQs with KEYs TIMES MSGGET DENIED MAX BYTES PER QUEUE MAX NUMBER MESSAGES PER QUEUE
DS IPCQOMSGNIDS DS IPCQOMSGHIGHH20 DS IPCQOMSGFREE DS IPCQOMSGREIVATE DS IPCQOMSGREJECTS DS IPCQOMSGREJECTS DS IPCQOMSGQBYTES DS	0F F F F F F F F	MESSAGE QUEUES Maximum number MSQs allowed Most MSQs at one time Number MSQs available Number MSQs with Ipc_PRIVATE Number MSQs with KEYs TIMES MSGGET DENIED MAX BYTES PER QUEUE
IPCQOMSGNIDS DS IPCQOMSGHIGHH20 DS IPCQOMSGFREE DS IPCQOMSGPRIVATE DS IPCQOMSGREJECTS DS IPCQOMSGREJECTS DS IPCQOMSGQBYTES DS IPCQOMSGQMNUM DS IPCQOMSGNOALC DS DS	0F F F F F F F F F F F F F F F F F F F	MESSAGE QUEUES Maximum number MSQs allowed Most MSQs at one time Number MSQs available Number MSQs with Ipc_PRIVATE Number MSQs with KEYs TIMES MSGGET DENIED MAX BYTES PER QUEUE # MSGSNDS THAT RETURNED ENOMEM SEMAPHORE
IPCQOMSGNIDS DS IPCQOMSGHIGHH20 DS IPCQOMSGFREE DS IPCQOMSGFREVATE DS IPCQOMSGREJECTS DS IPCQOMSGREJECTS DS IPCQOMSGQBYTES DS IPCQOMSGQMNUM DS IPCQOMSGNOALC DS DS IPCQOSEMNIDS DS IPCQOSEMNIDS DS IPCQOSEMHIGHH20 DS	0 F F F F F F F F F F F F F F F F	MESSAGE QUEUES Maximum number MSQs allowed Most MSQs at one time Number MSQs available Number MSQs with Ipc_PRIVATE Number MSQs with KEYs TIMES MSGGET DENIED MAX BYTES PER QUEUE MAX NUMBER MESSAGES PER QUEUE # MSGSNDS THAT RETURNED ENOMEM SEMAPHORE Maximum number SEMs allowed Most SEMs at one time
IPCQOMSGNIDS DS IPCQOMSGHIGHH20 DS IPCQOMSGFREE DS IPCQOMSGFREE DS IPCQOMSGREYED DS IPCQOMSGREYED DS IPCQOMSGREYED DS IPCQOMSGQBYTES DS IPCQOMSGQMNUM DS IPCQOMSGNOALC DS DS IPCQOSEMNIDS DS IPCQOSEMNIDS DS IPCQOSEMHIGHH20 DS IPCQOSEMFREE DS IPCQOSEMFREE DS IPCQOSEMPRIVATE DS	0F F F F F F F F F F F F F F	MESSAGE QUEUES Maximum number MSQs allowed Most MSQs at one time Number MSQs available Number MSQs with Ipc_PRIVATE Number MSQs with KEYs TIMES MSGGET DENIED MAX BYTES PER QUEUE MAX NUMBER MESSAGES PER QUEUE # MSGSNDS THAT RETURNED ENOMEM SEMAPHORE Maximum number SEMs allowed Most SEMs at one time Number SEMs available Number SEMs with Ipc_PRIVATE
IPCQOMSGNIDS DS IPCQOMSGHIGHH20 DS IPCQOMSGFREE DS IPCQOMSGFREY DS IPCQOMSGREYED DS IPCQOMSGREYED DS IPCQOMSGREYED DS IPCQOMSGQBYTES DS IPCQOMSGQMNUM DS IPCQOMSGNOALC DS DS IPCQOSEMNIDS DS IPCQOSEMNIDS DS IPCQOSEMHIGHH20 DS IPCQOSEMFREE DS	0F F F F F F F F F F F F F F F F F F F F	MESSAGE QUEUES Maximum number MSQs allowed Most MSQs at one time Number MSQs available Number MSQs with Ipc_PRIVATE Number MSQs with KEYs TIMES MSGGET DENIED MAX BYTES PER QUEUE # MSGSNDS THAT RETURNED ENOMEM SEMAPHORE Maximum number SEMs allowed Most SEMs at one time Number SEMs available Number SEMs with Ipc_PRIVATE Number SEMs with KEYs TIMES SEMGET DENIED
DSIPCQOMSGNIDSDSIPCQOMSGHIGHH20DSIPCQOMSGFREEDSIPCQOMSGREIVATEDSIPCQOMSGREJECTSDSIPCQOMSGQBYTESDSIPCQOMSGQMNUMDSIPCQOMSGNOALCDSIPCQOSEMNIDSDSIPCQOSEMHIGHH20DSIPCQOSEMFREEDSIPCQOSEMFREEDSIPCQOSEMFREEDSIPCQOSEMFREEDSIPCQOSEMFREADSIPCQOSEMFREADSIPCQOSEMFREADSIPCQOSEMREYEDDSIPCQOSEMREYEDDSIPCQOSEMREYEDDSIPCQOSEMSDSIPCQOSEMSDSIPCQOSEMSDS	0 F F F F F F F F F F F F F F F F F F F	MESSAGE QUEUES Maximum number MSQs allowed Most MSQs at one time Number MSQs available Number MSQs with Ipc_PRIVATE Number MSQs with KEYs TIMES MSGGET DENIED MAX BYTES PER QUEUE MAX NUMBER MESSAGES PER QUEUE # MSGSNDS THAT RETURNED ENOMEM SEMAPHORE Maximum number SEMs allowed Most SEMs at one time Number SEMs available Number SEMs with Ipc_PRIVATE Number SEMs with KEYS TIMES SEMGET DENIED MAX NUMBER OF SEMAPHORES PER SET
IPCQOMSGNIDS DS IPCQOMSGNIDS DS IPCQOMSGRIGHED DS IPCQOMSGREE DS IPCQOMSGREYED DS IPCQOMSGREJECTS DS IPCQOMSGREJECTS DS IPCQOMSGQBYTES DS IPCQOMSGQMNUM DS IPCQOMSGNOALC DS DS IPCQOSEMNIDS DS IPCQOSEMHIGHH20 DS IPCQOSEMFREE DS IPCQOSEMFREE DS IPCQOSEMFREE DS IPCQOSEMREJECTS DS IPCQOSEMSUPS DS IPCQOSEMSNOPS DS IPCQOSEMSBYTES DS	0 F F F F F F F F F F F F F F F F F F F	MESSAGE QUEUES Maximum number MSQs allowed Most MSQs at one time Number MSQs available Number MSQs with Ipc_PRIVATE Number MSQs with KEYs TIMES MSGGET DENIED MAX BYTES PER QUEUE # MSGSNDS THAT RETURNED ENOMEM SEMAPHORE Maximum number SEMs allowed Most SEMs at one time Number SEMs available Number SEMs with Ipc_PRIVATE Number SEMs with Ipc_PRIVATE Number SEMs with Ipc_PRIVATE Number SEMs with KEYs TIMES SEMGET DENIED MAX NUMBER OF SEMAPHORES PER SET MAX NUMBER OPERATION IN SEMOP STORAGE LIMIT
IPCQOMSGNIDS DS IPCQOMSGNIDS DS IPCQOMSGFREE DS IPCQOMSGFREE DS IPCQOMSGREJECTS DS IPCQOMSGREJECTS DS IPCQOMSGQBYTES DS IPCQOMSGQBYTES DS IPCQOMSGNOALC DS IPCQOSEMNIDS DS IPCQOSEMNIDS DS IPCQOSEMFREE DS IPCQOSEMFREE DS IPCQOSEMFREE DS IPCQOSEMREJECTS DS IPCQOSEMREJECTS DS IPCQOSEMSNEMS DS IPCQOSEMSNEMS DS IPCQOSEMSNEMS DS IPCQOSEMSPTES DS IPCQOSEMCBYTES DS IPCQOSEMCBYTES DS	0 F F F F F F F F F F F F F F F F F F F	MESSAGE QUEUES Maximum number MSQs allowed Most MSQs at one time Number MSQs available Number MSQs with Ipc_PRIVATE Number MSQs with KEYs TIMES MSGGET DENIED MAX BYTES PER QUEUE # MSGSNDS THAT RETURNED ENOMEM SEMAPHORE Maximum number SEMs allowed Most SEMs at one time Number SEMs available Number SEMs with Ipc_PRIVATE Number SEMs with Ipc_PRIVATE Number SEMs with KEYs TIMES SEMGET DENIED MAX NUMBER OF SEMAPHORES PER SET MAX NUMBER OF SEMAPHORES PER SET MAX NUMBER OPERATION IN SEMOP STORAGE LIMIT STORAGE COUNT
IPCQOMSGNIDS DS IPCQOMSGNIDS DS IPCQOMSGHIGHH20 DS IPCQOMSGFREE DS IPCQOMSGREVATE DS IPCQOMSGREJECTS DS IPCQOMSGREJECTS DS IPCQOMSGQBYTES DS IPCQOMSGNOALC DS IPCQOSEMNIDS DS IPCQOSEMHIGHH20 DS IPCQOSEMFREE DS IPCQOSEMFREE DS IPCQOSEMFREE DS IPCQOSEMREVATE DS IPCQOSEMREVED DS IPCQOSEMSUPS DS IPCQOSEMSNOPS DS IPCQOSEMSBYTES DS IPCQOSEMCBYTES DS	0 6 7 8 7 8 7 8 7 8 7 8 7 8 7 8 7 8 7 8 7	MESSAGE QUEUES Maximum number MSQs allowed Most MSQs at one time Number MSQs available Number MSQs with Ipc_PRIVATE Number MSQs with KEYs TIMES MSGGET DENIED MAX BYTES PER QUEUE # MSGSNDS THAT RETURNED ENOMEM SEMAPHORE Maximum number SEMs allowed Most SEMs at one time Number SEMs with Ipc_PRIVATE Number SEMs with Ipc_PRIVATE Number SEMs with Ipc_PRIVATE Number SEMs with KEYs TIMES SEMGET DENIED MAX NUMBER OF SEMAPHORES PER SET MAX NUMBER OPERATION IN SEMOP STORAGE LIMIT STORAGE COUNT SHARED MEMORY Maximum number SHMs allowed
IPCQOMSGNIDS DS IPCQOMSGNIDS DS IPCQOMSGHIGHH20 DS IPCQOMSGFREE DS IPCQOMSGREVATE DS IPCQOMSGREJECTS DS IPCQOMSGQBYTES DS IPCQOMSGQBYTES DS IPCQOMSGNOALC DS IPCQOSEMNIDS DS IPCQOSEMFREE DS IPCQOSEMFREE DS IPCQOSEMFREE DS IPCQOSEMRIVATE DS IPCQOSEMREVATE DS IPCQOSEMREVED DS IPCQOSEMSNOPS DS IPCQOSEMSNOPS DS IPCQOSEMSBYTES DS IPCQOSEMCBYTES DS IPCQOSEMCBYTES DS IPCQOSEMCBYTES DS IPCQOSEMCBYTES DS IPCQOSEMCBYTES DS IPCQOSEMCBYTES DS IPCQOSEMMNIDS DS IPCQOSHMNIDS DS IPCQOSHMHIGHH20 DS	0 F F F F F F F F F F F F F F F F F F F	MESSAGE QUEUES Maximum number MSQs allowed Most MSQs at one time Number MSQs available Number MSQs with Ipc_PRIVATE Number MSQs with KEYs TIMES MSGGET DENIED MAX BYTES PER QUEUE MAX NUMBER MESSAGES PER QUEUE # MSGSNDS THAT RETURNED ENOMEM SEMAPHORE Maximum number SEMs allowed Most SEMs at one time Number SEMs with Ipc_PRIVATE Number SEMs with KEYs TIMES SEMGET DENIED MAX NUMBER OF SEMAPHORES PER SET MAX NUMBER SET SET MAX NUMBER SET SET MAX NUMBER SET SET MAX NUMER OF SET SET MAX SET
IPCQOMSGNIDS DS IPCQOMSGNIDS DS IPCQOMSGFREE DS IPCQOMSGFREE DS IPCQOMSGREJECTS DS IPCQOMSGREJECTS DS IPCQOMSGQBYTES DS IPCQOMSGQBYTES DS IPCQOMSGNOALC DS IPCQOSEMNIDS DS IPCQOSEMFICH20 DS IPCQOSEMFREE DS IPCQOSEMFREE DS IPCQOSEMREJECTS DS IPCQOSEMREJECTS DS IPCQOSEMREJECTS DS IPCQOSEMSNOPS DS IPCQOSEMSNOPS DS IPCQOSEMSUTES DS	0 F F F F F F F F F F F F F F F F F F F	MESSAGE QUEUES Maximum number MSQs allowed Most MSQs at one time Number MSQs available Number MSQs with Ipc_PRIVATE Number MSQs with KEYs TIMES MSGGET DENIED MAX BYTES PER QUEUE # MSGSNDS THAT RETURNED ENOMEM SEMAPHORE Maximum number SEMs allowed Most SEMs at one time Number SEMs with Ipc_PRIVATE Number SEMs with KEYs TIMES SEMGET DENIED MAX NUMBER OF SEMAPHORES PER SET MAX NUMBER OPERATION IN SEMOP STORAGE LIMIT STORAGE COUNT SHARED MEMORY Maximum number SHMs allowed Most SHMs at one time Number SHMs available Number SHMs with Ipc_PRIVATE
IPCQOMSGNIDS DS IPCQOMSGNIDS DS IPCQOMSGFREE DS IPCQOMSGFREA DS IPCQOMSGREYED DS IPCQOMSGREJECTS DS IPCQOMSGREJECTS DS IPCQOMSGNOALC DS IPCQOSEMNIDS DS IPCQOSEMNIDS DS IPCQOSEMFREE DS IPCQOSEMFREE DS IPCQOSEMREJECTS DS IPCQOSEMREJECTS DS IPCQOSEMSNOPS DS IPCQOSEMSNOPS DS IPCQOSEMSUTES DS IPCQUESTES DS IPCQUESTES DS IPCQUESTES DS IPCQUESTES DS I	0 F F F F F F F F F F F F F F F F F F F	MESSAGE QUEUES Maximum number MSQs allowed Most MSQs at one time Number MSQs available Number MSQs with Ipc_PRIVATE Number MSQs with KEYs TIMES MSGGET DENIED MAX BYTES PER QUEUE # MSGSNDS THAT RETURNED ENOMEM SEMAPHORE Maximum number SEMs allowed Most SEMs at one time Number SEMs with Ipc_PRIVATE Number SEMs with Ipc_PRIVATE Number SEMs with KEYs TIMES SEMGET DENIED MAX NUMBER OF SEMAPHORES PER SET MAX NUMBER OF SEMAPHORES PER SET MAX NUMBER OPERATION IN SEMOP STORAGE LIMIT STORAGE COUNT SHARED MEMORY Maximum number SHMs allowed Most SHMs at one time Number SHMs with Ipc_PRIVATE Number SHMs with Ipc_PRIVATE Number SHMs with Ipc_PRIVATE Number SHMs with Ipc_PRIVATE Number SHMS with KEYS TIMES SHMGET DENIED
IPCQOMSGNIDS DS IPCQOMSGNIDS DS IPCQOMSGRIGHIGH120 DS IPCQOMSGREE DS IPCQOMSGREVATE DS IPCQOMSGREJECTS DS IPCQOMSGREJECTS DS IPCQOMSGQBYTES DS IPCQOMSGQMNUM DS IPCQOMSGNOALC DS IPCQOSEMNIDS DS IPCQOSEMNIDS DS IPCQOSEMFREE DS IPCQOSEMFREE DS IPCQOSEMREYED DS IPCQOSEMREYED DS IPCQOSEMSNOPS DS IPCQOSEMSNOPS DS IPCQOSEMSBYTES DS IPCQOSHMENTATE DS IPCQOSHMENTATE DS IPCQOSHMEREE DS IPCQOSHMERED DS IPCQOSHMERES DS IPCQOSHMERES DS IPCQOSHMERES DS IPCQOSHMERES DS IPCQOSHMERES DS	0 F F F F F F F F F F F F F F F F F F F	MESSAGE QUEUES Maximum number MSQs allowed Most MSQs at one time Number MSQs available Number MSQs with Ipc_PRIVATE Number MSQs with KEYs TIMES MSGGET DENIED MAX BYTES PER QUEUE MAX NUMBER MESSAGES PER QUEUE # MSGSNDS THAT RETURNED ENOMEM SEMAPHORE Maximum number SEMs allowed Most SEMs at one time Number SEMs with Ipc_PRIVATE Number SEMs with KEYs TIMES SEMGET DENIED MAX NUMBER OF SEMAPHORES PER SET MAX NUMBER OF SEMAPHORES PER SEGMENT LIMIT MAX # PAGES PER SEGMENT LIMIT
IPCQOMSGNIDS DS IPCQOMSGNIDS DS IPCQOMSGFREE DS IPCQOMSGFREE DS IPCQOMSGREJECTS DS IPCQOMSGREJECTS DS IPCQOMSGQBYTES DS IPCQOMSGQBYTES DS IPCQOMSGNOALC DS IPCQOSEMNIDS DS IPCQOSEMNIDS DS IPCQOSEMFREE DS IPCQOSEMFREE DS IPCQOSEMREYED DS IPCQOSEMREYED DS IPCQOSEMSNOPS DS IPCQOSEMSDYTES DS IPCQOSEMSBYTES DS IPCQOSEMSBYT	0 F F F F F F F F F F F F F F F F F F F	MESSAGE QUEUES Maximum number MSQs allowed Most MSQs at one time Number MSQs available Number MSQs with Ipc_PRIVATE Number MSQs with KEYs TIMES MSGGET DENIED MAX BYTES PER QUEUE # MSGSNDS THAT RETURNED ENOMEM SEMAPHORE Maximum number SEMs allowed Most SEMs at one time Number SEMs with Ipc_PRIVATE Number SEMs with Ipc_PRIVATE Number SEMs with KEYs TIMES SEMGET DENIED MAX NUMBER OF SEMAPHORES PER SET MAX NUMBER OF SEMAPHORES PER SET MAX NUMBER OPERATION IN SEMOP STORAGE LIMIT STORAGE COUNT SHARED MEMORY Maximum number SHMs allowed Most SHMs at one time Number SHMs with Ipc_PRIVATE Number SHMS with KEYS TIMES SHMGET DENIED MAX # PAGES PER SYSTEM LIMIT
IPCQOMSGNIDS DS IPCQOMSGRIGHIGH20 DS IPCQOMSGFREE DS IPCQOMSGREJECTS DS IPCQOMSGREJECTS DS IPCQOMSGREJECTS DS IPCQOMSGQBYTES DS IPCQOMSGNOALC DS IPCQOSEMNIDS DS IPCQOSEMNIDS DS IPCQOSEMFREE DS IPCQOSEMFREE DS IPCQOSEMREJECTS DS IPCQOSEMREJECTS DS IPCQOSEMSNOPS DS IPCQOSEMSNOPS DS IPCQOSEMSUTES DS IPCQOSHMNIDS DS IPCQOSHMFREE DS IPCQOSHMPRIVATE DS IPCQOSHMPRIVATE DS IPCQOSHMPRIVATE DS IPCQOSHMPRIVATE DS IPCQOSHMREJECTS DS IPCQOSHMRES DS IPCQOSHMRES DS IPCQOSHMRES DS IPCQOSHMPAGES DS IPCQOSHMPAGES DS IPCQOSHMNEGS DS IPCQOSHMEDAGES DS IPCQOSHMSEGS DS IPCQOSHMSIGGEST DS	0 F F F F F F F F F F F F F F F F F F F	MESSAGE QUEUES Maximum number MSQs allowed Most MSQs at one time Number MSQs available Number MSQs with Ipc_PRIVATE Number MSQs with KEYs TIMES MSGGET DENIED MAX BYTES PER QUEUE MAX NUMBER MESSAGES PER QUEUE # MSGSNDS THAT RETURNED ENOMEM SEMAPHORE Maximum number SEMs allowed Most SEMs at one time Number SEMs with Ipc_PRIVATE Number SEMs with KEYs TIMES SEMGET DENIED MAX NUMBER OF SEMAPHORES PER SET MAX NUMBER OF SEMAPHORES PER SET MAX NUMBER OPERATION IN SEMOP STORAGE LIMIT STORAGE COUNT SHARED MEMORY Maximum number SHMs allowed Most SHMs at one time Number SHMs with Ipc_PRIVATE Number SHMS PRE PER SEGMENT LIMIT MAX # PAGES PER SEGMENT LIMIT MAX # SEGMENTS PER PROCESS LIMIT
IPCQOMSGNIDS DS IPCQOMSGRIGHIGH120 DS IPCQOMSGRIGHIGH120 DS IPCQOMSGREE DS IPCQOMSGREIVATE DS IPCQOMSGREJECTS DS IPCQOMSGREJECTS DS IPCQOMSGQBYTES DS IPCQOMSGQBYTES DS IPCQOSEMNIDS DS IPCQOSEMNIDS DS IPCQOSEMHIGH120 DS IPCQOSEMFREE DS IPCQOSEMFREE DS IPCQOSEMREYED DS IPCQOSEMSUPS DS IPCQOSHMAIGH120 DS IPCQOSHMEREE DS IPCQOSHMEYED DS IPCQOSHMEYED DS IPCQOSHMEYED DS IPCQOSHMEYED SS IPCQOSHMEYED SS IPCQOSHMEYED SS IPCQOSHMEYED SS IPCQOSHMESES DS IPCQOSHMESES DS	, 0	MESSAGE QUEUES Maximum number MSQs allowed Most MSQs at one time Number MSQs available Number MSQs with Ipc_PRIVATE Number MSQs with KEYs TIMES MSGGET DENIED MAX BYTES PER QUEUE # MSGSNDS THAT RETURNED ENOMEM SEMAPHORE Maximum number SEMs allowed Most SEMs at one time Number SEMs with Ipc_PRIVATE Number SEMs with Ipc_PRIVATE Number SEMs with KEYs TIMES SEMGET DENIED MAX NUMBER OF SEMAPHORES PER SET MAX NUMBER OF SEMAPHORES PER SET MAX NUMBER OPERATION IN SEMOP STORAGE LIMIT STORAGE COUNT SHARED MEMORY Maximum number SHMs allowed Most SHMs at one time Number SHMs available Number SHMs with Ipc_PRIVATE Number SHMS with Ipc_PRIVATE Number SHMS with KEYS TIMES SHMGET DENIED MAX # PAGES PER SYSTEM LIMIT MAX # PAGES PER SYSTEM LIMIT MAX # PAGES PER SEGMENT LIMIT MAX # PAGES PER SPORES LIMIT MAX # SEGMENTS PER PROCESS LIMIT CURRENT # BYTES SYSTEM WIDE
IPCQOMSGNIDS DS IPCQOMSGRIGHEE DS IPCQOMSGFREE DS IPCQOMSGREJECTS DS IPCQOMSGREJECTS DS IPCQOMSGREJECTS DS IPCQOMSGROALC DS IPCQOSEMNIDS DS IPCQOSEMNIDS DS IPCQOSEMHIGHH20 DS IPCQOSEMFREE DS IPCQOSEMREJECTS DS IPCQOSEMREJECTS DS IPCQOSEMSNOPS DS IPCQOSEMSNOPS DS IPCQOSEMSUTES DS IPCQOSHMRICHED SS IPCQOSHMETE DS IPCQOSHMETE DS IPCQUSHETE DS IPCQUSHETE DS IPCQUSHETE DS IPCQUSHETE DS IPC	, 0	MESSAGE QUEUES Maximum number MSQs allowed Most MSQs at one time Number MSQs available Number MSQs with Ipc_PRIVATE Number MSQs with KEYs TIMES MSGGET DENIED MAX BYTES PER QUEUE # MSGSNDS THAT RETURNED ENOMEM SEMAPHORE Maximum number SEMs allowed Most SEMs at one time Number SEMs available Number SEMs with Ipc_PRIVATE Number SEMs with KEYs TIMES SEMGET DENIED MAX NUMBER OF SEMAPHORES PER SET MAX SEMEONT SHARED MEMORY Maximum number SHMS allowed Most SHMS at one time Number SHMS with Ipc_PRIVATE Number SHMS with Ipc_PRIVATE Number SHMS with Ipc_PRIVATE Number SHMS WITH IDC_PRIVATE Number SHMS WITH KEYS TIMES SHMGET DENIED MAX # PAGES PER SYSTEM LIMIT MAX # PAGES PER SEGMENT LIMIT MAX # SEGMENTS PER PROCESS LIMIT CURRENT # BYTES SYSTEM WIDE LARGEST SEGMENT ALLOCATED

BPXYIPCQ

IPCQ#SEM	EQU	3	Retrieve	next
IPCQ#ALL	EQU	4	Retrieve	next
IPCO#OVER	EÕU	5	Retrieve	over
** BPXYIPCQ	End			

etrieve next semaphore set etrieve next member, all mechanisms etrieve overview

BPXYMNT — Map the File System Parameters for the mount Service



Purpose

Use the BPXYMNT macro to map file-system-specific parameters for the mount (BPX1MNT) callable services.

Parameters

label

is an optional assembler label for the statement.

DSECT=YES

creates a DSECT for the macro. This is the default. Addressability requires a USING statement and a register pointing to storage.

DSECT=NO

allocates space for the macro in the current DSECT or CSECT. In a reentrant program, DSECT=NO places the macro in the current DSECT, and addressability is accomplished without the individual USING statement required by DSECT=YES. In a nonreentrant program, DSECT=NO places the macro in the current CSECT, and addressability is obtained through the program base registers.

Usage Notes

1. The BPXYMNT mapping macro expands as follows:

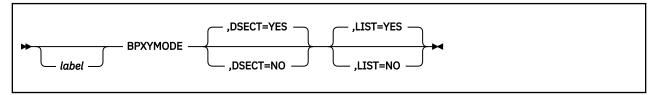
BPXYMNT	,	_	
MNT MNT_MAP_VERSION MNT_NETRC_FLAG MNT_NETRC MNT_NONETRC *	DSEC DC DS EQU EQU	AL2(MNTMAPVER)	Version number NETRC file usage flag
* MNT_TRANS_FLAG MNT_TRANS_LIST MNT_TRANS_ALL MNT_TRANS_NO *	EQU	XL1 0 1 2	Translation Flag Byte File Extension List translation Translate all file data Do not translate file data
^ MNT_TRANS_TABLE * *	DS	CL8	Translation table name X'000000000000000000000000000000000000
* MNT_ATTRCACHE MNT_ATTRCACHE_YES MNT_ATTRCACHE_NO *	EQU		Attribute caching
MNT_VERSION MNT_VERSION_NOT_SP MNT_VERSION_2 MNT_VERSION_3 *	DS EC EQ EQU EQU	2	Protocol Version to use.
* MNT_PROTOCOL MNT_PROTOCOL_TCP MNT_PROTOCOL_UDP *		XL1 0 1	Communication Protocol TCP UDP
MNT_PAD1	DS	XL1	Padding
* MNT_USER_LEN MNT_USER_PTR *	DS DS	F A(MNT_USERID)	Mount User ID Length Mount User ID
* MNT_PASSWD_LEN MNT_PASSWD_PTR	DS DS	F A(MNT_PASSWD)	Mount Password Length Mount Password

BPXYMNT

*

^ MNT_ATTRMAX *	DS	F	Maximum lifetime of cached attributes in seconds.
MNT_ATTRMAX_DEFAUL ⁻ MNT_READ_AHEAD *			Maximum number of disk blocks to read ahead
MNT_READ_AHEAD_DEF	AULT I	EQU 1	
MNT_RETRY *	DS	F	Number of times to resend to NFS server. Specify -1 to
* MNT_RETRY_DEFAULT *	EQU	3	retry forever.
MNT_TIMEOUT	DS	F	Time to wait for response from NFS server, in tenths of second.
MNT_TIMEOUT_DEFAUL ⁻	r equ	7	
MNT_PORT_ANY		XL6 MNTMAPVER02	Port any Pad to doubleword Current version
MNTMAPVER01 MNTMAPVER02	EQU EQU	2	Current version

BPXYMODE – Map Mode Constants



Purpose

Use the BPXYMODE macro to map the mode constants used by OpenExtensions callable services.

Parameters

label

is an optional assembler label for the statement.

DSECT=YES

creates a DSECT for the macro. This is the default. Addressability requires a USING statement and a register pointing to storage.

DSECT=NO

allocates space for the macro in the current DSECT or CSECT. In a reentrant program, DSECT=NO places the macro in the current DSECT, and addressability is accomplished without the individual USING statement required by DSECT=YES. In a nonreentrant program, DSECT=NO places the macro in the current CSECT, and addressability is obtained through the program base registers.

LIST=YES

causes the expansion of the macro to appear in the listing. This is the default.

LIST=NO

removes the macro expansion from the listing.

Usage Notes

1. The PRINT OFF assembler statement overrides LIST=YES.

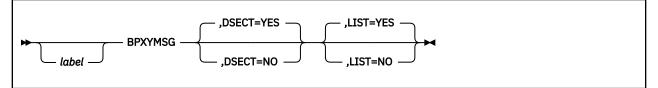
2. The BPXYMODE mapping macro expands as follows:

S_MODEDSECT DS*DSBS_TYPEDSB*S_SUBTYPEDS*DSBS_SUBTYPEDSBS_MODE2DSBS_RES02DS0BL4Reserved for IBM use Set ID flagsS_ISUIDEQUX'08'Set user ID on executionS_ISGIDEQUX'02'Keep loaded executable in storage (sticky bit) Owner flags*S_IRWXU1EQUS_IRUSREQU*SS_IRWXU2EQUY'01'All permissions for user - part IS_IRWXU2EQUS_IRWXU2EQUS_IRWXU2EQUS_IRWXU2EQUS_IRWXU2EQUS_IRWXU2EQUS_IRWXU2EQUS_IRWXGEQUX'38'All permission for user - Part IIS_IRWXGEQUX'38'All permissions for group	BPXYMODE	,		
S_TYPEDSBFile types, mapped by BPXYFTYP Flag bytes*DSBSubtype for external links*S_RES02DSBFlag byte 2S_RES02DS0BL4Reserved for IBM use Set ID flags*S_ISUIDEQUX'08' Set user ID on executionS_ISGIDEQUX'04' Set group ID on executionS_ISVTXEQUX'04' Set group ID on executionS_ISVTXEQUX'02' Keep loaded executable in storage (sticky bit) Owner flags*S_IRWXU1EQUX'01' All permissions for user - part IS_IRUSREQUX'00' All permission for user - Part IIS_IRWXU2EQUX'C0' All permission for user - Part IIS_IRUSREQUX'80' Write permission*EQUX'40' Search (if a directory) or execute (otherwise) permission*Group flagsS_IRWXGEQUX'38' All permissions for group	S_MODE	DSECT DS		
S_SUBTYPEDSBSubtype for external links*S_MODE2DSBFlag byte 2S_RES02DSOBL4Reserved for IBM use*Set ID flagsS_ISUIDEQUX'08' Set user ID on executionS_ISGIDEQUX'04' Set group ID on executionS_ISVTXEQUX'02' Keep loaded executable in storage (sticky bit) Owner flags*EQUX'01' All permissions for user - part IS_IRUSREQUX'01' Read permission*SSS_IRWXU2EQUX'C0' All permissions for user - Part IIS_IRUSREQUX'80' Write permission*EQUX'40' Search (if a directory) or execute (otherwise) permission*Group flagsS_IRWXGEQUX'38' All permissions for group	S_TYPE	DS	В	
S_MODE2DSBFlag byte 2S_RES02DS0BL4Reserved for IBM use Set ID flags*EQUX'08'Set user ID on executionS_ISGIDEQUX'04'Set group ID on executionS_ISVTXEQUX'02'Keep loaded executable in storage (sticky bit) Owner flags*EQUX'01'All permissions for user - part IS_IRUXU1EQUX'01'Read permission*S_MODE3DSBFlag byte 3 Owner flags - continued\$_IRWXU2EQUX'C0'All permissions for user - Part IIS_INUSREQUX'80'Write permission\$_IXUSREQUX'40'Search (if a directory) or execute (otherwise) permission Group flags*Group flagsEQUX'38'\$_IRWXGEQUX'38'All permissions for group	S_SUBTYPE	DS	В	
S_ISUIDEQUX'08'Set user ID on executionS_ISGIDEQUX'04'Set group ID on executionS_ISVTXEQUX'02'Keep loaded executable in storage (sticky bit)*Owner flagsS_IRWXU1EQUX'01'All permissions for user - part IS_IRUSREQUYY'01'Read permission*Owner flags - continuedS_IRWXU2EQUY'C0'All permissions for user - Part IIS_IRUSREQUY'C0'All permissionS_IRUSREQUY'80'Write permissionS_IXUSREQUY'40'Search (if a directory) or execute (otherwise) permission*Group flagsS_IRWXGEQUY'38'All permissions for group	S_MODE2 S_RES02			Reserved for IBM use
S_IRWXU1EQUX'01'All permissions for user - part IS_IRUSREQUX'01'Read permission*S_MODE3DSBFlag byte 3*Owner flags - continuedS_IRWXU2EQUX'C0'All permissions for user - Part IIS_IWUSREQUX'C0'All permissionS_IXUSREQUX'80'Write permissionS_IXUSREQUX'40'Search (if a directory) or*cxecute (otherwise) permission*Group flagsS_IRWXGEQUX'38'	S_ISUID S_ISGID S_ISVTX	EQŪ	X'04'	Set user ID on execution Set group ID on execution Keep loaded executable in storage (sticky bit)
S_MODE3DSBFlag byte 3 Owner flags - continuedS_IRWXU2EQUX'CO'All permissions for user - Part IIS_IWUSREQUX'80'Write permissionS_IXUSREQUX'40'Search (if a directory) or execute (otherwise) permission*Group flagsS_IRWXGEQUX'38'	S_IRWXU1 S_IRUSR			All permissions for user - part I
S_IRWXU2EQUX'C0'All permissions for user - Part IIS_IWUSREQUX'80'Write permissionS_IXUSREQUX'40'Search (if a directory) or*execute (otherwise) permission*Group flagsS_IRWXGEQUX'38'All permissions for group	S_MODE3	DS	В	
S_IRWXG EQU X'38' All permissions for group	S_IRWXU2 S_IWUSR S_IXUSR *	EQŪ	X'80'	All permissions for user - Part II Write permission Search (if a directory) or execute (otherwise) permission
S_IRGRP EQU X'20' Read permission			X'38' X'20'	

BPXYMODE

S_IWGRP	EQU	X'10'	Write permission
S_IXGRP	EQŪ	X'08'	Search (if a directory) or
*			execute (otherwise) permission
*			Other flags
S_IRWXO	EQU	X'07'	All permissions for other
S_IROTH	EQU	X'04'	Read permission
S_IWOTH	EQU	X'02'	Write permission
SIXOTH	EÕU	X'01'	Search (if a directory) or
*	•		execute (otherwise) permission
S MODE#LENGTH	EQU	*-S MO	DE Length this structure
-	-	_	0

BPXYMSG – Map Interprocess Communications Message Queues



Purpose

Use the BPXYMSG macro to map the data structures and constants for the OpenExtensionscallable services that create and control interprocess communications message queues.

Parameters

label

is an optional assembler label for the statement.

DSECT=YES

creates a DSECT for the macro. This is the default. Addressability requires a USING statement and a register pointing to storage.

DSECT=NO

allocates space for the macro in the current DSECT or CSECT. In a reentrant program, DSECT=NO places the macro in the current DSECT, and addressability is accomplished without the individual USING statement required by DSECT=YES. In a nonreentrant program, DSECT=NO places the macro in the current CSECT, and addressability is obtained through the program base registers.

LIST=YES

causes the expansion of the macro to appear in the listing. This is the default.

LIST=NO

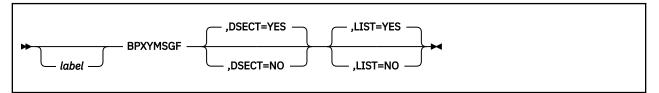
removes the macro expansion from the listing.

- 1. The PRINT OFF assembler statement overrides LIST=YES.
- 2. The MSGBUF DSECT is generated with either DSECT=YES or DSECT=NO. If you specify DSECT=NO, you may need an additional DSECT or CSECT statement to return to the current DSECT or CSECT.
- 3. The BPXYMSG macro expands as follows:

BPXYMSG	,		
** BPXYMSG: Interpro	cess Co	ommunic	ation Message Queue Structure
** Used By: msgctl			
MSQID_DS	DSECT		message queue structure
	DS		#LENGTH) Mapped by BPXYIPCP
	DS		<pre># of messages on queue</pre>
MSG_QBYTES	DS	F	max bytes allowed on queue
MSG_LSPID	DS	F F	process ID of last msgsnd()
MSG_LRPID	DS	F	process ID of last msgrcv()
MSG_STIME	DS	F F	time of last msgsnd()
MSG_RTIME	DS	F	time of last msgrcv()
	DS		time of last change get/ctl
			DS Length of this DSECT
MSGBUF	DSECT		Message buffer - msgsnd, msgrcv
MSG_TYPE_		F	
MSG_MTEXT		CL100	
MSGB#LENGTH			Length of this DSECT
MSGXBUF	DSECT	<u>,</u>	Message buffer - msgxrcv
MSGX_MTIME	DS	F	time message sent
MSGX_UID	DS	F F F	sender's effective UID
MSGX_GID	DS	F	sender's effective GID
MSGX_PID	DS	F	
MSGX_TYPE		F	
MSGX_MTEXT	DS	CL100	Message text

MSGX#LENGTHEQU *-MSGXBUF Length of this DSECT* Flag bits - msgrcv (also IPC_NOWAITMSG_NOERROREQU 4MSG_INFOEQU 8Use MSGXBUF not MSGBUF format** BPXYMSG End

BPXYMSGF — Map the Message Flags



Purpose

Use the BPXYMSGF macro to map the message flags used by the send (BPX1SND), recv (BPX1RCV), sendto (BPX1STO), recvfrom (BPX1RFM), sendmsg (BPX2SMS), and recvmsg (BPX2RMS) callable services.

Parameters

label

is an optional assembler label for the statement.

DSECT=YES

creates a DSECT for the macro. This is the default. Addressability requires a USING statement and a register pointing to storage.

DSECT=NO

allocates space for the macro in the current DSECT or CSECT. In a reentrant program, DSECT=NO places the macro in the current DSECT, and addressability is accomplished without the individual USING statement required by DSECT=YES. In a nonreentrant program, DSECT=NO places the macro in the current CSECT, and addressability is obtained through the program base registers.

LIST=YES

causes the expansion of the macro to appear in the listing. This is the default.

LIST=NO

removes the macro expansion from the listing.

Usage Notes

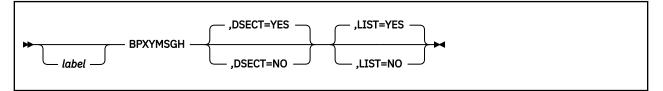
1. The PRINT OFF assembler statement overrides LIST=YES.

2. The BPXYMSGF macro expands as follows:

BPXYMSGF ,			
<pre>** BPXYMSGF: Socket ** Used By: FCT OPN</pre>		flags	
MSG_FLAGS	DSECT	,	
MSG_FLAGS1	DS	B	I_flags - byte 1
MSGFHIGH *	EQU	X'80'	DO NOT USE THIS BIT! MSG FLAGS must never be < 0
MSG_ACK_GEN	EQU	X'40'	Generate a UDP 'ACK packet'
*			automatically to the originator
*			if an incoming UDP packet arrives
MSG_ACK_TIMEOUT	EQU	X'20'	The caller expects an incoming UDP
*			packet within the "standard ACK time interval". Return to caller
*			with an EINTR return code if no
*			incoming UDP packet arrives within this time interval.
MSG ACK EXPECTED	EQU	X'10'	(Used along with MSG ACK TIMEOUT)
*			The incoming packet is expected to
*			be an ACK. If the ACK arrives, the caller does not need to be
*			activated to process it.
*			Instead, the protocol will just cancel the timeout and let the
*			application wait for the real data

to arrive. MSG_FLAGS2 DS В MSG_flags - byte 2 MSG_FLAGS3 MSG_EOF MSG_FLAGS4 MSG_flags - byte 3 Close after send MSG_flags - byte 4 Wait until all data returned DS B X'80' B X'40' X'20' X'10' X'08' X'04' X'04' X'01' В EQU DS EQU EQU EQU EQU EQU EQU EQU MSG_FLAGS4 MSG_WAITALL MSG_CTRUNC MSG_TRUNC MSG_EOR MSG_DONTROUTE MSG_PEEK MSG_OOB MSG#LENGTH ** BPXYMSGE_En Control data truncated Normal data truncated Terminate a record Send without network routing X'02' Peek at incoming data X'01' Receive out of band data *-MSG_FLAGS Length of this structure EQU EQU ** BPXYMSGF End

BPXYMSGH – Map the Message Headers



Purpose

Use the BPXYMSGH macro to map the message headers used by the sendmsg (BPX2SMS) and recvmsg (BPX2RMS) callable services.

Parameters

label

is an optional assembler label for the statement.

DSECT=YES

creates a DSECT for the macro. This is the default. Addressability requires a USING statement and a register pointing to storage.

DSECT=NO

allocates space for the macro in the current DSECT or CSECT. In a reentrant program, DSECT=NO places the macro in the current DSECT, and addressability is accomplished without the individual USING statement required by DSECT=YES. In a nonreentrant program, DSECT=NO places the macro in the current CSECT, and addressability is obtained through the program base registers.

LIST=YES

causes the expansion of the macro to appear in the listing. This is the default.

LIST=NO

removes the macro expansion from the listing.

Usage Notes

1. The PRINT OFF assembler statement overrides LIST=YES.

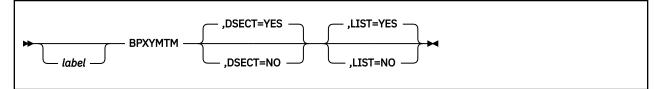
2. The BPXYMSGH macro expands as follows:

BPXYMSGH ** BPXYMSGH: MSGH sy ** Used By: SendMsg MSGH		vMsg	ucture
MSGHBEGIN *	DSECT	, OD	
MSGHNAMEPTR *	DS	A(0)	Pointer to a structure that contains the recipient's address.
MSGHNAMELEN	DS	F'0'	Buffer length.
MSGHIOVPTR	DS	A(0)	Pointer to an array of IOVEC buffers.
MSGHIOVNUM	DS	F'0'	Number of elements in IOVEC array.
MSGHCONTROLPTR	DS	0AL4	Pointer to ancillary data buffer
MSGHACCRIGHTSPTR	DS	A(0)	Pointer to access rights buffer.
MSGHCONTROLLEN	DS	0FL4	Length of ancillary data buffer
MSGHACCRIGHTSLEN	DS	F'0' F'0'	Access rights buffer length.
MSGHFLAGS *	DS	F	Output flags on received message
* Constants			
* CONSEALLS			
MSGH#LENGTH	EQU	*-MSGH	Length of MsgH
* CMSGPTR *	DS	A(0)	CMsg pointer
* CMSGHDR	DSECT		
CMSGLEN	DSLCT	, F'0'	Length, including header
CMSGLEVEL	DS		Level
CMSGTYPE	DS	F'0'	Туре
	-		

BPXYMSGH

CMSGDATA DS 0C Data
*
*
Constants
*
SCM_RIGHTS EQU 1 Access Rights
*
** BPXYMSGH End

BPXYMTM — Map the Modes for the mount and umount Services



Purpose

Use the BPXYMTM macro to map the modes for the mount (BPX1MNT) and umount (BPX1UMT) callable services.

Parameters

label

is an optional assembler label for the statement.

DSECT=YES

creates a DSECT for the macro. This is the default. Addressability requires a USING statement and a register pointing to storage.

DSECT=NO

allocates space for the macro in the current DSECT or CSECT. In a reentrant program, DSECT=NO places the macro in the current DSECT, and addressability is accomplished without the individual USING statement required by DSECT=YES. In a nonreentrant program, DSECT=NO places the macro in the current CSECT, and addressability is obtained through the program base registers.

LIST=YES

causes the expansion of the macro to appear in the listing. This is the default.

LIST=NO

removes the macro expansion from the listing.

Usage Notes

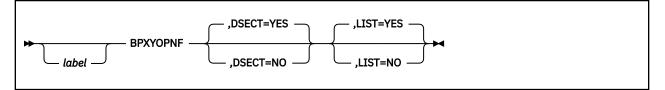
1. The PRINT OFF assembler statement overrides LIST=YES.

2. The BPXYMTM mapping macro expands as follows:

BPXYMTM	,		
MTM MTM1 MTMR0 MTMRDWR MTM1RES20 MTMUMOUNT * * * * * MTM1RES08 MTM1RES04 MTM1RES04 MTM1RES04 MTM1RES01 MTM1RES01 MTM2 MTM2RES00 MTM2RES40 MTM2RES20 MTM2RES10 MTM2RES10 MTM2RES08	DSECT DS EQU EQU	B X'80' X'40' X'20' X'10' X'10' X'04' X'04' X'04' X'02' X'01' B X'80' X'20' X'20' X'20' X'10'	Mount file set read/write Must not be used This is a normal unmount request. If no one is using any of the files in the named filesystem, the unmount is done. Otherwise, the request is rejected. Must not be used Must not be used Must not be used Flag byte 2 Must not be used Must not be used
MTM2RES08 MTM2RES04	EQU EQU	X'08' X'04'	
MTM2RES02 MTM2RES01 MTM3 MTM3RES80 MTM3RES80	EQU EQU DS EQU EQU	X'04 X'02' X'01' B X'80' X'80'	Must not be used Must not be used Flag byte 3 - Reserved for IBM use

MTM4DSBFlag byte 4 - Reserved for IBM useMTM#LENGTHEQU*-MTM Length of this structure

BPXYOPNF — Map Flag Values for the open and fcntl Services



Purpose

Use the BPXYOPNF macro to map flag values for the open (BPX1OPN) and fcntl (BPX1FCT) callable services.

Parameters

label

is an optional assembler label for the statement.

DSECT=YES

creates a DSECT for the macro. This is the default. Addressability requires a USING statement and a register pointing to storage.

DSECT=NO

allocates space for the macro in the current DSECT or CSECT. In a reentrant program, DSECT=NO places the macro in the current DSECT, and addressability is accomplished without the individual USING statement required by DSECT=YES. In a nonreentrant program, DSECT=NO places the macro in the current CSECT, and addressability is obtained through the program base registers.

LIST=YES

causes the expansion of the macro to appear in the listing. This is the default.

LIST=NO

removes the macro expansion from the listing.

Usage Notes

1. The PRINT OFF assembler statement overrides LIST=YES.

2. The BPXYOPNF mapping macro expands as follows:

BPXYOPNF	,		
0_FLAGS	DSECT		· · · · · ·
0_FLAGS1	DS		Open flags - byte 1
OPNFHIGH *	EQU	X'80'	DO NOT USE THIS BIT! O FLAGS must never be < 0
0 FLAGS2	DS	В	Open flags - byte 2
OPNFEXEC	EQU	X'80'	Execute access requested -
*	-1-		authorization required for use
0_FLAGS3	DS	В	Open flags - byte 3
O_ASYNCSIG	EQU	X'02'	An asynchronous signal may occur
0_SYNC	EQU	X'01'	Force synchronous updates
O_FLAGS4 O_CREXCL	DS EQU	B X'CO'	Open flags - byte 4 Create file only if non-existent
0 CREAT	EQU	X'80'	Create file
0 EXCL	EQU	X'40'	Exclusive flag
0_NOCTTY	ĒŲŪ	X'20'	Not a controlling terminal
0_TRUNC	EQŪ	X'10'	Truncate flag
O_APPEND	EQU	X'08'	Set offset to EOF on write
O_NONBLOCK	EQU	X'04'	Don't block this file
O_RDWR	EQU	X'03'	Open for Read and Write
O_RDONLY O WRONLY	EQU EQU	X'02' X'01'	Open for Read Only Open for Write Only
O ACCMODE	EQU	X'01 X'03'	Mask for file access modes
0 GETFL	EQU	X'0F'	Mask for file access modes and
*			file status flags together
OPNF#LENGTH	EQU	*-0_FL	AGS Length of this structure

BPXYPCF — Map Command Values for the pathconf and fpathconf Services



Purpose

Use the BPXYPCF macro to map the command values for the pathconf (BPX1PCF) and fpathconf (BPX1FPC) callable services.

Parameters

label

is an optional assembler label for the statement.

LIST=YES

causes the expansion of the macro to appear in the listing. This is the default.

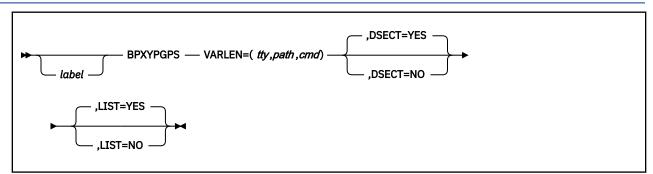
LIST=NO

removes the macro expansion from the listing.

- 1. The DSECT= parameter is allowed but ignored.
- 2. The PRINT OFF assembler statement overrides LIST=YES.
- 3. The BPXYPCF mapping macro expands as follows:

BPXYPCF	,	
PC_CHOWN_RESTRICTED	EQU 1	_POSIX_CHOWN_RESTRICTED option
PC_LINK_MAX	EQU 2	LINK_MAX option
PC_MAX_CANON	EQU 3	_POSIX_MAX_CANON option
PC_MAX_INPUT	EQU 4	_POSIX_MAX_INPUT option
PC_NAME_MAX	EQU 5	NAME_MAX option
PC_NO_TRUNC	EQU 6	_POSIX_NO_TRUNC option
PC_PATH_MAX	EQU 7	PATH_MAX option
PC PIPE BUF	EQU 8	PIPE BUF option
PC_VDISĀBLE	EQU 9	_POSIX_VDISABLE option

BPXYPGPS — Map the Response Structure for the w_getpsent Service



Purpose

Use the BPXYPGPS macro to map the response structure for the w_getpsent (BPX1GPS) callable service.

Parameters

label

is an optional assembler label for the statement.

VARLEN=(*tty*,*path*,*cmd*)

describes the number of bytes needed to map:

- The controlling TTY name and its length
- The path name and its length
- The command and its length

If a parameter is omitted, it defaults to the maximum (1028 bytes). Specify 0 if the associated field is not needed.

DSECT=YES

creates a DSECT for the macro. This is the default. Addressability requires a USING statement and a register pointing to storage.

DSECT=NO

allocates space for the macro in the current DSECT or CSECT. In a reentrant program, DSECT=NO places the macro in the current DSECT, and addressability is accomplished without the individual USING statement required by DSECT=YES. In a nonreentrant program, DSECT=NO places the macro in the current CSECT, and addressability is obtained through the program base registers.

LIST=YES

causes the expansion of the macro to appear in the listing. This is the default.

LIST=NO

removes the macro expansion from the listing.

Usage Notes

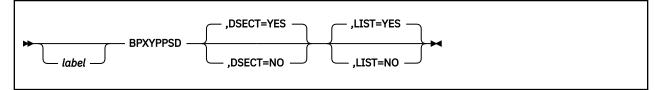
1. The PRINT OFF assembler statement overrides LIST=YES.

2. The BPXYPGPS macro expands as follows:

BPXYPGPS PGPS	VARLEN DSECT	=(1028,10	928,1028)
PGPSSTATUS0	DS	, B	CMS status
PGPSSWAP	EQU	X'80'	Swapped out
*	EQU	X'7F'	Not used
PGPSSTATUS1	DS	В	Process status
PGPSSTOPPED	EQU	X'80'	Stopped process

PGPSTRACE PGPSMULTHREAD PGPSPTHREAD * PGPSSTATUS2 PGPSLENERR * PGPSSTATUS3 * * PGPSSTATUS3 * * PGPSZOMBIE PGPSCHILD PGPSFORK PGPSSLEEP PGPSWAITC PGPSWAITC PGPSWAITC PGPSWAITC PGPSWAITC PGPSWAITC PGPSRUN PGPSPID PGPSFOID PGPSFOID PGPSFOID PGPSFOID PGPSEUID PGPSEUID PGPSEUID PGPSEGID PGPSSGID PGPSSGID PGPSSGID PGPSSGID PGPSSGID PGPSSGID PGPSSGID PGPSSTIZE PGPSSTARTTIME PGPSCONTTYBLEN PGPSCONTTYBLEN PGPSCMDTR PGPSCONTTYDIA PGPSCONTTYDIA PGPSCONTTYDIA PGPSCONTTYDIA PGPSCONTTYDIA PGPSCONTTYBLEN PGPSCONTTYLEN PGPSPATHLEN PGPSPATHLEN	DS DS DS DS DS DS	PGPSPTHREA C'Z' C'W' C'S' C'C' C'F' C'K' C'R' F F F F F F F F F F F F F F F F F F	L'PGPSCMDBUF BUF) ->PGPSCMDBUF Length of this structure
PGPSPATH			Pathname
PGPSCMDBUF	DS	0CL1028	Command Len+Buf
PGPSCMDLEN	DS	FL4	Length Command returned
PGPSCMD	DS	CL1024	Command
PGPS#STORAGE	EQU	*-PGPS	Length, total area used

BPXYPPSD — Map the Signal Delivery Data Structure



Purpose

Use the BPXYPPSD macro to map the signal delivery data structure passed to a signal interface routine (SIR) by OpenExtensions callable services.

Parameters

label

is an optional assembler label for the statement.

DSECT=YES

creates a DSECT for the macro. This is the default. Addressability requires a USING statement and a register pointing to storage.

DSECT=NO

allocates space for the macro in the current DSECT or CSECT. In a reentrant program, DSECT=NO places the macro in the current DSECT, and addressability is accomplished without the individual USING statement required by DSECT=YES. In a nonreentrant program, DSECT=NO places the macro in the current CSECT, and addressability is obtained through the program base registers.

LIST=YES

causes the expansion of the macro to appear in the listing. This is the default.

LIST=NO

removes the macro expansion from the listing.

Usage Notes

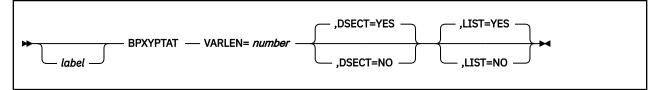
1. The PRINT OFF assembler statement overrides LIST=YES.

2. The BPXYPPSD mapping macro expands as follows:

BPXYPPSD PPSDID PPSDJ#ID PPSDSP PPSDJ#SP PPSDLEN *	DS	Ć'PPSD' C'PPSD' FL1 230	Control Block Acronym
 * PpsdSIRParms i * signal interfa * address of Pps * PpsdAddrPpsd c 	s used ce rou dSIRPa ontain	to set u tine (SIR rms field s the add	<pre>************************************</pre>
PPSDSIRPARMS PPSDADDRPPSD PPSDSIRPARMEND	DS DC EQU DS	0A A(PPSD) X'80' F	SIR Parameters Pointer to the top of the Ppsd End of Parameters flag set on Reserved for IBM use
PPSDSIGNUM	DS DS		Signal number Reserved for IBM use
PPSDACTION * PPSDFLAGS PPSDASYNC PPSDDUMP	DS EQU EQU DS	B 4 5 8 X'80' X'80' X'40'	Action for this signal catch SIR determines X'0F' Reserved for IBM use Signal is asynchronous Dump for terminating signals

PPSDPTHREADKILL PPSDTHISTHREADGEN	EQU EQU	X'20' X'10'	Signal sent via BPX1PTK Sending=Receiving thread
PPSDSAHANDLER PPSDSAMASK	DS DS	A XL8	Addr of catcher function Signal mask to be used during
*	20	120	handler execution
PPSDSAFLAGS	DS	XL4	X'3FFFFFFF' Reserved for IBM use
PPSDNOCLDSTOP	EQU	X'80'	Do not generate SIGCHLD on stops
PPSDOLDSTYLE	EQU	X'40'	Signal defined by signal function
PPSDCURRENTMASK	DS	XL8	Current signal mask
PPSDSIR	DS	A	Addr Signal interrupt routine
PPSDUSERDATA	DS	A	User data field
PPSDGENREGS	DS	CL64	Users general regs at interrupt
PPSDPSW	DS	XL8	Users PSW
PPSDARREGS	DS	16F	Users AR regs
PPSDKILDATA	DS	FL2	User specified data on BPX1KIL
PPSDKILOPTS	DS	XL2	X'7FFF' Reserved for IBM use
*			User specified options on BPX1KIL
PPSDPTBYPASS	EQU	X'80'	Reserved
PPSDEND	DS	ΘD	End of PPSD on double word
PPSD#LENGTH	EQU	*-PPSD	Length of this structure

BPXYPTAT — Map Attributes for the pthread_create Service



Purpose

Use the BPXYPTAT macro to map the attributes for the pthread_create (BPX1PTC) callable service.

Parameters

label

is an optional assembler label for the statement.

VARLEN=number

defines the number of bytes set aside to define the pthread attributes.

DSECT=YES

creates a DSECT for the macro. This is the default. Addressability requires a USING statement and a register pointing to storage.

DSECT=NO

allocates space for the macro in the current DSECT or CSECT. In a reentrant program, DSECT=NO places the macro in the current DSECT, and addressability is accomplished without the individual USING statement required by DSECT=YES. In a nonreentrant program, DSECT=NO places the macro in the current CSECT, and addressability is obtained through the program base registers.

LIST=YES

causes the expansion of the macro to appear in the listing. This is the default.

LIST=NO

removes the macro expansion from the listing.

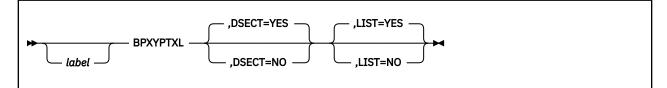
Usage Notes

1. The PRINT OFF assembler statement overrides LIST=YES.

2. The BPXYPTAT mapping macro expands as follows:

BPXYPTAT	VARLEN	=1024
PTAT	DSECT	1
PTATEYE	DC	C'BPXYPTAT' Eye Catcher
PTATLENGTH	DC	A(PTAT#LENGTH) Length of PTAT
PTATSYSOFFSET	DC	A(PTATSYSOFFVAL) Offset of SYSATTRS
PTATSYSLENGTH	DC	A(PTATSYSLENVAL) Length of SYSATTRS
PTATUSEROFFSET	DC	A(PTATUSEROFFVAL) Offset of USERATTRS
PTATUSERLENGTH	DC	A(L'PTATUSERATTRS) Length of USERATTRS
PTATSYSOFFVAL	EQU	*-PTAT Offset value of System Attribute Area
PTATSYSATTRS	DS	OF System attributes
PTATDETACHSTATE	DS	F Detach State of thread to be created:
PTATUNDETACHED	EQU	0 1
PTATDETACHED	EQU	
PTATWEIGHT	DS	F Weight of thread to be created:
PTATHEAVY	EQU	0
PTATMEDIUM	EQU	1
PTATSYNCTYPE	DS	F Synchronous processing type of thread:
PTATSYNCHRONOUS	EQU	0
	DS	CL32 Reserved for IBM use
PTATSYSLENVAL	EQU	*-PTATSYSATTRS Length of System Attributes
PTATUSEROFFVAL	EQU	*-PTAT Offset of user attribute area
PTATUSERATTRS	DŠ	CL1024 User attributes area
PTAT#LENGTH	EQU	*-PTAT Length of this structure
	-	-

BPXYPTXL — Map the Parameter List for the pthread_exit_and_get Service



Purpose

Use the BPXYPTXL macro to map the parameter list returned by the pthread_exit_and_get (BPX1PTX) callable service.

Parameters

label

is an optional assembler label for the statement.

DSECT=YES

creates a DSECT for the macro. This is the default. Addressability requires a USING statement and a register pointing to storage.

DSECT=NO

allocates space for the macro in the current DSECT or CSECT. In a reentrant program, DSECT=NO places the macro in the current DSECT, and addressability is accomplished without the individual USING statement required by DSECT=YES. In a nonreentrant program, DSECT=NO places the macro in the current CSECT, and addressability is obtained through the program base registers.

LIST=YES

causes the expansion of the macro to appear in the listing. This is the default.

LIST=NO

removes the macro expansion from the listing.

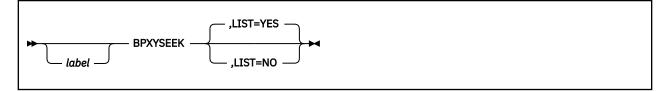
Usage Notes

1. The PRINT OFF assembler statement overrides LIST=YES.

2. The BPXYPTXL mapping macro expands as follows:

BPXYPTXL	,		
PTXL	DSECT	,	Parameter List returned by BPX1PTX
PTXLWORKAREAPTR	DS	Α	Pointer to User Work Area
PTXLATTRIBUTEPTR	DS	Α	Pointer to User Attributes
PTXLTHIDPTR	DS	Α	Pointer to Thread ID
PTXLSTATUSPTR	DS	Α	Pointer to Thread Run Status
PTXL#LENGTH	EQU	*-PTX	L
PTXLRS	DSECT	,	Thread Run Status
	DS	0F	
PTXLRSFLAGS	DS	0BL4	Thread Run Status Flags
PTXLRSFLAGS0	DS	В	1st byte
PTXLRSREADY	EQU	X'80'	Thread is ready to run
PTXLRSFLAGS1	DS	В	2nd byte
PTXLRSFLAGS2	DS	В	3rd byte
PTXLRSFLAGS3	DS	В	4th byte
PTXLRS#LENGTH	EQU	*-PTX	LRS

BPXYSEEK — Map Constants for the lseek Service



Purpose

Use the BPXYSEEK macro to map the constants used by the lseek (BPX1LSK) callable service.

Parameters

label

is an optional assembler label for the statement.

LIST=YES

causes the expansion of the macro to appear in the listing. This is the default.

LIST=NO

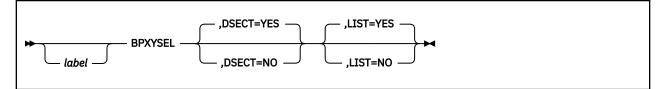
removes the macro expansion from the listing.

Usage Notes

- 1. The DSECT= parameter is allowed but ignored.
- 2. The PRINT OFF assembler statement overrides LIST=YES.
- 3. The BPXYSEEK mapping macro expands as follows:

BPXYSEEK	,		
SEEK SET	EQU	0	Set file offset to offset
SEEKCUR	EÕU	1	Set file offset to current + offset
SEEK_END	EQŪ	2	Set file offset to EOF + offset

BPXYSEL — Map Options for the select/selectex Service



Purpose

Use the BPXYSEL macro to map the options used by the select/selectex (BPX1SEL) callable service.

Parameters

label

is an optional assembler label for the statement.

DSECT=YES

creates a DSECT for the macro. This is the default. Addressability requires a USING statement and a register pointing to storage.

DSECT=NO

allocates space for the macro in the current DSECT or CSECT. In a reentrant program, DSECT=NO places the macro in the current DSECT, and addressability is accomplished without the individual USING statement required by DSECT=YES. In a nonreentrant program, DSECT=NO places the macro in the current CSECT, and addressability is obtained through the program base registers.

LIST=YES

causes the expansion of the macro to appear in the listing. This is the default.

LIST=NO

removes the macro expansion from the listing.

Usage Notes

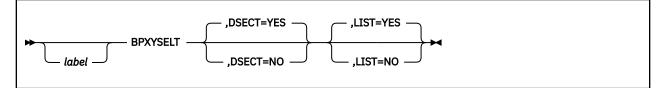
1. The PRINT OFF assembler statement overrides LIST=YES.

2. The BPXYSEL macro expands as follows:

```
BPXYSEL
** BPXYSEL: Select Options
** Used By: SEL
SEL
                     DSECT
                           0F
SELBEGIN
                     DS
SELBITS
                     DS
                           0XL4
                                    Flag Bits.8F FF FF FF Reserved
                                   Select flags / Poll (r)events
SELPOLLFLAGS
                     DS
                           XL2
* Select flags
                                         SELFLAGS
                     ORG
                           SELPOLLFLAGS
                     DS
                           XL1
                           X'80'
                     EQU
                                    Never use this bit
                                   Descriptor ready for read.
Descriptor ready for write.
SELREAD
                     EQU
                           X'40'
                           X'20'
X'10'
SELWRITE
                     EQU
SELXCEPT
                     EQU
                                    Descriptor ready for exception.
                     DS
                           XL1
                                   Available byte
*-----
* Poll Events/Returned Events
                                          SELPOLLEVENTS
                     ORG
                           SELPOLLFLAGS
                                    Mapped by PollEvents(BPXYPOLL)
                     DS
                           XI 2
SELPOLLREVENTS
                           SELPOLLFLAGS
                     ORG
                     DS
                           XL2
                                    Mapped by PollRevents(BPXYPOLL)
*
                     DS
                           XL1
                                    Available byte
                           XL1
                     DS
                                   Reserved for internal use
```

*			
 Constants 			
*			
SEL#LENGTH	EQU	*-SEL	Length of SEL
SEL#QUERY	EQU	1	Query function
SEL#CANCEL	EQU	2	Cancel function
SEL#BATSELQ	EQU	3	Batch-Select Query function
SEL#BATSELC	EQU	4	Batch-Select Cancel function
SEL#POLLQUERY	EQU	5	Poll Query function
SEL#BATPOLLQ	EQU	6	Batch-Poll Query function
SEL#BATPOLLC	EQU	7	Batch-Poll Cancel function
SEL#POLLCANCEL	EQU	8	Poll Cancel function
SEL#BITSBACKWARD	EQU	Θ	Bit Backward Order by word
SEL#BITSFORWARD	EQU	1	Bit Forward Order by word
SEL#TYPES	EQU	3	3 TYPES (Read Write Except)
SEL#RBIT	EQU	64	Read bit position in byte
SEL#WBIT	EQU	32	Write bit position in byte
SEL#XBIT	EQU	16	Xcept bit position in byte
** BPXYSEL End			

BPXYSELT — Map the Timeout Value for the select/selectex Service



Purpose

Use the BPXYSELT macro to map the timeout value for the select/selectex (BPX1SEL) callable service.

Parameters

label

is an optional assembler label for the statement.

DSECT=YES

creates a DSECT for the macro. This is the default. Addressability requires a USING statement and a register pointing to storage.

DSECT=NO

allocates space for the macro in the current DSECT or CSECT. In a reentrant program, DSECT=NO places the macro in the current DSECT, and addressability is accomplished without the individual USING statement required by DSECT=YES. In a nonreentrant program, DSECT=NO places the macro in the current CSECT, and addressability is obtained through the program base registers.

LIST=YES

causes the expansion of the macro to appear in the listing. This is the default.

LIST=NO

removes the macro expansion from the listing.

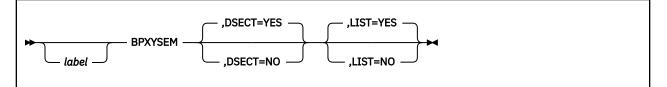
Usage Notes

1. The PRINT OFF assembler statement overrides LIST=YES.

2. The BPXYSELT macro expands as follows:

```
BPXYSELT
** BPXYSELT: Select Time Structure
** Used By: Select Syscall
SELT
                      DSECT
SELTBEGIN
                             0D
                      DS
                             F'0'
TV_SEC
                      DS
                                     Seconds
TV<sup>USEC</sup>
                      DS
                             F'0'
                                    Microseconds
    Constants
SELT#LENGTH
                      EQU
                             *-SELT Length of SELT
** BPXYSELT End
```

BPXYSEM – Map Interprocess Communications Semaphores



Purpose

Use the BPXYSEM macro to map the data structures and constants for the OpenExtensionscallable services that create and control interprocess communications semaphores.

Parameters

label

is an optional assembler label for the statement.

DSECT=YES

creates a DSECT for the macro. This is the default. Addressability requires a USING statement and a register pointing to storage.

DSECT=NO

allocates space for the macro in the current DSECT or CSECT. In a reentrant program, DSECT=NO places the macro in the current DSECT, and addressability is accomplished without the individual USING statement required by DSECT=YES. In a nonreentrant program, DSECT=NO places the macro in the current CSECT, and addressability is obtained through the program base registers.

LIST=YES

causes the expansion of the macro to appear in the listing. This is the default.

LIST=NO

removes the macro expansion from the listing.

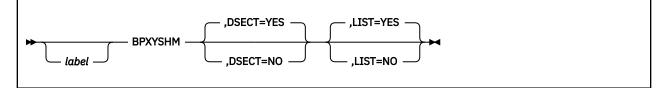
Usage Notes

- 1. The PRINT OFF assembler statement overrides LIST=YES.
- The SEMID_DS, SEM_ARRAY, and SEM_BUF_ELE DSECTs are generated with either DSECT=YES or DSECT=NO. If you specify DSECT=NO, you may need an additional DSECT or CSECT statement to return to the current DSECT or CSECT.
- 3. The BPXYSEM macro expands as follows:

```
BPXYSEM
** BPXYSEM: Interprocess Communications Permission
** Used By: XSO, XSC
SEMID_DS
                                   semctl structure
                     DSECT
SEM_PERM
                     DS
                            CL(IPC#LENGTH)
                                             Mapped by BPXYIPCP
SEM_NSEMS
                                   number of semaphores in set
                     DS
                            н
                     DS
                            н
                                   spacer
SEM_OTIME
                     DS
                           FL4
                                   last semop() time
SEM CTIME
                     DS
                           FL4
                                   last time changed by semctl()
                           *-SEMID_DS
SEM#LENGTH
                     EQU
                                         Length of this DSECT
* SETVAL - a one element array for Semaphore_Number
* SETALL, GETALL - an array with Number_of_Semaphore elements
SEM_ARRAY
                     DSECT
                                   SETALĪ, GETALL, SETVAL
SEM ARRAY VAL
                           FL2
                     DS
                                   semaphore value
SEM_BUF_ELE
                     DSECT
                                   sembuf element - semop
                           ÉI 2
                                   semaphore number (0 to n-1)
                     DS
SEM_OP
                     DS
                           FL2
                                   semaphore operation
SEM_FLG
                     DS
                            н
                                   operation flags
SEM#BUFLEN
                           *-SEM BUF ELE
                     EQU
* Flag bits - semop
                    (also IPC_NOWAIT
                                   Set up adjust on exit entry.
SEM UNDO
                     EQU
                           2
* Control Commands - (also IPC_RMID, IPC_SET, IPC_STAT):
```

SEM_GETVAL	EQU	21	Get the current semaphore value
SEM_SETVAL	EQU	22	Change the semaphore value
SEM GETPID	EQU	23	Get PID last process to alter sem
SEM_GETNCNT	EQU	24	Get count tasks waiting for val>0
SEM GETZCNT	EQU	25	Get count tasks waiting for val=0
SEM_GETALL	EQU	26	Get the current semaphore values
SEM SETALL	EQU	27	Change the semaphore values
* Maximum and minin	num valu	es	
SEM#MAX_VAL	EQU	32767	Maximum sem_val (min = 0)
SEM#MAX ADJ	EQU	16383	Maximum sem adj (min = -MAX)
** BPXYSEM End	-		

BPXYSHM – Map Interprocess Communications Shared Memory Segments



Purpose

Use the BPXYSHM macro to map the data structure and constants for the OpenExtensionscallable services that create and control interprocess communications shared memory segments.

Parameters

label

is an optional assembler label for the statement.

DSECT=YES

creates a DSECT for the macro. This is the default. Addressability requires a USING statement and a register pointing to storage.

DSECT=NO

allocates space for the macro in the current DSECT or CSECT. In a reentrant program, DSECT=NO places the macro in the current DSECT, and addressability is accomplished without the individual USING statement required by DSECT=YES. In a nonreentrant program, DSECT=NO places the macro in the current CSECT, and addressability is obtained through the program base registers.

LIST=YES

causes the expansion of the macro to appear in the listing. This is the default.

LIST=NO

removes the macro expansion from the listing.

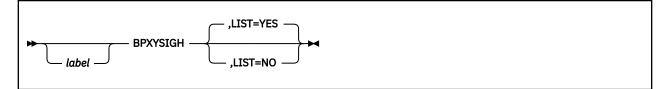
Usage Notes

1. The PRINT OFF assembler statement overrides LIST=YES.

2. The BPXYSHM macro expands as follows:

```
BPXYSHM
** BPXYSHM: Interprocess Communications Permission
  Used By: XMC
SHMID_DS
                                    SHMID_DS - shmctl structure
                      DSECT
SHM_PERM
SHM_SEGSZ
                             CL(IPC#LENGTH)
                                               Mapped by BPXYIPCP
                      DS
                                    size of segment in bytes
                      DS
                             F
SHM_LPID
                      DS
                            F
                                    process ID of last operation
SHM CPID
                      DS
                             F
                                    process ID of creator
SHM NATTCH
                      DS
                             F
                                    number of current attaches
SHM_ATIME
SHM_DTIME
                      DS
                            F
                                    time of last shmat
                             F
                      DS
                                    time of last shmdt
SHM CTIME
                      DS
                             F
                                    time of last change shmget/shmctl
                     over S_TYPE in BPXYMODE):
* Mode bits (mapped
SHM_RDONLY
SHM_RND
                                    Attach read-only (else read-write)
                      EQU
                            1
                      EQU
                            2
                                    Round attach address to SHMLBA
                             4096
SHMLBA
                      EQU
                                    Rounding boundary
SHM#LENGTH
                      EQU
                             *-SHMID_DS
                                          Length of this DSECT
** BPXYSHM End
```

BPXYSIGH – Map Signal Constants



Purpose

Use the BPXYSIGH to map the signal constants used by OpenExtensions callable services.

Parameters

label

is an optional assembler label for the statement.

LIST=YES

causes the expansion of the macro to appear in the listing. This is the default.

LIST=NO

removes the macro expansion from the listing.

Usage Notes

1. The DSECT= parameter is allowed but ignored.

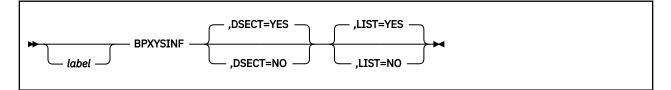
- 2. The PRINT OFF assembler statement overrides LIST=YES.
- 3. The BPXYSIGH mapping macro expands as follows:

```
BPXYSTGH
* Signals with default action ABNORMAL TERMINATION

    Hangup detected on controlling terminal
    Interactive attention
    Abnormal termination
    Detection of an incorrect hardware instruction

SIGHŪP#
         EQU
SIGINT#
         EQU
SIGABRT#
        EQU
SIGILL#
         EQU
             8 Erroneous arithmetic operation, such as division
SIGFPE#
         EQU
                  by zero of an operation resulting in overflows
              9 Termination (cannot be caught or ignored)
SIGKILL≉
        EQU
SIGSEGV#
        EQU
             11 Detection of an incorrect memory reference
SIGPIPE#
        EQU
             13
                  Write on a pipe with no readers
SIGALRM#
        EQU
             14
                  Timeout
SIGTERM#
         EQU
             15
                  Termination
                  Reserved as application-defined signal 1
SIGUSR1#
        EÕU
             16
SIGUSR2#
             17
        EQU
                  Reserved as application-defined signal 2
SIGABND#
        EQU
             18
                  Abend
SIGQUIT#
        EQU
             24
                  Interactive termination
SIGTRAP#
        EQU
             26
                  Reserved
* Signals with default action IGNORE THE SIGNAL
SIGNULL#
        EQU
              0
                  Null - no signal sent
SIGCHLD# EQU 20
                  Child process terminated or stopped
         EQU 23 Completion of input or output
SIGIO#
 Signals with default action STOP
SIGSTOP# EOU
              7
                 Stop (cannot be caught or ignored)
SIGTTIN# EQU 21 Read from a control terminal attempted by a
                  member of a background process group
SIGTTOU# EQU 22
                 Write from a control terminal attempted by a
                  member of a background process group
SIGTSTP# EOU 25
                  Interactive stop
* Signals with default action CONTINUE IF IT IS CURRENTLY STOPPED,
                           OTHERWISE IGNORE THE SIGNAL
SIGCONT# EOU 19
                 Continue if stopped
** Equates that define sa_handler values on Sigaction
*****
SIG DFL# EQU 0 Default signal action
SIG_IGN# EQU 1 Ignore signal action
```

BPXYSINF — Map the Siginfo_t Structure for the wait-extensions Service



Purpose

Use the BPXYSINF macro to map the Siginfo_t structure used by the wait-extensions (BPX1WTE) callable service.

Parameters

label

is an optional assembler label for the statement.

DSECT=YES

creates a DSECT for the macro. This is the default. Addressability requires a USING statement and a register pointing to storage.

DSECT=NO

allocates space for the macro in the current DSECT or CSECT. In a reentrant program, DSECT=NO places the macro in the current DSECT, and addressability is accomplished without the individual USING statement required by DSECT=YES. In a nonreentrant program, DSECT=NO places the macro in the current CSECT, and addressability is obtained through the program base registers.

LIST=YES

causes the expansion of the macro to appear in the listing. This is the default.

LIST=NO

removes the macro expansion from the listing.

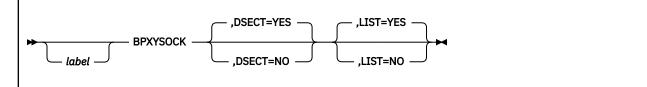
Usage Notes

1. The PRINT OFF assembler statement overrides LIST=YES.

2. The BPXYSINF macro expands as follows:

BPXYSINF	,		
SIGINFO_T	DSECT	· ,	Siginfo_t structure
SI_SIGNO		F	signal number
SI_ERRNO	DS	F	error number
SI_CODE	DS	F	signal code
SI_PID	DS	F	sending process ID
SI_UID	DS	F	real user ID of sending process
SI ADDR	DS	Α	address of faulting instruction
SI_STATUS	DS	F	exit value or signal
SIBAND	DS	F	band event for SIGPOLL
SIGINFO#LENGTH	EQU *	-SIGINF	O_T Length of this DSECT

BPXYSOCK — Map the SOCKADDR Structure and Constants for Socket-Related Services



Purpose

Use the BPXYSOCK macro to map the SOCKADDR data structure and constants used by the socketrelated OpenExtensions callable services.

Parameters

label

is an optional assembler label for the statement.

DSECT=YES

creates a DSECT for the macro. This is the default. Addressability requires a USING statement and a register pointing to storage.

DSECT=NO

allocates space for the macro in the current DSECT or CSECT. In a reentrant program, DSECT=NO places the macro in the current DSECT, and addressability is accomplished without the individual USING statement required by DSECT=YES. In a nonreentrant program, DSECT=NO places the macro in the current CSECT, and addressability is obtained through the program base registers.

LIST=YES

causes the expansion of the macro to appear in the listing. This is the default.

LIST=NO

removes the macro expansion from the listing.

Usage Notes

1. The PRINT OFF assembler statement overrides LIST=YES.

2. The BPXYSOCK macro expands as follows:

```
BPXYSOCK
** BPXYSOCK: OpenVM Socket Address Structure
** Used By: Sockets PFS
DSECT
SOCKADDR
                    .
0F
SOCKBEGIN
               DS
SOCK_LEN
               DS
                    Х
                            Address Length - Length of
                                                     *Х
                            sither SOCK_SIN (for AF_INET *X
sockets) or of the name supplied*X
in SOCK_SUN_NAME (for AF_UNIX *X
                            sockets)
SOCK_FAMILY
               DS
                    χ
                             Address Family
                            Protocol specific area
SOCK_DATA
               DS
                    0C
SOCK#LEN
               EQU
                    *-SOCKADDR Constant - Fixed length of SOCK
AF_Inet Socket Address Structure
                                                     *
```

```
ORG
                    SOCK_DATA
                              Start of AF_Inet unique area
SOCK_SIN
SOCK_SIN_PORT
                DS
                    0C
                DS
                    н
                              Port number used by the appl
SOCK_SIN_ADDR
                DS
                    CL4
                              INET address (netid)
                              Reserved area not used
                DS
                    CL8
SOCK_SIN#LEN
                EQU
                    *-SOCK_SIN
                             Constant - Fixed length of
                              AF_Inet unique area
*
*
AF_Unix Socket Address Structure
ORG SOCK_DATA
                              Start of AF_Unix unique area
SOCK_SUN
                DS
                    0C
SOCK SUN NAME
                DS
                    CL108
                              Path name of the socket
                              Length 108 matches RS/6000
SOCK_SUN#LEN
                EQU
                    *-SOCK_SUN
                              Constant - Fixed length of
                              AF_Unix unique area
*
   AF Inet6 Socket Address Structure
*
ORG SOCK_DATA Start of AF_Inet6 area
SOCK SIN6
                DS
                    0C
SOCK_SIN6_PORT
                DS
                    Н
                              Port number used by the appl
SOCK_SIN6_FLOWINF0
SOCK_SIN6_ADDR
                              FLOW INFORMATION
                DS
                    CL4
                              INET address (netid)
                DS
                    CL16
                              SCOPE ID
SOCK_SIN6_SCOPE_ID
                DS
                    CL4
SOCK_SIN6#LEN
                EQU *-SOCK_SIN6 Length of AF_INET6 area
Equates for Address Families
AF_UNSPEC
                EQU 0
                              Unspecified
AF_UNIX
AF_INET
                EQU
                    1
                              Unix Domain
                EQU
                    2
                              Internetwork: UDP TCP
AF_IMPLINK
AF_PUP
                EQU
                    3
                              Arpanet imp addresses
                              pup protocols: BSP
mit CHAOS protocols
                EQU
                    4
AF_CHAOS
AF_NS
AF_NBS
                EQU
                    5
                EQU
                    6
7
                              XEROX NS protocols
                EÕU
                              nbs protocols
AF_ECMA
AF_DATAKIT
                EQU
                    8
                              European computer man.
                EQU
                    9
                              datakit protocols
AF_CCITT
                EQU
                    10
                              CCITT protocols: X.25
AF_SNA
AF_DECNET
                EQU
                              IBM SNA
                    11
                EŎU
                    12
                              DECNet
AF_DLI
AF_LAT
                EQU
                              Direct data link interface
                    13
                EQU
                    14
                              LAT
AF_HYLINK
                EQU
                    15
                              NSC hyperchannel
AF APPLETALK
                EQU
                              Apple Talk
                    16
AF_AFFLE
AF_IUCV
AF_ESCON
AF_INET6
AF_ROUTE
                              IBM IUCV
                EQU
                    17
                EQU
                              ESCON UDP
                    18
                EQU
                    19
                              IPv6
                EÕU
                    20
                              Routing Sockets
AF_MAX
                EQU
                    21
Equates for protocol
*
IPPROTO_IP
                EQU
                              DEFAULT PROTOCOL
                     0
IPPROTO_TCP
                EQU
                     6
                              TCP
                              USER DATAGRAM
IPPROTO_UDP
                EQU
                   17
IPPROTO_IPV6
                EQU
                    41
                              IPv6
IPPROTO_ICMPV6
                EÕU
                    58
                              IPv6 ICMP
IPPROTO_HOPOPTS
                EOU
                     0
IPPROTO_ROUTING
                EQU
                    43
```

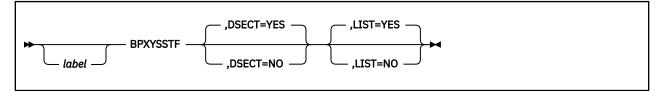
IPPROTO_FRAGMENT EQU 44 IPPROTO_ESP EQU 50 IPPROTO_AH IPPROTO_NONE IPPROTO_DSTOPTS EÕU 51 EÕŪ 59 60 EQU Equates for setpeer options * SOCK#S0_SET SOCK#S0_UNSET DC X'0000200' DC X'00000400 ** Equates for socket types * SOCK# STREAM FOU 1 SOCK#_DGRAM EÕU 2 3 EQU SOCK#_RDM EQU 4 SOCK#_SEQPACKET EQU 5 Equates for Dimension (socket syscall) * SOCK#DIM_SOCKET EOU SOCK#DIM_SOCKETPAIR EQU 2 * * Equates for getname option * SOCK#GNMOPTGETPEERNAME EQU 1 SOCK#GNMOPTGETSOCKNAME EQU 2 * Equates for sockopt * *** SOCK#OPTOPTGETSOCKOPT EOU 1 SOCK#OPTOPTSETSOCKOPT EQU 2 SOCK#OPTOPTSETIBMSOCKOPT EQU 3 * Equates for Shutdown options SOCK#SHUTDOWNREAD EOU 0 SOCK#SHUTDOWNWRITE EQU 1 SOCK#SHUTDOWNBOTH EQU 2 * Equate for Level Number for socket options * SOCK#SOL_SOCKET DC X'0000FFFF' Equate for InAddrAny for bind requests INADDR_ANY DC X'0000000

```
INADDR_LOOPBACK
                    DC
                         X'7F000001'
INGADDR_ANY
INGADDR_LOOPBACK
INGADDR_MAPPEDV4
                         DC
                    DC
                         DC
                         IN6ADDR_COMPATV4
                    DC
                         X'00000000000000000000000000
Equates for Socket options
*
*
SOCK#S0_DEBUG
                         X'0000001
                    DC
SOCK#SO_ACCEPTCONN
                    DC
                         X'0000002
SOCK#SO_REUSEADDR
                    DC
                         X'00000004
SOCK#SO_KEEPALIVE
                    DC
                         X'0000008'
SOCK#SO_DONTROUTE
SOCK#SO_BROADCAST
                    DC
                         X'0000010
                    DC
                         X'0000020
SOCK#SO_USELOOPBACK
                    DC
                         X'0000040'
SOCK#SO LINGER
                    DC
                         X'0000080
SOCK#S0_OOBINLINE
                    DC
                         X'00000100
SOCK#SO_SNDBUF
                    DC
                         X'00001001
SOCK#SO_RCVBUF
                    DC
                         X'00001002'
SOCK#SO_SNDLOWAT
                    DC
                         X'00001003
SOCK#SO_RCVLOWAT
                    DC
                         X'00001004'
SOCK#SO_SNDTIMEO
SOCK#SO_RCVTIMEO
                         X'00001005'
                    DC
                    DC
                         X'00001006
SOCK#SO_ERROR
                    DC
                         X'00001007'
SOCK#SO TYPE
                    DC
                         X'00001008'
* Non-standard sockopts
SO_PROPAGATEID
                    DC
                         X'00004000'
                                                              /*
S0 CLUSTERCONNTYPE
                    DC
                         X'00004001
                    DC
                         X'00004002'
SO_SECINFO
* SO_CLUSTERCONNTYPE Output Values
SO CLUSTERCONNTYPE NOCONN
                                 EQU
                                     0
S0_CLUSTERCONNTYPE_NONE
                                EQU
                                     1
SO_CLUSTERCONNTYPE_SAME_CLUSTER
SO_CLUSTERCONNTYPE_SAME_IMAGE
SO_CLUSTERCONNTYPE_INTERNAL
                                     2
                                EQU
                                EQU
                                     4
                                 EQU
                                     8
*
*
* IPPROTO_IP Options
IP_TOS
                         EQU 2
IP_MULTICAST_TTL
IP_MULTICAST_LOOP
                         EOU 3
                                                              /*
                                                              /*
/*
                         EQU 4
IP_ADD_MEMBERSHIP
IP_DROP_MEMBERSHIP
                         EQU 5
                                                              .
/*
                         EQU 6
IP MULTICAST IF
                         EÕU 7
                                                              /*
IP_DEFAULT_MULTICAST_TTL
IP_DEFAULT_MULTICAST_LOOP
                                                              /*
                         EOU 1
                         EOU
                             1
                                                              /*
IP_MAX_MEMBERSHIPS
                         EQU 20
                                                              /*
* setibmsockopt options
SOCK#SO_BULKMODE
                           DC X'00008000'
SOCK#SO_IGNOREINCOMINGPUSH DC X'00000001'
                          DC X'00008001'
SOCK#SO NONBLOCKLOCAL
                          DC X'0000002'
SOCK#SO_IGNORESOURCEVIPA
                       Toggles the use of non-VIPA addresses. When
enabled, non-VIPA addresses will be used for
*
*
                        outbound IP packets.
                           DC X'00008003'
SOCK#S0_OPTMSS
                 Toggles the use of optimal TCP segment size.
When enabled, the TCP segment size may be optimally
*
                 increased on outbound data transfers.
                                                       This may
*
                 reduce the amount of TCP outbound and inbound
                 acknowledgement packet processing; therefore,
                minimizing CPU consumption.
DC X'00008004'
                                           Optimize Acks
SOCK#S0_OPTACK
                          DC X'0000005'
SOCK#SO EIOIFNEWTP
                                           Notify of new tp
*
                                                                     *
*
    Equates for So_
                    option values
                                                                     *
```

```
SOCK#SO_SETOPTIONON DC X'00000001'
SOCK#SO_SETOPTIONOFF DC X'00000000'
Equates for IPPROTO_TCP options
*
*
SOCK#TCP NODELAY
              DC X'0000001'
SOCK#TCP KEEPALIVE
              DC X'0000008'
Equates for Socket Port Constant
*
                                             *
                                             *
SOCK#LASTRESERVEPORT EQU 1023
IP_MREQ
          DSECT
IMR MULTIADDR
           DS CL4
                      IP MULTICAST ADDR OF GROUP
           DS CL4
                      LOCAL IP ADDR OF INTERFACE
IMR_INTERFACE
Structure for So_Linger
*
                                             *
SOCK_LINGER_STRUCT DSECT ,
SOCK_L_ONOFF
SOCK_L_LINGER
             DS
                 F
                        On/Off indicator
             DS
                 F
                        Length of time to linger
Equates for IPPROTO_IPV6 Options
*
SOCK#IPV6_UNICAST_HOPS
                EQU 3
SOCK#IPV6_MULTICAST_LOOP
SOCK#IPV6_JOIN_GROUP
SOCK#IPV6_LEAVE_GROUP
SOCK#IPV6_MULTICAST_IF
                EQU 4
                EQU 5
                EQU 6
                EQU 7
SOCK#IPV6_MULTICAST_HOPS
SOCK#IPV6_V6ONLY
SOCK#IPV6_HOPLIMIT
                EQU 9
                EQU 10
                EQU 11
                          /* ANC DATA ONLY */
SOCK#IPV6_PKTINF0
SOCK#IPV6_RECVHOPLIMIT
                EQU 13
                EQU 14
SOCK#IPV6_RECVPKTINF0
                EQU 15
SOCK#IPV6_REACHCONF
SOCK#IPV6_USE_MIN_MTU
                EQU 17
                EQU 18
SOCK#IPV6_CHECKSUM
                EQU 19
The following are not currently supported by TCPIP
SOCK#IPV6 PATHMTU
                 EQU 12
SOCK#IPV6_RECVPATHMTU
SOCK#IPV6_NEXTHOP
                 EQU 16
                 EQU 20
SOCK#IPV6_RTHDR
                 EQU 21
SOCK#IPV6_HOPOPTS
SOCK#IPV6_DSTOPTS
                 EQU 22
                 EÕU 23
SOCK#IPV6_RTHDRDSTOPTS
                 EQU 24
SOCK#IPV6_RECVRTHDR
                 EQU 25
SOCK#IPV6_RECVHOPOPTS
                 EQU 26
SOCK#IPV6 RECVRTHDRDSOPTS
                 EQU 27
SOCK#IPV6_RECVDSTOPTS
                 EÕU 28
SOCK#IPV6_RTHDR_TYPE_0
                 EQU 0
                         IPv6 Routing hdr type 0
*
  Equates for IPPROTO_ICMPV6 options
SOCK#ICMP6_FILTER
                 EQU 1
*****
               Structure for Packet Source/Destination Information
*
*
DSECT ,
IN6_PKTINF0
                 CL16
IPI6_ADDR
             DS
                        IPv6 Addr
IPI6_IFINDEX
             DS
                 F
                        Interface Index
```

```
*
                                    *
*
  Structure for Multicast Mreq
*
                                    *
*
IPV6_MREQDSECT ,IPV6MR_MULTIADDRDSCL16IPV6MR_INTERFACEDSFInterfaceindex
******
*
                                    *
  Structure for CInet Interface Index
*
*
DSECT ,
DS H
DS H
IFINDEX
                Cinet Td Index
Stacks Interface Index
IFI_TDX
IFI_INDEX
*
*
  Structure for Icmp6 Filtering
*
ICMP6_FILTER
         DSECT ,
DS 8F 8*32 = 256 bits
ICMP6_FILT
** BPXYSOCK End
```

BPXYSSTF — Map the File System Status Structure



Purpose

Use the BPXYSSTF macro to map the file system status structure returned by the fstatvfs (BPX1FTV), statvfs (BPX1STV), and w_statvfs (BPX1STF) callable services.

Parameters

label

is an optional assembler label for the statement.

DSECT=YES

creates a DSECT for the macro. This is the default. Addressability requires a USING statement and a register pointing to storage.

DSECT=NO

allocates space for the macro in the current DSECT or CSECT. In a reentrant program, DSECT=NO places the macro in the current DSECT, and addressability is accomplished without the individual USING statement required by DSECT=YES. In a nonreentrant program, DSECT=NO places the macro in the current CSECT, and addressability is obtained through the program base registers.

LIST=YES

causes the expansion of the macro to appear in the listing. This is the default.

LIST=NO

removes the macro expansion from the listing.

Usage Notes

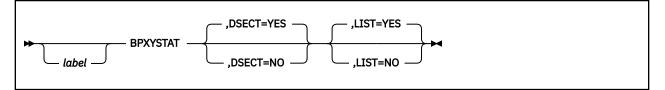
1. The PRINT OFF assembler statement overrides LIST=YES.

2. The BPXYSSTF mapping macro expands as follows:

BPXYSSTF , ** BPXYSSTF: file system status response structure				
** Used By: STF STV	STEM S	tatus r SF	esponse structure	
SSTF	DSECT			
SSTFID	DC		' EBCDIC ID - SSTF (f_OEcbid)	
SSTFLEN	DC		#LENGTH) Length of SSTF (f_OEcblen	
SSTFBLOCKSIZE	DS DS	F	Block size (f_bsize) Reserved	
SSTFDBLTOTSPACE	DS	•	Name of dblword field - total	
SSTEDETOTSTACE		F	Reserved	
SSTFTOTALSPACE	DS	F	Total space. The total number of	
			blocks on file system in units of	
SSTFDBLUSEDSPACE	DS	ΘD	f_frsize (f_blocks) Name of dblword field - used	
SSIFUBLUSEUSFACE	DS		Reserved	
SSTFUSEDSPACE	DS	F	Allocated space in block size unit	
			(f_OEusedspace)	
SSTFDBLFREESPACE	DS	0D	Name of dblword field - free	
SSTFFREESPACE	DS DS	F	Reserved Space available to unprivileged	
SSIFFREESFACE	05	Г	users in block size units	
			(f bavail)	
SSTFENDVER1	EQU	*	End of Version 1 SSTF	
SSTFFSID	DS	F	File system ID (f_fsid)	
SSTFFLAG	DS	0BI 22	Set by LFS Bit mask of f flag vals	
SSTFFLAGB1	DS	XL1	byte 1	

COTECYDODIED	FOU	VI 401	Filesus is superiod
SSTFEXPORTED	EQU	X'40'	Filesys is exported (ST_OEEXPORTED) Set by LFS
SSTFV3PROP SSTFFSF_V3RET SSTFFSF_CANSETTIME SSTFFSF_HOMOGENEOUS SSTFFSF_SYMLINK SSTFFSF_LINK SSTFFLAGB3 SSTFFLAGB4 SSTFNOSEC SSTFNOSUID	DS EQU EQU EQU EQU EQU DS DS EQU EQU	XL1 X'80' X'10' X'08' X'02' X'01' XL1 XL1 X'04' X'02'	NFS V3 Properties V3 Prop Returned time_delta accuracy Pathconf same for all Supports Symlinks Supports Hard Links byte 3 byte 4 No Security checks enforced SetUID/SetGID not supported (ST_NOSUID)
SSTFRDONLY	EQU	X'01'	Set by LFS Filesys is read only (ST_RDONLY) Set by LFS
SSTFMAXFILESIZE	DS	ΘD	Name of dblword field - maximum file size
SSTFMAXFILESIZEHW	DS	F	May be set by LFS High word of max file size
SSTFMAXFILESIZELW	DS	F	(f_OEmaxfilesizehw) Low word of max file size (f OEmaxfilesizelw)
SSTFENDLFSINFO SSTFFRSIZE	DS EQU DS	CL16 * F	Reserved End of LFS information Fundamental filesystem block size (f frsize)
SSTFDBLBFREE	DS DS	F 0D	Reserved Name of dblword field - total number of free blocks
SSTFBFREE	DS DS	F F	Reserved Total number of free blocks (f bfree)
SSTFFILENODES SSTFFILES	DS DS	0CL12 F	File nodes Total number of file nodes
SSTFFFREE	DS	F	in the file system (f_files) Total number of free file nodes (f ffree)
SSTFFAVAIL	DS	F	Number of free file nodes available to unprivileged users (f_favail)
SSTFNAMEMAX SSTFINVARSEC	DS DS	F F	Maximum file name len (f_namemax) Number of seconds file system will remain unchanged
SSTFTIME_DELTA SSTFTIME_DELTA_SEC SSTFTIME_DELTA_NS SSTF#LENGTH SSTF#MINLEN SSTF#LFSLEN ** BPXYSSTF End	DS DS DS EQU EQU EQU	SSTFEN	(f_OEinvarsec) Set file time granularity Seconds Nano-seconds Reserved Length of this structure IDVER1-SSTF IDLFSINFO-SSTF

BPXYSTAT — Map the File Status Structure for the stat Service



Purpose

Use the BPXYSTAT macro to map the file status structure returned by the stat (BPX1STA) callable service.

Parameters

label

is an optional assembler label for the statement.

DSECT=YES

creates a DSECT for the macro. This is the default. Addressability requires a USING statement and a register pointing to storage.

DSECT=NO

allocates space for the macro in the current DSECT or CSECT. In a reentrant program, DSECT=NO places the macro in the current DSECT, and addressability is accomplished without the individual USING statement required by DSECT=YES. In a nonreentrant program, DSECT=NO places the macro in the current CSECT, and addressability is obtained through the program base registers.

LIST=YES

causes the expansion of the macro to appear in the listing. This is the default.

LIST=NO

removes the macro expansion from the listing.

Usage Notes

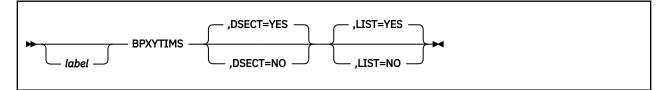
1. The PRINT OFF assembler statement overrides LIST=YES.

2. The BPXYSTAT mapping macro expands as follows:

BPXYSTAT ,	,			
	DSECT			
	DS	0D		
* CT EVE	DC	CICTAT	- Eve estabor	
	DC		' Eye-catcher AT#LENGTH)	х
ST_EENGTH	DC	AL2 (31)	Length of this structure	Λ
ST VERSION	DC	AL2(ST		Х
-		,	Version of this structure	
	DS	F	File Mode, mapped by BPXYMODE	
-	DS	F	File Serial Number	
-	DS	F	Device ID of the file	
	DS	F F	Number of links User ID of the owner of the file	
-	DS DS	F	Group ID of the Group of the file	
	DS	0D	File Size in bytes, for regular	
*	55	00	files. Unspecified, for others	
ST SIZE H	DS	F	First word of size	
	DS	F	Second word of size	
	DS	F	Time of last access	
	DS	F	Time of last data modification	
	DS	F	Time of last file status change	
*			Time is in seconds since	
	DC	05	00:00:00 GMT, Jan. 1, 1970	
-	DS DS	0F H	Device Information Major number for this file, if it	
*	03	п	is a character special file.	
	DS	Н	Minor number for this file, if it	

*			is a character special file.
ST AUDITORAUDIT	DS	F	Area for auditor audit info
ST ^{USERAUDIT}	DS	F	Area for user audit info
ST ⁻ BLKSIZE	DS	F F	File Block size
ST CREATETIME	DS	F	File Creation Time
ST_AUDITID	DS	4F	RACF File ID for auditing
ST ^{RES01}	DS	F	Ũ
ST ^{CHARSETID}	DS	3F	Coded Character Set ID
ST_BLOCKS_D	DS	0D	Double word number - blocks allocated
ST_RES02	DS	F	
ST_BLOCKS	DS	F	Number of blocks allocated
ST_RES03	DS	9F	Area for future expansion
*			
* Constants			
*			
ST#VER	EQU		01 Current version
ST#VER01	EQU	1	Version 1 of this structure
STAT#LENGTH	EQU		Length of STAT
ST#LEN	EQU	STAT#L	ENGTH Length of STAT

BPXYTIMS – Map the Processor Time Structure for the times Service



Purpose

Use the BPXYTIMS macro to map the processor time structure returned by the times (BPX1TIM) callable service.

Parameters

label

is an optional assembler label for the statement.

DSECT=YES

creates a DSECT for the macro. This is the default. Addressability requires a USING statement and a register pointing to storage.

DSECT=NO

allocates space for the macro in the current DSECT or CSECT. In a reentrant program, DSECT=NO places the macro in the current DSECT, and addressability is accomplished without the individual USING statement required by DSECT=YES. In a nonreentrant program, DSECT=NO places the macro in the current CSECT, and addressability is obtained through the program base registers.

LIST=YES

causes the expansion of the macro to appear in the listing. This is the default.

LIST=NO

removes the macro expansion from the listing.

Usage Notes

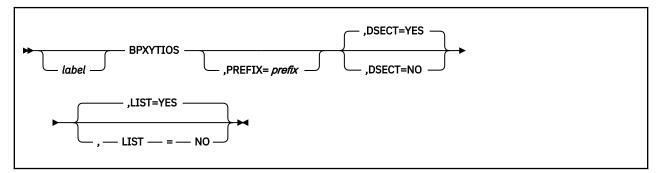
1. The PRINT OFF assembler statement overrides LIST=YES.

2. The BPXYTIMS mapping macro expands as follows:

BPXYTIMS	,		
TIMS TIMSBEGIN	DSECT DS	ÓF	
TIMSUTIME * *	DS	F	User CPU time of current process in hundredths of a second. This includes time spent in the user CMS process.
TIMSSTIME * *	DS	F	System CPU time of current process in hundredths of a second. This includes the time spent in the root CMS process
TIMSCUTIME * * * * * * *	DS	F	Sum of user CPU time values (as defined in TIMSUTIME) and child user CPU time values (as defined in TIMSCUTIME) for all waited-for child processes. Zero if the current process has no waited-for children.
TIMSCSTIME * * * *	DS	F	Sum of system CPU time values (as defined in TIMSSTIME) and child system CPU time values (as defined in TIMSCSTIME) for all waited-for child processes. Zero if the current process has no waited-for

* children. TIMS#LENGTH EQU *-TIMS Length of this structure

BPXYTIOS – Map the termios Structure



Purpose

Use the BPXYTIOS macro to map the termios structure used by OpenExtensions callable services.

Parameters

label

is an optional assembler label for the statement.

PREFIX=prefix

makes the labels unique. The characters specified on this parameter will be appended before each label.

DSECT=YES

creates a DSECT for the macro. This is the default. Addressability requires a USING statement and a register pointing to storage.

DSECT=NO

allocates space for the macro in the current DSECT or CSECT. In a reentrant program, DSECT=NO places the macro in the current DSECT, and addressability is accomplished without the individual USING statement required by DSECT=YES. In a nonreentrant program, DSECT=NO places the macro in the current CSECT, and addressability is obtained through the program base registers.

LIST=YES

causes the expansion of the macro to appear in the listing. This is the default.

LIST=NO

removes the macro expansion from the listing.

Usage Notes

1. The PRINT OFF assembler statement overrides LIST=YES.

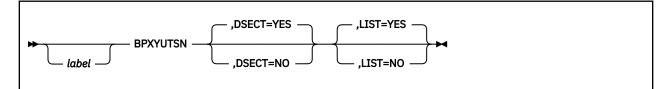
2. The BPXYTIOS macro expands as follows:

BP	XYTIOS	,	PREFIX=			
BPXYTIOS DS	ECT ,	-		Define	e DSEC	т
* baud rate	values					
BO	EQU	0		0	baud	(hang-up)
B50	EQU	1		50	baud	
B75	EQU	2		75	baud	
B110	EQU	3		110	baud	
B134	EQU	4		134.5	baud	
B150	EQU	5		150	baud	
B200	EQU	6		200	baud	
B300	EQU	7		300	baud	
B600	EQU	8		600	baud	
B1200	EQU	9		1200	baud	
B1800	EQU	10		1800	baud	
B2400	EQU	11		2400	baud	
B4800	EQU	12		4800	baud	
B9600	EQU	13		9600	baud	

EQU B19200 14 19200 baud B38400 EQU 15 38400 baud * Values for c_cflag field are bitwise distinct except for * character size bits, which form a number. CLOCAL EQU X'01' Ignore modem status line CREAD EQU X'02' Enable receiver Ignore modem status lines X'30' CSIZE EQU Character size bits B'00' - 5 bits/character B'01' - 6 bits/character X'00' CS5 EQU CS6 EÕU X'10' B'10' - 7 bits/character B'11' - 8 bits/character X'20' X'30' CS7 EQU CS8 EQU X'80' CSTOPB EQU Send two stop bits, else one EQU EQU HUPCL X'01' Hang up on last close X'02' PARENB Parity enable X'04' PARODD EQU Odd parity, else even * c_cflag offsets for bits defined above. These values are * used to refer to the correct byte within c_cflag. For * instance, "TM C_CFLAG+HUPCL_O,HUPCL". EQU CLOCAL_0 3 CREAD_0 EQU 3 CSIZE 0 EQU 3 CS5_0 EÒU 3 CS6_0 CS7_0 3 3 EQU EQU CS8 0 EQU 3 EQU 3 CSTOPB_0 HUPCL 0 EŎU 2 PARENB_0 EQU 2 PARODD 0 EQU 2 * Values for c_lflag field are bitwise-distinct. ECH0 EQU X'01' Enable echo EQU X'02' **ECHOE** Echo ERASE as error correcting Х backspace ECHOK EQU X'04' Echo KILL ECHONL EQU X'08' Echo new line ICANON EQU X'10' Canonical input ĒÕŪ X'20' Enable extended functions IEXTEN X'40' ISIG EOU Enable signals NOFLSH EQU X'80' Disable flush after interrupt, Х quit, or suspend TOSTOP EQU X'01' Send SIGTTOU for background Х output * c_lflag offsets for bits defined above. These values are * used to refer to the correct byte within c_lflag. For * instance, "TM C_LFLAG+TOSTOP_0,TOSTOP". ECHO_O ECHOE_O EQU 3 EQU 3 ECHOK_0 EQU 3 ECHONL_O ICANON_O EQU 3 EQU 3 IEXTEN_0 EQU 3 EQU ISIG_0 3 NOFLSH_0 EQU 3 TOSTOP_0 EQU 2* Values for c_iflag field are bitwise-distinct. BRKINT EÕU X'01' Signal interrupt on break X'02' ICRNL Map CR to NL on input EQU X'04' EQU TGNBRK Ignore break condition X'08' IGNCR EQU Ignore CR IGNPAR Ignore characters with parity EQU X'10' Х errors EQU TNI CR X'20' Map NL to CR in input X'40' Enable input parity check INPCK EQU X'80' ISTRIP EQU Strip character X'01' **IXOFF** EQU Enable start/stop input Х control IXON EQU X'02' Enable start/stop output Х control PARMRK EQU X'04' Mark parity errors * c_iflag offsets for bits defined above. These values are * used to refer to the correct byte within c_iflag. For "TM C_IFLAG+BRKINT_O, BRKINT". instance, BRKINT_0 EQU 3 ICRNL_0 EQU 3 IGNBRK 0 EÕU 3 EQU IGNCR 0 3 IGNPAR_0 EQU 3 INLCR_0 EQU 3 INPCK_0 EQU 3 ISTRIP_0 EQU 3 EQŪ IXOFF 0 2 2 IXON_0 EQU 2 PARMRK_0 EQU

* Values for c_oflag are bitwise distinct. OPOST EQU X'OI' Perform output processing * * c_oflag offsets for bits defined above. These values are * used to refer to the correct byte within c_oflag. For * instance, "TM C_OFLAG+0POST_0,0POST". OPOST_0 EQU 3 * Optional actions used by tcsetattr EQU 0 TCSANOW Change occurs immediately TCSADRAIN EQU 1 Change occurs after all output Х has been written Change occurs after all output has been written and input TCSAFLUSH EQU 2 Х Х has been discarded * queue selector values for tcflush TCİFLUSH EQU 0 Flush data received but not read EŎU TCOFLUSH 1 Flush data written but not sent 2 TCIOFLUSH EQU Flush both data received but not Х read and data written but not sent * action values for tcflow TC00FF EQU 0 Suspend output TCOON Restart suspended output Transmit STOP character EÕU 1 EQU 2 TCIOFF Transmit START character TCION EQU 3 * Special Control Characters subscripts for cc_c field INTR character QUIT character VINTR EQU 0 EŲŪ VQUIT 1 **ERASE** character VERASE EQU 2 KILL character VKILL EQU 3 VEOF EŎŪ 4 EOF character EOL VEOL EQU 5 character EQU VMIN 6 MIN value START character VSTART EQU 7 VSTOP EQU STOP character 8 VSUSP EÕU 9 SUSP character TIME value VTIME EQU 10 EQU 11 DC F'0' NCCS Number of special control chars C_CFLAG C_IFLAG C_LFLAG Control modes Input modes Local modes DC F'0' DC F'0' DC F'0' C_OFLAG C_CC Output modes (NCCS)X'0' DC Control characters and values BPXYTIOS#LENGTH EQU *-BPXYTIOS Length of this structure

BPXYUTSN — Map the System Information Structure for the uname Service



Purpose

Use the BPXYUTSN macro to map the system information structure returned by the uname (BPX1UNA) callable service.

Parameters

label

is an optional assembler label for the statement.

DSECT=YES

creates a DSECT for the macro. This is the default. Addressability requires a USING statement and a register pointing to storage.

DSECT=NO

allocates space for the macro in the current DSECT or CSECT. In a reentrant program, DSECT=NO places the macro in the current DSECT, and addressability is accomplished without the individual USING statement required by DSECT=YES. In a nonreentrant program, DSECT=NO places the macro in the current CSECT, and addressability is obtained through the program base registers.

LIST=YES

causes the expansion of the macro to appear in the listing. This is the default.

LIST=NO

removes the macro expansion from the listing.

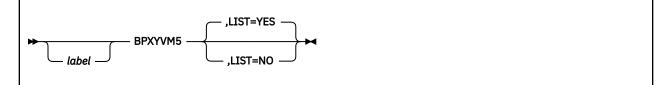
Usage Notes

- 1. The PRINT OFF assembler statement overrides LIST=YES.
- 2. The BPXYUTSN mapping macro expands as shown below.
- 3. The formats of the UTSNAMERELEASE and UTSNAMEVERSION fields are described in Table 4 on page 481.

BPXYUTSN	·		
UTSN UTSNAMESYSNAMELEN	DSECT DS	ŕ	Length of UTSNAMESYSNAME string
UTSNAMESYSNAME	DS	CL16	Name of this implementation of the
* UTSNAMENODENAMELEN	DS	F	operating system (CMS) Length of UTSNAMENODENAME string
UTSNAMENODENAME	DS	CL32	Name of this node within the communications network
* UTSNAMERELEASELEN	DS	F	Length of UTSNAMERELEASE string
UTSNAMERELEASE *	DS	CL64	Current CMS release level of this implementation
UTSNAMEVERSIONLEN	DS	F	Length of UTSNAMEVERSION string
UTSNAMEVERSION	DS	CL64	Current version level of this release
UTSNAMEMACHINELEN	DS	F	Length of UTSNAMEMACHINE string
UTSNAMEMACHINE *	DS	CL16	Name of the hardware type on which the system is running
UTSN#LENGTH	EQU	*-UTSN	Length of this structure

Field	Description
UTSNAMERELEASE	The level of CMS in use, expressed as the string CMS_ <i>l_s_f</i> , where: <i>l</i> is the CMS level as returned by QUERY CMSLEVEL. <i>s</i> is the 4-digit CMS service level as it appears in DMSLVLTB. <i>f</i> is the CMS level code returned by DMSQEFL in its output parameter <i>cms_level</i> . For example, the release (CMS) information for z/VM Version 7 Release 4.0 is: CMS_32_0000_108.
UTSNAMEVERSION	 The level of CP in use, expressed as the string CP_v.r.m_s_f, where: v is the CP version number returned by QUERY CPLEVEL. r is the CP release number returned by QUERY CPLEVEL. m is the CP modification level returned by QUERY CPLEVEL. s is the 4-digit CP service level as it appears in the output of QUERY CPLEVEL. f is the CP level code returned by DMSQEFL in its output parameter <i>cp_level</i>. For example, the version (CP) information for z/VM Version 7 Release 4.0 is: CP_7.4.0_0000_104.

BPXYVM5 – Map Function Code Values for the openvmf Service



Purpose

Use the BPXYVM5 macro to map the function code values for the openvmf (BPX1VM5) callable service. BPXYVM5 consists only of equates.

Parameters

label

is an optional assembler label for the statement.

LIST=YES

causes the expansion of the macro to appear in the listing. This is the default.

LIST=NO

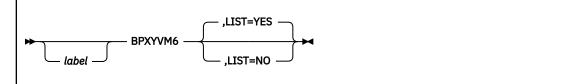
removes the macro expansion from the listing.

Usage Notes

- 1. The PRINT OFF assembler statement overrides LIST=YES.
- 2. The BPXYVM5 macro expands as follows:

```
BPXYVM5
* The following values can be used to set the function_code
* parameter.
VM5_RELEASE_TOKEN
                                  EQU
                                         1 Release BFS file tokens
VM5_FILEPOOL_ADMIN_RESPECT EQU
VM5_FILEPOOL_ADMIN_IGNORE EQU
                                         2 Respect file pool admin authority
                                         3 Ignore file pool admin authority
4 Resolve INO into BFS path.
VM5_RESOLVE_INO
VM5_RESOLVE_PATH
                                  EQU
                                  EQU
                                         5 Resolve path with links.
VM5_SET_SGID
VM5_SET_ALL_IDS
VM5_GET_FILESYS_TYPE
                                         6 Set supplementary GID.
7 Set eUID, eGID, sGID.
8 Get file system type.
                                  EQU
                                  EQU
                                  EQŪ
VM5_FSTYPE_BFS
VM5_FSTYPE_CSI
                                         C'BFS
C'CSI
                                  EQU
                                  EQU
                                         C'PIP
VM5 FSTYPE PIP
                                  EQU
VM5_FSTYPE_SOC
VM5_FSTYPE_NFS
                                         C'SOC
C'NFS
                                  EQU
                                  ĒŲŪ
VM5_FSTYPE_LENGTH
                                  EQU
                                          Δ
```

BPXYVM6 — Map the Function Code Values for the setopen Service



Purpose

Use the BPXYVM6 macro to map the function code values for the setopen (BPX1VM6) callable service. BPXYVM6 consists only of equates.

Parameters

label

is an optional assembler label for the statement.

LIST=YES

causes the expansion of the macro to appear in the listing. This is the default.

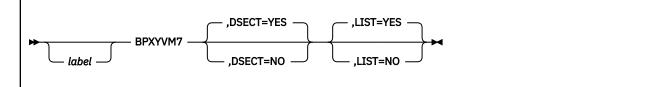
LIST=NO

removes the macro expansion from the listing.

Usage Notes

- 1. The PRINT OFF assembler statement overrides LIST=YES.
- 2. The BPXYVM6 macro expands as follows:

BPXYVM7 — Map the Function Code Values and Buffer for the openvmf7 Service



Purpose

Use the BPXYVM7 macro to map the function code values and buffer contents for the openvmf7 (BPX1VM7) callable service.

Parameters

label

is an optional assembler label for the statement.

DSECT=YES

creates a DSECT for the macro. This is the default. Addressability requires a USING statement and a register pointing to storage.

DSECT=NO

allocates space for the macro in the current DSECT or CSECT. In a reentrant program, DSECT=NO places the macro in the current DSECT, and addressability is accomplished without the individual USING statement required by DSECT=YES. In a nonreentrant program, DSECT=NO places the macro in the current CSECT, and addressability is obtained through the program base registers.

LIST=YES

causes the expansion of the macro to appear in the listing. This is the default.

LIST=NO

removes the macro expansion from the listing.

Usage Notes

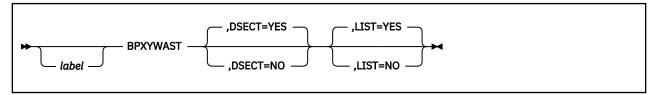
1. The BPXYVM7 mapping macro expands as follows:

VM7_VERSION1 VM7_GET_EXPORT_LIST VM7_GET_DUMP_LIST VM7_PCNFS_AUTH	EQU EQU EQU EQU	1 1 2 3
VM7P MAXGIDSIZE	EÕU	16
VM7P PCNFS VERSION1	EQU	1
VM7P PCNFS VERSION2	EÕŬ	2
VM7_MAXPATHLEN	EÕU	1024
VM7_MAXNAMELEN	EQU	256
VM7_MAXCOMMENTLEN	EQU	
VM7E_EXPORT_LIST	DS	0F
VM7E_VERSION	DS	
VM7E_ENTRY_COUNT	DS	
VM7E_ENTRY_TOTAL	DS	
VM7E_ENTRY		OF
VM7E_FILE_SYSTEM_LEN		
VM7E_WHO_COUNT	DS DS	F F
VM7E_WH0_TOTAL	DS	
VM7E_FILE_SYSTEM VM7E WHO LIST	DS	OC * Variable length OC
VM7E WHO LENGTH	DS	F
VM7E WHO	DS	OC * Variable length
VM7E LENGTH	EQU	*-VM7E EXPORT LIST
VM7D DUMP LIST	DŠ	0F
VM7D_VERSION	DS	F
VM7D ENTRY COUNT	DS	F
VM7D ENTRY TOTAL	DS	F

VM7D_ENTRY	DS	0F	
VM7D HOST LENGTH	DS	F	
VM7D_HOST_	DS	OC * Variable length	
VM7D FILE SYSTEM LEN	GTH DS		
VM7D FILE SYSTEM	DS	OC * Variable length	
VM7D_LENGTH	EQU		
VM7P PCNFS INPUT	DŠ	0F	
VM7P USERNAME LENGTH		F	
VM7P_USERNAME	DS	CL(VM7 MAXCOMMENTLEN)	
VM7P PASSWORD LENGTH		F	
VM7P PASSWORD	DS	CL(VM7 MAXCOMMENTLEN)	
VM7P CMI LENGTH	DS	F	
VM7P CMI	DS	CL(VM7 MAXCOMMENTLEN)	
VM7P INPUT LENGTH	EQU		
VM7P PCNFS OUTPUT	DS	0F	
VM7P VERSION	DS	F	
	DS		
VM7P_UID			
VM7P_GID	DS	F	
VM7P_VERSION2_DATA	DS	OF	
VM7P_GIDLIST_COUNT	DS	F	
VM7P_GID_LIST	DS	CL(VM7P_MAXGIDSIZE*4)	
VM7P_HOME_LENGTH	DS	F	
VM7P_HOME	DS	CL(VM7_MAXPATHLEN)	
VM7P_DEF_UMASK	DS	F	
VM7P_CM0_LENGTH	DS	F	
VM7P_CM0	DS	CL(VM7_MAXCOMMENTLEN)	
VM7P_OUTPUT_LENGTH	EQU	*-VM7P_PCNFS_OUTPUT	
	-		

2. In the VM7P_PCNFS_OUTPUT section, the information following VM7P_VERSION2_DATA is returned only when the *foreign_host* specified on the openvmf7 call supports Version 2 SUN PC-NFS requests (that is, when VM7P_VERSION is equal to VM7P_PCNFS_VERSION2).

BPXYWAST – Map the Wait Status Word



Purpose

Use the BPXYACC macro to map the wait status word used by OpenExtensions callable services.

Parameters

label

is an optional assembler label for the statement.

DSECT=YES

creates a DSECT for the macro. This is the default. Addressability requires a USING statement and a register pointing to storage.

DSECT=NO

allocates space for the macro in the current DSECT or CSECT. In a reentrant program, DSECT=NO places the macro in the current DSECT, and addressability is accomplished without the individual USING statement required by DSECT=YES. In a nonreentrant program, DSECT=NO places the macro in the current CSECT, and addressability is obtained through the program base registers.

LIST=YES

causes the expansion of the macro to appear in the listing. This is the default.

LIST=NO

removes the macro expansion from the listing.

Usage Notes

1. The PRINT OFF assembler statement overrides LIST=YES.

2. The BPXYWAST mapping macro expands as follows:

BPXYWAST	,		
WAST	DSECT	,	
	DS	XL2	Reserved for IBM use - Set to zeros
WASTEXITSTATUS	DS	0XL2	Exit Status value passed on the
*			BPX1EXI or BPX1MPC system calls
WASTEXITCODE	DS	0XL1	Exit return code for ending process
WASTSIGSTOP	DS	XL1	Signal that stopped process
WASTSIGTERM	DS	0XL1	Signal that terminated process
WASTSTOPFLAG	DS	XL1	Special flag value that qualifies the
*			reason for the process being stopped.
			* * * * * * * * * * * * * * * * * *
WASTDUMP	EQU	X'80'	Bit 0 of WASTSTOPFLAG on, a core dump
*			was taken when the process terminated
WASTSTOPFLAGSIG	EQU	X'7F'	Process stopped for a signal
WASTSTOPFLAGFORK	EQU	X'7E'	Process stopped for a fork
	FOU	VIDDI	(not currently supported)
WASTSTOPFLAGEXEC	EQU	X'7D'	Process stopped for an exec
* WAST#LENGTH	EOU	. MACT	(not currently supported)
WAS I #LENGIA	EQU	*-WASI	Length of this structure

Appendix A. Return Codes

This appendix describes the return codes returned by OpenExtensions callable services. Two lists are provided. The first list is arranged by value and contains a description of each return code. The second list, in <u>Table 6 on page 490</u>, is arranged alphabetically and contains a cross-reference to the corresponding values.

OpenExtensions Return Codes Listed by Numeric Value

Dec Value	Hex Value	Return Code	Description
1	0001	EDOM	Error in the domain
2	0002	ERANGE	Result is too large
111	006F	EACCES	Permission is denied
112	0070	EAGAIN	The resource is temporarily unavailable
113	0071	EBADF	The file descriptor is incorrect
114	0072	EBUSY	The resource is busy
115	0073	ECHILD	No child process exists
116	0074	EDEADLK	A resource deadlock is avoided
117	0075	EEXIST	The file or socket exists
118	0076	EFAULT	The address is incorrect
119	0077	EFBIG	The file is too large
120	0078	EINTR	A function call is interrupted
121	0079	EINVAL	The parameter is incorrect
122	007A	EIO	An I/O error occurred
123	007B	EISDIR	The file specified is a directory
124	007C	EMFILE	Too many files are open for this process
125	007D	EMLINK	Too many links occurred
126	007E	ENAMETOOLONG	The filename is too long
127	007F	ENFILE	Too many files are open in the system
128	0080	ENODEV	No such device exists
129	0081	ENOENT	No such file or directory exists
130	0082	ENOEXEC	The exec call contained a format error
131	0083	ENOLCK	No locks are available
132	0084	ENOMEM	Not enough space is available
133	0085	ENOSPC	No space is left on the device
134	0086	ENOSYS	The function is not implemented

Table 5. OpenExtensions Return Codes by Numeric Value

Dec Value	Hex Value	Return Code	Description
135	0087	ENOTDIR	Not a directory
136	0088	ENOTEMPTY	The directory is not empty
137	0089	ENOTTY	The I/O control operator is inappropriate
138	008A	ENXIO	No such device or address exists
139	008B	EPERM	The operation is not permitted
140	008C	EPIPE	The pipe is broken
141	008D	EROFS	The specified file system is read only
142	008E	ESPIPE	The seek is incorrect
143	008F	ESRCH	No such process or thread exists
144	0090	EXDEV	A link to a file on another file system was attempted
145	0091	E2BIG	The parameter list is too long
146	0092	ELOOP	A loop is encountered in symbolic links
147	0093	EILSEQ	The byte sequence is illegal
151	0097	ECMSSTORAGE	Storage management error
156	009C	ECMSINITIAL	Process Initialization error
157	009D	ECMSERR	A CMS environmental or internal error has occurred
159	009F	ECMSPFSFILE	The physical file system encountered a permanent file error
162	00A2	ECMSPFSPERM	The physical file system encountered a system error
227	00E3	EBUFLEN	Buffer not long enough for path name
228	00E4	EEXTLINK	The target of the operation is an external link
229	00E5	ENODD	No pathdef for the ddname in effect
230	00E6	ECMSESMERR	CMS ESM error
231	00E7	ECPERR	CP DIAGNOSE error
1002	03EA	EIBMSOCKOUTOFRANGE	The socket number assigned by the client interface code is out of range.
1003	03EB	EIBMSOCKINUSE	The socket number assigned by the client interface code is already in use.
1005	03ED	EOFFLOADboxERROR	Offload box error.
1008	03F0	EIBMCONFLICT	A conflicting call is already outstanding on the socket.
1009	03F1	EIBMCANCELLED	The request has been cancelled by a SOCKcallCANCEL request.
1100	044C	ENOTBLK	A block device is required.
1101	044D	ETXTBSY	The text file is busy.

Table 5. OpenExtensions Return Codes by Numeric Value (continued)

Dec Value	Hex Value	Return Code	Description
1102	044E	EWOULDBLOCK	The descriptor is marked nonblocking, and the requested function cannot complete immediately.
1103	044F	EINPROGRESS	The operation is now in progress.
1104	0450	EALREADY	An operation is already in progress.
1105	0451	ENOTSOCK	A socket operation has been requested on a nonsocket.
1106	0452	EDESTADDRREQ	A destination address is required.
1107	0453	EMSGSIZE	The message is too large to be sent all at once, as required.
1108	0454	EPROTOTYPE	The socket type is incorrect.
1109	0455	ENOPROTOOPT	The protocol or socket option is not available.
1110	0456	EPROTONOSUPPORT	The protocol is not supported.
1111	0457	ESOCKTNOSUPPORT	The socket type is not supported.
1112	0458	EOPNOTSUPP	The referenced socket is not a type that supports the requested function.
1113	0459	EPFNOSUPPORT	The protocol family is not supported.
1114	045A	EAFNOSUPPORT	The address family is not supported.
1115	045B	EADDRINUSE	The address is already in use.
1116	045C	EADDRNOTAVAIL	Cannot assign the requested address.
1117	045D	ENETDOWN	The network is down.
1118	045E	ENETUNREACH	The network is unreachable.
1119	045F	ENETRESET	The network dropped the connection on reset.
1120	0460	ECONNABORTED	The software caused the connection to abort.
1121	0461	ECONNRESET	The connection was reset by the peer.
1122	0462	ENOBUFS	Insufficient buffer space is available.
1123	0463	EISCONN	The socket is already connected.
1124	0464	ENOTCONN	The socket is not connected.
1125	0465	ESHUTDOWN	Cannot send after a socket shutdown.
1126	0466	ETOOMANYREFS	Tthere are too many references — cannot splice.
1127	0467	ETIMEDOUT	The connection timed out.
1128	0468	ECONNREFUSED	The connection attempt was rejected.
1129	0469	EHOSTDOWN	The host is down.
1130	046A	EHOSTUNREACH	There is no route to the host.

Τ

1131

1132

046B

046C

EPROCLIM

EUSERS

There are too many processes.

There are too many users.

Dec Value	Hex Value	Return Code	Description
1133	046D	EDQUOT	The disk quota has been exceeded.
1134	046E	ESTALE	The NFS file handle is stale.
1135	046F	EREMOTE	There are too many remote levels in the path.
1136	0470	ENOSTR	The device is not a stream.
L137	0471	ETIME	The timer has expired.
1138	0472	ENOSR	There are no streams resources.
L139	0473	ENOMSG	No message of the desired type
L140	0474	EBADMSG	Trying to read an unreadable message.
L141	0475	EIDRM	The identifier has been removed.
1142	0476	ENONET	The machine is not on the network.
1143	0477	ERREMOTE	The object is remote.
L144	0478	ENOLINK	The link has been severed.
.145	0479	EADV	Advertise error.
L146	047A	ESRMNT	srmount error.
L147	047B	ECOMM	Communication error on send.
L148	047C	EPROTO	Protocol error.
L149	047D	EMULTIHOP	Protocol error.
L150	047E	EDOTDOT	Cross mount point.
L151	047F	EREMCHG	Remote address change.
L152	0480	ECANCELED	The asynchronous I/O request has been canceled.
L160	0488	ENOREUSE	Socket descriptor reuse is not supported.
28672	7000	EBindModError	Error code issued by the DMSBX2WR CMS Binder routine that is invoked by DMSBX1WR, the intercept routine to BPX1WRT. This routine will write either a standard or extended format CMS module file or invoke the real BPX1WRT routine to write a BFS program object.
28928	7100	EBindNXError	Error code issued by the DMSBX2WX CMS Binder routine that is invoked by DMSBX2WR to check if a non-executable linear program object can replace an existing module file.

Table 5. OpenExtensions Return Codes by Numeric Value (continued)

OpenExtensions Return Codes Listed by Symbolic Name

Table 6. OpenExtensions Return Codes by Symbolic Name

Return Code	Decimal	Нех
EACCES	111	006F
EADDRINUSE	1115	045B

Return Code	Decimal	Hex	
EADDRNOTAVAIL	1116	045C	
EADV	1145	0479	
EAFNOSUPPORT	1114	045A	
EAGAIN	112	0070	
EALREADY	1104	0450	
EBADF	113	0071	
EBADMSG	1140	0474	
EBindModError	28672	7000	
EBindNXError	28928	7100	
EBUFLEN	227	00E3	
EBUSY	114	0072	
ECANCELED	1152	0480	
ECHILD	115	0073	
ECMSSTORAGE	151	0097	
ECMSERR	157	009D	
ECMSESMERR	230	00E6	
ECMSINITIAL	156	009C	
ECMSPFSFILE	159	009F	
ECMSPFSPERM	162	00A2	
ECOMM	1147	047B	
ECONNABORTED	1120	0460	
ECONNREFUSED	1128	0468	
ECONNRESET	1121	0461	
ECPERR	231	00E7	
EDEADLK	116	0074	
EDESTADDRREQ	1106	0452	
EDOM	1	0001	
EDOTDOT	1150	047E	
EDQUOT	1133	046D	
EEXIST	117	0075	
EEXTLINK	228	00E4	
EFAULT	118	0076	
EFBIG	119	0077	
EHOSTDOWN	1129	0469	

Table 6. OpenExtensions Return Codes by Symbolic Name (continued)

Table 6. OpenExtensions Return Codes by Symbolic Name (continued)

Return Code	Decimal	Hex	
EHOSTUNREACH	1130	046A	
EIBMCANCELLED	1009	03F1	
EIBMCONFLICT	1008	03F0	
EIBMSOCKINUSE	1003	03EB	
EIBMSOCKOUTOFRANGE	1002	03EA	
EIDRM	1141	0475	
EILSEQ	147	0093	
EINPROGRESS	1103	044F	
EINTR	120	0078	
EINVAL	121	0079	
EIO	122	007A	
EISCONN	1123	0463	
EISDIR	123	007B	
ELOOP	146	0092	
EMFILE	124	007C	
EMLINK	125	007D	
EMSGSIZE	1107	0453	
EMULTIHOP	1149	047D	
ENAMETOOLONG	126	007E	
ENETDOWN	1117	045D	
ENETRESET	1119	045F	
ENETUNREACH	1118	045E	
ENFILE	127	007F	
ENOBUFS	1122	0462	
ENODD	229	00E5	
ENODEV	128	0080	
ENOENT	129	0081	
ENOEXEC	130	0082	
ENOLCK	131	0083	
ENOLINK	1144	0478	
ENOMEM	132	0084	
ENOMSG	1139	0473	
ENONET	1142	0476	
ENOPROTOOPT	1109	0455	

Return Code	Decimal	Hex	
ENOREUSE	1160	0488	
ENOSPC	133	0085	
ENOSR	1138	0472	
ENOSTR	1136	0470	
ENOSYS	134	0086	
ENOTBLK	1100	044C	
ENOTCONN	1124	0464	
ENOTDIR	135	0087	
ENOTEMPTY	136	0088	
ENOTSOCK	1105	0451	
ENOTTY	137	0089	
ENXIO	138	008A	
EOFFLOADboxERROR	1005	03ED	
EOPNOTSUPP	1112	0458	
EPERM	139	008B	
EPFNOSUPPORT	1113	0459	
EPIPE	140	008C	
EPROCLIM	1131	0459	
EPROTO	1148	047C	
EPROTONOSUPPORT	1110	0456	
EPROTOTYPE	1108	0454	
ERANGE	2	0002	
EREMCHG	1151	047F	
EREMOTE	1135	046F	
EROFS	141	008D	
ERREMOTE	1143	0477	
ESHUTDOWN	1125	0465	
ESOCKTNOSUPPORT	1111	0457	
ESPIPE	142	008E	
ESRCH	143	008F	
ESRMNT	1146	047A	
ESTALE	1134	046E	
ETIME	1137	0471	
ETIMEDOUT	1127	0467	

Table 6. OpenExtensions Return Codes by Symbolic Name (continued)

Table 6. OpenExtensions Return Codes by Symbolic Name (continued)

Return Code	Decimal	Hex
ETOOMANYREFS	1126	0466
ETXTBSY	1101	044D
EUSERS	1132	046C
EWOULDBLOCK	1102	044E
EXDEV	144	0090
E2BIG	145	0091

Appendix B. Reason Codes

This appendix describes the reason codes returned by OpenExtensions callable services. Only the character value is intended as an interface for programmers.

This appendix contains three sections:

- <u>"OpenExtensions Reason Codes Listed by Numeric Value" on page 495</u>. This list describes the action required to correct each error.
- "Special CMS File Pool Server and BFS Client Reason Codes" on page 532.
- "OpenExtensions Reason Codes Listed by Symbolic Name" on page 534. In this list, reason code names are cross-referenced to reason code values.

OpenExtensions Reason Codes Listed by Numeric Value

The reason code is made up of 4 bytes in the format *ccccrrr*, where:

сссс

is a halfword reason code qualifier

rrrr

is the halfword reason code

The two high-order bytes of the reason codes returned by OpenExtensions services contain a value that is used to qualify the contents of the two low-order bytes. If the contents of the two high-order bytes is within the range 0000 to X'21FF', the error represented by the reason code is defined by OpenExtensions. If the contents of the two high-order bytes is outside the range, the error represented by the reason code is not an OpenExtensions reason code.

Use Table 7 on page 495 to determine where you can find information on the reason codes returned by callable services.

Return Code	Reason Code Qualifier	Reason Code Returned By
A3	0000-21FF	External security manager (ESM). See the specific ESM service for the meaning of these reason codes.
A2	5B00-5BFF	File pool server and BFS client. See <u>"Special CMS</u> File Pool Server and BFS Client Reason Codes" on page 532 for descriptions of these reason codes.
7000, 7100	8300	z/VM: Program Management Binder for CMS utilizes POSIX callable services to process program object data. When errors are detected an error message is generated, and then the following z/OS [®] MVS [™] Program Management Binder message (containing the OpenExtensions reason code, <i>rsn</i>) is issued:
		IEW2796S DF16 FILE ASSOCIATED WITH DDNAME /fd CANNOT BE WRITTEN. HFS WRITE ISSUED RETURN CODE <i>rc</i> AND REASON CODE <i>rsn</i> . The following table contains descriptions of these reason codes.

Table 7. Location of Return Information

Table 7. Location of Return Information (continued)

Return Code	Reason Code Qualifier	Reason Code Returned By
All (except A2, A3)		OpenExtensions. The following table contains descriptions of these reason codes.

Table 8. OpenExtensions Reason Codes by Numeric Value

Dec Value	Hex Value	Description
0	0000	JROK: The return code value describes the error.
		Action: Refer to the return code for information on the error.
37	0025	JRUnexpectedErr: An unexpected error occurred.
		Action: See your IBM service representative.
40	0028	JRMaxProc: The maximum number of processes was exceeded.
		Action: Retry after some processes have ended.
46	002E	JRFilesysNotThere: The file system named does not exist.
		Action: The file system specified on the service could not be found.
48	0030	JRNegativeValueInvalid: A negative value cannot be supplied for one of the parameters.
		Action: Enter the call again after changing the offending parameter to a valid value.
50	0032	JrUnlMountRO: The unlink call was on a read-only file system.
		Action: For the file to be unlinked, the file system must be mounted in read/write mode.
51	0033	JRRFileWrOnly: A call tried to read a file opened as write-only.
		Action: Reopen the file for read or read/write access.
52	0034	JRWFileRdOnly: A call tried to write to a file opened as read-only.
		Action: Reopen the file for write or read/write access.
54	0036	JRNegFileDes: A negative file descriptor was requested.
		Action: Reissue the request with a nonnegative file descriptor.
55	0037	JRFileDesNotInUse: The requested file descriptor is not in use.
		Action: Reissue the request with an open file descriptor.
56	0038	JRMkDirExist: The requested file directory already exists.
		Action: A directory by this name exists. The MKDIR request cannot be processed. Correct the name and retry the operation.
57	0039	JRPathTooLong: The path name is too long.
		<i>Action:</i> The path name was found to be larger than PATH_MAX (1023). Either the name specified was too long, or the name generated as a result of using symbolic links was too long Correct the name and retry the operation.
58	003A	JRNullInPath: The path name contains a null.
		<i>Action:</i> Check the path name specified to find and remove the embedded null. If the request was for a symbolic link, there must be no nulls within the contents of the symbolic link.

Table 8. OpenExtensions Reason Codes by Numeric Value (continued)

Dec /alue	Hex Value	Description
59	003B	JRNotSysRoot: A relative path name is allowed only for processes.
		Action: See your IBM service representative.
60	003C	JRCompNotDir: A node in the path name is not a directory.
		<i>Action:</i> One of the components of the path name was found to not be a directory. All but the final component of the name must be directories. Correct the path name and retry the operation.
61	003D	JRDirNotFound: A directory in the path name was not found.
		<i>Action:</i> One of the directories specified was not found. Verify that the name specified is spelled correctly.
62	003E	JRCompNameTooLong: A component in the path name was too long.
		Action: One of the components of the path name was found to be larger than NAME_MAX (255). Correct the path name and retry the operation.
63	003F	JRInvOpenFlags: The open call detected incorrect open flags.
		<i>Action:</i> The OPEN request cannot be processed. Correct the open flags and retry the operation.
65	0041	JRTrNotRegFile: The ftruncate call is valid only on a regular file.
		<i>Action:</i> To be able to truncate a file, you must specify the File_descriptor for a file, not for a directory or a FIFO.
66	0042	JRCINeedClose: The closedir call was for a file that was opened with the open call.
		Action: Retry the request, using CLOSE.
67	0043	JRPfsDead: The file system owning the file is no longer active.
		Action: See your IBM service representative.
68	0044	JRMkDir: The mkdir service is not supported by this file system.
		Action: Verify that the operation was performed on a physical file system that supports the operation.
69	0045	JRClose: Vnode operation CLOSE is not supported by this file system.
		<i>Action:</i> Verify that the operation was performed on a physical file system that supports the operation.
70	0046	JRRdwr: Vnode operation RDWR is not supported by this file system.
		<i>Action:</i> Verify that the operation was performed on a physical file system that supports the operation.
71	0047	JRLookup: Lookup is not supported by this file system.
		<i>Action:</i> Verify that the operation was performed on a physical file system that supports the operation.
73	0049	JRVnodGet: A cell pool get for a vnode failed.
		Action: See your IBM service representative.

Dec Value	Hex Value	Description
75	004B	JROpen: The open service is not supported by this file system.
		<i>Action:</i> Verify that the operation was performed on a physical file system that supports the operation.
76	004C	JRCreate: The create service is not supported by this file system.
		<i>Action:</i> Verify that the operation was performed on a physical file system that supports the operation.
77	004D	JRNoPath: The path length is not greater than 0.
		Action: There must be a positive length passed for the path name length.
79	004F	JRChdNotDir: The chdir service is valid only for directory files.
		Action: Reissue the chdir service specifying, the name of a directory file.
80	0050	JRChdNoEnt: The chdir service was invoked with the name of a nonexisting file.
		Action: Reissue the chdir service, specifying the name of an existing directory file.
85	0055	JRMkDirROnly: The directory cannot be created in a read-only file system.
		<i>Action:</i> The file system was mounted read-only. The mkdir service request cannot be processed.
86	0056	JRLnkDir: Hard links cannot be made to directory files.
		Action: Use the symlink service to create a symbolic link to the desired directory.
87	0057	JRLskOnPipe: The lseek service cannot be performed on a pipe.
		Action: The lseek service must be performed on either a regular file or a directory.
88	0058	JRLskOffsetIsInvalid: The offset given for lseek service is incorrect.
		Action: The final cursor value on an Iseek call cannot be a negative number. If the Reference_point specified "Set" the offset must be nonnegative. If the Reference_point specified "Current", then the sum of the input offset and the current cursor value must be nonnegative. If the Reference_point specified "End", then the sum of the input offset and the cursor value of the end of the file must be nonnegative.
89	0059	JRLskWhenceIsInvalid: The whence given for the lseek service is incorrect.
		Action: The lseek operation can specify a Reference_point of either "Set", "Current", or "End
90	005A	JRFSNotStart: The specified file system type is not supported.
		Action: The file_system_type specified on a mount request must be VMBFS.
91	005B	JRIsMounted: The file system is already mounted.
		Action: If the file system must be mounted on the specified mountpoint, first unmount it, and then reissue the request.

Table 8. OpenExtensions Reason Codes by Numeric Value (continued)

Table 8. OpenExtensions Reason Codes by Numeric Value (continued)

Dec Value	Hex Value	Description
92	005C	JRMountPt: A problem was found with the mount point specified.
		Action: The problem found depends on the return code received with this reason code.
		• If the return code is ENOENT, the path name specified could not be found.
		 If the return code is ENOTDIR, the path name did not specify a directory.
		 If the return code is EINVAL, the path name specified refers to the root of an already mounted file system.
93	005D	JRUnlNoEnt: The file to unlink does not exist.
		Action: The file has either already been unlinked, or it never existed. Verify that the path name was correct.
94	005E	JRUnlDir: The unlink service was requested on a directory file.
		Action: To remove a directory, use the rmdir service.
95	005F	JROutOfOfteCells: The system was unable to obtain a cell from the OFTE cell pool.
		Action: See your IBM service representative.
96	0060	JRReadOnlyFileSetWriteReq: An open request for write was entered for a file system that was mounted read-only.
		<i>Action:</i> The open service request cannot be processed. Mount the file system for read-write access and reissue the open request.
97	0061	JRReadOnlyFileSetCreatReq: A file cannot be created in a read-only file system.
		<i>Action:</i> The file system was mounted read-only. The open create service request cannot be processed.
98	0062	JRNoFileNoCreatFlag: A service tried to open a nonexistent file without O_CREAT.
		<i>Action:</i> The open service request cannot be processed. Correct the name or the open flags, and retry the operation.
99	0063	JRFileExistsExclFlagSet: The file exists, but O_EXCL is specified on the open call.
		<i>Action:</i> The open service request cannot be processed. Correct the name or the open flags, and retry the operation.
100	0064	JRDirWriteRequest: The service tried to open a directory for write access.
		<i>Action:</i> The open service request cannot be processed. Correct the name or the open flags, and retry the operation.
101	0065	JROpenFlagConflict: The call tried to open a file with O_RDONLY and O_TRUNC specified.
		<i>Action:</i> The open service request cannot be processed. Correct the open flags and retry the operation.
103	0067	JRParmTooLong: On the mount, a parameter field longer than 1024 was specified.
		Action: Specify a parameter length not be longer than 1024 bytes.

Dec Value	Hex Value	Description
104	0068	JRRemove: Vn_Remove is not supported by the physical file system.
		<i>Action:</i> Verify that the operation was performed on a physical file system that supports the operation.
105	0069	JRBothMode: On the mount service, both read and read/write were specified.
		Action: The Mount_mode on a mount service cannot specify both read-write and read-only.
106	006A	JRNeitherMode: On the mount service, neither read nor read/write were specified.
		Action: The Mount_mode on a mount service must specify either read-write and read-only.
107	006B	JRBuffTooSmall: The buffer for return information is too small.
		<i>Action:</i> The length of the buffer specified on the service was not large enough to contain the data to be returned.
108	006C	JRFileNotThere: The requested file does not exist.
		Action: The service cannot be performed unless the named file exists.
109	006D	JRReadDir: The readdir service vnode operation is not supported.
		<i>Action:</i> Verify that the operation was performed on a physical file system that supports the operation.
110	006E	JRGetAttr: GetAttr is not supported by this file system.
		<i>Action:</i> Verify that the operation was performed on a physical file system that supports the operation.
112	0070	JRRddFileNotDir: The readdir service request was on a file that was not opened as a directory.
		Action: Use the opendir service to open the directory.
113	0071	JRTargetNotDir: The opendir service did not specify a directory.
		<i>Action:</i> The opendir service request cannot be processed. Correct the name and retry the operation.
114	0072	JROpenDirNotFound: The directory specified on the opendir service did not exist.
		<i>Action:</i> The opendir service request cannot be processed. Correct the name and retry the operation.
117	0075	JRSpFileExists: The file specified on the mknod service already existed.
		<i>Action:</i> A file by this name exists. The mknod service request cannot be processed. Correct the name and retry the operation.
118	0076	JRReadOnlyFileSetMknodReq: A special file cannot be created on a read-only file system.
		Action: Specify another file system or unmount and remount the current file system.
119	0077	JRRmDir: The rmdir service vnode operation is not supported.
		Action: Verify that the operation was performed on a physical file system that supports the operation.

Table 8. OpenExtensions Reason Codes by Numeric Value (continued)

Table 8. OpenExtensions Reason Codes by Numeric Value (continued)

Dec Value	Hex Value	Description
120	0078	JRPathNotDir: The path name does not specify a directory.
		<i>Action:</i> The service requested requires a directory, but the path name passed is not for a directory.
121	0079	JRReadOnlyFS: This operation does not work on a read-only file system.
		Action: The service was requested for a file system that was mounted read-only. The service requires that the file system be mounted read/write.
123	007B	JRDiffFileSets: The rename service is not supported across file systems.
		<i>Action:</i> The rename service cannot be performed across file systems. Rename the file, specifying a new name within the same file system.
124	007C	JRNewNotDir: The new name specified on the rename service is not a directory.
		Action: If a directory is to be renamed to an existing file name, that file name must refer to a directory file.
125	007D	JRNewIsDir: The new name specified on the rename service is a directory.
		<i>Action:</i> If a nondirectory is to be renamed to an existing file name, that file name must not refer to a directory file.
126	007E	JROldNoExist: The old name specified on the rename service does not exist.
		Action: The file to be renamed does not exist. Reissue the request with an existing file name
127	007F	JRIsFSRoot: The name specified is in use as a file system root.
		Action: The function cannot be performed on the root of the file system.
128	0800	JRRename: The rename service vnode operation is not supported.
		Action: See your IBM service representative.
130	0082	JRDotOrDotDot: The requested function cannot be performed against . or
		Action: Neither . nor can be specified for this operation.
132	0084	JRInternalError: An internal error was detected.
		Action: See your IBM service representative.
134	0086	JRBadEntryCode: An incorrect entry code was specified on this request.
		<i>Action:</i> A command code or entry code specified on the request is not correct. Reissue the command using a valid command code.
136	0088	JRFdAllocErr: An error occurred while trying to allocate a filedes page.
		Action: Close any file descriptors that are no longer needed.
138	008A	JRBytes2RWZero: The number of bytes requested to read or write is negative.
		Action: Specify a positive number for the number of bytes to be read or written.
139	008B	JRRwdFileNotDir: The rewinddir service was on a file that is not a directory.
		<i>Action:</i> The rewinddir service requires that the file descriptor passed on input refer to a directory.

Dec Value	Hex Value	Description
140	008C	JRRootNode: The requested operation cannot be done on a root.
		Action: The function was requested for a file system root, but it cannot be done on a root.
141	008D	JRInvalidSignal: A signal number specified is incorrect.
		Action: Reissue the request with a valid signal number.
142	008E	JRInvalidSigAct: The action is incorrect for the specified signal.
		Action: Reissue the request with a valid signal action.
143	008F	JRInvalidSigHow: The how operand specified is incorrect.
		Action: Reissue the request with a valid how operand.
144	0090	JRNotForDir: The system cannot perform the requested function on a directory.
		<i>Action:</i> The file descriptor specified refers to a directory file, and the request is not valid for such a file descriptor. Reissue the request specifying a nondirectory file descriptor.
145	0091	JROIdPartOfNew: The old name specified on the rename service is part of the new name.
		<i>Action:</i> Reissue the rename request, specifying a new name that does not contain the old name.
156	009C	JRTrOpenedRO: The ftruncate service was for a file opened in read-only mode.
		Action: To be able to truncate a file, you must open it for write.
157	009D	JRTrMountedRO: The ftruncate service was for a file on a file system mounted in read-only mode.
		<i>Action:</i> For you to be able to truncate a file, it must not be on a file system that has been mounted in read-only mode.
158	009F	JRTrNegOffset: A negative offset was given to the ftruncate service.
		Action: To truncate a file, specify a nonnegative File_length.
160	00A0	JROutOfLocks: The file system has run out of locks.
		<i>Action:</i> When a file system lock was requested, there were no more left in the system. Try again later.
161	00A1	JRMount: The mount service VFS operation is not supported.
		<i>Action:</i> Verify that the operation was performed on a physical file system that supports the operation.
162	00A2	JRUMount: The unmount service VFS operation is not supported.
		<i>Action:</i> Verify that the operation was performed on a physical file system that supports the operation.
164	00A4	JRRoot: The Root VFS operation is not supported.
		<i>Action:</i> Verify that the operation was performed on a physical file system that supports the operation.

Table 8. OpenExtensions Reason Codes by Numeric Value (continued)

Table 8. OpenExtensions Reason Codes by Numeric Value (continued)

Dec Value	Hex Value	Description
168	00A8	JRInvalidVnode: The vnode returned is not valid.
		Action: See your IBM service representative.
169	00A9	JRInvalidParms: An incorrect combination of parameters was specified.
		Action: The actual problem depends on the service.
		 For a mount service, Mount_mode must not specify any values unrelated to a mount service.
		 For an unmount service, Flags must not specify any values unrelated to an unmount service and must not specify mutually exclusive requests.
		• For all others, correct the specified parameters and reissue the request.
175	00AF	JRLockErr: The file system had a lock error.
		Action: See your IBM service representative.
176	00B0	JRUserNotPrivileged: The requester of the service is not privileged.
		<i>Action:</i> The requested service required a privileged user. Check the documentation for the service to understand what privilege is required.
177	00B1	JRUnexpectedError: An unexpected return value was received.
		Action: See your IBM service representative.
180	00B4	JRQuiesced: There was a previous quiesce request.
		<i>Action:</i> The file system required for the current function has been quiesced. After the file system has been unquiesced, retry this service.
182	00B6	JRPfsSuspend: The physical file system needs to be restarted.
		Action: Contact your IBM service representative.
184	00B8	JRNoStorage: Error obtaining free storage.
		<i>Action:</i> You must either free some virtual storage or increase the size of your virtual machine. To increase the size of your virtual machine, use the DEFINE command; then reIPL CMS and enter the original command again.
256	0100	JRTrunc: Vnode operation trunc is not supported by this file system.
		<i>Action:</i> Verify that the operation was performed on a physical file system that supports the operation.
257	0101	JRFsync: Vnode operation fsync is not supported by this file system.
		<i>Action:</i> Verify that the operation was performed on a physical file system that supports the operation.
258	0102	JRSetAttr: Vnode operation setattr is not supported by this file system.
		<i>Action:</i> Verify that the operation was performed on a physical file system that supports the operation.

Dec Value	Hex Value	Description
259	0103	JRSymFileAlreadyExists: The file requested for creation as a symbolic link already exists.
		<i>Action:</i> The link name specified on a symlink service request is an existing file name. Reissue the request specifying a link name that does not already exist.
260	0104	JRSymlink: The symbolic link vnode operation is not supported.
		<i>Action:</i> Verify that the operation was performed on a physical file system that supports the operation.
261	0105	JRFileNotSymLink: The file requested for readlink service is not a symbolic link.
		<i>Action:</i> Reissue the readlink service request specifying the name of a file other than a symbolic link.
262	0106	JRReadlink: The readlink vnode operation is not supported.
		<i>Action:</i> Verify that the operation was performed on a physical file system that supports the operation.
263	0107	JRMknodInvalidType: The mknod service invoked with incorrect file type parameter.
		<i>Action:</i> The type specified in the mknod service is not supported. The service cannot be processed. The mknod service accepts only FT_CHARSPEC and FT_FIFO. See BPXYFTYP. Correct the type parameter and retry the operation.
264	0108	JREndingSlashMknod: The path name ended with slash on the mknod service.
		<i>Action:</i> The path name specified for a mknod service request ended with a slash. The service request cannot be processed. Correct the name and retry the operation.
265	0109	JREndingSlashOCreat: The path name ended with slash on the open o_creat service.
		<i>Action:</i> The open service request cannot be processed. Correct the name and retry the operation.
266	010A	JRLnkNoEnt: The service tried to link to nonexistent file.
		Action: Use the open service to create the file, or reissue the request specifying an existing file name.
267	010B	JRLnkNewPathExists: The service tried to add a link whose name already exists.
		Action: Reissue the request, specifying a new path name that does not already exist.
268	010C	JRLnkAcrossFilesets: The service tried to link across file systems.
		<i>Action:</i> Reissue the request, specifying a new path name that is within the same file system a the existing path name.
269	010D	JRLnkROFileset: The service tried to add a directory entry on a read-only file system.
		<i>Action:</i> For you to create a link to the existing path name, the file system must be mounted in read-write mode.
270	010E	JRLink: Vn_Link is not supported by this physical file system.
		<i>Action:</i> Verify that the operation was performed on a physical file system that supports the operation.

Table 8. OpenExtensions Reason Codes by Numeric Value (continued)

Table 8. OpenExtensions Reason Codes by Numeric Value (continued)

Dec Value	Hex Value	Description
271	010F	JRExecNmLenZero: The length of the executable name passed was zero.
		<i>Action:</i> The parameter specifying the length of the program name to be run contained zero. Correct the program name length and resubmit the job.
274	0112	JRFsFailStorage: Spawn failed, due to unavailable file system storage.
		Action: See your IBM service representative.
276	0114	JRNotPermitted: You are not permitted to signal to the specified process ID (PID).
		<i>Action:</i> Reissue the request specifying a PID that you are authorized to send a signal to, or reissue the request from a superuser ID.
277	0115	JRBuffLenInvalid: The length of the buffer is less than or equal to zero.
		<i>Action:</i> The buffer length specified for this request was either a negative number, or was zero Retry the request specifying a valid buffer length parameter.
281	0119	JRNotSupportedForFileType: The requested service is not supported for this file type.
		Action: Reissue the request, specifying a file of the correct type for the request.
282	011A	JRInvalidSymLinkLen: The contents specified for the symbolic link has an incorrect length.
		Action: Reissue the symlink request specifying a path length greater than or equal to zero, buless than 1023.
283	011B	JRInvalidSymLinkComp: The contents specified for symbolic link has an incorrect component.
		<i>Action:</i> The contents of a symbolic link must consist of components whose length cannot exceed 255 characters.
284	011C	JRFileNotOpen: The file is not opened.
		Action: Reissue the request specifying an open file descriptor.
285	011D	JRTooManySymlinks: Too many symbolic links were encountered in the path name.
		<i>Action:</i> While attempting to resolve the input path name, more than POSIX_SYMLOOP (8) symbolic links were found.
287	011F	JRExecNotRegFile: The file name specified on the exec is not a regular file.
		Action: The exec service detected that the file name specified by the path name argument is not a regular type file. Correct the path name argument and resubmit the job.
290	0122	JRInactive: The vnode operation inactive is not supported by the file system.
		Action: See your IBM service representative.
291	0123	JRInvalidMajorNumber: Character special file system detected an incorrect device major number.
		<i>Action:</i> This character special file is not supported by any device drivers installed on this system. The request cannot be processed. Correct the path name and retry the request.
293	0125	JRRdandWRTforPipe: The open call on a pipe was for read/write.
		Action: The request cannot be processed. Correct the open flags and retry the request.

Table 8. OpenExtensions Reaso	n Codes by Numeric Value (continued)
-------------------------------	--------------------------------------

Dec Value	Hex Value	Description
296	0128	JROpenforWriteNoReaders: Open for write was done before any open for read.
		<i>Action:</i> Open for write was requested while file flags indicated O_NONBLOCK and before any open for read. The request cannot be processed. An open for read request must precede an open for write request.
297	0129	JRNoReaders: The service tried to write before any open for reads.
		Action: An open for read must be performed.
301	012D	JRSyscallAbend: An abend occurred in a system call.
		Action: See your IBM service representative.
302	012E	JRBadAddress: An incorrect address was encountered when the system tried to move data.
		<i>Action:</i> An error occurred while the system was accessing the user data. Check for incorrect input parameters passed to the system call.
304	0130	JRSigDuringWait: A signal occurred during a wait.
		<i>Action:</i> While the service was waiting for a to be performed, a signal was received to interrupt it.
307	0133	JRRdnorWRTforPipe: The open service on a pipe was for neither read nor write.
		Action: The request cannot be processed. Correct the open flags and retry the service.
309	0135	JRNoData: There is no data in this pipe.
		Action: Try this service again later.
310	0136	JRUserNotAuthorized: The user is not authorized for the requested file descriptor.
		<i>Action:</i> When the specified file descriptor was opened, the user was executing in an authorized state. However, the user is now no longer authorized to use this file descriptor. Reissue the request, specifying a file descriptor to which the user has authority.
312	0138	JRFileIsBlocked: The file is blocked.
		Action: The request cannot be processed. Try again later.
313	0139	JRIoctl: The ioctl service is not supported by this file system.
		<i>Action:</i> Verify that the operation was performed on a physical file system that supports the operation.
314	013A	JRInvalidPid: The process ID (PID) was not found, and the signal was not sent.
		<i>Action:</i> The target PID was either ended, or it never existed. Retry the function with an existing PID.
319	013F	JRInvTermStat: An incorrect process termination status was passed to BPX1MPC.
		Action: Structure BPXYWAST describes the valid terminating status.
324	0144	JRSignalsNotBlocked: The service is not completed, and signals are not blocked.
		Action: This service can be run only if all signals are blocked.

Table 8. OpenExtensions Reason Codes by Numeric Value (continued)

Dec Value	Hex Value	Description
325	0145	JRFdTooBig: The requested file descriptor exceeds the DFLT_OPEN_MAX limit.
		<i>Action:</i> Reissue the request, specifying a file descriptor that does not exceed the DFLT_OPEN_MAX limit.
326	0146	JROpenMax: The maximum number of open files for this process was reached.
		Action: Close any file descriptors that are no longer needed.
329	0149	JRIOBufLengthInvalid: The input argument to the buffer length was incorrect.
		<i>Action:</i> The argument length specified for this request was either a negative number, or was greater than 1024. Retry the request specifying a valid argument length parameter.
330	014A	JRInvalidAmode: An incorrect access mode was specified on the access service.
		<i>Action:</i> The access mode specified on the access service either had none of the valid flags turned on, or it had unsupported bits turned on. Reissue the request specifying a valid access mode.
331	014B	JRAccess: The access vnode operation is not supported.
		<i>Action:</i> Verify that the operation was performed on a physical file system that supports the operation.
336	0150	JRBadAuditOption: An incorrect option code was specified for the chaudit service.
		Action: Reissue the request specifying a valid audit option code.
337	0151	JRExecFileTooBig: The size of the specified file exceeds the available virtual machine storage.
		<i>Action:</i> The exec service has detected that the size of the executable to be run exceeds the available virtual machine storage.
342	0156	JRSignalReceived: The call was interrupted by a signal.
		<i>Action:</i> A signal was received while this callable service was blocked. Retry the service, if appropriate.
359	0167	JRFuncNotSupported: The function is not supported by device driver.
		Action: See your IBM service representative.
391	0187	JRChowntoPipe: The fchown service was issued against a pipe.
		Action: This request cannot be performed against a pipe. Select a file descriptor that refers to a nonpipe file and reissue the request.
392	0188	JRChaudtoPipe: The fchaudit service was issued against a pipe.
		<i>Action:</i> This request cannot be performed against a pipe. Select a file descriptor that refers t a nonpipe file and reissue the request.
394	018A	JRWrongSsave: The caller's SVC level was incorrect.
		Action: A function was requested that requires the user to be running at the SVC level at which the thread was created or at which the cmssigsetup (BPX1MSS) service was issued. The condition is probably the result of issuing a service sensitive to SVC level after performin an operation such as CMSCALL or LINK that creates a new SVC level.

Dec Value	Hex Value	Description		
399	018F	JRQuiescing: The call did not complete. The file system is unmounting.		
		<i>Action:</i> The requested function cannot be performed while an unmount is in progress for a file system. Retry when the file system is mounted again.		
408	0198	JRInvIoctlCmd: The w_ioctl (BPX1IOC) service was invoked with an incorrect command.		
		Action: The command is not supported. Correct the program and rerun.		
425	01A9	JRNoCTTY: There is no controlling terminal for this process.		
		Action: The open request cannot be processed.		
430	01AE	JRBrlmNotActive: The byte range lock manager is not active.		
		<i>Action:</i> The byte range lock manager is trying to recycle. Reissue the request after the recycle has completed.		
431	01AF	JRBrImFileLockRecycling: File lock is being recycled; do not use until the file is closed by all users.		
		Action: The requested file can no longer be used for byte range locking. The file cannot be locked until it has been recycled. To recycle the file, close all file descriptors open for this file After all users have closed this file, it will be recycled. It may be some time before all open fil descriptors for this file have been closed.		
432	01B0	JRBrlmBadFileType: Byte range locking can be performed only on regular files.		
		Action: Reissue the request specifying the file descriptor for a regular file.		
433	01B1	JRBrlmNoReadAccess: Shared byte range locks are only for files open for read.		
		<i>Action:</i> To set a read lock on a file, it must be opened with read access. Reissue the request specifying a file descriptor that has read access to the file.		
434	01B2	JRBrlmNoWriteAccess: Exclusive byte range locks are only for files open for write.		
		<i>Action:</i> To set a write lock on a file, it must be opened with write access. Reissue the request specifying a file descriptor that has write access to the file.		
435	01B3	JRBrlmBadL_Type: A byte range lock request specified an l_type that is not valid.		
		Action: The value specified for l_type must be one of the following, found in BPXYBRLK:		
		F_RDLCK to set a read lock		
		F_WRLCK to set a write lock		
		F_UNLCK to unlock a range		
436	01B4	JRBrlmInvalidRange: A byte range lock extends to before the start of the file.		
		Action: The range specified by the l_start, l_whence, and l_len must not extend beyond the beginning of the file. Reissue the request specifying a valid range.		

Table 8. OpenExtensions Reason Codes by Numeric Value (continued)

Table 8. OpenExtensions Reason Codes by Numeric Value (continued)

Dec Value	Value	Description
437	01B5	JRBrlmBadL_Whence: A byte range lock request specified an l_whence that is not valid.
		Action: The value specified for l_whence must be one of the following, found in BPXYSEEK:
		• SEEK_SET
		• SEEK_CUR
		• SEEK_END
439	01B7	JRBrlmRangeNotAvailable: All or part of requested range is held by another user.
		Action: Issue a set lock with wait request to obtain the requested lock when all current users and waiters have freed it.
440	01B8	JRBrlmDeadLockDetected: Waiting on the specified range will cause a deadlock.
		<i>Action:</i> To avoid deadlock, release the locks being held before requesting a new range. All users should obtain locks in the same order to maintain a lock hierarchy and avoid deadlocking.
441	01B9	JRBrlmSignalPosted: While the process was waiting for a byte range lock, a signal was posted.
		Action: A signal was posted while the process was waiting for a lock. The lock is not obtained.
445	01BD	JRBrlmBadL_Len: A byte range lock request specified an incorrect l_len.
		<i>Action:</i> The l_len value cannot be less than zero. Reissue the request specifying an l_len that is greater than or equal to zero.
450	01C2	JRBrlmAlreadyWaiting: Request includes a range already being waited on.
		<i>Action:</i> The process is already waiting for a byte range lock that intersects with the requested range. Wait until the first request is honored before issuing another.
451	01C3	JRBrlmPromotePending: Another user is waiting to promote the requested range.
		Action: Another user has already requested promotion of the requested range. That promotion will not be granted until all other users unlock their shared locks on that range. Unlock the range in conflict and issue a set-lock-wait request for the exclusive lock desired.
453	01C5	JRBrlmProcessBroken: This process has been marked broken for byte locking.
		Action: The process may no longer issue byte range locking requests.
457	01C9	JRBrlmUnlockWhileWait: The unlock service is not valid while the process is waiting for a lock.
		<i>Action:</i> The process is presently waiting for a lock. No unlock requests will be accepted while the process is waiting.
458	01CA	JRBrlmObjAndProcBroken: The object and process are marked broken for byte locking.
		Action: The process can no longer issue byte-range-locking requests.
461	01CD	JRFd2TooSmall: The second file descriptor cannot be smaller than the first.
		Action: The specified request requires that the second file descriptor be greater than or equal to the first file descriptor.

Dec Value	Hex Value	Description
462	01CE	JRPtCreateError: An unexpected error occurred in the BPX1PTC service.
		Action: See your IBM service representative.
464	01D0	JRPtExitError: An unexpected error occurred in the BPXPTEXT service.
		Action: See your IBM service representative.
465	01D1	JRPtCancelError: An unexpected error occurred in the BPX1PTB service.
		Action: See your IBM service representative.
467	01D3	JRPtatEye: The pthread attribute area contains an incorrect eyecatcher.
		<i>Action:</i> The eyecatcher value must be BPXYPTAT. Reissue the BPX1PTC callable service with the corrected eyecatcher value.
470	01D6	JRAllFilesNotClosed: All requested files were not closed.
		Action: Some of the file descriptors within the specified range remain open. Use closedir to close any directory file descriptors. Any other file descriptors that remain open may have been opened while the process was executing in an authorized state, and the process may no longer be authorized to use them.
472	01D8	JRThreadTerm: The service rejected, and the requesting thread is in termination.
		Action: The BPX1PTX callable service should be issued to complete the termination of the thread and to obtain a new thread to process. All other OpenExtensions callable services are not supported while a thread is in this state.
474	01DA	JRLightWeightThid: The thread specified is a lightweight thread.
		<i>Action:</i> The thread specified by the caller is for a lightweight thread. Lightweight threads are not managed by OpenExtensions.
475	01DB	JRAlreadyDetached: The thread specified is already detached.
		<i>Action:</i> The thread specified by the caller is already detached. The requested service cannot be performed on a detached thread.
476	01DC	JRThreadNotFound: The thread specified was not found.
		<i>Action:</i> The thread specified by the caller is not a thread in the current process known by OpenExtensions.
478	01DE	JRHeavyWeight: The new thread was not started, and the exiting thread is a heavyweight thread.
		<i>Action:</i> The existing task is a heavyweight thread and cannot be reused using the PTGetNewThread option.
479	01DF	JRGetFirst: The first call did not specify PTGetNewThread.
		<i>Action:</i> The first call to this service from a newly created thread must specify the PTGetNewThread option.
480	01E0	JRAlreadyJoined: The thread specified was already joined by another thread.
		Action: The thread specified by the caller of the pthread_join service is currently joined by another thread. The target thread of a pthread_join can be joined by only one thread at a time

Table 8. OpenExtensions Reason Codes by Numeric Value (continued)

Table 8. OpenExtensions Reason Codes by Numeric Value (continued)

Dec Value	Hex Value	Description
483	01E3	JRJoinToSelf: The thread attempted to join to itself.
		<i>Action:</i> The thread specified by the caller and the thread calling the pthread_join service are the same. A thread is not allowed to join to itself.
488	01E8	JRAlreadyTerminated: The calling thread has already ended.
		<i>Action:</i> The thread specified by the caller of the pthread_cancel service has already been canceled or exited and is in the process of being ended.
490	01EA	JRBrokenBrlmRecycling: The byte-range-lock manager is broken and is currently recycling.
		<i>Action:</i> The byte range lock manager is trying to recycle. Reissue the request when the recycl has completed.
491	01EB	JRPtatSysOff: The system offset value in the pthread attribute area is incorrect.
		<i>Action:</i> The system offset value must be set to the value provided with the BPXYPTAT mapping, PTATSYSOFFVAL. Reissue the BPX1PTC callable service with the corrected system offset value.
492	01EC	JRPtatSysLen: The system length value in the pthread attribute area is incorrect.
		<i>Action:</i> The system length value must be set to the value provided with the BPXYPTAT mapping, PTATSYSLENVAL. Reissue the BPX1PTC callable service with the corrected system length value.
493	01ED	JRPtatLen: The total length value in the pthread attribute area is incorrect.
		<i>Action:</i> The total length value must be set to the sum of PTAT#LENGTH and PTATUSERLENGTH. Use the BPXYPTAT mapping to correct this error. Reissue the BPX1PTC callable service with the corrected total length value.
495	01EF	JRInvOption: Incorrect option specified on call to BPX1PTX.
		Action: The option specified is either not a supported option or is a supported option that was specified in an unsupported environment. Examples of the latter error are:
		• The PTGETNEWTHREAD option is specified from a thread that was not created through the BPX1PTC callable service. The PTEXITTHREAD option is supported only from this type of thread.
		• The PTEXITTHREAD option is specified on the first invocation of BPX1PTX from the thread initialization routine. The first invocation of BPX1PTX must specify the PTGETNEWTHREAD option to obtain the first thread to process.
		Reissue the BPX1PTX callable service with the corrected option value.
498	01F2	JRPtatSyncType: The pthread attribute area contains an incorrect Sync Type value.
		<i>Action:</i> The pthread sync type attribute value must be set to PTATSYNCHRONOUS. Use the BPXYPTAT mapping for the definition of this value. Reissue the BPX1PTC callable service with the corrected pthread sync type attribute value.
499	01F3	JRPtatDetachState: The pthread attribute area contains an incorrect detach state value.
		<i>Action:</i> The pthread detach state attribute value must be set to PTATUNDETACHED or PTATDETACHED. Use the BPXYPTAT mapping for the definition of these values. Reissue the BPX1PTC callable service with the corrected pthread detach state attribute value.

Dec Value			
500	01F4	JRNoSuchPid: The process ID is incorrect.	
		Action: Choose a process ID that is known to OpenExtensions.	
501	01F5	JRPidEQSessLeader: The process ID is a session leader.	
		Action: Choose a process ID that is not a session group leader.	
502	01F6	JRTooMany: The event list specified for cond_post contained more than one event.	
		Action: The event list specified for the BPX1CPO callable service contained more than one event. Reissue the BPX1CPO callable service with an event list that contains only one event.	
503	01F7	JRPidDifferentSession: The process ID is in a session different from the caller.	
		Action: Choose a process ID that is in the same session as the caller.	
504	01F8	JRSetpgidAfterSpawn: The process ID specified on SETPGID is child process created using the spawn service.	
		<i>Action:</i> Choose a process ID that does not belong to a process that has been started with spawn, or specify the process group on the spawn call.	
506	01FA	JRNotDescendant: The process ID is not a descendant of the caller.	
		Action: Choose a process ID that is a descendant of the caller (that is, not a child or child of child).	
507	01FB	JRPgidDifferentSession: Process group ID is in a session different from the caller, or does not exist.	
		Action: Choose a process group ID that is in the same session as the caller.	
508	01FC	JRCallerIsPgLeader: The caller is already a process group leader.	
		Action: Choose a process ID that is not already a process group leader.	
510	01FE	JRRdlBuffLenInvalid: The length of the buffer is less than zero.	
		<i>Action:</i> The readlink service requires that the specified buffer length be greater than or equa to zero.	
513	0201	JRAlreadySigSetUp: BPX1MSS found the process already set up for signals.	
		<i>Action:</i> Only one task can be set up for signals at any one time. Issue the signal unset (BPX1MSD) service on the task that did the last setup and then reissue this service.	
514	0202	JRNotSigSetUp: The service found the current task was not set up for signals.	
		Action: Issue the signal setup service BPX1MSS and then reissue this service.	
515	0203	JREndingSlashSymlink: The path name ended with slash on the symlink service.	
		<i>Action:</i> The link name specified on a symlink request contained a trailing slash. Reissue the request omitting the trailing slash.	
516	0204	JRUndefEvents: The specified event list contains undefined events.	
		<i>Action:</i> Only specify events defined in BPXYCW for the BPX1CSE, BPX1CWA, or BPX1CTW callable services. For the BPX1CPO service, the only event allowed is CW_CONDVAR.	

Table 8. OpenExtensions Reason Codes by Numeric Value (continued)

Table 8. OpenExtensions Reason Codes by Numeric Value (continued)

Dec Value	Hex Value	Description
517	0205	JRNoEvents: The specified event list is zero.
		<i>Action:</i> Specify one or more events defined in BPXYCW for the BPX1CSE, BPX1CWA, or BPX1CTW callable services. For the BPX1CPO service, specify the CW_CONDVAR event.
519	0207	JRNotSetup: The thread is not set up for cond_wait or cond_timed_wait.
		<i>Action:</i> Specify one or more events defined in BPXYCW for the BPX1CWA or BPX1CTW callable services, or use the BPX1CSE callable service prior to BPX1CWA or BPX1CTW.
520	0208	JRAlreadySetup: The thread is already set up for cond_setup, cond_wait, or cond_timed_wait.
		<i>Action:</i> Use the BPX1CCA callable service to cancel a condition wait before setting up for a new condition wait.
522	0210	JRNanoSecondsTooBig: The value specified for nanoseconds is outside the allowable range
		<i>Action:</i> Change the value specified for nanoseconds to be less than 1 000 000 000 (1,000 million).
529	0211	JRTimeOut: The time for the service to wait has expired.
		<i>Action:</i> While the process was waiting for signals or a condition to occur, the wait time specified expired.
530	0212	JRDup2Error: A problem has occurred with the requested file descriptor.
		Action: Try the request again.
546	0222	JRNoSocket: The requested operation cannot be performed on a on a socket file descriptor.
		<i>Action:</i> Verify that the operation was performed on a physical file system that supports the operation.
547	0223	JRMustBeSocket: The requested operation is valid only on a socket file descriptor.
		<i>Action:</i> Verify that the operation was performed on a physical file system that supports the operation.
549	0225	JRQuiesceTypeInvalid: The quiescetype specified by the caller is invalid.
		Action: Reissue the quiesce_threads service with the corrected quiescetype.
550	0226	JRQuiesceInProgress: Another thread in the process has already requested quiescing of all threads.
		Action: See your IBM service representative.
551	0227	JRLastThread: The last pthread is exiting when the PTFAILIFLASTTHREAD option is specified.
		Action: Reissue the BPX1PTX call without this option to cause the thread to be exited.
552	0228	JRDomainNotSupported: The requested domain is not supported.
		Action: The domain must be AF_INET, AF_UNIX, or AF_IUCV.

Dec Value	Hex Value	Description
553	0229	JRNetwork: VFS operation NETWORK is not supported by this file system.
		<i>Action:</i> Verify that the operation was performed on a physical file system that supports the operation.
593	0251	JROutofSocketsNodeCells: The system was unable to obtain a cell from the sockets node cell pool.
		Action: See your IBM service representative.
596	0254	JRSocketNamed: A bind request was received for a socket that was previously named.
		Action: Do not specify bind for a named socket.
606	025E	JRSocketCallParmError: A socket call contains incorrect parameters.
		Action: Correct the parameters and retry the request.
608	0260	JRInvalidRoutine: An invalid routine address was passed.
		Action: Reissue the BPX1IPT service specifying a non-zero routine address.
609	0261	JRRoutineError: An error occurred while the user provided routine was in control.
		Action: Refer to the provided diagnostic information to resolve the problem.
612	0264	JRListTooShort: The read, write, or exception list is too short to contain the specified number of file descriptors and message queue identifiers.
		Action: Reissue the request and specify a larger list.
613	0265	JRMSOutOfRange: The value specified for microseconds is outside the allowable range.
		<i>Action:</i> Reissue the request and specify a value for microseconds in the range 0 to 1000000 (one second), inclusive.
614	0266	JRSecOutOfRange: The value specified for seconds is outside the allowable range.
		<i>Action:</i> Reissue the request and specify a value for seconds in the range 0 to 2,147,483 (approximately 24.85 days).
617	0269	JRIncorrectSocketType: The socket type is incorrect for the request.
		Action: Reissue the request with a different socket type.
617	0269	JRIncorrectSocketType: The socket type is incorrect for the request.
		Action: Reissue the request with a different socket type.
626	0272	JRSocketNotCon: The requested socket is not connected.
		Action: Make sure the socket is connected and reissue the request.
626	0272	JRSocketNotCon: The requested socket is not connected.
		Action: Make sure the socket is connected and reissue the request.
632	0278	JRSockNoName: The request requires a socket name structure.
		Action: Specify a socket name.

Table 8. OpenExtensions Reason Codes by Numeric Value (continued)

Table 8. OpenExtensions Reason Codes by Numeric Value (continued)

Dec Value	Hex Value	Description
636	027C	JRSockShutDown: The socket has been shut down.
		Action: The request cannot complete on this socket. Use a different socket.
649	0289	JRListenNotDone: The socket is not ready to accept connections.
		<i>Action:</i> Issue a listen (BPX1LSN) request for the socket and then reissue the accept (BPX1ACP) request.
653	028D	JRListenAlreadyDone: A listen request has already been completed.
		Action: Issue an accept (BPX1ACP) request to begin accepting connections.
664	0298	JRECBerror: The last ECB pointer in the list of ECB pointers does not have the high-order bit (X'80000000') set on to indicate that it is the last ECB pointer in the list.
		<i>Action:</i> Probable user programming error. Ensure that the service was called with the correct number of ECB pointers and that the last ECB pointer has the high-order bit set on.
668	029C	JRSocketTypeNotSupported: The requested socket type is not supported.
		Action: Reissue the request with a different socket type.
669	029D	JREcbWaitBitOn: The wait (high-order) bit was on in the specified event control block (ECB).
		Action: Initialize the ECB to zero, then reissue the request.
770	0302	JRIpcBadID: The ID is not valid or has been removed from the system.
		<i>Action:</i> The specified ID does not represent an active IPC member. Reissue the call with a valid ID.
771	0303	JRIpcDenied: Access was denied because the caller does not have the correct permission.
		Action: Access was denied based on the permissions flags set for this IPC member ID on a previous xxxget or xxxctl call, and on the effective UID and effective GID of the process. Verify that the correct permissions have been set and that the process is running under the correct effective UID and effective GID. Then reissue the request.
772	0304	JRIpcExists: The IPC_CREAT and IPC_EXCL flags were set on the call, and the specified key was already defined to Interprocess Communications.
		Action: The flags indicate that a new member should be created, but a member already exists for the specified key. If you are trying to get the existing member associated with this key, turn off the IPC_EXCL flag and reissue the request. If you are trying to create a new member, reissue the request with a different key.
773	0305	JRIpcMaxIDs: The number of IDs exceeds the system limit, and the create failed.
		<i>Action:</i> Remove any IPC members not needed by using the appropriate msgctl, semctl, or shmctl call with the IPC_RMID command. Then reissue the original request.
774	0306	JRIpcNoExist: No member exists for the specified key.
		Action: No IPC member is associated with the specified key, and the IPC_CREAT flag is off, indicating that creation of a new member is not allowed. If you are trying to get an existing member, verify that you are using the correct key. Then reissue the request with the correct key. If you are trying to create a new member to be associated with the specified key, turn on the IPC_CREAT flag and reissue the request.

Table 8. OpenExtensions R	Reason Codes by Nume	ric Value (continued)
---------------------------	----------------------	-----------------------

Dec Value	Hex Value	Description
775	0307	JRIpcRetry: NOWAIT was specified, but the operation could not be performed immediately.
		Action: The request would have caused the process to wait for completion, but the IPC_NOWAIT flag specified on the call indicated that the process was not allowed to wait. If the process should wait for the operation to complete, set the IPC_NOWAIT flag off and reissue the request. If the process must never wait, the request can be issued in a loop.
776	0308	JRIpcSignaled: An IPC wait was interrupted by a signal.
		<i>Action:</i> The request caused the process to wait (allowed because the IPC_NOWAIT flag was set off), and that wait was interrupted by a signal before the operation could complete. Reissue the request if appropriate.
777	0309	JRIpcBadFlags: Extraneous bits were set in the flags parameter or in the mode flag bit field.
		<i>Action:</i> Only those mode flag bits defined for this request may be set on. All other bits must be set off. Verify the bit settings and reissue the request.
778	030A	JRMsqBadType: Message type must be greater than zero.
		Action: Use a message type greater than zero and reissue the request.
779	030B	JRMsqBadSize: The message length exceeds the system limit or is less than zero.
		<i>Action:</i> Adjust the message length so that it is 0 or greater, but less than the system limit, and reissue the request.
780	030C	JRMsqNoMsg: No message of the type requested was found.
		Action: The specified message queue does not contain a message of the desired type, and the IPC_NOWAIT flag was set on. If you expected such a message to exist, verify that the correct message_queue_ID and message_type were used on the request. If you want to wait for such a message to arrive, reissue the request with the IPC_NOWAIT flag set off.
781	030D	JRMsq2Big: The message to receive was too large for the buffer, and the MSG_NOERROR flag was not specified.
		Action: The requested message is too large to fit within the requested length (as specified by the <i>message_size</i>) parameter. The MSG_NOERROR flag was set off, which did not allow the message to be truncated to fit within that length. If truncation of the message is desired, set MSG_NOERROR on and reissue the request. If the entire message is desired, increase the size of the buffer and the <i>message_size</i> parameter accordingly and reissue the request.
782	030E	JRSema4BadAdj: The value specified would exceed the system limit for <i>semadj</i> .
		<i>Action:</i> The operation would cause the <i>semval</i> or <i>semadj</i> value to overflow the system- imposed limit defined in the BPXYSEM macro. Adjust the operation and reissue the request.
783	030F	JRSema4BadNOps: The specified number of semaphore operations exceeds the system limit.
		Action: Decrease the number of semaphore operations requested and reissue the request.

Table 8. OpenExtensions Reason Codes by Numeric Value (continued)

Dec Value	Hex Value	Description
784	0310	JRSema4BadNSems: A semaphore ID exists for the specified key, but the number of semaphores is not valid.
		Action: A semaphore set ID exists for the specified key, but the number of semaphores requested exceeds the number of semaphores that were defined when this semaphore set was created. Adjust the number of semaphores on this request to be less than or equal to the maximum number of semaphores in the set and reissue the request.
786	0312	JRSema4BadSemN: The semaphore number is not valid.
		<i>Action:</i> The specified semaphore number is less than zero or greater than the number of semaphores in the set. Correct the semaphore number to fall within these limits and reissue the request.
787	0313	JRSema4BadValue: The value specified would exceed the system limit.
		<i>Action:</i> The value of <i>semval</i> specified in the <i>value_or_address</i> parameter or in the array pointed to by the <i>value_or_address</i> parameter exceeds the system-imposed maximum defined in the BPXYSEM macro. Correct the value and reissue the request.
788	0314	JRSema4BigNSems: The number of semaphores exceeds the system maximum.
		<i>Action:</i> The number of semaphores requested to be allocated to the set exceeds the system- defined limit. Correct the value and reissue the request.
789	0315	JRSema4ZeroNSems: The number of semaphores requested was zero, and the semaphore set does not exist.
		Action: Specifying zero as the number of semaphores is allowed only if the key is associated with an existing semaphore set. However, the specified key is not associated with any existin semaphore set. If you are trying to get an existing semaphore set, verify that you are using the correct key and reissue the request with the correct key. If you want to create a new semaphore set to be associated with this key, specify the number of semaphores to be defined for the set and reissue the request.
790	0316	JRShmBadSize: The shared memory segment size is incorrect or outside the system-defined range of valid segment sizes.
		Action: The requested shared memory size for the existing shared memory segment associated with the specified key cannot be greater than the shared memory size that was defined when the shared memory segment was created. Verify that the correct key was specified. If so, adjust the requested shared memory size appropriately and reissue the request.
791	0317	JRShmMaxAttach: The number of shared memory segments attached for the current process exceeds the system-defined maximum.
		<i>Action:</i> Use shmdt (BPX1MDT) to detach some shared memory segments and then reissue th request.
792	0318	JRIpcRemoved: During a wait, the IPC member ID was removed from the system.
		Action: A request caused the process to wait (allowed by the IPC_NOWAIT flag being set off) and during that wait the IPC member was removed from the system. This IPC member is no longer available.

Dec Value	Hex Value	Description
793	0319	JRMsqQBytes: Not permitted to increase the MSG_QBYTES value, or an attempt by a superuser to set the MSG_QBYTES exceeds the system limit.
		Action: You must be a superuser to issue a msgctl (BPX1QCT) request to increase the number of bytes allowed on a queue (MSG_QBYTES), and that value must not exceed the system-defined maximum.
796	031C	JRMsqQueueFullMessages: IPC_NOWAIT was specified, but the operation was not done because there was no room in the message queue due to the number of messages in the message queue.
		Action: Use the msgrcv (BPX1QRC) service to receive some messages off the queue, or set the IPC_NOWAIT flag off to wait for room on the queue, and reissue the request.
797	031D	JRMsqQueueFullBytes: IPC_NOWAIT was specified, but the operation was not done because there was no room in the message queue due to the number of bytes in the message queue.
		Action: Use the msgrcv (BPX1QRC) service to receive some messages off the queue, or set the IPC_NOWAIT flag off to wait for room on the queue, or have the MSG_QBYTES limit increased (by a superuser), and reissue the request.
799	031F	JRSemStorageLimit: The semget or semop call failed because the semaphore storage limit was reached.
		<i>Action:</i> Release some system storage by cleaning up unneeded resources within the application or outside the application, and then reissue the request.
804	0324	JRSmNoStorage: There is no storage available to allocate.
		<i>Action:</i> Release some system storage by cleaning up unneeded resources within the application or outside the application, and then reissue the request.
829	033D	JRInvalidResource: The input resource value is not valid.
		Action: Reissue the request with a valid resource value.
837	0345	JRPathconf: The pathconf service vnode operation is not supported.
		<i>Action:</i> Verify that the operation was performed on a physical file system that supports the operation.
870	0366	JRWriteBeyondLimit: Cannot write beyond the file size limit.
		Action: Write less data to the file.
880	0370	JRBadIDType: The ID type passed on the call was not valid.
		Action: Reissue the request with a valid ID type.
881	0371	JRBadOptions: The options parameter contained options that were not valid.
		Action: Reissue the request with valid options.
897	0381	JRPrevSockError: A previous error caused this socket to become unusable.
		Action: Close the socket.
926	039E	JRTooManyFds: Too many file descriptors were specified.
		Action: Reduce the number of Fds specified to a number that is supported by the service.

Table 8. OpenExtensions Reason Codes by Numeric Value (continued)

Table 8. OpenExtensions Reason Codes by Numeric Value (continued)

Dec Value	Hex Value	Description
942	03AE	JRBatSel: The batch-select VFS operation is not supported.
		<i>Action:</i> Verify that the operation was performed on a physical file system that supports the operation.
945	03B1	JRCMSLoadFailure: A call to the DLL_load (BPX1LOD) service caused a failure in the CMS LOADMOD routine.
		<i>Action:</i> Make sure that the specified file is a relocatable, executable CMS MODULE created by the GENMOD command, the BIND command, the c89 utility, or the cxx utility.
953	03B9	JRWaitForever: A timeout pointer value of 0 (wait forever) was specified, but there were no events to wait for.
		Action: Reissue the request and specify at least one event or change the timeout pointer value to point to a timeout value.
954	03BA	JRInvalidNfds: The NFDS parameter was larger than the number of open files for the process.
		<i>Action:</i> Reissue the request, specifying a value for the NFDS parameter that is less than DFLT_OPEN_MAX.
961	03C1	JRNoFdsTooManyQIds: The number of Fds specified was negative, or too many message queue IDs were specified on the select service.
		<i>Action:</i> Reissue the select request, specifying a non-negative number of Fds, or reduce the number of message queue IDs to be processed to below the maximum supported by the system.
978	03D2	JRBadID: An incorrect ID value was passed to the wait_extension (BPX1WTE) service.
		Action: Reissue the call with a valid ID.
1026	0402	JRCancel: Vnode operation CANCEL is not supported by this file system.
		<i>Action:</i> Verify that the operation was performed on a physical file system that supports the operation.
1027	0403	JRDuplicateCancel: A cancel operation is already in progress for the target asyncio request.
		Action: Wait for the previous cancel request to complete.
1045	0415	JRAsyncOpNotSupp: The asyncio operation cannot be performed because the socket transport does not support asynchronous I/O, or asyncio select included a PFS that could not support this operation.
		<i>Action:</i> Verify that the operation was performed on a physical file system that supports the operation.
1123	0463	JRAnr: Vnode operation ACCEPT_AND_RECEIVE is not supported by this file system.
		Action: Issue separate accept and receive operations with this socket.
1124	0464	JRSrx: Vnode operation SR_CSM is not supported by this file system.
		Action: Use regular send and receive operations with this socket.

Dec Value	Hex Value	Description
1500	05DC	JREcbError2: If an ECB pointer is used on selectex, the timeout pointer must be 0 (wait forever).
		Action: Correct the inputs and reissue the request.
1503	05DF	JRTransportError: The sockets transport layer returned the error. For AF_INET sockets, the transport layer is the TCP/IP stack. For AF_IUCV and AF_UNIX, the transport layer is IUCV.
		Action: Refer to the return code for information on the error.
1504	05E0	JRIPv6NotEnabled: IPv6 is not enabled on the TCP/IP stack.
		<i>Action:</i> Ensure you are using the correct stack (check TCPIPUSERID entry of TCPIP DATA file) and ensure that the stack is correctly configured for IPv6.
2000	07D0	JRCPNotFound: Name or ID is not found.
		Action: Reissue the request specifying a valid user ID, user name, group Id, or group name.
2001	07D1	JRCPNotAuthorized: Not authorized for search.
		<i>Action:</i> Contact your system administrator to obtain the proper authority to issue the request to query the user data base.
2002	07D2	JRCPNotAvail: User data base not available.
		Action: Contact your system administrator to find out the status of the user data base.
2006	07D6	JRCPInternalError: Internal CP/CMS error.
		Action: See your IBM service representative.
2007	07D7	JRCPUserNotFound: User not found.
		Action: Reissue the request specifying a valid user name.
2008	07D8	JRIdentifyErr: Call to Identify failed.
		Action: See your IBM service representative.
2009	07D9	JRStackReadErr: Call to StackRead failed.
		Action: See your IBM service representative.
2010	07DA	JRQEFLErr: Call to DMSQEFL failed.
		Action: See your IBM service representative.
2011	07DB	JRInvFilePoolID: The filepool identifier in the fully-qualified path name is not valid.
		Action: Reissue the request specifying a valid file pool id.
2012	07DC	JRInvFileSpaceID: The file space identifier in the fully-qualified path name is not valid.
		Action: Reissue the request specifying a valid file space id.
2013	07DD	JRNoMoreVFSs: All Virtual File System (VFS) control blocks in the FSSM are allocated.
		<i>Action:</i> The maximum number of concurrent mounts has been reached. Issue OPENVM UNMOUNT for any unneeded mount points.

Table 8. OpenExtensions Reason Codes by Numeric Value (continued)

Dec Value	Hex Value	Description
2014	07DE	JRNoMoreMtabs: All Mount Table Entry (MTAB) control blocks in the FSSM are allocated.
		<i>Action:</i> The maximum number of concurrent mounts has been reached. Issue OPENVM UNMOUNT for any unneeded mount points.
2015	07DF	JRNoMoreVnods: All VNODEs in the FSSM are allocated.
		<i>Action:</i> Try to free references to active objects by closing files or directories and reissue the request. Or, logoff or reIPL CMS.
2018	07E2	JRCtyConnectionInop: The Cty connection is inoperative.
		Action: An incorrect action code was specified. Correct the program and rerun.
2019	07E3	JRCtyInvalidAction: The action code is incorrect.
		Action: See your IBM service representative.
2020	07E4	JRCtyNoCntlTerm: The caller has no controlling terminal.
		<i>Action:</i> The caller has no controlling terminal. Correct the program or rerun in an environment where the file is for the controlling terminal.
2021	07E5	JRCtyDiffSession: This is not the callers controlling terminal.
		<i>Action:</i> The specified file descriptor is not for the callers controlling terminal. Correct the program or rerun in an environment where the file is for the controlling terminal.
2022	07E6	JRCtyInvalidPgid: The requested process group ID is not valid.
		<i>Action:</i> The specified process group ID is not a valid OpenVM process group ID. Correct the program and rerun.
2023	07E7	JRCtyNotInSession: The process group ID (PGID) does not exist in the callers session.
		<i>Action:</i> The callers session does not have a process group with the specified process group ID The process group may have already completed. Correct the program and rerun.
2024	07E8	JRCtyNotPGLeader: The process is not a process group leader.
		Action: The specified process group ID does not represent a process group leader. Correct the program or rerun in an environment where the process is a process group leader.
2025	07E9	JRCtyBgCall: This is a background process.
		<i>Action:</i> The service requested is not allowed from the background. Rerun the program in the foreground.
2026	07EA	JRCtyBadQueSel: The queue selector is not valid.
		Action: An incorrect queue selector was specified. Correct the program and rerun.
2027	07EB	JRCtyOrphanedWrite: The write service is processing in a background orphaned process group.
		<i>Action:</i> This condition most likely occurs when a process that is spawned from the session leader attempts to write to the terminal after the session leader process has ended. The process cannot read from or write to the terminal once the session leader process ends. This terminal session is no longer usable. Restart the application from another session.

Dec Value	Hex Value	Description
2028	07EC	JRCtySIGTTINBlocked: The process is in a background process group and SIGTTIN is blocked or ignored.
		<i>Action:</i> If the SIGTTIN signal is either blocked or ignored, the read call can be issued only from a process that is running in a foreground process group.
2029	07ED	JRCtyInputStopped: Nonblocked read failed, because input is stopped.
		Action: Input has been stopped by a tcflow service. Issue a tcflow to start input, and reissue the read.
2030	07EE	JRCtyOutputStopped: Nonblocked write failed, because output is stopped.
		<i>Action:</i> Output has been stopped by a tcflow service. Issue a tcflow to start output, and reissue the write.
2031	07EF	JRCtyOrphanedRead: The read service is processing in a background orphaned process group.
		Action: This condition most likely occurs when a process that is spawned from the session leader attempts to write to the terminal after the session leader process has ended. The process cannot read from or write to the terminal once the session leader process ends. This terminal session is no longer usable. Restart the application from another session.
2032	07F0	JRCtyNoData: Data or room is not available on the queue.
		<i>Action:</i> Non-blocking read was issued, but there is no data on the input queue. Reissue the request again later.
2033	07F1	JRCtyDeviceError: I/O error occurred during terminal read or write.
		<i>Action:</i> An I/O error occurred when process was trying to read from or write to a terminal. Reissue the request again.
2034	07F2	JRCtyAlreadyActive: The process has already opened a terminal file.
		Action: An attempt was made to open another terminal file. Close an opened terminal, then retry.
2035	07F3	JRInvDeviceId: The fully-qualified root contains the reserved POSIX device ID, but the qualifying path name is unsupported or invalid.
		Action: Reissue the request specifying a valid path name.
2036	07F4	JRLinkNotFound: The data associated with the external link cannot be found.
		<i>Action:</i> Use the OPENVM QUERY LINK command to verify the external link. Also, check your search order to make sure you have the necessary directories and minidisks accessed.
2049	0801	JRBindBadState: FSSTATE macro returned an unexpected return code while checking the existence of a CMS module file on a CMS minidisk.
		Action: Message DMS1745S contains the FSSTATE return code. More information on FSSTATE can be found in <i>z/VM: CMS Macros and Functions Reference</i> .

Table 8. OpenExtensions Reason Codes by Numeric Value (continued)

Table 8. OpenExtensions Reason Codes by Numeric Value (continued)

	'	
Dec Value	Hex Value	Description
2050	0802	JRBindNotOpenedI: FSOPEN failed to open the CMS module file for input. The CMS Binder checks an existing module to determine if it is executable before replacing it with a non-executable extended format CMS module.
		<i>Action:</i> Message DMS1262S contains the FSOPEN return code. More information on FSOPEN can be found in <i>z/VM: CMS Macros and Functions Reference</i> .
2051	0803	JRBindNotOpenedO: FSOPEN failed to open the CMS module file for output. The CMS Binder is unable to open the required CMS module to write the new CMS module file.
		<i>Action:</i> Message DMS1262S contains the FSOPEN return code. More information on FSOPEN can be found in <i>z/VM: CMS Macros and Functions Reference</i> .
2051	0803	JRChmodFiletype: Mode (file type) mismatch on chmod.
		Action: Reissue the request specifying a valid mode.
2052	0804	JRBindNotClosed: FSCLOSE failed to close the CMS module file.
		<i>Action:</i> Message DMS1262S or DMS1740E contains the FSCLOSE return code. More information on FSCLOSE can be found in <i>z/VM: CMS Macros and Functions Reference</i> .
2052	0804	JRInvalidAttr: Invalid Attr input to vnode operation.
		Action: See your IBM service representative.
2053	0805	JRBindBadRead: The FSREAD macro returned an unexpected return code while reading a record from a CMS module file on a CMS minidisk.
		<i>Action:</i> Message DMS104S contains the FSREAD return code. More information on FSREAD can be found in <i>z/VM: CMS Macros and Functions Reference</i> .
2053	0805	JRInvalidCjar: Invalid Cjar input to vnode operation.
		Action: See your IBM service representative.
2054	0806	JRBindBadWrite: FSWRITE macro returned an unexpected return code while writing a record to a CMS module file on a CMS minidisk.
		Action: Message DMS105S contains the FSWRITE return code. More information on FSWRITE can be found in <u>z/VM: CMS Macros and Functions Reference</u> .
2055	0807	JRInvalidFileType: Invalid file type for current operation.
		Action: Reissue the request specifying a valid type of file.
2056	0808	JRInvalidForSymlink: This operation is invalid for symbolic links.
		Action: Reissue the request specifying a symbolic link.
2057	0809	JRInvalidMtab: Invalid mount table entry.
		Action: See your IBM service representative.
2058	080A	JRInvalidIName: Input name (<i>terminal pathname component</i>) invalid.
		Action: See your IBM service representative.
2059	080B	JRInvalidToken: Invalid Token Manager token.
		Action: See your IBM service representative.

Dec Value	Hex Value	Description
2060	080C	JRInvalidUIO: Invalid UIO input to vnode operation.
		Action: See your IBM service representative.
2061	080D	JRLockRetryLim: Number of lock retries exceeded; reissue request.
		<i>Action:</i> This should be a transient condition. Retry the service. If the problem persists, contact the system programmer or system administrator to diagnose the problem.
2062	080E	JRNotBFS: Not a Byte File Space.
		Action: Reissue the request, specifying the name of a Byte File System.
2063	080F	JRObjectInUse: Byte-Range/Object/Directory/File Space/Storage Group is in use.
		Action: A lock or object token conflict was detected that may involve extensive delay. Issue the request again. If it still fails, determine if the object is locked explicitly using QUERY FILEPOOL DISABLE or QUERY LOCK. Or, in the case where the conflict is for an object token and reissuing the request does not resolve this, your system administrator should determine if a client virtual machine is in a loop or other condition where it does not respond.
2064	0810	JRBindNoStorage: CMSSTOR macro returned an unexpected return code while attempting to obtain storage to generate a CMS module file on a CMS minidisk.
		<i>Action:</i> Refer to the associated messages issued by CMSSTOR for the CMSSTOR return code and error description. More information on CMSSTOR can be found in <u>z/VM: CMS Macros and</u> <i>Functions Reference</i> .
2064	0810	JRRemoveTopDir: Cannot remove top directory.
		<i>Action:</i> The BFS top directory cannot be removed with this request. Ask your file pool administrator to issue the DELETE USER command or DMSDEUSR CSL routine to remove the file system.
2065	0811	JRSoftLinkError: Soft link creation error.
		Action: See your IBM service representative.
2066	0812	JRStorageObtainErr: Error obtaining free storage.
		<i>Action:</i> You must either free some virtual storage or increase the size of your virtual machine. To increase the size of your virtual machine, use the DEFINE command; then reIPL CMS and enter the original command again.
2067	0813	JRStorageReleaseErr: Error releasing free storage.
		<i>Action:</i> ReIPL and reissue the command. If the problem persi ensure that the application you are using is not corrupting storage. If that doesn't help, contact system support personnel to correct the problem.
2071	0817	JRInvalidAuthStruc: Invalid authorization structure on MakeCatRow.
		Action: See your IBM service representative.
2072	0818	JRInvalidInputBuf: Invalid input buffer on MakeCatRow.
		Action: See your IBM service representative.

Table 8. OpenExtensions Reason Codes by Numeric Value (continued)

Table 8. OpenExtensions Reason Codes by Numeric Value (continued)

Dec Value	Hex Value	Description
2073	0819	JRInvalidOutputBuf: Invalid output buffer on MakeCatRow.
		Action: See your IBM service representative.
2074	081A	JRUDCError1: User Data Cache error (buffer header management).
		Action: See your IBM service representative.
2075	081B	JRUDCError2: User Data Cache error (block header management).
		Action: See your IBM service representative.
2076	081C	JRUDCError3: User Data Cache error (LRU queue management).
		Action: See your IBM service representative.
2077	081D	JRNoRecall: File is migrated, but RECALL is off.
		Action: SET RECALL ON and enter the request again, or enter the DFSMS RECALL command to explicitly recall the file.
2078	081E	JRFsNotRegFile: The fsync() call is supported only for regular files.
		Action: Reissue the request specifying the name of a regular file.
2079	081F	JRNothingMounted: The umount service was issued, but nothing was mounted.
		Action: The requested service cannot be processed.
2080	0820	JRBindNegativeLength: A negative length for the linear program object was passed in the parameter list to the BPX1WRT CMS Binder interface
		<i>Action:</i> There is a program logic error in CMS Binder processing. Collect any relevant information and report the problem to your IBM service representative.
2080	0820	JRGetFQName: The GetFQName vnode operation is not supported.
		Action: See your IBM service representative.
2081	0821	JRDuplicateMEL: There can only be 1 reference to a target of a mount external link (MEL) at a time.
		Action: Unlink the original MEL or reIPL CMS and retry the request.
2082	0822	JRFileSpaceUnknown: The specified file spaces does not exist, or is not a BFS file space.
		Action: Reissue the request specifying a valid BFS file space id.
2083	0823	JRMountNotFQName: The file system to be mounted must be a fully-qualified path name.
		Action: Reissue the request specifying a fully-qualified path name.
2084	0824	JRNoExtLink: The requested operation cannot be performed on an external link.
		Action: Reissue the request specifying a file that is not an external link.
2095	082F	JRExtFileDoesNotExist: The CMS file referenced by the specified external link does not exist
		<i>Action:</i> An external link of subtype FST_EXEC or subtype FST_DATA was created, and a command was entered against the external link that required the CMS file referenced by the external link to exist. Reissue the request, specifying a link name that references an existing file.

Dec Value	Hex Value	Description
2096	0830	JRExtFileAlreadyExists: The file requested for creation as an external link already exists.
		<i>Action:</i> The link name specified on an extlink service request is an existing file name. Reissue the request specifying a link name that does not already exist.
2097	0831	JRBindBadPOdata: A program object does not contain the required eyecatcher
		<i>Action:</i> If you are trying to replace an existing extended format CMS module file on the output CMS minidisk, delete it and retry the operation. If the problem still persists, collect any relevant information and report the problem to your IBM service representative.
2097	0831	JRExtlink: The external link vnode operation is not supported.
		Action: See your IBM service representative.
2098	0832	JRBindDuplicatePOKey: A duplicate key has been detected in the linear program object header.
		<i>Action:</i> There is a program logic error in the CMS Binder processing. Collect any relevant information and report the problem to your IBM service representative.
2098	0832	JRFileNotExtLink: The file requested for readlink service is not an external link.
		Action: Reissue the readlink service request specifying the name of an external link.
2099	0833	JRBindInvalidPOKey: An invalid key has been detected in the linear program object header.
		<i>Action:</i> There is a program logic error in the CMS Binder processing. Collect any relevant information and report the problem to your IBM service representative.
2099	0833	JRInvalidExtLinkLen: The contents specified for an external link has an incorrect length.
		<i>Action:</i> Reissue the extlink request specifying a path length greater than or equal to zero, but less than 1023.
2100	0834	JRBindMissingPOKey: A required key field is missing from the linear program object header.
		<i>Action:</i> There is a program logic error in CMS Binder processing. Collect any relevant information and report the problem to your IBM service representative.
2100	0834	JREndingSlashExtlink: The path name ended with slash on the extlink service.
		<i>Action:</i> The link name specified on an extlink request contained a trailing slash. Reissue the request omitting the trailing slash.
2101	0835	JRNoMorePNEs: All path name cache entries are taken.
		Action: There are no free path name cache entries in the FSSM. Logoff or reIPL CMS.
2102	0836	JRInvCWD: The working directory as defined cannot be resolved.
		<i>Action:</i> Examine your current working directory using the OPENVM QUERY DIRECTORY command to ensure that the path name is qualified the way you want it to be.
2103	0837	JRInvRoot: The root directory as defined cannot be resolved.
		<i>Action:</i> Examine your file system root using the OPENVM QUERY MOUNT command to ensure that the path name is qualified the way you want it to be.

Table 8. OpenExtensions Reason Codes by Numeric Value (continued)

Table 8. OpenExtensions Reason Codes by Numeric Value (continued)

Dec Value	Hex Value	Description
2104	0838	JRStorageGroupFull: The storage group containing the file space is full.
		<i>Action:</i> Remove some regular files from your file space or ask the file pool administrator to issue the MODIFY USER command to increase the size of your file space.
2105	0839	JRFileSpaceFull: The file space is full.
		<i>Action:</i> Remove some regular files from your file space or ask the file pool administrator to issue the FILEPOOL MINIDISK command to increase the size of the storage group.
2106	083A	JRNoDFSMS: DFSMS not active or SEND or RECALL exit not active.
		<i>Action:</i> Contact your file pool administrator to determine why DFSMS is not available for your file pool.
2107	083B	JRBRMCancel: Canceled by the BRM cancel request.
		Action: Retry the request or contact your system administrator to determine why your request was canceled.
2108	083C	JRPipeProcErr: Generic pipe processor errors.
		Action: See your IBM service representative.
2110	083E	JRRenameTopDir: Cannot rename top directory.
		<i>Action:</i> The BFS top directory cannot be renamed with this request. Ask your file pool administrator to issue the FILEPOOL RENAME command to rename the file system.
2111	083F	JRSerStorageObtainErr: Error obtaining free storage in file pool server.
		<i>Action:</i> You must either increase the size of the file pool server virtual machine or use a different file pool server. Contact your file pool administrator and inform him of the problem.
2112	0840	JRBindDuplicateModule: A CMS module with the same file name already exists on the output disk and the REPLACE=NO option has been specified.
		<i>Action:</i> Refer to message DMS1905S for the output module name. Specify the REPLACE option on the name statement or SAVEW API parameter list and retry the operation to replace the module.
2112	0840	JRMaxconnExceeded: APPC/VM maxconn exceeded for this virtual machine.
		<i>Action:</i> If your user ID limit was reached, logoff or reIPL CMS to remove the existing connections. Or contact the administrator ofr the CP directory entry for your user ID to increase the MAXCONN value.
2113	0841	JRBindNXstdModule: The generated linear program object is non-executable and cannot be stored as a standard format CMS module. This only occurs when either a COMPAT(PM1) or COMPAT(LKED) option has been specified.
		Action: Refer to the associated CMS Binder messages to determine why the module is non-executable and either remedy the reported error or specify a LET option value so the program module is not marked non- executable. Otherwise, specify either COMPAT(PM2) or COMPAT(PM3) to generate an extended format CMS module, which can be non-executable.

Dec Value	Hex Value	Description
2113	0841	JRFilePoolUnknown: Unknown or unavailable file pool.
		Action: The file pool ID is part of the the fully-qualified path name. If you are not using a fully-qualified path name, use OPENVM QUERY MOUNT to determine your root and the name of the file pool. Once you have determined the file pool ID used, contact your system support personnel to determine the status of the file pool.
2114	0842	JRBindNoStoreNXstd: The generated linear program Object is non-executable and cannot replace an existing standard CMS module on the same output CMS minidisk.
		Action: Refer to the associated CMS Binder messages to determine why the module is non- executable and either remedy the reported error or specify a LET option value so the program module is not marked non- executable. Otherwise, specify the STORENX=YES option and retry the operation to permit the non-executable module to replace the existing module file.
2114	0842	JRFilePoolSever: Connection to file pool has been severed.
		<i>Action:</i> Notify system support personnel or the file pool administrator that the file pool is unavailable.
2115	0843	JRBindNoStoreNXext: The generated linear program object is non-executable and cannot replace an existing executable extended format CMS module on the same output CMS minidisk.
		Action: Refer to the associated CMS Binder messages to determine why the module is non- executable and either remedy the reported error or specify a LET option value so the program module is not marked non- executable. Otherwise, specify the STORENX=YES option and retry the operation to permit the non-executable module to replace the existing module file.
2115	0843	JRSvrMaxconnExceeded: APPC/VM maxconn exceeded for file pool server.
		<i>Action:</i> Contact the file pool administrator. The administrator should either increase the MAXCONN value for the server machine or somehow decrease the number of users accessing the file pool at any one time.
2116	0844	JRNoMoreIOCache: I/O cache (user data cache) buffers are all in use.
		Action: See your IBM service representative.
2117	0845	JRConnectAuthFailure: Not authorized to connect to file pool.
		<i>Action:</i> Contact the file pool administrator. The administrator should either enroll you by name into the file pool, ENROLL PUBLIC for the file pool, or assign a POSIXINFO UID statement to your CP directory entry.
2118	0846	JRNFSCBranchFail: LFS error communicating with NFS client.
		Action: See your IBM service representative.
2119	0847	JRNFSCInitFail: General NFS Client initialization failure.
		Action: See your IBM Service Representative.
2120	0848	JRNFSCInitFail1: SCREERUN load error during NFS Client LFS session initialization.
		Action: See your IBM service representative.
2121	0847	JRNFSCInitFail2: NFS MODULE load error during NFS Client LFS session initialization.
		Action: See your IBM service representative.

Table 8. OpenExtensions Reason Codes by Numeric Value (continued)

Dec Value	Hex Value	Description
2122	084A	JRNFSCInitFail3: CMS MT init error during NFS Client LFS session initialization.
		Action: See your IBM service representative.
2123	084B	JRNFSCInitFail4: Queue failure during NFS Client LFS session initialization.
		Action: See your IBM service representative.
2124	084C	JRNFSCInitFail5: Root thread failure during NFS Client LFS session initialization.
		Action: See your IBM service representative.
2125	084D	JRNFSCInitFail6: Queue failure during NFS Client process initialization.
		Action: See your IBM Service Representative.
2126	084E	JRNFSCInitFail7: Queue failure during NFS Client local initialization.
		Action: See your IBM Service Representative.
2127	084F	JRNFSCInitFail8: PFS init failure during NFS Client local initialization.
		Action: See your IBM service representative.
2128	0850	JRBindPSGMUnsupported: The generated linear program object contains unsupported overlay segment information.
		<i>Action:</i> Overlay segments are not supported by CMS. Modify the source program to remove the overlay segments. Then recompile and BIND to generate a module that does not use overlay segments.
2128	0850	JRNFSCReqFail: General failure during NFS request.
		Action: See your IBM service representative.
2129	0851	JRBindBadLIDXsegment: A loader data segment that is not valid has been detected in the linear program object while building a standard format CMS module.
		<i>Action:</i> Collect any relevant information and report the problem to your IBM service representative.
2129	0851	JRNFSCReqFail1: Queue failure during NFS Client request processing.
		Action: See your IBM Service Representative.
2130	0852	JRBindBadSegmentId: An segment ID that is not valid was detected in the relocation data of the linear program object while building a standard format CMS module.
		<i>Action:</i> To circumvent, specify either COMPAT(PM2) or COMPAT(PM3) to build an extended format CMS module. Otherwise, collect any relevant information and report the problem to your IBM service representative.
2130	08520	JRNFSCReqFail2: Thread create failure during NFS request processing.
		Action: See your IBM Service Representative.
2131	0853	JRBindBadRDTFormat: Relocation data contains an incorrect or unsupported format.
		<i>Action:</i> To circumvent, specify either COMPAT(PM2) or COMPAT(PM3) to build an extended format CMS module. Otherwise, collect any relevant information and report the problem to your IBM service representative.

Dec Value	Hex Value	Description
2131	0853	JRNFSCMntTCPIPDATA: TCPIP DATA file not found.
		Action: Access the disk containing the TCPIP DATA file.
2132	0854	JRBindRDT1outsideText: A format 1 relocation data entry contains an incorrect relocation offset.
		<i>Action:</i> To circumvent, specify either COMPAT(PM2) or COMPAT(PM3) to build an extended format CMS module. Otherwise, collect any relevant information and report the problem to your IBM service representative.
2132	0854	JRNFSCMntTCPXLBIN: POSIX TCPXLBIN or other TCPXLBIN file not found.
		Action: Access the disk containing the TCPXLBIN file specified in the mount operation.
2133	0855	JRBindRDT2outsideText: A format 2 relocation data entry contains an incorrect relocation offset.
		<i>Action:</i> To circumvent, specify either COMPAT(PM2) or COMPAT(PM3) to build an extended format CMS module. Otherwise, collect any relevant information and report the problem to your IBM service representative.
2133	0855	JRNFSCInitFail9: Error getting socket during NFS client init
		Action: See your IBM Service Representative.
2134	0856	JRBindRDT3outsideText: A format 3 relocation data entry contains an incorrect relocation offset.
		<i>Action:</i> To circumvent, specify either COMPAT(PM2) or COMPAT(PM3) to build an extended format CMS module. Otherwise, collect any relevant information and report the problem to your IBM service representative.
2134	0856	JRNFSCInitFail10: Queue failure during NFS Client local init.
		Action: See your IBM Service Representative.
2135	0857	JRBindRDT3BadFormat: The processing of a format 3 relocation data entry has detected incorrect relocation offset.
		<i>Action:</i> To circumvent, specify either COMPAT(PM2) or COMPAT(PM3) to build an extended format CMS module. Otherwise, collect any relevant information and report the problem to your IBM service representative.
2135	0857	JRPfsCtl: PFSCTL function not supported by file system.
		Action: See your IBM service representative.
2136	0858	JRBindBad24BitAddress: Processing a 24 bit relocation data entry has generated an address greater than X'00FFFFFF'.
		Action: Revise the program structure to utilize 31 bit programming techniques.
2136	0858	JRNFSC2ManyRestart: Too many restart attempts have been made in error.
		Action: See your IBM Service Representative.

Table 8. OpenExtensions Reason Codes by Numeric Value (continued)

Dec Value	Hex Value	Description
2137	0859	JRBindAliasUnsupported: Alias Information has been detected while building either a standard or extended format CMS module on a CMS minidisk. Alias information is not supported in this environment.
		<i>Action:</i> Remove ALIAS statements from the CMS Binder input commands and statements. Then retry the CMS BIND operation.
2137	0859	JRNFSError: Error reported by NFS client.
		Action: Examine the return code to determine the reason for the error.
2138	085A	JRNFSNamNotAllowed: Error fully-qualified name not allowed.
		<i>Action:</i> Retry the operation specifying a name that does not represent an object in any NFS-mounted file system.
2139	085B	JRGetHostNameError: Error on Gethostname call.
		Action: Check the host name specification in the TCPIP DATA file.
2140	085C	JRPCNFSNotAvail: PCNFS protocol not available at server.
		Action: Retry the request without specifying user ID.
2141	085D	JRPCNFSError: Error calling PCNFS.
		Action: Retry the request without specifying user ID.
2142	085E	JRBadNFSpathname: Invalid NFS pathname.
		Action: Retry the request specifying a fully-qualified NFS path name in the correct format.
2143	085F	JRBadTCPIPDATA: Error using TCPIP DATA file.
		Action: Determine why the TCPIP DATA file cannot be read.
2144	0860	JRBadNETRCFile: Error using NETRC DATA file.
		Action: Determine why the NETRC DATA file cannot be read.
2145	0861	JRNETRCFileNotFound: NETRC DATA file not found.
		<i>Action:</i> Create an NETRC DATA file, or specify user ID and password, or ANONYMOUS, on the mount request.
2146	0862	JRMntNoPassword: User ID provided, but no password.
		Action: Specify a password on the mount request or in the NETRC DATA file.
2147	0863	JRStatVFS: StatVFS function not supported by file system.
		Action: None.
2148	0864	JRNFSVerNotSupp: Requested version of NFS not supported.
		Action: Retry the mount request specifying a different version.
2149	0865	JRNFSDecodeFail: NFS server option is not valid.
		Action: Correct the NFS server options specified as part of the Network File System path name and retry the request.

Dec Value	Hex Value	Description
2150	0866	JRBadTCPXLBIN: Error using TCPXLBIN file.
		Action: Determine why the TCPXLBIN file cannot be read.
2151	0867	JRNFSNotAllowed: Operation not allowed for an object in an NFS-mounted file system.
		<i>Action:</i> Retry the request specifying a path name that does not represent an object in an NFS-mounted file system.
2152	0868	JRGIDLimitExceeded: GID Supplemental List limit exceeded.
		Action: Decrease the number of entries in the supplemental GID list.
2154	086A	JRNFSCSocketFailed: Failure on a socket being used to communicate with a remote NFS server.
		Action: Retry the request.
2155	086B	JRNFSCNoPermMount The export list at the remote NFS server does not contain an entry that allows you to mount the directory, you do not have permission for the directory, or the NFS server requires that the NFS client use a low port number (in the range 0 to 1023).
		<i>Action:</i> Contact the system administrator for the remote host to ask that the export list be updated.
		If the NFS server allows mounting of non-exported file systems, contact the owner of the file system to update permissions.
		If the NFS server allows mounting of only exported systems and the export list contains an entry allowing you to mount, it may be that the NFS server requires the use of a low port number (in the range 0 to 1023). Contact the system administrator for the remote host to ask that the remote NFS server configuration be changed to permit clients to use any port number. The system administrator should consult the NFS server documentation to determine how this is done. The documentation may make reference to "secure" or "insecure port numbers.
2156	086C	JRNFSMountError Error during NFS mount.
		<i>Action:</i> Use the OPENVM FORMAT command to display information about why the mount attempt failed.
2157	086D	JRPortMapperError Error calling port mapper.
		<i>Action:</i> Contact the TCP/IP administrator for the foreign host to determine why the port mapper function is not available.
2158	086E	JRConnectSSIFailure The only connections to the file pool that are allowed are those from within the SSI cluster.
		Action: Retry connecting to the file nool from within the SSI cluster

Table 8. OpenExtensions Reason Codes by Numeric Value (continued)

Action: Retry connecting to the file pool from within the SSI cluster.

Special CMS File Pool Server and BFS Client Reason Codes

The following is a list of file pool server internal reason codes. They may be displayed when the return code is X'A2' and the reason code qualifier is in the range X'5B00' to X'5BFF'. (Reason code qualifier X'5B01' is for BFS client internal reason codes, which are not listed here.) All of these codes represent a system error for which you should see your IBM service representative.

Dec Value	Hex Value	Description
200	0C8	Object already exists or duplicate key violation in catalog
450	1C2	Invalid input type for BFS server request
466	1D2	File space is not a BFS file space
469	1D5	Invalid token passed in BRMIN. The token could not be resolved to a BFCB (by read, write, or close) or to a DCB (by readdir or closedir).
470	1D6	File not open for write (detected by write) or proper token not held
471	1D7	No file space found (no SPACECAT row)
474	1DA	Invalid number of buffers passed in the BRMIN or invalid filesize (for write).
478	1DE	Attempted to unlink a directory or attempted to open a directory using a BRM OPEN request or attempted to do a pipe open for an object that is not a named pipe.
484	1E4	Invalid length on pipe read (< 0 > 16K)
485	1E5	Mismatch in code levels among the server modules.
499	1F3	Overflow in the HIGHINO or HIGHNID
561	231	Required lock not in effect.
713	2C9	An unexpected error was returned on the call to SAC lock functions.
716	2CC	An unexpected error was returned on a call to an SC Function
729	2D9	A call was attempted for an unsupported request.
730	2DA	System error in DAC. This could occur when DAC modules detect input parameters that are no supposed to occur or when control blocks contain data that's inconsistent or should not be there.
733	2DD	System error in file pool server data access component.
734	2DE	Sliver condition in BRM Space Management.
740	2E4	Inconsistent Catalogs.
760	2F8	File pool server commit processing error. Commit is not done and an implicit rollback is performed.
790	316	Invalid input - should not occur situations
791	317	Search key does not resolve to an object (internal token mgr error)
792	318	Invalid object pointer (internal token mgr error)
972	3CC	System error in Byte File Linkage Component

OpenExtensions Reason Codes Listed by Symbolic Name

Table 10. OpenExtensions Reason Codes by Symbolic Name

Reason Code	Decimal	Hex
JRAccess	331	014B
JRAllFilesNotClosed	470	01D6
JRAlreadyDetached	475	01DB
JRAlreadyJoined	480	01E0
JRAlreadySetup	520	0208
JRAlreadySigSetUp	513	0201
JRAlreadyTerminated	488	01E8
JRAnr	1123	0463
JRAsyncOpNotSupp	1045	0415
JRBadAddress	302	012E
JRBadAuditOption	336	0150
JRBadEntryCode	134	0086
JRBadID	978	03D2
JRBadIDType	880	0370
JRBadNETRCFile	2144	0860
JRBadNFSpathname	2142	085E
JRBadOptions	881	0371
JRBadTCPIPDATA	2143	085F
JRBadTCPXLBIN	2150	0866
JRBatSel	942	03AE
JRBindAliasUnsupported	2137	0859
JRBindBad24BitAddress	2136	0858
JRBindBadLIDXsegment	2129	0851
JRBindBadPOdata	2097	0831
JRBindBadRDT1outsideText	2132	0854
JRBindBadRDT2outsideText	2133	0855
JRBindBadRDT3BadFormat	2135	0857
JRBindBadRDT3outsideText	2134	0856
JRBindBadRDTFormat	2131	0853
JRBindBadRead	2053	0805
JRBindBadSegmentID	2130	0852
JRBindBadState	2049	0801
JRBindBadWrite	2054	0806

Table 10. OpenExtensions Reason Codes by Symbolic Nam Reason Code	Decimal	Нех
JRBindDuplicateModule	2112	0840
JRBindDuplicatePOKey	2098	0832
JRBindInvalidPOKey	2098	0833
JRBindMissingPOKey	2009	0833
	2080	0834
JRBindNegativeLength		
JRBindNoStorage	2064	0810
JRBindNoStoreNXext	2115	0843
JRBindNoStoreNXstd	2114	0842
JRBindNotClosed	2052	0804
JRBindNotOpenedI	2050	0802
JRBindNotOpenedO	2051	0803
JRBindNXstdModule	2113	0841
JRBindPSGMUnsupported	2128	0850
JRBothMode	105	0069
JRBrlmAlreadyWaiting	450	01C2
JRBrlmBadFileType	432	01B0
JRBrlmBadL_Len	445	01BD
JRBrlmBadL_Type	435	01B3
JRBrlmBadL_Whence	437	01B5
JRBrImDeadLockDetected	440	01B8
JRBrlmFileLockRecycling	431	01AF
JRBrlmInvalidRange	436	01B4
JRBrlmNoReadAccess	433	01B1
JRBrlmNotActive	430	01AE
JRBrlmNoWriteAccess	434	01B2
JRBrlmObjAndProcBroken	458	01CA
JRBrlmProcessBroken	453	01C5
JRBrlmPromotePending	451	01C3
JRBrlmRangeNotAvailable	439	01B7
JRBrlmSignalPosted	441	01B9
JRBrlmUnlockWhileWait	457	01C9
JRBRMCancel	2107	083B
JRBrokenBrlmRecycling	490	01EA
JRBuffLenInvalid	277	0115

Reason Code	Decimal	Hex
JRBuffTooSmall	107	006B
JRBytes2RWZero	138	008A
JRCallerIsPgLeader	508	01FC
JRCancel	1026	0402
JRChaudtoPipe	392	0188
JRChdNoEnt	80	0050
JRChdNotDir	79	004F
JRChmodFiletype	2051	0803
JRChowntoPipe	391	0187
JRCINeedClose	66	0042
JRClose	69	0045
JRCMSLoadFailure	945	03B1
JRCompNameTooLong	62	003E
JRCompNotDir	60	003C
JRConnectAuthFailure	2117	0845
JRConnectSSIFailure	2158	086E
JRCPInternalError	2006	07D6
JRCPNotAuthorized	2001	07D1
JRCPNotAvail	2002	07D2
JRCPNotFound	2000	07D0
JRCPUserNotFound	2007	07D7
JRCreate	76	004C
JRCtyAlreadyActive	2034	07F2
JRCtyBadQueSel	2026	07EA
JRCtyBgCall	2025	07E9
JRCtyConnectionInop	2018	07E2
JRCtyDeviceError	2033	07F1
JRCtyDiffSession	2021	07E5
JRCtyInputStopped	2029	07ED
JRCtyInvalidAction	2019	07E3
JRCtyInvalidPgid	2022	07E6
JRCtyNoCntlTerm	2020	07E4
JRCtyNoData	2032	07F0
JRCtyNotInSession	2023	07E7

Table 10. OpenExtensions Reason Codes by Symbolic Nar	ne (continued)	
Reason Code	Decimal	Hex
JRCtyNotPGLeader	2024	07E8
JRCtyOrphanedRead	2031	07EF
JRCtyOrphanedWrite	2027	07EB
JRCtyOutputStopped	2030	07EE
JRCtySIGTTINBlocked	2028	07EC
JRDiffFileSets	123	007B
JRDirNotFound	61	003D
JRDirWriteRequest	100	0064
JRDomainNotSupported	552	0228
JRDotOrDotDot	130	0082
JRDuplicateCancel	1027	0403
JRDuplicateMEL	2081	0821
JRDup2Error	530	0212
JRECBerror	664	0298
JREcbError2	1500	05DC
JREcbWaitBitOn	669	029D
JREndingSlashExtlink	2100	0834
JREndingSlashMknod	264	0108
JREndingSlashOCreat	265	0109
JREndingSlashSymlink	515	0203
JRExecFileTooBig	337	0151
JRExecNmLenZero	271	010F
JRExecNotRegFile	287	011F
JRExtFileAlreadyExists	2096	0830
JRExtlink	2097	0831
JRFdAllocErr	136	0088
JRFdTooBig	325	0145
JRFd2TooSmall	461	01CD
JRFileDesNotInUse	55	0037
JRFileExistsExclFlagSet	99	0063
JRFileIsBlocked	312	0138
JRFileNotExtLink	2098	0832
JRFileNotOpen	284	011C
JRFileNotSymLink	261	0105

Reason Code	Decimal	Hex
JRFileNotThere	108	006C
JRFilePoolSever	2114	0842
JRFilePoolUnknown	2113	0841
JRFileSpaceFull	2105	0839
JRFileSpaceUnknown	2082	0822
JRFilesysNotThere	46	002E
JRFsFailStorage	274	0112
JRFsNotRegFile	2078	081E
JRFSNotStart	90	005A
JRFsync	257	0101
JRFuncNotSupported	359	0167
JRGetAttr	110	006E
JRGetFirst	479	01DF
JRGetFQName	2080	0820
JRGetHostNameError	2139	085B
JRGIDLimitExceeded	2152	0868
JRHeavyWeight	478	01DE
JRIdentifyErr	2008	07D8
JRInactive	290	0122
JRIncorrectSocketType	617	0269
JRInternalError	132	0084
JRInvalidAmode	330	014A
JRInvalidAttr	2052	0804
JRInvalidAuthStruc	2071	0817
JRInvalidCjar	2053	0805
JRInvalidExtLinkLen	2099	0833
JRInvalidFileType	2055	0807
JRInvalidForSymlink	2056	0808
JRInvalidIName	2058	080A
JRInvalidInputBuf	2072	0818
JRInvalidMajorNumber	291	0123
JRInvalidMtab	2057	0809
JRInvalidNfds	954	03BA
JRInvalidOutputBuf	2073	0819

Table 10. OpenExtensions Reason Codes by Symbolic Nam Reason Code	Decimal	Hex
JRInvalidParms	169	00A9
JRInvalidPid	314	013A
JRInvalidResource	829	033D
JRInvalidRoutine	609	0261
JRInvalidSigAct	142	008E
JRInvalidSigHow	143	008F
JRInvalidSignal	141	008D
JRInvalidSymLinkComp	283	011B
JRInvalidSymLinkLen	282	011A
JRInvalidToken	2059	080B
JRInvalidUIO	2060	080C
JRInvalidVnode	168	00A8
JRInvCWD	2102	0836
JRInvDeviceId	2035	07F3
JRInvFilePoolID	2011	07DB
JRInvFileSpaceID	2012	07DC
JRInvOpenFlags	63	003F
JRInvOption	495	01EF
JRInvRoot	2103	0837
JRInvTermStat	319	013F
JRInvUserOp	642	0282
JRIOBufLengthInvalid	329	0149
JRIoctl	313	0139
JRIpcBadFlags	777	0309
JRIpcBadID	770	0302
JRIpcDenied	771	0303
JRIpcExists	772	0304
JRIpcMaxIDs	773	0305
JRIpcNoExist	774	0306
JRIpcRemoved	792	0318
JRIpcRetry	775	0307
JRIpcSignaled	776	0308
JRIsFSRoot	127	007F
JRIsMounted	91	005B

Reason Code	Decimal	Hex
JRJoinToSelf	483	01E3
JRLastThread	551	0227
JRLightWeightThid	474	01DA
JRLink	270	010E
JRLinkNotFound	2036	07F4
JRListenAlreadyDone	653	028D
JRListenNotDone	649	0289
JRListLenBad	641	0281
JRListTooShort	612	0264
JRLnkAcrossFilesets	268	010C
JRLnkDir	86	0056
JRLnkNewPathExists	267	010B
JRLnkNoEnt	266	010A
JRLnkROFileset	269	010D
JRLockErr	175	00AF
JRLockRetryLim	2061	080D
JRLookup	71	0047
JRLskOffsetIsInvalid	88	0058
JRLskOnPipe	87	0057
JRLskWhenceIsInvalid	89	0059
JRMaxconnExceeded	2112	0840
JRMaxProc	40	0028
JRMkDir	68	0044
JRMkDirExist	56	0038
JRMkDirROnly	85	0055
JRMknodInvalidType	263	0107
JRMntNoPassword	2146	0862
JRMount	2083	0823
JRMountNotFQName	2083	0823
JRMountPt	161	00A1
JRMSOutOfRange	613	0265
JRMsq2Big	781	030D
JRMsqBadSize	779	030B
JRMsqBadType	778	030A

Table 10. OpenExtensions Reason Codes by Symbolic Nam		
Reason Code	Decimal	Hex
JRMsqNoMsg	780	030C
JRMsqQBytes	793	0319
JRMsqQueueFullBytes	797	031D
JRMsqQueueFullMessages	796	031C
JRMustBeSocket	547	0223
JRNanoSecondsTooBig	528	0210
JRNegativeValueInvalid	48	0030
JRNegFileDes	54	0036
JRNeitherMode	106	006A
JRNETRCFileNotFound	2145	0861
JRNetwork	553	0229
JRNewIsDir	125	007D
JRNewNotDir	124	007C
JRNFSCBranchFail	2118	0846
JRNFSCDecodeFail	2149	0865
JRNFSCInitFail	2119	0847
JRNFSCInitFail1	2120	0848
JRNFSCInitFail2	2121	0849
JRNFSCInitFail3	2122	084A
JRNFSCInitFail4	2123	084B
JRNFSCInitFail5	2124	084C
JRNFSCInitFail6	2125	084D
JRNFSCInitFail7	2126	084E
JRNFSCInitFail8	2127	084F
JRNFSCInitFail9	2133	0855
JRNFSCInitFail10	2134	0856
JRNFSCMntTCPIPDATA	2131	0853
JRNFSCMntTCXLBIN	2132	0854
JRNFSCNoPermMount	2155	086B
JRNFSCReqFail	2128	0850
JRNFSCReqFail1	2129	0851
JRNFSCReqFail2	2130	0852
JRNFSCSocketFail	2154	086A
JRNFSC2ManyRestart	2136	0858

Table 10. OpenExtensions Reason Codes by Symbolic Nam		
Reason Code	Decimal	Hex
JRNFSError	2137	0859
JRNFSMountError	2156	086C
JRNFSNamNotAllowed	2138	085A
JRNFSNotAllowed	2151	0867
JRNFSVerNotSupp	2148	0864
JRNoCTTY	425	01A9
JRNoData	309	0135
JRNoDFSMS	2106	083A
JRNoEvents	517	0205
JRNoExtLink	2084	0824
JRNoFdsTooManyQIds	961	03C1
JRNoFileNoCreatFlag	98	0062
JRNoMoreIOCache	2116	0844
JRNoMoreMtabs	2014	07DE
JRNoMorePNEs	2101	0835
JRNoMoreVFSs	2013	07DD
JRNoMoreVnods	2015	07DF
JRNoPath	77	004D
JRNoReaders	297	0129
JRNoRecall	2077	081D
JRNoSocket	546	0222
JRNoStorage	184	00B8
JRNoSuchPid	500	01F4
JRNotBFS	2062	080E
JRNotDescendant	506	01FA
JRNotForDir	144	0090
JRNothingMounted	2079	081F
JRNotPermitted	276	0114
JRNotSetup	519	0207
JRNotSigSetUp	514	0202
JRNotSupportedForFileType	281	0119
JRNotSysRoot	59	003B
JRNullInPath	58	003A
JRObjectInUse	2063	080F

Table 10. OpenExtensions Reason Codes by Symbolic Name	(continued)	
Reason Code	Decimal	Hex
JROK	0	0000
JROldNoExist	126	007E
JROldPartOfNew	145	0091
JROpen	75	004B
JROpenDirNotFound	114	0072
JROpenFlagConflict	101	0065
JROpenforWriteNoReaders	296	0128
JROpenMax	326	0146
JROutOfLocks	160	00A0
JROutOfOfteCells	95	005F
JROutofSocketNodeCells	593	0251
JRParmTooLong	103	0067
JRPathconf	837	0345
JRPathNotDir	120	0078
JRPathTooLong	57	0039
JRPCNFSError	2141	085D
JRPfsCtl	2135	0857
JRPfsDead	67	0043
JRPfsSuspend	182	00B6
JRPgidDifferentSession	507	01FB
JRPidDifferentSession	503	01F7
JRPidEQSessLeader	501	01F5
JRPipeProcErr	2108	083C
JRPortMapperError	2157	086D
JRPrevSockError	897	0381
JRPtatDetachState	499	01F3
JRPtatEye	467	01D3
JRPtatLen	493	01ED
JRPtatSyncType	498	01F2
JRPtatSysLen	492	01EC
JRPtatSysOff	491	01EB
JRPtCancelError	465	01D1
JRPtCreateError	462	01CE
JRPtExitError	464	01D0

Reason Code	Decimal	Hex
JRQEFLErr	2010	07DA
JRQuiesced	180	00B4
JRQuiesceInProcess	550	0226
JRQuiesceTypeInvalid	549	0225
JRQuiescing	399	018F
JRRdandWRTforPipe	293	0125
JRRddFileNotDir	112	0070
JRRdlBuffLenInvalid	510	01FE
JRRdnorWRTforPipe	307	0133
JRRdwr	70	0046
JRReadDir	109	006D
JRReadlink	262	0106
JRReadOnlyFileSetCreatReq	97	0061
JRReadOnlyFileSetMknodReq	118	0076
JRReadOnlyFileSetWriteReq	96	0060
JRReadOnlyFS	121	0079
JRRemove	104	0068
JRRemoveTopDir	2064	0810
JRRename	128	0080
JRRenameTopDir	2110	083E
JRRFileWrOnly	51	0033
JRRmDir	119	0077
JRRoot	164	00A4
JRRootNode	140	0080
JRRoutineError	609	0261
JRRwdFileNotDir	139	008E
JRSecOutOfRange	614	0266
JRSema4BadAdj	782	030E
JRSema4BadNOps	783	030F
JRSema4BadNSems	784	0310
JRSema4BadSemN	786	0312
JRSema4BadValue	787	0313
JRSema4BigNSems	788	0314
JRSema4ZeroNSems	789	0315

Table 10. OpenExtensions Reason Codes by Symbolic Name (continued)	
Reason Code	Decimal	Hex
JRSemStorageLimit	799	031F
JRSerStorageObtainErr	2111	083F
JRSetAttr	258	0102
JRSetpgidAfterSpawn	504	01F8
JRShmBadSize	790	0316
JRShmMaxAttach	791	0317
JRSigDuringWait	304	0130
JRSignalReceived	342	0156
JRSignalsNotBlocked	324	0144
JRSocketCallParmError	606	025E
JRSocketNamed	596	0254
JRSocketNotCon	626	0272
JRSocketTypeNotSupported	668	029C
JRSockNoName	632	0278
JRSockShutDown	636	027C
JRSoftLinkError	2065	0811
JRSpFileExists	117	0075
JRSrx	1124	0464
JRStackReadErr	2009	07D9
JRStatVFS	2147	0863
JRStorageGroupFull	2104	0838
JRStorageObtainErr	2066	0812
JRStorageReleaseErr	2067	0813
JRSvrMaxconnExceeded	2115	0843
JRSymFileAlreadyExists	259	0103
JRSymlink	260	0104
JRSyscallAbend	301	012D
JRTargetNotDir	113	0071
JRThreadNotFound	476	01DC
JRThreadTerm	472	01D8
JRTimeOut	529	0211
JRTooMany	502	01F6
JRTooManyFds	926	039E
JRTooManySymlinks	285	011D

Reason Code	Decimal	Hex
JRTransportError	1503	05DF
JRTrMountedRO	157	009D
JRTrNegOffset	159	009F
JRTrNotRegFile	65	0041
JRTrOpenedRO	156	009C
JRTrunc	256	0100
JRUDCError1	2074	081A
JRUDCError2	2075	081B
JRUDCError3	2076	081C
JRUmount	162	00A2
JRUndefEvents	516	0204
JRUnexpectedErr	37	0025
JRUnexpectedError	177	00B1
JRUnlDir	94	005E
JrUnlMountRO	50	0032
JRUnlNoEnt	93	005D
JRUserNotAuthorized	310	0136
JRVnodGet	73	0049
JRWaitForever	953	03B9
JRWFileRdOnly	52	0034
JRWriteBeyondLimit	870	0366
JRWrongSsave	394	018A

Appendix C. System Control Offsets to Callable Services

An alternative to loading or link-editing the service stub is to include in the code the system control offset to the callable service.

When using the offsets, set the registers up as follows:

Register 0

To contain the service offset. For access (BPX1ACC), use 52 (decimal) for the offset. Another register can be used instead of register 0.

Register 1

To contain the address of your parameter list. Set bit 0 of the last address in the list on.

Register 14

To contain the return address in the invoking module.

Register 15

To contain the address of the callable service code.

The following is an example of code specifying the offset. Replace *offset* with the appropriate value from the following offset table:

LA	0,offset	Offset value
L	15,16	CVT - common vector table
L	15,544(,15)	CSRTABLE
L	15,24(,15)	OpenExtensions CSR slot
ALR	15,0	Add offset to base
L	15,0(,15)	Address of the service
BALR	14,15	Branch and link

Service	Offset	Function
BPX1ACC	52	access
BPX1ALR	224	alarm
BPX1CCA	480	cond_cancel
BPX1CHA	84	chaudit
BPX1CHD	56	chdir
BPX1CHM	60	chmod
BPX1CH0	64	chown
BPX1CLD	68	closedir
BPX1CL0	72	close
BPX1CP0	484	cond_post
BPX1CSE	488	cond_setup
BPX1CTE	237	create_thread_environment
BPX1CTW	492	cond tīmed waīt
BPX1CWA	496	cond wait
BPX1DEL	888	DLL_delete
BPX1EXC	228	exec
BPX1EXI	232	_exit
BPX1FCA	140	fchaudit
BPX1FCM	88	fchmod
BPX1FC0	92	fchown
BPX1FCT	96	fcntl
BPX1FPC	100	fpathconf
BPX1FRK	240	fork
BPX1FST	104	fstat
BPX1FSY	108	fsync
BPX1FTR	112	ftruncate
BPX1FTV	848	fstatvfs
BPX1GCW	116	getcwd
BPX1GEG	244	getegid
BPX1GET	736	w_getipc
BPX1GEU	248	geteuid
BPX1GGI	252	getgrgid
BPX1GGN	256	getgrnam
BPX1GGR	260	getgroups
BPX1GID	264	getgid
BPX1GLG	268	getlogin
BPX1GPG	272	getpgrp

BPX1GPI	276	getpid
BPX1GPN BPX1GPP	280 284	getpwnam getppid
BPX1GPS	428	w_getpsent
BPX1GPU	288	getpwuid
BPX1GUG BPX1GUI	292 296	getgroupsbyname getuid
BPX1ITY	12	isatty
BPX1KIL	308	kill
BPX1LNK BPX1LOD	124	link
BPX1LOD BPX1LSK	880 128	DLL_load lseek
BPX1LST	132	lstat
BPX1MAT	720	shmat
BPX1MCT BPX1MDT	724 728	shmctl shmdt
BPX1MGT	732	shmget
BPX1MKD	136	mkdir
BPX1MKN BPX1TFW	144 28	mknod tcflow
BPX1MNT	148	mount
BPX1MPC	408	cmsprocclp
BPX1MSD BPX1MSS	336 312	cmsunsigsetup
BPX10PD	152	cmssigsetup opendir
BPX10PN	156	open
BPX1PAS	316 160	pause
BPX1PCF BPX1PIP	164	pathconf pipe
BPX1PSI	460	pthread_setintr
BPX1PST	472	pthread_setintrtype
BPX1PTB BPX1PTC	448 432	pthread_cancel pthread create
BPX1PTD	444	pthread_detach
BPX1PTI	476	pthread_testintr
BPX1PTJ BPX1PTK	440 464	pthread_join pthread_kill
BPX1PTQ	412	quiesce_threads
BPX1PTS	452	pthread_self
BPX1PTX BPX1QCT	436 692	pthread_exit_and_get msgctl
BPX1QGT	696	msgget
BPX10RC	700	msgrcv
BPX1QSN BPX1RDD	704 168	msgsnd readdir
BPX1RDL	172	readlink
BPX1RED	176	read
BPX1REN BPX1RMD	180 188	rename rmdir
BPX1RWD	184	rewinddir
BPX1SCT	708	semctl
BPX1SGT BPX1SOP	712 716	semget semop
BPX1SEG	424	setegid
BPX1SEU	420	seteuid
BPX1SGI BPX1SIA	328 324	setgid
BPX1SIA BPX1SIP	340	sigaction sigpending
BPX1SLP	344	sleep
BPX1SPB BPX1SPG	416 348	queue_interrupt setpgid
BPX1SPM	352	sigprocmask
BPX1SPN	760	spawn
BPX1SSI BPX1SSU	356 360	setsid sigsuspend
BPX1STA	192	stat
BPX1STF	80	w_statfs
BPX1STV BPX1SUI	844 364	statvfs setuid
BPX1SUI BPX1SWT	468	sigwait
BPX1SYC	368	sysconf
BPX1SYM BPX1TDP	196 24	symlink todrain
BPX1TDR BPX1TFH	24 20	tcdrain tcflush
BPX1TGA	32	tcgetattr
BPX1TGP	36 272	tcgetpgrp
BPX1TIM BPX1TSA	372 40	times tcsetattr
BPX1TSB	44	tcsendbreak
BPX1TSP	48 16	tcsetpgrp ttvpame
BPX1TYN BPX1UMK	16 204	ttyname umask

BPX1UMT	208	umount
BPX1UNA	376	uname
BPX1UNL	212	unlink
BPX1UTI	216	utime
BPX1WAT	380	wait
BPX1WRT	220	write
BPX1WRT	220	write
BPX1WTE	840	'wait-extension'

System Control Offsets

Appendix D. Reentrant and Nonreentrant Linkage Examples

This appendix shows examples of reentrant and nonreentrant linkage.

Reentrant Entry Linkage

This entry linkage is reentrant and saves the caller's registers, allocates a save area and dynamic storage, and establishes program and dynamic storage base registers. This entry linkage is paired with the return linkage that is located at the end of the executable program. See <u>"Reentrant Return Linkage" on page</u> 551.

T BOOKSAM1 C BOOKSAM1 AN BOOKSAM1 R	SECT MODE	, 31	ion of OpenExtensions Callable Services' Reentrant entry linkage
US	SING	*,R15	Program addressability
		@ENTRY1	Branch around program header
	ROP		R15 not needed for addressability
			callable service examples'
		0H	Ensure half word boundary
		R14,R12,12(R13)	Save caller's registers
		R2, R13	Hold address of caller's area
		R3,R1 R12,R15	Hold parameter register R12 program base register
	Γ Λ	R11,2048(,R12)	Second program base register
		R11,2048(,R11)	Second program base register
		@ENTRY0, R12, R11	Program addressability
L		R0,@SIZEDAT	Size this program's getmain area
_		N RU, $LV = (0)$	Getmain storage
		R13,R1	R13 -> this program's save area
L/	A	R10,2048(,R13)	Second getmain base register
		R10,2048(,R10)	Second getmain base register
US		@STORE, R13, R10	Getmain addressability
		R2,@BACK	Save caller's save area pointer
S	Т	R13,8(,R2)	Give caller our save area
		R1,R3	Restore parameter register
@ENTRY2 EC		* * * * * * *	End of the entry linkage code
		,	Dummu Joho Junear there when the
PSEUDO EC	QU	*	Dummy label used throughout

Reentrant Return Linkage

	LR	R0,@SIZEDAT R1,R13 R13,@BACK	Zero return code Size this program's getmain area R1 -> this program's getmain area R2 -> caller's save area
		AIN RU,LV=(0),A=(1)	
	L		Restore caller's R14
		R0, R12, 20(R13)	
			Branch back to caller
	SPACE	, * * * * * * * * *	*.* Program constants * * * * * *
			Size of this getmain storage
MNTEL	DC	A(MNTE#LENGTH+MNTEH#L	
*			Length of MNTEH and 1 MNTE area
		A(PGPS#LENGTH)	Length of PGPS structure
		A(RMON#LENGTH)	Length of RMON structure
SSIFL	DC	A(SSTF#LENGTH)	Length of SSTF structure
		A(STAT#LENGTH)	Length of STAT structure
UTSNL		A(UTSN#LENGTH)	Length of UTSN structure
	SPACE	1	
PRIMARYA	LET D	C A(0)	Primary ALET
* * * * *	* * * '	* * * * * * * * * * *	*.* Structures requiring a USING *
	BPXYD	IRE DSECT=YES	Dictionary for readdir
	BPXYG	IDN DSECT=YES	Group names
	BPXYG	IDS DSECT=YES	Group IDs and member names
	BPXY0	SMF DSECT=YES	Job step accounting for BPXESMF

Linkage Examples

Signal data area (R1 in SIR) BPXYPPSD DSECT=YES * With EQUate only macros, DSECT= is allowed but is ignored BPXYCONS , OpenExtensions constants BPXYCW Serialization constants BPXYERNO LIST=NO Errno, Errnojr constants BPXYFTYP , File type constants BPXYPCF Command, pathconf constants BPXYSEEK , lseek constants BPXYSIGH , Signal constants DSECT @STORE ÓD @SAVE00 DS Standard 72-byte save area DS А @BACK DS А Back to caller's save area @FORWARD DS А Forwards to callee's save area Regs 14,15,0-12 DS 15A SPACE 2 * * * * * * * * * * * * Getmain for mappings * * * * * BPXYACC DSECT=NO Access intent flags Access intent flags Audit flage values for chaudit ->BPXYBRLK BPXYAUDT DSECT=NO BRLKA DS BPXYBRLK DSECT=N0 Byte range locking for fcntl BPXYFCTL DSECT=N0 Flags and commands for fcntl Mode constants Mount/unmount modes BPXYMODE DSECT=N0 BPXYMTM DSECT=NO BPXYOPNF DSECT=NO File open constants PGPSA DS ->BPXYPGPS Process slot data, w_getpsent Contty=Default, Path=0, Cmd=0 BPXYPGPS DSECT=NO, VARLEN=(,0,0) ->BPXYPTAT PTATA DS Α BPXYPTAT DSECT=NO,VARLEN=512 Pthreat attributes PTXLA DS ->BPXYPTXL Α BPXYPTXL DSECT=NO Pthread attribute area BPXYRMON DSECT=NO BPXYSTAT DSECT=NO Resource monitor Get file the status for stat BPXYTIMS DSECT=N0 times callable service structure BPXYTIOS DSECT=NO TIOS Termios structure ->BPXYUTSN UTSNA DS Α BPXYUTSN DSECT=NO uname structure WASTA DS ->BPXYWAST BPXYWAST DSECT=NO Status word for wait DS ΘD ARGCNT DS F Argument count Argument lengths list ARGLLST DS ЗA ARGSLST DS Arguments list ЗA BUFA DS F ->buffer BUFFERA DS CL1024 Utility buffer A, length 1024 BUFLENA DS F Number of bytes used in buffer A Utility buffer B, length 1024 Number of bytes used in buffer B DS BUFFERB CL1024 BUFLENB DS F BUFW DS F Number of words used in BUF COMMAND DS F User defined command Directory descriptor Number of environment variables Length of environment variables DIRECTDES DS F ENVCNT DS F DS F ENVLENS F ENVPARMS DS Environment variables EVENTLIST DS Event list for thread posting Α DS Exit routine address EXITRTNA А Exit Parm list address EXITPLA DS А FILEDESC DS F File descriptor F FILEDES2 DS File descriptor FSNAME DS CL44 File system name FSTYPE DS CL8 File system type DS GRNAMELN F Group name length F DS GROUP Group GROUPCNT F DS Group count Group ID (PID of group leader) GROUPID DS F GRPGMNAME DS CL8 Group program name DS INTMASK XL8 Signal mask INITRTNA DS А ->Initialization routine INTRSTATE DS А Interrupt state DS INTRTYPE А Interrupt type F NANOSECONDS DS Count of nanoseconds DS NCATCHER А New catcher F

New flags

DS

NEWFLAGS

		_	
NEWHANDL NEWLEN	DS DS	F XL8	New Handler Length file
NEWMASK	DS	XL8	New mask for signals
NEWMASKA	DS	A	->New mask
NEWTIMES	DS	D	New access/modification time
OCATCHER	DS	A	Old catcher
OFFSET	DS	CL8	File offset
OLDHANDL	DS	F	Old handler
OLDFLAGS	DS	F	Old flags
OLDMASK	DS	CL8	Old signal mask
OLDMASKA OPTIONS	DS DS	A F	->Old mask Options
PGMNAME	DS	CL8	Program name
PGMNAMEL	DS	F	Length PGMNAME
PLIST	DS	13A	Max number of parms
PROCID	DS	F	Process ID
PROCTOK	DS	F	Relative process number
READFD	DS	F	File descriptor - input file
REFPT	DS	F	File reference point
RETCODE RETVAL	DS DS	F F	Return code (ERRNO)
RSNCODE	DS	F	Return value (0, -1 or other) Reason code (ERRNOJR)
SECONDS	DS	F	Time in seconds
SIGNAL	DS	A	Signal
SIGNALREG	DS	Α	Signal setup, user data
SIGNALOPTIONS		A	Signal options
SIGRET	DS	CL8	Signal return mask
SIRTNA	DS	A	Signal interrupt routine
STATFLD STATUS	DS DS	A F	Status field Status
STATUSA	DS	A	->STATUS
TERMMASK	DS	XL8	Signal termination mask
THID	DS	XL8	Thread ID
USERID	DS	F	User ID
USERNAME	DS	CL8	User name
USERNLEN	DS	F	Length USERNAME
USERWORD WAITMASK	DS DS	F	User data Mast for signal waits
WRITEFD	DS	F	Mast for signal waits File descriptor - output file
WILLIEID	SPACE		
@ENDSTOR	EQU	*	End of getmain storage
SPACI	E3 *	* * * * * * * *	*.* Register equates * * * * * * *
DO	SPACE		
R0 R1	EQU EQU	0 1	Parameter list pointer
R2	EQU	2	Parameter list pointer
R3	EÕU	3	
R4	EÕU	4	
R5	EQU	5	
R6	EQU	6	
R7	EQU	7	
R8	EQU	8	
R9 R10	EQU EQU	9 10	Second detmain storade redictor
R10 R11	EQU EQU	10	Second getmain storage register Second program base register
R12	EQU	12	Program base register
R13	EQU	13	Savearea & getmain storage base
R14	ĒŲŪ	14	Return address
R15	EQU	15	Branch location
	END		

Nonreentrant Entry Linkage

This example shows the function for the w_getpsent (BPX1GPS) service in a nonreentrant program. For a reentrant example of this service, see <u>"w_getpsent (BPX1GPS) -- Get Process Data" on page 394</u>.

BOOKSAM3	CSECT	,	Nonreentrant linkage
BOOKSAM3	AMODE	31	
BOOKSAM3	RMODE	ANY	
	USING	*,R15	Program addressability
@BEGINO	В	@BEGIN1	Branch around program header
	DC	C'BOOKSAM3 - nonreent	rant w-getpsent invoker'
	DS	0H	
@BEGIN1	STM	R14,12,12(R13)	Save caller's registers
	ST	R13,@BACK	Save ->Caller's save area
	LA	R13,@SAVE00	R13 program and save area base
	DROP	R15	
	USING	@SAVE00,R13	Program addressability

	В	@BEGIN2	
@SAVE00	DS DS	OD S A	Standard save area - 72 Bytes
@BACK	DS		Backwards save area pointer
@ FORWARD	DS		orwards save area pointer
	DS		Regs 14,15,0-12
RETURN	XR		Zero return code
RETURNRC	L		Restore caller's R13 Restore caller's R14
	LM		Restore caller's RO-R12
	BSM		Branch back to caller
RO	EQU	0	
R1	EQU	1 P 2	Parameter list pointer
R2 R3	EQU EQU	2	
R4	EQU	3 4	
R5	ĒQŪ	5	
R6	EQŪ	6	
R7	EQU	7	
R8 R9	EQU	8 9	
R9 R10	EQU EQU	9 10	
R11	EQU	11	
R12	EQŬ	12	
R13	EQU		Program and save area base
R14 R15	EQU		Return address Branch location
@BEGIN2	EQU EQU		and of the entry linkage code
escaritz	-20		

Fields PGPSCONTTYBLEN, PGPSCONTTYPTR, PGPSPATHBLEN, PGPSPATHPTR, PGPSCMDBLEN and PGPSCMDPTR are initialized by the expansion of the BPXYPGPS macro when expanded in a CSECT. Likewise fields PGPSA and PGPSA can also be initialized before the program runs. Contrast this with the reentrant example where these fields must be set by the program while it runs. These fields could also be initialized during execution in this, the nonreentrant example.

GETPS	L CALL	R15,=V(BPX1GPS) (15), (PROCTOKEN, PGPSL, PGPSA, RETVAL, RETCODE, RSNCODE), VL	Address of BPX1GPS load module Get process data + Relative process token + Length of buffer + Buffer, mapped by BPXYPGPS + Return value (next, eof or error) + Return code + Reason code +
	ICM BZ BL ST SPACE	, * * * * * * * R15,B'1111',RETVAL RETURN RETURNRC R15,PROCTOKEN , * * * * * * XPID,C' ' XPID+1(WTO#BLANK-1),X	Blank out variable portion message
	SPACE L	, * * * * * * * R8,PGPSPID	Process ID to printable hex R8 = process ID
	LA LA LA	R9,XPID R15,8 R10,9	To be placed at message start 8 nibbles to convert (4 bytes) For 0-9 / A-F compare
NIBBLE	SRL SLL	R11,R8 R11,28 R8,4 R11,R10 B'0010',AF R11,57(,R11)	Target bits in 0-3 XYYYYYZ Bits 0-3 to 28-31 0000000X Drop bits 0-3 off end YYYYYZ0 Are 4 bits 0-9 or A-F Branch if A-F Add for 0-9 (57+183=240 or F0)
AF	LA STC LA BCT SPACE	R11,183(,R11) R11,0(,R9) R9,1(,R9) R15,NIBBLE , * * * * * *	Add for 0-F (183+10=193 or C1) Store to results location Increment R9 to next location Decrement half byte counter, loop Test status bits
* Go aft	er the MVI TM BZ MVI	state of the process THREAD,C'1' PGPSSTATUS1,PGPSMULTH NOTMULT THREAD,C'M'	Assume single task thread READ if multithread process
NOTMULT	TM BZ	PGPSSTATUS1, PGPSPTHRE NOTIPT	AD if pthread_create tasks
NOTIPT	MVI MVC TM BZ	THREAD, C'H' STATE, PGPSSTATUS3 PGPSSTATUS0, PGPSSWAP NOTSWAP	Z, W, X, S, C, F, K, R if swapped out

		SWAPA,=CL4'SWAP'	
NOTSWAP		PGPSSTATUS1, PGPSSTOPPE	D if stopped
	BZ	NOTSTOP STOPA,=CL4'STOP'	
NOTSTOP		*	
1013101	SPACE	^ , * * * * * *	Display message to operator
	LA	R2,WTOAREA	R2->WTO message area
		TEXT=(R2)	Write to Operator
	SPACE	, * * * * * *	Loop back
	В	GETPS	for the next Process data
	SPACE		
WTOAREA	DS DC		WTO message
	DC DC	AL2(WTO#LENGTH) CL4'PID='	Length of area Process ID =
XPID		CL8	Hex of process ID
711 10	DS	CL1	
THREAD	DS	CL1	1, M or H
	DS	CL1 CL1 CL1	
STATE	DS	CL1	Z, W, X, S, C, F, K, R
		CL1	
SWAPA		CL4 CL1	SWAP or blank
STOPA	DS	CL4	STOP or blank
0.0.7	DS	CL1	
TRACA	DS	CL4	TRAC or blank
TRACA WTO#BLAN	< EQU	*-XPID	Length to blank
	DC	C'.'	
WIO#LENG		*-WTOAREA	Length of WTO area
GPSENTRY	D C	Á	Address of BPX1GPS
PROCTOKE		A(O)	Relative process token init to 0
PROCTOKEI RETVAL	DS	F	Return value - next PROCTOKEN
REICUDE	DS	F	Return code
RSNCODE	DS		Reason code
DODOL	SPACE		
PGPSL	DC		Length of PGPS buffer ->Process data buffer
PGPSA		A(PGPS) GPS DSECT=NO,	Place in current CSECT / DSECT +
	DIATE		ConTty, Path, Cmd not needed
	END		to the second seco

Linkage Examples

Appendix E. The Relationship of OpenExtensions Signals to Callable Services

Before reading this information, you should read the signal information in the POSIX .1 standard and *z/VM: OpenExtensions POSIX Conformance Document*. The signal information in this appendix is the information needed by compiler writers implementing POSIX in a high-level language.

Signals support the following callable services:

"alarm (BPX1ALR) – Set an Alarm" on page 18
"kill (BPX1KIL) – Send a Signal to a Process" on page 146
"cmsunsigsetup (BPX1MSD) – Detach the Signal Setup" on page 44
"cmssigsetup (BPX1MSS) – Set Up CMS Signals" on page 40
"pause (BPX1PAS) – Suspend a Process Pending a Signal" on page 197
"pthread_kill (BPX1PTK) – Send a Signal to a Thread" on page 214
"sigaction (BPX1SIA) – Examine or Change a Signal Action" on page 315
"sigpending (BPX1SIP) – Examine Pending Signals" on page 319
"sleep (BPX1SLP) – Suspend Execution of a Process for an Interval of Time" on page 328
"queue_interrupt (BPX1SPB) – Return the Last Interrupt Delivered" on page 321
"sigsuspend (BPX1SU) – Change the Signal Mask and Suspend the Thread Until a Signal Is Delivered" on page 324
"sigwait (BPX1SWT) – Wait for a Signal" on page 326.

High-Level-Language Signal Interfaces

In addition to the signal interface callable services defined by POSIX, OpenExtensions provides the following signal interface services:

cmssigsetup service

Sets up and defines the *signal interface routine (SIR)*. The SIR is a routine provided by the high-level language. For information on how to write the SIR and the interface to it, see "3" on page 41.

cmsunsigsetup service

Detaches the interface to the SIR and returns the parameters set up in cmssigsetup. See "cmsunsigsetup (BPX1MSD) — Detach the Signal Setup" on page 44.

queue_interrupt service

Returns the last signal delivered. See <u>"queue_interrupt (BPX1SPB) — Return the Last Interrupt</u> Delivered" on page 223.

These interfaces allow a runtime library (RTL) for a high-level language to control the flow of signals. Each high-level language defines its own linkage interface between callable procedures; for example, the C language has a linkage stack and register interface between function procedures, which are unique to C.

Delivery of signals involves:

- Interrupting a currently running procedure
- · Saving the status of the code that was interrupted
- Invoking a callable procedure known as the signal catcher, or signal handler.

How High-Level Languages Use Signals

Invoking a callable service involves setting up registers unique to the high-level language.

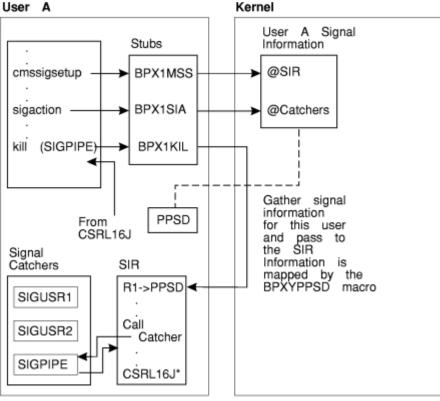
- 1. The RTL, using these callable services, sets up a SIR to receive control when a signal occurs.
- 2. The SIR procedure performs the necessary language linkages and POSIX functions to call the signal catcher procedure.
- 3. The signal catcher may return to the SIR. Information passed to the SIR procedure is mapped by the BPXYPPSD macro.
- 4. The SIR performs the necessary language and POSIX functions to return to the interrupted procedure after the signal catcher returns.
- 5. The CSRL16J system service is used to load all registers and the PSW condition code and to jump to the instruction that was interrupted by the signal.

Signal Setup When Linking to Callable Services

When a CMS thread invokes the first OpenExtensions call, the containing CMS process and session (i.e. the virtual configuration) is implicitly set up for OpenExtensions callable services. This setup operation may also be performed explicitly by invoking the BPX1CTE service. The setup operation causes a new POSIX process to be created and assigned a unique POSIX process ID. Each thread in a POSIX process is additionally assigned an 8-character thread ID. This thread ID is unique within the process, though threads in different processes could have the same thread ID.

The first OpenExtensions call in a POSIX(ON) program invokes the cmssigsetup service. This establishes the POSIX environment and sets up the thread for signals at its current CMS SVC level.

Figure 3 on page 558 shows the flows for the various signal functions when a synchronous signal **SIGPIPE** is generated with the kill service.



*CSRL16J is load 16 and Jump System Service.

Figure 3. Program Flow of cmssigsetup and sigaction with Signal Interface Routine (SIR)

For more information on the set up and use of SIRs, see <u>"cmssigsetup (BPX1MSS) – Set Up CMS Signals"</u> on page 40. For more information on signal catchers, see <u>"sigaction (BPX1SIA) – Examine or Change a</u> Signal Action" on page 315.

VMERROR Event Handling and the SIGILL, SIGFPE, and SIGSEGV Signals

High-level languages generate the **SIGILL**, **SIGFPE**, and **SIGSEGV** signals. In OpenExtensions, the kill service is invoked to generate these signals. A VMERROR event handler may also use the kill service to generate **SIGILL**, **SIGFPE**, and **SIGSEGV**. High-level languages can define a VMERROR event handling routine to receive control after an incorrect hardware instruction, arithmetic operation, and memory reference.

Since OpenExtensions does not generate or process the signals **SIGILL**, **SIGFPE**, and **SIGSEGV**, it is the responsibility of the high-level language's RTL to define what happens when a signal catcher is defined for these signals and the signal catcher returns to the failing instruction.

When Signals Are Supported and Not Supported

All signal functions are supported when the thread is set up for signals, and the thread's current CMS SVC level is the same as when the thread was set up for signals. When this is not the case, some signal functions are not supported or they function differently. <u>Table 11 on page 559</u> defines these signal functions.

The cmssigsetup columns in Table 11 on page 559 describe a thread that is set up with the cmssigsetup service. When a thread invokes the cmssigsetup service, the current SVC level is recorded for future signal delivery. When a thread has been set up for signals by cmssigsetup, signals are delivered to it only when the thread's current SVC level is the same as the SVC level at which it called cmssigsetup.

Table 11. Support of Signal Calls					
Service	Thread cn	nssigsetup	Thread Not cmssigsetup		
	Current SVC Level Called cmssigsetup	Current SVC Level Did Not Call cmssigsetup	Current SVC Level Called BPX1CTE	Current SVC Level Did Not Call BPX1CTE	
BPX1ALR	RV=Seconds	Abend	RV=Seconds	Abend	
BPX1KIL	RV=0	RV=0	RV=0	RV=0	
BPX1MSD	RV=0	RV=0	RV=-1	RV=-1	
BPX1MSS	RV=-1	RV=-1	RV=0	RV=0	
BPX1PAS	RV=0	RV=-1	RV=0	RV=0	
BPX1SIA	RV=0	RV=-1	RV=-1	RV=-1	
BPX1SIP	RV=0	RV=-1	RV=0	RV=0	
BPX1SLP	RV=Seconds	RV=Abend	RV=Seconds	RV=Seconds	
BPX1SPB	RV=0	N/A	N/A	N/A	
BPX1SPM	RV=0	RV=-1	RV=0	RV=0	
BPX1SSU	RV=0	RV=-1	RV=0	RV=0	

Service	Thread cm	nssigsetup	Thread Not cmssigsetup	
	Current SVC Level Called cmssigsetup	Current SVC Level Did Not Call cmssigsetup	Current SVC Level Called BPX1CTE	Current SVC Level Did Not Call BPX1CTE
Note:				
	vels are created by the CMSC	ALL service and also by	y simulated MVS syster	n services such as
CMS SVC lev LINK.	vels are created by the CMSC	ALL service and also by	y simulated MVS syster	m services such as
CMS SVC lev LINK.	vels are created by the CMSC e returned in the service.	ALL service and also by	y simulated MVS syster	n services such as
LINK. RV		ALL service and also by	y simulated MVS syster	m services such as

Delayed Signal Delivery

Asynchronous signals are generated from a process or thread different from the thread the signal is being delivered to. Delivery of asynchronous signals is not always possible immediately and may experience some delay. In particular, a signal may not be delivered to a thread which is executing in the CMS kernel or with PSW key 0; in that case, signal delivery is delayed until the thread exits from the kernel. Signals that must be delayed are delivered later, when signals are permitted and an opportunity for signal delivery arises.

Additionally, when a thread that is set up for signals by a cmssigsetup service issues a CMSCALL or other system service call (for example, LINK) that creates another CMS SVC level, delivery of signals to that thread is delayed until the thread returns to the registered SVC level and issues an OpenExtensions system call.

When Signals Cannot Be Delivered

Compilers and applications that enter states when signals cannot be delivered should invoke OpenExtensions callable services after returning to a state where signal delivery is possible. This action ensures prompt delivery of signals. For example, a program may invoke a CMSSTOR OBTAIN and getpid service. After returning from the getpid service, OpenExtensions delivers any asynchronous signals that were generated during the CMSSTOR OBTAIN.

When the SIR is unable to deliver a signal to a signal catcher routine for environmental reasons, the queue_interrupt service is invoked from a signal interface routine (SIR). The queue_interrupt service also delays signal delivery until the next OpenExtensions callable service. OpenExtensions callable services should be performed shortly after a queue_interrupt call to ensure prompt signal delivery.

Signals and Multiple Threads Created by ThreadCreate

The first POSIX thread in a process can be created either explicitly with the spawn (BPX1SPN), exec (BPX1EXC), or create_thread_environment (BPX1CTE) callable service, or implicitly by the first call to any other OpenExtensions callable service from any thread in that CMS session. Subsequent CMS threads can be created in the process with the ThreadCreate callable service.

The cmssigsetup and sigaction services allow only one thread in a process to set up a signal interface routine (SIR) and signal catchers. When a process contains two threads with signals unblocked, the signal is delivered to the thread that called cmssigsetup.

If signal action on delivery of a signal specifies termination, stop, or continue, the entire process is terminated, stopped, or continued. Delivery of a signal for default signal action occurs for any of the following conditions:

- 1. None of the threads is set up for signals by cmssigsetup and one or more threads do not have the signal blocked.
- 2. One of the threads is set up for signals by cmssigsetup and the signal is not blocked by the thread that called cmssigsetup.

Signals and Multiple Threads Created by pthread_create

The pthread_create service creates POSIX threads within the process. A thread created by pthread_create also inherits any signal setup information established by a prior cmssigsetup call in the creating thread. If the caller of pthread_create had previously called cmssigsetup successfully, the thread created is also set up for signals. The cmssigsetup and pthread_create services can be used to create multiple threads that are set up for signals in the same process.

When a signal is generated by a kill service request to a process that has some threads which are set up for signals and other threads which are not set up for signals, OpenExtensions signal processing must determine which thread has the most interest in the signal. The following is a list of signal interest rules for a signal generated by a kill call from most to least interested:

- 1. When threads are found in a sigwait for this signal, the signal is delivered to the first thread found in a sigwait.
- 2. When all threads are blocking this signal, the signal is left pending at the process level. The sigpending service moves blocked pending signals at the process level to the thread level.
- 3. When the default terminating signal action (not ignore and not catch) is to take place, that action is performed for all threads in the process.
- 4. When all of the following are true:
 - One or more threads are set up for signals.
 - All threads set up for signals have the signal blocked.
 - A thread not set up for signals has not blocked the signal.

The signal is left pending on the first thread set up for signals, and remains pending on that thread until the thread unblocks the signal.

5. When one or more threads are set up for signals and at least one of the threads set up for signals has the signal unblocked, the signal is delivered to the first thread that is set up for signals that also has the signal unblocked.

Signal Defaults

This section contains information on the signals supported by OpenExtensions. These signals are mapped by the BPXYSIGH mapping macro; see <u>"BPXYSIGH – Map Signal Constants" on page 462</u>. The following table lists the signals supported by OpenExtensions and their default actions:

Constant	Value	Default Action	Description
SIGABRT#	3	1	Abnormal termination
SIGALRM#	14	1	Timeout
SIGFPE#	8	1	Erroneous arithmetic operation, such as division by zero or an operation resulting in overflow
SIGHUP#	1	1	Hangup detected on controlling terminal
SIGILL#	4	1	Detection of an incorrect hardware instruction
SIGINT#	2	1	Interactive attention
SIGKILL#	9	1	Termination (cannot be caught or ignored)
SIGPIPE#	13	1	Write on a pipe with no readers

Constant	Value	Default Action	Description
SIGQUIT#	24	1	Interactive termination
SIGSEGV#	11	1	Detection of an incorrect memory reference
SIGTERM#	15	1	Termination
SIGUSR1#	16	1	Reserved as application-defined signal 1
SIGUSR2#	17	1	Reserved as application-defined signal 2
SIGCHLD#	20	2	Child process terminated or stopped
SIGCONT#	19	4	Continue if stopped
SIGSTOP#	7	3	Stop (cannot be caught or ignored)
SIGTSTP#	25	3	Interactive stop
SIGTTIN#	21	3	Read from a controlling terminal attempted by a member of a background process group
SIGTTOU#	22	3	Write from a controlling terminal attempted by a member of a background process group
SIGNULL#	0	2	Null; no signal sent (cannot be caught or ignored)
SIGIO#	23	2	Completion of input or output
SIGABND#	18	1	Abend

The default actions are:

- 1. Abnormal termination.
- 2. Ignore the signal.
- 3. Stop the process.
- 4. Continue if it is currently stopped; otherwise, ignore the signal.

Notices

This information was developed for products and services offered in the US. This material might be available from IBM in other languages. However, you may be required to own a copy of the product or product version in that language in order to access it.

IBM may not offer the products, services, or features discussed in this document in other countries. Consult your local IBM representative for information on the products and services currently available in your area. Any reference to an IBM product, program, or service is not intended to state or imply that only that IBM product, program, or service may be used. Any functionally equivalent product, program, or service that does not infringe any IBM intellectual property right may be used instead. However, it is the user's responsibility to evaluate and verify the operation of any non-IBM product, program, or service.

IBM may have patents or pending patent applications covering subject matter described in this document. The furnishing of this document does not grant you any license to these patents. You can send license inquiries, in writing, to:

IBM Director of Licensing IBM Corporation North Castle Drive, MD-NC119 Armonk, NY 10504-1785 US

For license inquiries regarding double-byte character set (DBCS) information, contact the IBM Intellectual Property Department in your country or send inquiries, in writing, to:

Intellectual Property Licensing Legal and Intellectual Property Law IBM Japan Ltd. 19-21, Nihonbashi-Hakozakicho, Chuo-ku Tokyo 103-8510, Japan

INTERNATIONAL BUSINESS MACHINES CORPORATION PROVIDES THIS PUBLICATION "AS IS" WITHOUT WARRANTY OF ANY KIND, EITHER EXPRESS OR IMPLIED, INCLUDING, BUT NOT LIMITED TO, THE IMPLIED WARRANTIES OF NON-INFRINGEMENT, MERCHANTABILITY OR FITNESS FOR A PARTICULAR PURPOSE. Some jurisdictions do not allow disclaimer of express or implied warranties in certain transactions, therefore, this statement may not apply to you.

This information could include technical inaccuracies or typographical errors. Changes are periodically made to the information herein; these changes will be incorporated in new editions of the publication. IBM may make improvements and/or changes in the product(s) and/or the program(s) described in this publication at any time without notice.

Any references in this information to non-IBM websites are provided for convenience only and do not in any manner serve as an endorsement of those websites. The materials at those websites are not part of the materials for this IBM product and use of those websites is at your own risk.

IBM may use or distribute any of the information you provide in any way it believes appropriate without incurring any obligation to you.

Licensees of this program who wish to have information about it for the purpose of enabling: (i) the exchange of information between independently created programs and other programs (including this one) and (ii) the mutual use of the information which has been exchanged, should contact:

IBM Director of Licensing IBM Corporation North Castle Drive, MD-NC119 Armonk, NY 10504-1785 US Such information may be available, subject to appropriate terms and conditions, including in some cases, payment of a fee.

The licensed program described in this document and all licensed material available for it are provided by IBM under terms of the IBM Customer Agreement, IBM International Program License Agreement or any equivalent agreement between us.

The performance data and client examples cited are presented for illustrative purposes only. Actual performance results may vary depending on specific configurations and operating conditions.

Information concerning non-IBM products was obtained from the suppliers of those products, their published announcements or other publicly available sources. IBM has not tested those products and cannot confirm the accuracy of performance, compatibility or any other claims related to non-IBM products. Questions on the capabilities of non-IBM products should be addressed to the suppliers of those products.

Statements regarding IBM's future direction or intent are subject to change or withdrawal without notice, and represent goals and objectives only.

This information may contain examples of data and reports used in daily business operations. To illustrate them as completely as possible, the examples include the names of individuals, companies, brands, and products. All of these names are fictitious and any similarity to actual people or business enterprises is entirely coincidental.

COPYRIGHT LICENSE:

This information may contain sample application programs in source language, which illustrate programming techniques on various operating platforms. You may copy, modify, and distribute these sample programs in any form without payment to IBM, for the purposes of developing, using, marketing or distributing application programs conforming to the application programming interface for the operating platform for which the sample programs are written. These examples have not been thoroughly tested under all conditions. IBM, therefore, cannot guarantee or imply reliability, serviceability, or function of these programs. The sample programs are provided "AS IS", without warranty of any kind. IBM shall not be liable for any damages arising out of your use of the sample programs.

Programming Interface Information

This publication documents intended Programming Interfaces that allow the customer to write programs to obtain the services of z/VM.

Trademarks

IBM, the IBM logo, and ibm.com[®] are trademarks or registered trademarks of International Business Machines Corp., in the United States and/or other countries. Other product and service names might be trademarks of IBM or other companies. A current list of IBM trademarks is available on <u>IBM Copyright and</u> trademark information (https://www.ibm.com/legal/copytrade).

The registered trademark Linux[®] is used pursuant to a sublicense from the Linux Foundation, the exclusive licensee of Linus Torvalds, owner of the mark on a worldwide basis.

UNIX is a registered trademark of The Open Group in the United States and other countries.

Terms and Conditions for Product Documentation

Permissions for the use of these publications are granted subject to the following terms and conditions.

Applicability

These terms and conditions are in addition to any terms of use for the IBM website.

Personal Use

You may reproduce these publications for your personal, noncommercial use provided that all proprietary notices are preserved. You may not distribute, display or make derivative work of these publications, or any portion thereof, without the express consent of IBM.

Commercial Use

You may reproduce, distribute and display these publications solely within your enterprise provided that all proprietary notices are preserved. You may not make derivative works of these publications, or reproduce, distribute or display these publications or any portion thereof outside your enterprise, without the express consent of IBM.

Rights

Except as expressly granted in this permission, no other permissions, licenses or rights are granted, either express or implied, to the publications or any information, data, software or other intellectual property contained therein.

IBM reserves the right to withdraw the permissions granted herein whenever, in its discretion, the use of the publications is detrimental to its interest or, as determined by IBM, the above instructions are not being properly followed.

You may not download, export or re-export this information except in full compliance with all applicable laws and regulations, including all United States export laws and regulations.

IBM MAKES NO GUARANTEE ABOUT THE CONTENT OF THESE PUBLICATIONS. THE PUBLICATIONS ARE PROVIDED "AS-IS" AND WITHOUT WARRANTY OF ANY KIND, EITHER EXPRESSED OR IMPLIED, INCLUDING BUT NOT LIMITED TO IMPLIED WARRANTIES OF MERCHANTABILITY, NON-INFRINGEMENT, AND FITNESS FOR A PARTICULAR PURPOSE.

IBM Online Privacy Statement

IBM Software products, including software as a service solutions, ("Software Offerings") may use cookies or other technologies to collect product usage information, to help improve the end user experience, to tailor interactions with the end user, or for other purposes. In many cases no personally identifiable information is collected by the Software Offerings. Some of our Software Offerings can help enable you to collect personally identifiable information. If this Software Offering uses cookies to collect personally identifiable information about this offering's use of cookies is set forth below.

This Software Offering does not use cookies or other technologies to collect personally identifiable information.

If the configurations deployed for this Software Offering provide you as customer the ability to collect personally identifiable information from end users via cookies and other technologies, you should seek your own legal advice about any laws applicable to such data collection, including any requirements for notice and consent.

For more information about the use of various technologies, including cookies, for these purposes, see:

- The section entitled IBM Websites at IBM Privacy Statement (https://www.ibm.com/privacy)
- Cookies and Similar Technologies (https://www.ibm.com/privacy#Cookies_and_Similar_Technologies)

566 z/VM: 7.4 OpenExtensions Callable Services Reference

Bibliography

This topic lists the publications in the z/VM library. For abstracts of the z/VM publications, see z/VM: General Information.

Where to Get z/VM Information

The current z/VM product documentation is available in <u>IBM Documentation - z/VM (https://</u>www.ibm.com/docs/en/zvm).

z/VM Base Library

Overview

- z/VM: License Information, GI13-4377
- z/VM: General Information, GC24-6286

Installation, Migration, and Service

- z/VM: Installation Guide, GC24-6292
- z/VM: Migration Guide, GC24-6294
- z/VM: Service Guide, GC24-6325
- z/VM: VMSES/E Introduction and Reference, GC24-6336

Planning and Administration

- z/VM: CMS File Pool Planning, Administration, and Operation, SC24-6261
- z/VM: CMS Planning and Administration, SC24-6264
- z/VM: Connectivity, SC24-6267
- z/VM: CP Planning and Administration, SC24-6271
- z/VM: Getting Started with Linux on IBM Z, SC24-6287
- z/VM: Group Control System, SC24-6289
- z/VM: I/O Configuration, SC24-6291
- z/VM: Running Guest Operating Systems, SC24-6321
- z/VM: Saved Segments Planning and Administration, SC24-6322
- z/VM: Secure Configuration Guide, SC24-6323

Customization and Tuning

- z/VM: CP Exit Customization, SC24-6269
- z/VM: Performance, SC24-6301

Operation and Use

- z/VM: CMS Commands and Utilities Reference, SC24-6260
- z/VM: CMS Primer, SC24-6265
- z/VM: CMS User's Guide, SC24-6266
- z/VM: CP Commands and Utilities Reference, SC24-6268

- *z/VM: System Operation*, SC24-6326
- z/VM: Virtual Machine Operation, SC24-6334
- z/VM: XEDIT Commands and Macros Reference, SC24-6337
- z/VM: XEDIT User's Guide, SC24-6338

Application Programming

- z/VM: CMS Application Development Guide, SC24-6256
- z/VM: CMS Application Development Guide for Assembler, SC24-6257
- z/VM: CMS Application Multitasking, SC24-6258
- z/VM: CMS Callable Services Reference, SC24-6259
- z/VM: CMS Macros and Functions Reference, SC24-6262
- z/VM: CMS Pipelines User's Guide and Reference, SC24-6252
- z/VM: CP Programming Services, SC24-6272
- z/VM: CPI Communications User's Guide, SC24-6273
- z/VM: ESA/XC Principles of Operation, SC24-6285
- z/VM: Language Environment User's Guide, SC24-6293
- z/VM: OpenExtensions Advanced Application Programming Tools, SC24-6295
- z/VM: OpenExtensions Callable Services Reference, SC24-6296
- z/VM: OpenExtensions Commands Reference, SC24-6297
- z/VM: OpenExtensions POSIX Conformance Document, GC24-6298
- z/VM: OpenExtensions User's Guide, SC24-6299
- *z/VM: Program Management Binder for CMS*, SC24-6304
- z/VM: Reusable Server Kernel Programmer's Guide and Reference, SC24-6313
- z/VM: REXX/VM Reference, SC24-6314
- z/VM: REXX/VM User's Guide, SC24-6315
- z/VM: Systems Management Application Programming, SC24-6327
- z/VM: z/Architecture Extended Configuration (z/XC) Principles of Operation, SC27-4940

Diagnosis

- z/VM: CMS and REXX/VM Messages and Codes, GC24-6255
- z/VM: CP Messages and Codes, GC24-6270
- z/VM: Diagnosis Guide, GC24-6280
- z/VM: Dump Viewing Facility, GC24-6284
- z/VM: Other Components Messages and Codes, GC24-6300
- z/VM: VM Dump Tool, GC24-6335

z/VM Facilities and Features

Data Facility Storage Management Subsystem for z/VM

- z/VM: DFSMS/VM Customization, SC24-6274
- z/VM: DFSMS/VM Diagnosis Guide, GC24-6275
- z/VM: DFSMS/VM Messages and Codes, GC24-6276
- z/VM: DFSMS/VM Planning Guide, SC24-6277

- z/VM: DFSMS/VM Removable Media Services, SC24-6278
- z/VM: DFSMS/VM Storage Administration, SC24-6279

Directory Maintenance Facility for z/VM

- z/VM: Directory Maintenance Facility Commands Reference, SC24-6281
- z/VM: Directory Maintenance Facility Messages, GC24-6282
- z/VM: Directory Maintenance Facility Tailoring and Administration Guide, SC24-6283

Open Systems Adapter

- Open Systems Adapter/Support Facility on the Hardware Management Console (https://www.ibm.com/ docs/en/SSLTBW_2.3.0/pdf/SC14-7580-02.pdf), SC14-7580
- Open Systems Adapter-Express ICC 3215 Support (https://www.ibm.com/docs/en/zos/2.3.0? topic=osa-icc-3215-support), SA23-2247
- Open Systems Adapter Integrated Console Controller User's Guide (https://www.ibm.com/docs/en/ SSLTBW_2.3.0/pdf/SC27-9003-02.pdf), SC27-9003
- Open Systems Adapter-Express Customer's Guide and Reference (https://www.ibm.com/docs/en/ SSLTBW_2.3.0/pdf/ioa2z1f0.pdf), SA22-7935

Performance Toolkit for z/VM

- z/VM: Performance Toolkit Guide, SC24-6302
- z/VM: Performance Toolkit Reference, SC24-6303

The following publications contain sections that provide information about z/VM Performance Data Pump, which is licensed with Performance Toolkit for z/VM.

- z/VM: Performance, SC24-6301. See z/VM Performance Data Pump.
- z/VM: Other Components Messages and Codes, GC24-6300. See Data Pump Messages.

RACF[®] Security Server for z/VM

- z/VM: RACF Security Server Auditor's Guide, SC24-6305
- z/VM: RACF Security Server Command Language Reference, SC24-6306
- z/VM: RACF Security Server Diagnosis Guide, GC24-6307
- z/VM: RACF Security Server General User's Guide, SC24-6308
- z/VM: RACF Security Server Macros and Interfaces, SC24-6309
- z/VM: RACF Security Server Messages and Codes, GC24-6310
- z/VM: RACF Security Server Security Administrator's Guide, SC24-6311
- *z/VM: RACF Security Server System Programmer's Guide*, SC24-6312
- z/VM: Security Server RACROUTE Macro Reference, SC24-6324

Remote Spooling Communications Subsystem Networking for z/VM

- z/VM: RSCS Networking Diagnosis, GC24-6316
- z/VM: RSCS Networking Exit Customization, SC24-6317
- z/VM: RSCS Networking Messages and Codes, GC24-6318
- z/VM: RSCS Networking Operation and Use, SC24-6319
- z/VM: RSCS Networking Planning and Configuration, SC24-6320

TCP/IP for z/VM

- z/VM: TCP/IP Diagnosis Guide, GC24-6328
- z/VM: TCP/IP LDAP Administration Guide, SC24-6329
- z/VM: TCP/IP Messages and Codes, GC24-6330
- z/VM: TCP/IP Planning and Customization, SC24-6331
- z/VM: TCP/IP Programmer's Reference, SC24-6332
- z/VM: TCP/IP User's Guide, SC24-6333

Prerequisite Products

Device Support Facilities

• Device Support Facilities (ICKDSF): User's Guide and Reference (https://www.ibm.com/docs/en/ SSLTBW_2.5.0/pdf/ickug00_v2r5.pdf), GC35-0033

Related Products

XL C++ for z/VM

- XL C/C++ for z/VM: Runtime Library Reference, SC09-7624
- XL C/C++ for z/VM: User's Guide, SC09-7625

z/0S

IBM Documentation - z/OS (https://www.ibm.com/docs/en/zos)

Additional Publications

XL C/C++ for z/VM: Runtime Library Reference, SC09-7624 *XL C/C++ for z/VM: User's Guide,* SC09-7625

Index

Special Characters

_exit (BPX1EXI) routine 79

A

absolute path name, finding 241 accept (BPX1ACP) routine 12 access BFS file, checking 15 access (BPX1ACC) routine description 15 flag values, mapping 412 access times of a BFS file, setting 382 accessing the POSIX group database by GID 117 by group name 119 accessing the POSIX user database by UID 134 by user name 132 acquiring a socket from another program 350 alarm (BPX1ALR) routine 18 alarm, setting 18 appropriate privileges 10 attaching a shared memory segment 301 attributes for a terminal in an OpenExtensions process getting 358 setting 365 attributes for the pthread_create (BPX1PTC) callable service, mapping 453 audit flags for a BFS file, changing by descriptor 81 by path name 23 authorization 10

B

BFS (Byte File System) adding a file system to the file tree 166 character special file creating 163 directory closing 36 configurable path name variables, determining by descriptor 99 configurable path name variables, determining by path name 194 creating 160 descriptor, creating 185 entry, reading 231 entry, removing 379 group, changing by descriptor 86 group, changing by path name 31 mode, changing by descriptor 84 mode, changing by path name 28 opening 185 owner, changing by descriptor 86

BFS (Byte File System) (continued) directory (continued) owner, changing by path name 31 path name of the working directory, getting 112 removing 256 renaming 251 rewinding 254 working directory, changing 26 FIFO creating 163 file status, getting by descriptor 104 status, getting by file system name 407 status, getting by path name 343 file system access times, setting 382 access, checking 15 audit flags, changing by descriptor 81 audit flags, changing by path name 23 changes, writing to direct-access storage 106 closing 34 configurable path name variables, determining by descriptor 99 configurable path name variables, determining by path name 194 descriptor, creating 181 group, changing by descriptor 86 group, changing by path name 31 link to, creating 149 mode, changing by descriptor 84 mode, changing by path name 28 modification times, setting 382 offset, changing 154 open file descriptors, controlling 88 opening 181 owner, changing by descriptor 86 owner, changing by path name 31 reading 228 renaming 251 status, getting by descriptor 102 status, getting by path name 340 status, getting for file or symbolic link by path name 157 symbolic link, creating 345 symbolic link, reading the value of 236 symbolic link, removing from a directory 379 truncating 108 writing changes to direct-access storage 106 writing to 401 mounting 166 removing from the file tree 375 unmounting 375 bind (BPX1BND) routine 20 binding files, programming language 2 BPX1ACC (access) routine description 15 flag values, mapping 412

BPX1ACP (accept) routine 12 BPX1ALR (alarm) routine 18 BPX1BND (bind) routine 20 BPX1CCA (cond cancel) routine 46 BPX1CHA (chaudit) routine description 23 flag values, mapping 413 BPX1CHD (chdir) routine 26 BPX1CHM (chmod) routine 28 BPX1CHO (chown) routine 31 BPX1CLD (closedir) routine 36 BPX1CLO (close) routine 34 BPX1CON (connect) routine 57 BPX1CPO (cond post) routine 48 BPX1CSE (cond_setup) routine 50 BPX1CTE (create_thread_environment) routine 65 BPX1CTW (cond_timed_wait) routine 52 BPX1CWA (cond_wait) routine 55 BPX1DEL (DLL_delete) routine 67 BPX1ELN (create_external_link) routine 60 BPX1EXC (exec) routine 72 BPX1EXI (exit) routine 79 BPX1FCA (fchaudit) routine description 81 flag values, mapping 413 BPX1FCM (fchmod) routine 84 BPX1FCO (fchown) routine 86 BPX1FCT (fcntl) routine byte range lock request, mapping 414 closing files 90 command values and flags, mapping 422 description 88 determining lock status 92 file locking 90 flag values, mapping 447 multiple lock requests 92 obtaining locks 92 releasing locks 92 BPX1FPC (fpathconf) routine command values, defining 448 description 99 BPX1FRK (fork) routine 96 BPX1FST (fstat) routine 102 BPX1FSY (fsync) routine 106 **BPX1FTR** (ftruncate) routine 108 BPX1FTV (fstatvfs) routine description 104 response structure, mapping 471 BPX1GCL (getclientid) routine description 110 response structure, mapping 415 BPX1GCW (getcwd) routine 112 BPX1GEG (getegid) routine 114 BPX1GET (w getipc) routine constants, defining 432 data structure, mapping 432 description 391 BPX1GEU (geteuid) routine 115 BPX1GGI (getgrgid) routine data returned, mapping 425 description 117 BPX1GGN (getgrnam) routine data returned, mapping 425 description 119

BPX1GGR (getgroups) routine 121 BPX1GID (getgid) routine 116 BPX1GIV (givesocket) routine 142 BPX1GLG (getlogin) routine 128 BPX1GNM (getsockname/getpeername) routine 136 BPX1GPG (getpgrp) routine 129 BPX1GPI (getpid) routine 130 BPX1GPN (getpwnam) routine data returned, mapping 424 description 132 BPX1GPP (getppid) routine 131 BPX1GPS (w getpsent) routine description 394 response structure, mapping 449 BPX1GPU (getpwuid) routine data returned, mapping 424 description 134 BPX1GUG (getgroupsbyname) routine 123 BPX1GUI (getuid) routine 141 BPX1HST (gethostid/gethostname) routine 126 BPX1IOC (w_ioctl) routine command values, defining 427 description 398 BPX1ITY (isatty) routine 145 BPX1KIL (kill) routine $14\overline{6}$ BPX1LNK (link) routine 149 BPX1LOD (DLL_load) routine 69 BPX1LSK (lseek) routine constants defined by the BPXYSEEK macro 455 description 154 BPX1LSN (listen) routine 152 BPX1LST (lstat) routine 157 BPX1MAT (shmat) routine 301 BPX1MCT (shmctl) routine 304 BPX1MDT (shmdt) routine 307 BPX1MGT (shmget) routine 309 BPX1MKD (mkdir) routine 160 BPX1MKN (mknod) routine 163 **BPX1MNT** (mount) routine description 166 modes, mapping 445 BPX1MPC (cmsprocclp) routine 38 BPX1MSD (cmsunsigsetup) routine 44 BPX1MSS (cmssigsetup) routine description 40 program flow of cmssigsetup and sigaction with an SIR 558 BPX10PD (opendir) routine 185 BPX1OPN (open) routine description 181 flag values, mapping 447 BPX1OPT (getsockopt/setsockopt) routine 138 BPX1PAS (pause) routine 197 BPX1PCF (pathconf) routine command values, defining 448 description 194 BPX1PIP (pipe) routine 199 BPX1PSI (pthread_setintr) routine 217 BPX1PST (pthread_setintrtype) routine 219 BPX1PTB (pthread_cancel) routine 201 BPX1PTC (pthread_create) routine attributes, mapping 453 description 203 multiple CMS threads and signals 561

BPX1PTD (pthread detach) routine 207 BPX1PTI (pthread testintr) routine 221 BPX1PTJ (pthread_join) routine 212 BPX1PTK (pthread kill) routine 214 BPX1PTQ (quiesce_threads) routine 225 BPX1PTS (pthread_self) routine 216 BPX1PTX (pthread_exit_and_get) routine description 209 parameter list, mapping 454 BPX1QCT (msgctl) routine 169 BPX1QGT (msgget) routine 172 BPX1QRC (msgrcv) routine 175 BPX1QSN (msgsnd) routine 178 BPX1RCV (recv) routine description 243 flags, mapping 441 BPX1RDD (readdir) routine description 231 directory entries, mapping 420 BPX1RDL (readlink) routine 236 BPX1RDV (readv) routine description 238 I/O vector structure, mapping 430 BPX1RED (read) routine 228 BPX1REN (rename) routine 251 BPX1RFM (recvfrom) routine 245 BPX1RMD (rmdir) routine 256 BPX1RPH (realpath) routine 241 BPX1RWD (rewinddir) routine 254 BPX1RXL (read_external_link) routine 234 BPX1SCT (semctl) routine 264 BPX1SEG (setegid) routine 286 BPX1SEL (select/selectex) routine data structures, mapping 456 description 258 timeout value, mapping 458 BPX1SEU (seteuid) routine 288 BPX1SGI (setgid) routine 290 BPX1SGT (semget) routine 269 BPX1SHT (shutdown) routine 313 **BPX1SIA** (sigaction) routine description 315 program flow of cmssigsetup and sigaction with an SIR 558 BPX1SIP (sigpending) routine 319 BPX1SLP (sleep) routine 328 BPX1SND (send) routine description 277 flags, mapping 441 BPX1SOC (socket/socketpair) routine 330 BPX1SOP (semop) routine 273 BPX1SPB (queue_interrupt) routine 223 BPX1SPG (setpgid) routine 294 BPX1SPM (sigprocmask) routine 321 BPX1SPN (spawn) routine description 333 inheritance structure mapping 426 BPX1SSI (setsid) routine 297 BPX1SSU (sigsuspend) routine 324 BPX1STA (stat) routine description 340 response structure, mapping 473

BPX1STF (w statvfs) routine description 407 response structure, mapping 471 BPX1STO (sendto) routine 283 BPX1STV (statvfs) routine description 343 response structure, mapping 471 BPX1SUI (setuid) routine 299 BPX1SWT (sigwait) routine 326 BPX1SYC (sysconf) routine 348 BPX1SYM (symlink) routine 345 BPX1TAK (takesocket) routine 350 BPX1TDR (tcdrain) routine 352 BPX1TFH (tcflush) routine 356 BPX1TFW (tcflow) routine 354 BPX1TGA (tcgetattr) routine 358 BPX1TGP (tcgetpgrp) routine 361 BPX1TGX (tcgetpfx) routine 360 **BPX1TIM** (times) routine description 371 response structure, mapping 475 BPX1TSA (tcsetattr) routine 365 BPX1TSB (tcsendbreak) routine 363 BPX1TSP (tcsetpgrp) routine 369 BPX1TSX (tcsetpfx) routine 368 BPX1TYN (ttyname) routine 373 BPX1UMK (umask) routine 374 BPX1UMT (umount) routine description 375 modes, mapping 445 BPX1UNA (uname) routine description 377 response structure, mapping 480 BPX1UNL (unlink) routine 379 BPX1UTI (utime) routine 382 BPX1VM5 (openvmf) routine description 187 function code values defined by the BPXYVM5 macro 482 BPX1VM6 (setopen) routine description 292 function code values defined by the BPXYVM6 macro 483 BPX1VM7 (openvmf7) routine description 192 function code values defined by the BPXYVM7 macro 484 BPX1WAT (wait) routine 385 BPX1WRT (write) routine 401 BPX1WRV (writev) routine description 404 I/O vector structure, mapping 430 BPX1WTE (wait-extension) routine 388 **BPX1xxx** routines invoking 1 invoking from REXX 4 notation used in parameter descriptions 5 reason code parameter, definition of 2 reason codes, list of by numeric value 495 by symbolic name 534 special CMS file pool server and BFS client 532 reentrant coding versus nonreentrant coding 10

BPX1xxx routines (continued) return code parameter, definition of 2 return codes, list of by numeric value 487 by symbolic name 490 return value parameter, definition of 2 signal setup 558 syntax conventions 1 system control offsets 547 BPX2RMS (recvmsg) routine description 248 flags, mapping 441 I/O vector structure, mapping 430 message header, mapping 443 BPX2SMS (sendmsg) routine description 280 flags, mapping 441 I/O vector structure, mapping 430 message header, mapping 443 **BPXYACC** macro 412 **BPXYAUDT** macro 413 **BPXYBRLK** macro 414 **BPXYCID** macro 415 **BPXYCONS macro 417 BPXYCW** macro 419 BPXYDIRE macro 420 **BPXYERNO** macro 421 BPXYFCTL macro 422 BPXYFTYP macro 423 **BPXYGIDN** macro 424 **BPXYGIDS** macro 425 **BPXYINHE macro 426 BPXYIOCC** macro 427 **BPXYIOV** macro 430 **BPXYIPCP** macro 431 **BPXYIPCQ** macro 432 BPXYMODE macro 435, 437 BPXYMSG macro 439 BPXYMSGF macro 441 **BPXYMSGH** macro 443 **BPXYMTM** macro 445 **BPXYOPNF** macro 447 **BPXYPCF** macro 448 **BPXYPGPS** macro 449 **BPXYPPSD** macro 451 **BPXYPTAT macro 453** BPXYPTXL macro 454 **BPXYSEEK macro 455 BPXYSEL** macro 456 **BPXYSELT macro 458 BPXYSEM macro 459 BPXYSHM** macro 461 **BPXYSIGH macro 462 BPXYSINF** macro 464 BPXYSOCK macro 465 **BPXYSSTF macro 471 BPXYSTAT macro 473 BPXYTIMS macro 475 BPXYTIOS macro 477 BPXYUTSN macro 480** BPXYVM5 macro 482 BPXYVM6 macro 483

BPXYVM7 macro <u>484</u> BPXYWAST macro <u>486</u> BPXYxxx macros coding conventions <u>411</u> understanding syntax diagrams <u>409</u> break condition, sending to a terminal in an OpenExtensions process <u>363</u> buffer writing to a BFS file or socket <u>401</u> byte range lock request, mapping for the fcntl (BPX1FCT) callable service <u>414</u>

С

callable service failures 10 calling program's identifier, obtaining 110 canceling a POSIX thread 201 canceling interest in events 46 cancellation point on a POSIX thread, causing 221 causing a cancellation point on a POSIX thread 221 changing a POSIX thread's signal mask 321 changing a POSIX thread's signal mask and suspending the thread 324 changing a signal action in OpenExtensions 315 changing audit flags for a BFS file by descriptor 81 by path name 23 changing the BFS file offset 154 changing the BFS working directory 26 changing the file mode creation mask of an OpenExtensions process 374 changing the interrupt state of a POSIX thread 217 changing the interrupt type of a POSIX thread 219 changing the mode of a BFS file or directory by descriptor 84 by path name 28 changing the owner or group of a BFS file or directory by descriptor 86 by path name 31 CHAR notation in parameter descriptions 5 character special file (BFS object) creating 163 chaudit (BPX1CHA) routine description 23 flag values, mapping 413 chdir (BPX1CHD) routine 26 checking BFS file access 15 checking I/O status of multiple open file descriptors and message queues 258 child process, OpenExtensions attributes inherited from the parent 334 creating using fork (BPX1FRK) 96 using spawn (BPX1SPN) 333 differences from the parent 335 status of a child that ended or stopped, getting 385 status, getting 388 chmod (BPX1CHM) routine 28 chown (BPX1CHO) routine 31 cleaning up OpenExtensions resources 38 close (BPX1CLO) routine 34 closedir (BPX1CLD) routine 36 closing a BFS directory 36 closing a BFS file or socket 34

CMS (Conversational Monitor System) external link creating 60 reading the contents of 234 CMS signals in OpenExtensions defaults 561 delayed delivery 560 detaching the signal setup 44 high level language signal interfaces 557 last interrupt delivered to an SIR, returning to **OpenExtensions 223** multiple threads created by pthread create 561 multiple threads created by ThreadCreate 560 pending signals, examining 319 relationship to callable services 557 sending a signal to a POSIX thread 214 setting up 40 signal action, examining or changing 315 thread's signal mask examining or changing 321 replacing 324 waiting for a signal 326 when signals cannot be delivered 560 when supported and not supported 559 cmsprocclp (BPX1MPC) routine 38 cmssigsetup (BPX1MSS) routine description 40 program flow of cmssigsetup and sigaction with an SIR 558 cmsunsigsetup (BPX1MSD) routine 44 coding conventions, macro 411 command values for OpenExtensions callable services, defining for fcntl (DMSP1FCT) 422 for pathconf (BPX1PCF) and fpathconf (BPX1FPC) 448 for w ioctl (BPX1IOC) 427 cond_cancel (BPX1CCA) routine 46 cond_post (BPX1CPO) routine 48 cond setup (BPX1CSE) routine 50 cond_timed_wait (BPX1CTW) routine 52 cond_wait (BPX1CWA) routine 55 configurable BFS path name variables, determining by descriptor 99 by path name 194 configurable system variables for OpenExtensions services, getting the values of 348 connect (BPX1CON) routine 57 connection between two sockets, establishing 57 connection request from a client socket, accepting 12 connection request queue for server socket, creating 152 constants for OpenExtensions callable services, defining 417 constants for the lseek (BPX1LSK) callable service, defining 455 constants for the w getipc (BPX1GET) service, defining 432 control information for a terminal in an OpenExtensions process control sequence prefix getting 360 setting 368 getting and storing in the termios data area 358 setting 365 controlling a message queue 169 controlling a semaphore set 264 controlling a shared memory segment 304

controlling I/O 398 controlling open BFS file descriptors 88 conventions, macro coding 411 create external link (BPX1ELN) routine 60 create_thread_environment (BPX1CTE) routine 65 creating a BFS character special file 163 creating a BFS directory 160 creating a BFS FIFO 163 creating a BFS file descriptor for directory 185 for file 181 creating a CMS external link 60 creating a link to a BFS file 149 creating a message queue 172 creating a new (child) process using fork (BPX1FRK) 96 using spawn (BPX1SPN) 333 creating a new session in an OpenExtensions process 297 creating a POSIX thread 203 creating a semaphore set 269 creating a shared memory segment 309 creating a socket 330 creating a symbolic link to a BFS path name 345 creating an unnamed pipe (OpenExtensions I/O channel) 199 creating the POSIX thread environment 65

D

data flow on a terminal in an OpenExtensions process flushing 356 resuming 354 suspending 354 data structure for the w_getipc (BPX1GET) service, mapping 432 defining command values for the pathconf (BPX1PCF) and fpathconf (BPX1FPC) callable services 448 defining constants for interprocess communications message queues 439 defining constants for the lseek (BPX1LSK) callable service 455 defining constants for the w getipc (BPX1GET) service 432 defining file type definitions for OpenExtensions callable services 423 defining function code values for the openvmf (BPX1VM5) callable service 482 defining function code values for the openvmf7 (BPX1VM7) callable service 484 defining function code values for the setopen (BPX1VM6) callable service 483 defining return and reason code values for OpenExtensions callable services 421 defining serialization constants 419 defining signal constants used by OpenExtensions callable services 462 delayed signal delivery 560 deleting a program from the caller's process 67 deleting the signal setup 44 descriptor, BFS file, creating for directory 185 for file 181 detaching a POSIX thread 207 detaching a shared memory segment 307 detaching the signal setup 44

determining configurable BFS path name variables by descriptor 99 by path name 194 directory entries for the readdir (BPX1RDD) callable service, mapping 420 directory, BFS closing 36 configurable path name variables, determining by descriptor 99 by path name 194 creating 160 descriptor, creating 185 entry reading 231 removing 379 group, changing by descriptor 86 by path name 31 mode, changing by descriptor 84 by path name 28 opening 185 owner, changing by descriptor 86 by path name 31 path name of the working directory, getting 112 removing 256 renaming 251 rewinding 254 working directory, changing 26 displaying the name of the current OpenExtensions operating system 377 DLL delete (BPX1DEL) routine 67 DLL load (BPX1LOD) routine 69

E

effective group ID, POSIX getting 114 setting 286, 290 effective user ID, POSIX getting 115 setting 288, 299 ending an OpenExtensions process 79 entry linkage for OpenExtensions callable services, example of nonreentrant 553 reentrant 551 establishing the OpenExtensions environment 1 event notification canceling interest 46 posting a thread 48 setting up to receive 50 examining a POSIX thread's signal mask 321 examining a signal action in OpenExtensions 315 examining pending signals in OpenExtensions 319 examining the interrupt state of a POSIX thread 217 examining the interrupt type of a POSIX thread 219 exec (BPX1EXC) routine 72 executable file how the file is located by the exec (BPX1EXC) callable service 74 how the file is located by the spawn (BPX1SPN) callable service 335

executable file *(continued)* running from an OpenExtensions process <u>72</u> running in a new (child) process <u>333</u> exit (BPX1EXI) routine <u>79</u> exiting a POSIX thread <u>209</u> external link, CMS creating <u>60</u> reading the contents of 234

F

failures, callable service 10 fchaudit (BPX1FCA) routine description 81 flag values, mapping 413 fchmod (BPX1FCM) routine 84 fchown (BPX1FCO) routine 86 fcntl (BPX1FCT) routine byte range lock request, mapping 414 closing files 90 command values and flags, mapping 422 description 88 determining lock status 92 file locking 90 flag values, mapping 447 multiple lock requests 92 obtaining locks 92 releasing locks 92 FIFO (BFS object) creating 163 file mode creation mask of an OpenExtensions process, changing 374 file system, BFS status, getting by descriptor 104 by file system name 407 by path name 343 file system, virtual, adding to the file tree in an OpenExtensions process 166 file system, virtual, removing from the file tree in an **OpenExtensions process 375** file tree in an OpenExtensions process adding a virtual file system 166 removing a virtual file system 375 file type definitions for OpenExtensions callable services, defining 423 file, BFS access times, setting 382 access, checking 15 audit flags, changing by descriptor 81 by path name 23 changes, writing to direct-access storage 106 character special file creating 163 closing 34 configurable path name variables, determining by descriptor 99 by path name 194 descriptor flags, controlling 88 descriptor, creating 181 FIFO creating 163 group, changing

file, BFS (continued) group, changing (continued) by descriptor 86 by path name 31 link to, creating 149 locking information, controlling 88 mode, changing by descriptor 84 by path name 28 modification times, setting 382 offset, changing 154 opening 181 owner, changing by descriptor 86 by path name 31 reading 228 renaming 251 status flags, controlling 88 status, getting by descriptor 102 by path name 157, 340 symbolic link creating 345 removing from a directory 379 status, getting 157 value of, reading 236 terminal, determining if a file represents a 145 truncating 108 writing changes to direct-access storage 106 writing to 401 file, executable how the file is located by the exec (BPX1EXC) callable service 74 how the file is located by the spawn (BPX1SPN) callable service 335 running from an OpenExtensions process 72 running in a new (child) process 333 finding a message queue 172 finding a semaphore set 269 finding a shared memory segment 309 finding the absolute path name 241 flags audit (BFS file access) changing by descriptor 81 changing by path name 23 file descriptor, controlling 88 file status, controlling 88 values for OpenExtensions callable services, mapping for access (BPX1ACC) 412 for chaudit (BPX1CHA) 413 for fchaudit (BPX1FCA) 413 for fcntl (BPX1FCT) 447 for fcntl (DMSP1FCT) 422 for open (BPX10PN) 447 for recv (BPX1RCV) 441 for recvmsg (BPX2RMS) 441 for send (BPX1SND) 441 for sendmsg (BPX2SMS) 441 flushing data on a terminal in an OpenExtensions process 356 foreground process group associated with a terminal in an OpenExtensions process getting PGID 361

setting PGID 369

fork (BPX1FRK) routine 96 fpathconf (BPX1FPC) routine command values, defining 448 description 99 fstat (BPX1FST) routine 102 fstavfs (BPX1FTV) routine description 104 response structure, mapping 471 fsync (BPX1FSY) routine 106 ftruncate (BPX1FTR) routine 108 function code values for the openvmf (BPX1VM5) callable service, defining 482 function code values for the openvmf7 (BPX1VM7) callable service, defining 484 function code values for the setopen (BPX1VM6) callable service, defining 483

G

getclientid (BPX1GCL) routine description 110 response structure, mapping 415 getcwd (BPX1GCW) routine 112 getegid (BPX1GEG) routine 114 geteuid (BPX1GEU) routine 115 getgid (BPX1GID) routine 116 getgrgid (BPX1GGI) routine data returned, mapping 425 description 117 getgrnam (BPX1GGN) routine data returned, mapping 425 description 119 getgroups (BPX1GGR) routine 121 getgroupsbyname (BPX1GUG) routine 123 gethostid (BPX1HST) routine 126 gethostname (BPX1HST) routine 126 getlogin (BPX1GLG) routine 128 getpeername (BPX1GNM) routine 136 getpgrp (BPX1GPG) routine 129 getpid (BPX1GPI) routine 130 getppid (BPX1GPP) routine 131 getpwnam (BPX1GPN) routine data returned, mapping 424 description 132 getpwuid (BPX1GPU) routine data returned, mapping 424 description 134 getsockname (BPX1GNM) routine 136 getsockopt (BPX10PT) routine 138 getting a message queue 172 getting a new POSIX thread request to process 209 getting a semaphore set 269 getting a shared memory segment 309 getting attributes for a terminal in an OpenExtensions process 358 getting BFS file status by descriptor 102 by path name 157, 340 getting BFS file system status by descriptor 104 by file system name 407 by path name 343 getting OpenExtensions process information PGID (process group ID) 129

getting OpenExtensions process information (continued) PGID of the foreground process group associated with a terminal 361 PID (process ID) 130 PPID (parent process ID) 131 getting POSIX group database information by GID 117 by group name 119 effective GID 114 effective UID 115 real GID 116 real UID 141 supplementary GIDs, number and list of for a specific user name 123 for the calling process 121 getting POSIX user database information by UID 134 by user name 132 getting processor times for current and related **OpenExtensions processes 371** getting system configuration values for OpenExtensions services 348 getting the control sequence prefix for a terminal in an **OpenExtensions process 360** getting the path name of a terminal in an OpenExtensions process 373 getting the path name of the BFS working directory 112 getting the PGID of the foreground process group associated with a terminal in an OpenExtensions process 361 getting the status of a child process 388 getting the status of an child process that ended or stopped 385 getting the status of an OpenExtension process 394 getting the termination status for a POSIX thread 212 getting the user login name for an OpenExtensions process 128 getuid (BPX1GUI) routine 141 GID (group ID), POSIX effective getting 114 setting 286, 290 real getting 116 setting 290 saved-set setting 290 supplementary GIDs, getting the number and list of for a specific user name 123 for the calling process 121 givesocket (BPX1GIV) routine 142 giving a socket to another program 142 group database, POSIX, accessing by GID 117 by group name 119 group of a BFS file or directory, changing by descriptor 86 by path name 31

Н

HELP facility, using <u>xiii</u> high level language signal interfaces, OpenExtensions <u>557</u>

Ι

I/O channel in an OpenExtensions process, creating 199 I/O status of multiple open file descriptors and message queues, checking 258 I/O to a terminal in an OpenExtensions process flushing data 356 resuming data flow 354 suspending data flow 354 I/O vector structure for sockets, mapping 430 I/O, controlling 398 ID of POSIX thread, querying 216 ID of socket host, getting 126 inheritance structure for the spawn (BPX1SPN) callable service mapping 426 input data on a terminal in an OpenExtensions process, flushing 356 INT notation in parameter descriptions 5 interprocess communications message queue controlling 169 creating 172 finding 172 receiving a message 175sending a message 178 permissions, mapping 431 querying 391 semaphore set constants, defining 459 controlling 264 creating 269 data structures, mapping 459 finding 269 serialization operations 273 shared memory segment attaching 301 constants, defining 461 controlling 304 creating 309 data structure, mapping 461 detaching 307 finding 309 interrupt last interrupt delivered to an SIR, returning to **OpenExtensions 223** state of a POSIX thread, examining and changing 217 type of a POSIX thread, examining and changing 219 invoking OpenExtensions callable services 1 isatty (BPX1ITY) routine 145

Κ

kill (BPX1KIL) routine <u>146</u>

L

last interrupt delivered to an SIR, returning to OpenExtensions <u>223</u> link to a BFS file, creating <u>149</u> link (BPX1LNK) routine 149 linkage conventions for callable services 2 listen (BPX1LSN) routine 152 loading a program into the caller's process 69 local name, binding to a socket descriptor 20 login name for a user in an OpenExtensions process, getting 128 lseek (BPX1LSK) routine constants defined by the BPXYSEEK macro 455 description 154 lstat (BPX1LST) routine 157

Μ

macro coding conventions 411 making a BFS character special file 163 making a BFS directory 160 making a BFS FIFO 163 making a virtual file system available in an OpenExtensions process 166 mapping for OpenExtensions callable services attributes for pthread create (BPX1PTC) 453 byte range lock request for fcntl (BPX1FCT) 414 command values for fcntl (DMSP1FCT) 422 for pathconf (BPX1PCF) and fpathconf (BPX1FPC) 448 for w ioctl (BPX1IOC) 427 data returned for getgrnam (BPX1GGN) and getgrgid (BPX1GGI) 425 data returned for getpwnam (BPX1GPN) and getpwuid (BPX1GPU) 424 data structure for w_getipc (BPX1GET) 432 data structures for message queues 439 data structures for select/selectex (BPX1SEL) 456 directory entries for readdir (BPX1RDD) 420 flag values for access (BPX1ACC) 412 for chaudit (BPX1CHA) 413 for fchaudit (BPX1FCA) 413 for fcntl (BPX1FCT) 447 for fcntl (DMSP1FCT) 422 for open (BPX10PN) 447 for recv (BPX1RCV) 441 for recymsg (BPX2RMS) 441 for send (BPX1SND) 441 for sendmsg (BPX2SMS) 441 I/O vector structure for sockets 430 inheritance structure for spawn (BPX1SPN) 426 interprocess communications data structure for shared memory segments 461 data structures for semaphores 459 message queues 439 permissions 431 message header for sendmsg (BPX2SMS) and recvmsg (BPX2RMS) 443 mode constants 437 modes for mount (BPX1MNT) and umount (BPX1UMT) 445 mount service parameter structure 435 parameter list for pthread_exit_and_get (BPX1PTX) 454 parameter list for pthread_exit_and_get (BPX1PTX) 454 permissions for interprocess communications 431 response structure

mapping for OpenExtensions callable services (continued) response structure (continued) for fstatvfs (BPX1FTV) 471 for stat (BPX1STA) 473 for statvfs (BPX1STV) 471 for times (BPX1TIM) 475 for uname (BPX1UNA) 480 for w_getpsent (BPX1GPS) 449 for w statvfs (BPX1STF) 471 signal delivery data structure 451 SOCKADDR structure for socket services 465 termios structure 477 timeout value for select (BPX1SEL) 458 wait status word 486 message queue constants, defining 439 controlling 169 creating 172 data structure, mapping 439 finding 172 I/O status of multiple open queues, checking 258 querying 391 receiving a message 175 sending a message 178 mkdir (BPX1MKD) routine 160 mknod (BPX1MKN) routine 163 mode constants of OpenExtensions callable services, mapping 437 mode of a BFS file or directory, changing by descriptor 84 by path name 28 modes for the mount (BPX1MNT) and umount (BPX1UMT) callable services, mapping 445 modification times of a BFS file, setting 382 mount (BPX1MNT) routine description 166 modes, mapping 445 mounting a virtual file system in an OpenExtensions process 166 msgctl (BPX1QCT) routine 169 msgget (BPX1QGT) routine 172 msgrcv (BPX1QRC) routine 175 msgsnd (BPX1QSN) routine 178

Ν

name of a socket, getting <u>136</u> name of socket host, getting <u>126</u> NFS client functions, performing <u>192</u> nonreentrant entry linkage for OpenExtensions callable services, example of <u>553</u> notation used in callable service parameter descriptions <u>5</u>

0

offset, BFS file, changing <u>154</u> online HELP facility, using <u>xiii</u> open (BPX1OPN) routine description <u>181</u> flag values, mapping <u>447</u> opendir (BPX1OPD) routine <u>185</u> OpenExtensions **OpenExtensions** (continued) child process attributes inherited from the parent 334 creating with fork (BPX1FRK) 96 creating with spawn (BPX1SPN) 333 differences from the parent 335 cleaning up resources 38 environment, establishing 1 name of the operating system, displaying 377 NFS client functions, performing 192 platform functions, performing 187, 292 signals, relationship to callable services 557 OpenExtensions callable services invoking 1 invoking from REXX 4 notation used in parameter descriptions 5 reason code parameter, definition of 2 reason codes, list of by numeric value 495 by symbolic name 534 special CMS file pool server and BFS client 532 reentrant coding versus nonreentrant coding 10 return code parameter, definition of 2 return codes, list of by numeric value 487 by symbolic name 490 return value parameter, definition of 2 signal setup 558 syntax conventions 1 system control offsets 547 OpenExtensions macros coding conventions 411 understanding syntax diagrams 409 opening a BFS directory 185 opening a BFS file 181 openvmf (BPX1VM5) routine description 187 function code values defined by the BPXYVM5 macro 482 openvmf7 (BPX1VM7) routine description 192 function code values defined by the BPXYVM7 macro 484 operating system name, OpenExtensions, displaying 377 options associated with a socket, getting or setting 138 output data on a terminal in an OpenExtensions process, flushing 356 owner of a BFS file or directory, changing by descriptor 86 by path name 31

P

parameter lists for OpenExtensions callable services, mapping for pthread_exit_and_get (BPX1PTX) <u>454</u> parameter structure for mount service, mapping <u>435</u> path name absolute, finding <u>241</u> BFS syntax <u>6</u> NFS syntax <u>9</u> of a terminal, getting <u>373</u> of the working directory, getting <u>112</u> pathconf (BPX1PCF) routine pathconf (BPX1PCF) routine (continued) command values, defining 448 description 194 pause (BPX1PAS) routine 197 peer name, getting 136 permissions for interprocess communications, mapping 431 PGID (process group ID) getting 129 of the foreground process group associated with a terminal getting 361 setting 369 setting 294 setting by creating a new session 297 PID (process ID) getting 130 pipe (BPX1PIP) routine 199 platform functions, performing 187, 292 POSIX effective GID getting 114 setting 286, 290 effective UID getting 115 setting 288, 299 group database, accessing by GID 117 by group name 119 real GID getting 116 setting 290 real UID getting 141 setting 299 saved-set GID setting 290 saved-set UID setting 299 thread canceling 201 cancellation point, causing 221 creating 203 detaching 207 environment, creating 65 exiting and getting a new thread 209 ID, querying 216 interrupt state, examining and changing 217 interrupt type, examining and changing 219 quiescing 225 signal mask, examining or changing 321 signal mask, replacing 324 signal to, sending 214 termination status, getting 212 waiting 212 user database, accessing by UID 134 by user name 132 posting a thread for an event 48 PPID (parent process ID) getting 131 process, OpenExtensions break condition, sending to a terminal 363 child attributes inherited from the parent 334

process, OpenExtensions (continued) child (continued) creating with fork (BPX1FRK) 96 creating with spawn (BPX1SPN) 333 differences from the parent 335 status of a child that ended or stopped, getting 385 status, getting 388 deleting a program from the caller's process 67 ending 79 file mode creation mask, changing 374 foreground process group associated with a terminal getting PGID 361 setting PGID 369 I/O to terminal flushing data 356 resuming data flow 354 suspending data flow 354 loading a program into the caller's process 69 path name of a terminal, getting 373 PGID (process group ID) for the foreground process group associated with a terminal, getting 361 for the foreground process group associated with a terminal, setting 369 getting 129 setting 294 setting by creating a new session 297 PID (process ID) getting 130 PPID (parent process ID) getting 131 processor times for current and related processes, getting 371 sending a signal to 146 status, getting 394 suspending until a signal is delivered 197 until a specified interval has elapsed or a signal is delivered 328 until output is sent to a terminal 352 processor times for current and related OpenExtensions processes, getting 371 program deleting from the caller's process 67 loading into the caller's process 69 running from an OpenExtensions process 72 running in a new (child) process 333 programming language binding files 2 pthread_cancel (BPX1PTB) routine 201 pthread_create (BPX1PTC) routine attributes, mapping 453 description 203 multiple CMS threads and signals 561 pthread detach (BPX1PTD) routine 207 pthread exit and get (BPX1PTX) routine description 209 parameter list, mapping 454 pthread_join (BPX1PTJ) routine 212 pthread_kill (BPX1PTK) routine 214 pthread_self (BPX1PTS) routine 216 pthread_setintr (BPX1PSI) routine 217 pthread_setintrtype (BPX1PST) routine 219 pthread_testintr (BPX1PTI) routine 221 PTR notation in parameter descriptions 5

Q

querying a POSIX thread ID <u>216</u> querying interprocess communications <u>391</u> queue_interrupt (BPX1SPB) routine <u>223</u> quiesce_threads (BPX1PTQ) routine <u>225</u> quiescing POSIX threads 225

R

read (BPX1RED) routine 228 read_external_link (BPX1RXL) routine 234 readdir (BPX1RDD) routine description 231 directory entries, mapping 420 reading a BFS directory entry 231 reading data from a socket and storing it in buffers 238 reading from a BFS file or socket 228 reading the contents of a CMS external link 234 reading the value of a symbolic link 236 readlink (BPX1RDL) routine 236 readv (BPX1RDV) routine description 238 I/O vector structure, mapping 430 real group ID, POSIX getting 116 setting 290 real user ID, POSIX getting 141 setting 299 realpath (BPX1RPH) routine 241 reason code values for OpenExtensions callable services, defining 421 reason codes list by numeric value 495 by symbolic name 534 receiving a message from a message queue 175 receiving data on a socket and storing it in a buffer recv (BPX1RCV) 243 recvfrom (BPX1RFM) 245 receiving event notifications canceling 46 setting up 50 receiving messages on a socket and storing them in buffers 248 recv (BPX1RCV) routine description 243 flags, mapping 441 recvfrom (BPX1RFM) routine 245 recvmsg (BPX2RMS) routine description 248 flags, mapping 441 I/O vector structure, mapping 430 message header, mapping 443 reentrant coding versus nonreentrant coding 10 reentrant linkage for OpenExtensions callable services, example of entry 551 return 551 register usage for callable services 2 removing a BFS directory 256 removing a BFS directory entry 379

removing a virtual file system from the file tree in an **OpenExtensions process 375** rename (BPX1REN) routine 251 renaming a BFS file or directory 251 resetting a BFS directory to the beginning 254 response structures for OpenExtensions callable services, mapping for fstatvfs (BPX1FTV) 471 for getclientid (BPX1GCL) 415 for stat (BPX1STA) 473 for statvfs (BPX1STV) 471 for times (BPX1TIM) 475 for uname (BPX1UNA) 480 for w_getpsent (BPX1GPS) 449 for w_statvfs (BPX1STF) 471 resuming data flow on a terminal in an OpenExtensions process 354 return code values for OpenExtensions callable services, defining 421 return codes list by numeric value 487 by symbolic name 490 return linkage for OpenExtension callable services, example of 551 returning the last interrupt delivered to an SIR back to **OpenExtensions 223** rewinddir (BPX1RWD) routine 254 rewinding a BFS directory to the beginning 254 rmdir (BPX1RMD) routine 256 running a program from an OpenExtensions process 72 in a new (child) process 333

S

saved-set group ID, POSIX setting 290 saved-set user ID, POSIX setting 299 select/selectex (BPX1SEL) routine data structures, mapping 456 description 258 timeout value, mapping 458 semaphore set atomic operations 273 constants, defining 459 controlling 264 creating 269 data structures, mapping 459 finding 269 querying 391 serialization operations 273 semctl (BPX1SCT) routine 264 semget (BPX1SGT) routine 269 semop (BPX1SOP) routine 273 send (BPX1SND) routine description 277 flags, mapping 441 sending a break condition to a terminal in an **OpenExtensions process 363** sending a message to a message queue 178 sending a signal to a POSIX thread 214 sending a signal to an OpenExtensions process 146 sending data on a socket 277, 283

sending messages on a socket 280 sendmsg (BPX2SMS) routine description 280 flags, mapping 441 I/O vector structure, mapping 430 message header, mapping 443 sendto (BPX1STO) routine 283 serialization constants, defining 419 server options, NFS 9 session in an OpenExtensions process creating 297 setegid (BPX1SEG) routine 286 seteuid (BPX1SEU) routine 288 setgid (BPX1SGI) routine 290 setopen (BPX1VM6) routine description 292 function code values defined by the BPXYVM6 macro 483 setpgid (BPX1SPG) routine 294 setsid (BPX1SSI) routine 297 setsockopt (BPX10PT) routine 138 setting access and modification times of a BFS file 382 setting an alarm 18 setting attributes for a terminal in an OpenExtensions process 365 setting OpenExtensions process information PGID (process group ID) 294 PGID by creating a new session 297 PGID of the foreground process group associated with a terminal 369 setting POSIX group database information effective GID 286 real. effective. and saved-set GIDs 290 setting POSIX user database information effective UID 288 real, effective, and saved-set UIDs 299 setting the control sequence prefix for a terminal in an **OpenExtensions process 368** setting the file mode creation mask of an OpenExtensions process 374 setting the interrupt state of a POSIX thread 217 setting the interrupt type of a POSIX thread 219 setting the PGID of the foreground process group associated with a terminal in OpenExtensions process 369 setting up CMS signals from OpenExtensions 40 setting up to receive event notifications 50 setuid (BPX1SUI) routine 299 shared memory segment attaching 301 constants, defining 461 controlling 304 creating 309 data structure, mapping 461 detaching 307 finding 309 querying 391 shmat (BPX1MAT) routine 301 shmctl (BPX1MCT) routine 304 shmdt (BPX1MDT) routine 307 shmget (BPX1MGT) routine 309 shutdown (BPX1SHT) routine 313 shutting down a duplex socket connection 313 sigaction (BPX1SIA) routine

sigaction (BPX1SIA) routine (continued) description 315 program flow of cmssigsetup and sigaction with an SIR 558 signal constants used by OpenExtensions callable services, defining 462 signal delivery data structure for OpenExtensions callable services, mapping 451 signal setup for linking to OpenExtensions callable services 558 signals in OpenExtensions defaults 561 delayed delivery 560 detaching the signal setup 44 high level language signal interfaces 557 last interrupt delivered to an SIR, returning to **OpenExtensions 223** multiple threads created by pthread_create 561 multiple threads created by ThreadCreate 560 pending signals, examining 319 relationship to callable services 557 sending a signal to a POSIX thread 214 setting up 40 signal action, examining or changing 315 thread's signal mask examining or changing 321 replacing 324 waiting for a signal 326 when signals cannot be delivered 560 when supported and not supported 559 sigpending (BPX1SIP) routine 319 sigprocmask (BPX1SPM) routine 321 sigsuspend (BPX1SSU) routine 324 sigwait (BPX1SWT) routine 326 SIR (signal interface routine) address specified in the cmssigsetup (BPX1MSS) callable service 40 last interrupt delivered to an SIR, returning to **OpenExtensions 223** program flow of cmssigsetup and sigaction with an SIR 558 register contents when the SIR receives control 41 signal delivery data structure, mapping 451 steps the SIR must perform 41 system states when the SIR receives control 41 sleep (BPX1SLP) routine 328 SOCKADDR structure, mapping 465 socket/socketpair (BPX1SOC) routine 330 sockets acquiring a socket from another program 350 calling program's identifier, obtaining 110 closing a socket 34 connection between two sockets, establishing 57 connection request from a client socket, accepting 12 connection request queue for server socket, creating 152 controlling open file descriptors 88 creating 330 giving a socket to another program 142 I/O status of multiple open file descriptors and message queues, checking 258 I/O vector structure, mapping 430 ID of socket host, getting 126 local name, binding to a socket descriptor 20

sockets (continued) name of a socket, getting 136 name of socket host, getting 126 options, getting or setting 138 peer name, getting 136 reading data from a socket and storing it in buffers 238 reading from a socket 228 receiving data and storing it in a buffer recv (BPX1RCV) 243 recvfrom (BPX1RFM) 245 receiving messages on a socket and storing them in buffers 248 sending data 277, 283 sending messages on a socket 280 shutting down a duplex socket connection 313 SOCKADDR structure, mapping 465 writing data to a socket from a set of buffers 404 writing to a socket from a buffer 401 spawn (BPX1SPN) routine description 333 inheritance structure mapping 426 special CMS file pool server and BFS client reason codes 532 stat (BPX1STA) routine description 340 response structure, mapping 473 status of a BFS file system, getting by descriptor 104 by file system name 407 by path name 343 status of a BFS file, getting by descriptor 102 by path name 157, 340 status of a child process that ended or stopped, getting 385 status of a child process, getting 388 status of an OpenExtensions process, getting 394 stavfst (BPX1STV) routine description 343 response structure, mapping 471 superuser, definition of 10 supplementary POSIX group IDs (GIDs), getting the number and list for a specific user name 123 for the calling process 121 suspending a thread for a limited time or an event 52 suspending a thread for an event 55 suspending an OpenExtensions process until a signal is delivered 197 until a specified interval has elapsed or a signal is delivered 328 until output is sent to a terminal 352 suspending data flow on a terminal in an OpenExtensions process 354 suspending OpenExtensions processing until output is sent to a terminal 352 symbolic link to a BFS file creating 345 removing from a directory 379 status information, getting 157 value of, reading 236 symlink (BPX1SYM) routine 345 syntax conventions for callable services 1 syntax diagrams, understanding 409 syntax, path name

syntax, path name (continued) BFS 6 NFS 9 sysconf (BPX1SYC) routine 348 system configuration values for OpenExtensions services, getting 348 system control offsets to OpenExtensions callable services 547

Т

takesocket (BPX1TAK) routine 350 tcdrain (BPX1TDR) routine 352 tcflow (BPX1TFW) routine 354 tcflush (BPX1TFH) routine 356 tcgetattr (BPX1TGA) routine 358 tcgetpfx (BPX1TGX) routine 360 tcgetpgrp (BPX1TGP) routine 361 tcsendbreak (BPX1TSB) routine 363 tcsetattr (BPX1TSA) routine 365 tcsetpfx (BPX1TSX) routine 368 tcsetpgrp (BPX1TSP) routine 369 terminal in an OpenExtensions process attributes getting 358 setting 365 break condition, sending 363 control sequence prefix getting 360 setting 368 data flow, suspending or resuming 354 file represents a terminal, determining if 145 flushing data 356 path name, getting 373 suspending the process until output is sent to a terminal 352 termination status for a POSIX thread, getting 212 termios data area, OpenExtensions callable services mapping 477 storing terminal attributes 358 using to set terminal attributes 365 thread, POSIX canceling 201 cancellation point, causing 221 creating 203 detaching 207 environment, creating 65 exiting and getting a new thread 209 ID, querying 216 interrupt state, examining and changing 217 interrupt type, examining and changing 219 posting for an event 48 quiescing 225 signal mask, examining or changing 321 signal mask, replacing 324 signal to, sending 214 suspending for a limited time or an event 52 suspending for an event 55 termination status, getting 212 waiting 212 ThreadCreate routine multiple CMS threads and signals 560 times (BPX1TIM) routine description 371

times (BPX1TIM) routine *(continued)* response structure, mapping <u>475</u> times for current and related OpenExtensions processes, getting <u>371</u> truncating a BFS file <u>108</u> ttyname (BPX1TYN) routine 373

U

UID (user ID), POSIX effective getting 115 setting 288, 299 real getting 141 setting 299 saved-set setting 299 umask (BPX1UMK) routine 374 umount (BPX1UMT) routine description 375 modes, mapping 445 uname (BPX1UNA) routine description 377 response structure, mapping 480 understanding syntax diagrams 409 unlink (BPX1UNL) routine 379 unmounting a virtual file system in an OpenExtensions process 375 unnamed pipe (OpenExtensions I/O channel) creating 199 user database, POSIX, accessing by UID 134 by user name 132 user login name for an OpenExtensions process, getting 128 using the online HELP facility xiii utime (BPX1UTI) routine 382

V

virtual file system in an OpenExtensions process adding to the file tree <u>166</u> removing from the file tree <u>375</u> VMASMOVM MACRO <u>3</u> VMCOVM H <u>4</u> VMERROR event handling <u>559</u> VMREXOVM COPY <u>4</u>

W

w_getipc (BPX1GET) routine constants, defining <u>432</u> data structure, mapping <u>432</u> description <u>391</u>
w_getpsent (BPX1GPS) routine description <u>394</u> response structure, mapping <u>449</u>
w_ioctl (BPX1IOC) routine command values, defining <u>427</u> description <u>398</u>
w_statvfs (BPX1STF) routine description <u>407</u>

w_statvfs (BPX1STF) routine (continued) response structure, mapping 471 wait (BPX1WAT) routine 385 wait status word used by OpenExtensions callable services, mapping 486 wait-extension (BPX1WTE) routine 388 waiting for a signal in an OpenExtensions process 326 waiting on a POSIX thread 212 waiting until OpenExtensions process output is sent to a terminal 352 when signals cannot be delivered 560 working directory, BFS changing 26 path name, getting 112 write (BPX1WRT) routine 401 writev (BPX1WRV) routine description 404 I/O vector structure, mapping 430 writing BFS file changes to direct-access storage 106 writing data to a socket from a set of buffers 404 writing to a BFS file or socket 401

586 z/VM: 7.4 OpenExtensions Callable Services Reference



Product Number: 5741-A09

Printed in USA

SC24-6296-74

