z/VM 7.3

Security Server RACROUTE Macro Reference



SC24-6324-73

#### Note:

Before you use this information and the product it supports, read the information in <u>"Notices" on page</u> 445.

This edition applies to version 7, release 3 of IBM<sup>®</sup> z/VM<sup>®</sup> (product number 5741-A09) and to all subsequent releases and modifications until otherwise indicated in new editions.

Last updated: 2022-09-07

#### <sup>©</sup> Copyright International Business Machines Corporation 1990, 2022.

US Government Users Restricted Rights – Use, duplication or disclosure restricted by GSA ADP Schedule Contract with IBM Corp.

# Contents

Figures	vii
Tables	ix
About This Document	xi
Intended Audience	xi
Where to Find More Information	xi
Links to Other Documents and Websites	xi
How to Send Your Comments to IBM	xiii
Summary of Changes for z/VM: Security Server RACROUTE Macro Reference.	XV
SC24-6324-73, z/VM 7.3 (September 2022)	
SC24-6324-02 z/VM Version 7.2 (July 2021)	
SC24-6324-02 z/VM Version 7.2 (September 2020)	
SC24-6324-01, z/VM 7.1 (May 2020)	
Multi-Factor Authentication for z/VM	
SC24-6324-00, z/VM 7.1 (September 2018)	
Chapter 1. How to Use the RACF System Macros	1
Reading the Macro Instructions	3
Continuation Lines	5
Chapter 2. RACF System Macros	
RACROUTE: Router Interface	
Keyword and Parameter Cross-Reference for RACROUTE	
Addressing Considerations	
Special Considerations for Using RACROUTE on z/VM	
Authorization to Issue RACROUTE Requests	
Issuing RACROUTE Requests on CMS	
Issuing RACROUTE Requests on GCS	
Event Control Blocks (ECBs) and Their Significance on z/VM	
ACIGROUP Considerations for the ENTITY Parameter	
RACROUTE (Standard Form)	
RACROUTE (List Form)	
RACROUTE (Execute Form)	
RACROUTE (Modify Form)	
RACROUTE REQUEST=AUDIT: General-Purpose Security-Audit Request	
RACROUTE REQUEST=AUDIT (Standard Form)	
RACROUTE REQUEST=AUDIT (List Form)	
RACROUTE REQUEST=AUDIT (Execute Form)	
RACROUTE REQUEST=AUDIT (Modify Form)	
RACROUTE REQUEST=AUTH: Check RACF Authorization	
RACROUTE REQUEST=AUTH (Standard Form)	
RACROUTE REQUEST=AUTH (List Form)	
RACROUTE REQUEST=AUTH (Execute Form)	
RACROUTE REQUEST=AUTH (Modify Form)	
RACROUTE REQUEST=DEFINE: Define, Modify, Rename, or Delete a Resource for RACF RACROUTE REQUEST=DEFINE (Standard Form)	
RACROUTE REQUEST = DEFINE (Standard FUTII)	50

RACROUTE REQUEST=DEFINE (List Form)	7/
RACROUTE REQUEST=DEFINE (Execute Form)	
RACROUTE REQUEST=DEFINE (Modify Form)	
RACROUTE REQUEST=DIRAUTH: Check RACF-Directed Authorization to a Sent Message	
RACROUTE REQUEST=DIRAUTH (Standard Form)	
RACROUTE REQUEST=DIRAUTH (Standard Form)	
RACROUTE REQUEST=DIRAUTH (Elst Form)	
RACROUTE REQUEST=DIRAUTH (Execute Form)	
RACROUTE REQUEST=EXTRACT: Replace or Retrieve Fields	
RACROUTE REQUEST=EXTRACT (Standard Form)	
RACROUTE REQUEST=EXTRACT (List Form)	
RACROUTE REQUEST=EXTRACT (Execute Form)	
RACROUTE REQUEST=EXTRACT (Modify Form)	
RACROUTE REQUEST=FASTAUTH: Verify Access to Resources	
RACROUTE REQUEST=FASTAUTH (Standard Form)	
RACROUTE REQUEST=FASTAUTH (List Form)	
RACROUTE REQUEST=FASTAUTH (Execute Form)	
RACROUTE REQUEST=LIST: Build In-Storage Profiles	
RACROUTE REQUEST=LIST (Standard Form)	
RACROUTE REQUEST=LIST (List Form)	
RACROUTE REQUEST=LIST (Execute Form)	135
RACROUTE REQUEST=LIST (Modify Form)	137
RACROUTE REQUEST=STAT: Determine RACF Status	138
RACROUTE REQUEST=STAT (Standard Form)	
RACROUTE REQUEST=STAT (List Form)	
RACROUTE REQUEST=STAT (Execute Form)	
RACROUTE REQUEST=STAT (Modify Form)	
RACROUTE REQUEST=TOKENBLD: Build a UTOKEN	
RACROUTE REQUEST=TOKENBLD (Standard Form)	
RACROUTE REQUEST=TOKENBLD (List Form)	
RACROUTE REQUEST=TOKENBLD (Execute Form)	
RACROUTE REQUEST=TOKENBLD (Modify Form)	
RACROUTE REQUEST=TOKENMAP: Access Token Fields	
RACROUTE REQUEST=TOKENMAP (Standard Form)	
RACROUTE REQUEST=TOKENMAP (List Form)	
RACROUTE REQUEST=TOKENMAP (Execute Form)	
RACROUTE REQUEST=TOKENMAP (Modify Form)	
RACROUTE REQUEST=TOKENMAP (Modify Point)	
•	
RACROUTE REQUEST=TOKENXTR (Standard Form)	
RACROUTE REQUEST=TOKENXTR (List Form)	
RACROUTE REQUEST=TOKENXTR (Execute Form)	
RACROUTE REQUEST=TOKENXTR (Modify Form)	
RACROUTE REQUEST=VERIFY: Identify and Verify a RACF-Defined User	
RACROUTE REQUEST=VERIFY (Standard Form)	
RACROUTE REQUEST=VERIFY (List Form)	
RACROUTE REQUEST=VERIFY (Execute Form)	
RACROUTE REQUEST=VERIFY (Modify Form)	
RACROUTE REQUEST=VERIFYX: Verify User and Return a UTOKEN	
RACROUTE REQUEST=VERIFYX (Standard Form)	
RACROUTE REQUEST=VERIFYX (List Form)	
RACROUTE REQUEST=VERIFYX (Execute Form)	199
RACROUTE REQUEST=VERIFYX (Modify Form)	201
RACSYNC Macro (z/VM Only)	204
Appendix A. Independent RACF System Macros	207
FRACHECK Macro	
FRACHECK Macro FRACHECK (Standard Form)	
	200

FRACHECK (List Form)	
FRACHECK (Execute Form)	
RACDEF: Define a Resource to RACF	
RACDEF (Standard Form)	
RACDEF (List Form)	
RACDEF (Execute Form)	
RACHECK: Check RACF Authorization	
RACHECK (Standard Form)	
RACHECK (List Form)	
RACHECK (Est Form)	
RACINIT: Identify a RACF-Defined User	
RACINIT (Standard Form)	
RACINIT (Standard Form)	
RACINIT (Eist rolli)	
RACLIST: Build In-Storage Profiles	
RACLIST (Standard Form)	
RACLIST (Standard Form)	
RACLIST (LIST FOIL)	
Limited Function RACROUTE on z/VM (RACROUTE REQUEST=AUTH with RELEASE=1.8.2	2/17
specified)	
RACROUTE on z/VM (Standard Form)	
RACROUTE on z/VM (List Form)	
RACROUTE on z/VM (Execute Form)	
RACROUTE: SAF Router Interface	
RACSTAT: RACF Status	
RACSTAT (Standard Form)	
RACSTAT (List Form)	
RACSTAT (Execute Form)	
RACXTRT Macro	277
RACXTRT Macro RACXTRT (List Form)	277 
RACXTRT Macro	277 
RACXTRT Macro RACXTRT (List Form) RACXTRT (Execute Form)	277 288 290
RACXTRT Macro RACXTRT (List Form)	277 288 290
RACXTRT Macro RACXTRT (List Form) RACXTRT (Execute Form)	277 288 290
RACXTRT Macro RACXTRT (List Form) RACXTRT (Execute Form) Appendix B. RACF Database Templates	
RACXTRT Macro RACXTRT (List Form) RACXTRT (Execute Form) Appendix B. RACF Database Templates Appendix C. RACROUTE Interface to an External Security Manager Produc	277 
RACXTRT Macro RACXTRT (List Form) RACXTRT (Execute Form) Appendix B. RACF Database Templates Appendix C. RACROUTE Interface to an External Security Manager Product (Non-RACF) on z/VM	
RACXTRT Macro RACXTRT (List Form) RACXTRT (Execute Form) Appendix B. RACF Database Templates Appendix C. RACROUTE Interface to an External Security Manager Product (Non-RACF) on z/VM Providing RPIUCMS Module	
RACXTRT Macro RACXTRT (List Form) RACXTRT (Execute Form) Appendix B. RACF Database Templates Appendix C. RACROUTE Interface to an External Security Manager Product (Non-RACF) on z/VM Providing RPIUCMS Module Providing RPIUCMS Module and RPIGCS LOADLIB	
RACXTRT Macro RACXTRT (List Form) RACXTRT (Execute Form) Appendix B. RACF Database Templates Appendix C. RACROUTE Interface to an External Security Manager Product (Non-RACF) on z/VM Providing RPIUCMS Module Providing RPIUCMS Module and RPIGCS LOADLIB Providing RACROUTE Support Code	
RACXTRT Macro RACXTRT (List Form) RACXTRT (Execute Form) Appendix B. RACF Database Templates Appendix C. RACROUTE Interface to an External Security Manager Product (Non-RACF) on z/VM Providing RPIUCMS Module Providing RPIUCMS Module and RPIGCS LOADLIB Providing RACROUTE Support Code Entry	
RACXTRT Macro RACXTRT (List Form) RACXTRT (Execute Form) Appendix B. RACF Database Templates Appendix C. RACROUTE Interface to an External Security Manager Product (Non-RACF) on z/VM Providing RPIUCMS Module Providing RPIUCMS Module and RPIGCS LOADLIB Providing RACROUTE Support Code	
RACXTRT Macro RACXTRT (List Form) RACXTRT (Execute Form) Appendix B. RACF Database Templates Appendix C. RACROUTE Interface to an External Security Manager Product (Non-RACF) on z/VM Providing RPIUCMS Module Providing RPIUCMS Module and RPIGCS LOADLIB Providing RACROUTE Support Code Entry Exit	
RACXTRT Macro RACXTRT (List Form) RACXTRT (Execute Form) Appendix B. RACF Database Templates Appendix C. RACROUTE Interface to an External Security Manager Product (Non-RACF) on z/VM Providing RPIUCMS Module Providing RPIUCMS Module and RPIGCS LOADLIB Providing RACROUTE Support Code Entry	
RACXTRT Macro RACXTRT (List Form) RACXTRT (Execute Form) Appendix B. RACF Database Templates Appendix C. RACROUTE Interface to an External Security Manager Product (Non-RACF) on z/VM Providing RPIUCMS Module Providing RPIATGCS Module and RPIGCS LOADLIB Providing RACROUTE Support Code Entry Exit Appendix D. Requesting Security Services	277 288 290 293 293 293 293 293 293 293 293 293 293
RACXTRT Macro RACXTRT (List Form) RACXTRT (Execute Form) Appendix B. RACF Database Templates Appendix C. RACROUTE Interface to an External Security Manager Product (Non-RACF) on z/VM Providing RPIUCMS Module Providing RPIUCMS Module and RPIGCS LOADLIB Providing RACROUTE Support Code Entry Exit	277 288 290 293 293 293 293 293 293 293 293 293 293
RACXTRT Macro RACXTRT (List Form) RACXTRT (Execute Form) Appendix B. RACF Database Templates Appendix C. RACROUTE Interface to an External Security Manager Product (Non-RACF) on z/VM Providing RPIUCMS Module Providing RPIATGCS Module and RPIGCS LOADLIB Providing RACROUTE Support Code Entry Exit Appendix D. Requesting Security Services	277 288 290 293 293 293 293 293 293 293 293 293 293
RACXTRT Macro RACXTRT (List Form) RACXTRT (Execute Form) Appendix B. RACF Database Templates Appendix C. RACROUTE Interface to an External Security Manager Produce (Non-RACF) on z/VM Providing RPIUCMS Module Providing RPIUCMS Module and RPIGCS LOADLIB. Providing RACROUTE Support Code Entry Exit Appendix D. Requesting Security Services Appendix E. Sample RACROUTE Program for Shared User IDs	
RACXTRT Macro RACXTRT (List Form) RACXTRT (Execute Form) Appendix B. RACF Database Templates Appendix C. RACROUTE Interface to an External Security Manager Product (Non-RACF) on z/VM Providing RPIUCMS Module Providing RPIATGCS Module and RPIGCS LOADLIB Providing RACROUTE Support Code Entry Exit Appendix D. Requesting Security Services Appendix E. Sample RACROUTE Program for Shared User IDs Appendix F. Data Areas for RACROUTE	277 288 290 293 293 293 293 293 293 293 293 293 293
RACXTRT Macro RACXTRT (List Form) RACXTRT (Execute Form) Appendix B. RACF Database Templates Appendix C. RACROUTE Interface to an External Security Manager Product (Non-RACF) on z/VM Providing RPIUCMS Module Providing RPIATGCS Module and RPIGCS LOADLIB Providing RACROUTE Support Code Entry Exit Appendix D. Requesting Security Services Appendix E. Sample RACROUTE Program for Shared User IDs Appendix F. Data Areas for RACROUTE	277 288 290 293 293 293 293 293 293 293 293 293 293
RACXTRT Macro RACXTRT (List Form) RACXTRT (Execute Form) Appendix B. RACF Database Templates Appendix C. RACROUTE Interface to an External Security Manager Product (Non-RACF) on z/VM Providing RPIUCMS Module Providing RPIUCMS Module and RPIGCS LOADLIB Providing RACROUTE Support Code Entry Exit Appendix D. Requesting Security Services Appendix E. Sample RACROUTE Program for Shared User IDs Appendix F. Data Areas for RACROUTE ACEE	
RACXTRT Macro RACXTRT (List Form) RACXTRT (Execute Form) Appendix B. RACF Database Templates Appendix C. RACROUTE Interface to an External Security Manager Product (Non-RACF) on z/VM Providing RPIUCMS Module Providing RPIATGCS Module and RPIGCS LOADLIB. Providing RACROUTE Support Code Entry Exit Appendix D. Requesting Security Services Appendix E. Sample RACROUTE Program for Shared User IDs Appendix F. Data Areas for RACROUTE ACEE Constants	
RACXTRT Macro RACXTRT (List Form) RACXTRT (Execute Form) Appendix B. RACF Database Templates Appendix C. RACROUTE Interface to an External Security Manager Produce (Non-RACF) on z/VM Providing RPIUCMS Module. Providing RPIUCMS Module and RPIGCS LOADLIB. Providing RACROUTE Support Code Entry Exit Appendix D. Requesting Security Services Appendix D. Requesting Security Services Appendix E. Sample RACROUTE Program for Shared User IDs Appendix F. Data Areas for RACROUTE ACEE. Constants Cross Reference ACHKL.	
RACXTRT Macro RACXTRT (List Form) RACXTRT (Execute Form) Appendix B. RACF Database Templates Appendix C. RACROUTE Interface to an External Security Manager Product (Non-RACF) on z/VM Providing RPIUCMS Module Providing RPIATGCS Module and RPIGCS LOADLIB Providing RACROUTE Support Code Entry Exit Appendix D. Requesting Security Services Appendix D. Requesting Security Services Appendix E. Sample RACROUTE Program for Shared User IDs ACEE Constants Cross Reference ACHKL Cross Reference	
RACXTRT Macro RACXTRT (List Form) RACXTRT (Execute Form) Appendix B. RACF Database Templates Appendix C. RACROUTE Interface to an External Security Manager Product (Non-RACF) on z/VM Providing RPIUCMS Module Providing RPITAGCS Module and RPIGCS LOADLIB Providing RACROUTE Support Code Entry Exit Appendix D. Requesting Security Services Appendix D. Requesting Security Services Appendix E. Sample RACROUTE Program for Shared User IDs ACEE Constants Cross Reference ACHKL Cross Reference AUL	277 288 290 293 :t 337 337 337 337 337 337 337 337 347 343 345 354
RACXTRT Macro RACXTRT (List Form) RACXTRT (Execute Form) Appendix B. RACF Database Templates Appendix C. RACROUTE Interface to an External Security Manager Product (Non-RACF) on z/VM Providing RPIUCMS Module Providing RPIATGCS Module and RPIGCS LOADLIB Providing RACROUTE Support Code Entry Exit Appendix D. Requesting Security Services Appendix E. Sample RACROUTE Program for Shared User IDs Appendix F. Data Areas for RACROUTE ACEE Constants Cross Reference ACHKL Cross Reference AUL Cross Reference	277 288 290 293 293 293 293 293 293 293 293 347 337 338 339 340 341 341 341 343 343 344 345 345 347 354 354 354 356 360 362 363
RACXTRT Macro RACXTRT (List Form) RACXTRT (Execute Form) Appendix B. RACF Database Templates Appendix C. RACROUTE Interface to an External Security Manager Product (Non-RACF) on z/VM Providing RPIUCMS Module Providing RPITAGCS Module and RPIGCS LOADLIB Providing RACROUTE Support Code Entry Exit Appendix D. Requesting Security Services Appendix D. Requesting Security Services Appendix E. Sample RACROUTE Program for Shared User IDs ACEE Constants Cross Reference ACHKL Cross Reference AUL	277 288 290 293 293 293 293 293 293 293 293 347 337 338 339 340 341 341 343 343 343 345 345 347 354 354 354 354 354 354 354 354 354 354

Cross Reference	
DAUT	
Cross Reference	
FAST	
Cross Reference	
ISP	
Constants	
Cross Reference	
RCVT	
Constants	
Cross Reference	
RDDFL	
Cross Reference	
RIPL	
Cross Reference	
RLST	
Cross Reference	
RRPF	
Constants	
Cross Reference	
RUTKN	
Constants	
Cross Reference	
RXTL	
Constants	
Cross Reference	
RXTW	
Cross Reference	
SAFP	
Constants	
Cross Reference	
SAFV	
Constants	
Cross Reference	
STAT	
Cross Reference	
TSRV	
Cross Reference	ΔΔ3
otices	445
Programming Interface Information	
Trademarks	
Terms and Conditions for Product Documentation	
IBM Online Privacy Statement	
bliography	
Where to Get z/VM Information	
z/VM Base Library	
z/VM Facilities and Features	
Prerequisite Products	
Related Products	
dex	
	100

# Figures

1. Sample Macro Instruction	4
2. Continuation Coding	5

# **Tables**

1. RACROUTE REQUEST=type and Independent RACF System Macros
2. RACROUTE REQUEST=keyword Cross-Reference
3. Types of Profile Checking Performed by RACROUTE REQUEST=AUTH
4. Cross-reference for RACROUTE REQUEST=type and the Independent RACF System Macros
5. FRACHECK Parameters for RELEASE=1.6 through 1.8.1
6. RACDEF Parameters for RELEASE= 1.6 through 1.8.1
7. Types of Profile Checking Performed by RACHECK 240
8. RACHECK Parameters for RELEASE=1.6 through 1.8.2242
9. RACINIT Parameters for RELEASE=1.6 through 1.8.1
10. RACLIST Parameters for RELEASE=1.6 through 1.8.1
11. RACSTAT Parameters for RELEASE=1.6 through 1.8.1
12. RACXTRT Parameters for RELEASE=1.6 through 1.8.1
13. RACROUTE Macro Keywords and Their Request-Specific Parameter Lists
14. Return Codes for Register 15 and the SAFPSFRC Field in the RACROUTE Parameter List

# **About This Document**

This document contains information on how to use the system macro instructions provided with the IBM RACF<sup>®</sup> Security Server for z/VM.

Though this information is specific to z/VM, there are references to z/OS<sup>®</sup>. These references are applicable only when sharing a RACF database with a z/OS system, which is supported only on z/VM 7.2 and earlier versions.

## **Intended Audience**

This publication is intended to be used by programmers who are writing applications that need to invoke RACF (or another external security product). It is also written for programmers who write other external security products (that replace RACF) to perform the following functions:

- Centralized auditing
- Resource authorization
- Resource definition
- Data encryption
- User identification and verification.

## Where to Find More Information

For information about related publications, refer to the "Bibliography" on page 449.

### Links to Other Documents and Websites

The PDF version of this document contains links to other documents and websites. A link from this document to another document works only when both documents are in the same directory or database, and a link to a website works only if you have access to the Internet. A document link is to a specific edition. If a new edition of a linked document has been published since the publication of this document, the linked document might not be the latest edition.

xii z/VM: 7.3 Security Server RACROUTE Macro Reference

# How to Send Your Comments to IBM

We appreciate your input on this publication. Feel free to comment on the clarity, accuracy, and completeness of the information or give us any other feedback that you might have.

To send us your comments, go to z/VM Reader's Comment Form (https://www.ibm.com/systems/ campaignmail/z/zvm/zvm-comments) and complete the form.

### If You Have a Technical Problem

Do not use the feedback method. Instead, do one of the following:

- Contact your IBM service representative.
- Contact IBM technical support.
- See IBM: z/VM Support Resources (https://www.ibm.com/vm/service).
- Go to IBM Support Portal (https://www.ibm.com/support/entry/portal/Overview).

xiv z/VM: 7.3 Security Server RACROUTE Macro Reference

# Summary of Changes for z/VM: Security Server RACROUTE Macro Reference

This information includes terminology, maintenance, and editorial changes. Technical changes or additions to the text and illustrations for the current edition are indicated by a vertical line (]) to the left of the change.

# SC24-6324-73, z/VM 7.3 (September 2022)

This edition supports the general availability of z/VM 7.3. Note that the publication number suffix (-73) indicates the z/VM release to which this edition applies.

# SC24-6324-02 z/VM Version 7.2 (July 2021)

This edition includes terminology, maintenance, and editorial changes.

# SC24-6324-02 z/VM Version 7.2 (September 2020)

This edition supports the general availability of z/VM 7.2.

## SC24-6324-01, z/VM 7.1 (May 2020)

This edition includes changes to support product changes provided or announced after the general availability of z/VM 7.1.

### Multi-Factor Authentication for z/VM

With the PTF for APAR VM66338, Multi-Factor Authentication (MFA) provides for the establishment of a user's identity by utilizing more than one type of authentication. This provides greater security by allowing for an additional form of proof in the event that one token (for example, a password) becomes compromised. Previously, authentication of identity during the logon process could be met only by using a password or passphrase. MFA enables support for an external service to authenticate tokens that have been generated after a successful multi-factor authentication.

# SC24-6324-00, z/VM 7.1 (September 2018)

This edition supports the general availability of z/VM 7.1.

xvi z/VM: 7.3 Security Server RACROUTE Macro Reference

# **Chapter 1. How to Use the RACF System Macros**

There are four different forms of the RACF macros: standard (S), list (L), execute (E), and modify (M). An explanation of when and why to use each form follows.

• Standard form (MF=S):

Use the standard form of the macro when writing your own user programs (such as a nonsystem module), programs that you store in your own loadlib. By design, the standard form of the macro generates an inline parameter list and then modifies it. Do not use the standard form of the macro to write reentrant code, because reentrant code cannot be modified. With few exceptions, if you use the standard form of the macro in writing reentrant code, the execution of the code results in an abend.

The standard form of the macro does three things: It obtains storage, fills in the parameters you have specified on the parameter list, and generates a call to the service routine.

· List, execute, and modify forms:

Use the list, execute, and modify forms of the macro in combination when you write a reentrant program or plan to have numerous invocations of the macro. The forms of the macro work together in the following way:

- List form (MF=L):

You can use the list form in two ways:

- 1. Allocate storage in your program's dynamic area (DSECT), and
- 2. Provide a template in the control section (CSECT) from which the dynamic storage parameter list can be initialized.

This implies that two list forms are generally used in one program. One is used to allocate storage, and the other is used to initialize that storage. For example, the parameter list length is copied from the control section parameter list to the dynamic storage parameter list. To ensure that a valid dynamic storage parameter list has been built, the entire parameter list residing in the control section should then be copied to the parameter list residing in the dynamic storage.

Since parameter list lengths can change from one release of RACF to the next, it is important to specify the same release on all invocations of the macro whether they be list, modify, or execute forms. If you were to code RELEASE=1.9.2 on the control section parameter list and RELEASE=1.8 on the dynamic storage parameter list, the copy could result in an abend, or the call to the service would yield unpredictable results, since the complete parameter list was not copied.

**Note:** The expansion of the list form does not contain any executable instructions; therefore, you cannot use registers in the list form.

- Execute form (MF=E):

When you specify the execute form of the macro, you can change the initial parameters you specified on the list form of the macro. You can also specify additional allowable parameters you may not have specified on the list form. When you issue the execute form of the macro, you generate a call to the service routine. You can change the parameters on the macro with each subsequent invocation of the execute form of the macro.

- Modify form (MF=M):

When you specify the modify form of the macro, you, in effect modify the parameter list of the list form of the macro. When you set the parameters that you want using the modify form of the macro, you can then use the execute form. The advantage of using the modify form is that it allows you to set only those parameters that you need. Thus, you can code a series of modify forms, followed by one execute form instead of many execute forms. This results in reducing the number of macro invocations that you need to code.

**Note:** You must use the modify form of the macro in conjunction with the execute or modify forms. The list form initializes certain fields that the execute and modify forms will not modify. Also, you must be sure to specify the same values for RELEASE= and REQUEST= on the execute list, and modify forms.

Following is a representation of the relationship between the list and execute forms of the RACROUTE macro.

```
* Example of list and execute in a reentrant module.
RACROUT START
*
     BALR 12,0
     USING *,12
*
     USING DYNDAT,13
*
* Copy the static RACROUTE parameter list to the dynamic storage
* parameter list.
*
     LA 8, RACROUD
                        Load the address of the
                        dynamic storage parameter list.
*
     LA 10, RACROUS
                        Load the address of the static
*
                        parameter list.
*
       9, RACROUL
                        Load the length of the
     1
                        parameter list.
*
*
     LR 11,9
                        Copy the length into register 11
                        for the MVCL.
*
*
     MVCL 8,10
                        Copy the static parameter list into the dynamically allocated
*
                        storage.
* Establish addressability to RACROUTE parameters.
*
     LA 3, TOKNOUT
USING TOKEN, 3
     MVI TOKLEN, TOKCURLN
                        Initialize the TOKNOUT area
                        with the length.
*
*
     MVI TOKVERS, TOKVER01
                        Initialize the TOKNOUT area
                        with the version.
*
     LA 4, USERLN
                        Load register 4 with the
                        user ID information address.
*
     LA 5, SAFWK
                        Load register 5 with the SAF
                        work area address.
*
RACRTE
     RACROUTE REQUEST=VERIFYX, TOKNOUT=(3), SESSION=RJEBATCH,
         USERID=(4), PASSWRD=PASSLN
         WORKA=(5), MF=(E, RACROUD), RELEASE=1.9
*
* Constants for RACROUTE
*
```

2 z/VM: 7.3 Security Server RACROUTE Macro Reference

```
USERLN DC
           X'07'
                            Length of user ID
           CL8'IBMUSER '
USERID
      DC
                            User ID value
          X'03'
PASSLN
      DC
                            Password length
           CL8'IBM'
      DC
PASSWD
                            Password value
      DS OF
      RACROUTE REQUEST=VERIFYX, MF=L, RELEASE=1.9
RACROUS
RACROUL DC A(*-RACROUS)
*
      ICHSAFP
                            SAF parameter list
&TOKCNST; SETB 1
                            Allow additional constants
      ICHRUTKN
                            Security TOKEN
*
* Module acquired dynamic storage.
DYNDAT
      DSECT
*
RACROUD RACROUTE REQUEST=VERIFYX, MF=L, RELEASE=1.9
                            Acquire storage for the parameter
                            list in the module dynamic storage
                            area.
SAFWK
      DS
           128F'0'
                            SAF work area
TOKNOUT DS
                            Storage for TOKEN to be returned
           20F'0'
      FND
           RACROUT
```

RACF macros are assembler macros; therefore you must invoke them in assembler statements. When you code a macro instruction, the assembler processes it by using the macro definitions supplied by IBM and placed in the macro library when the system is generated.

The assembler expands the macro instruction into executable machine instructions or data fields that are in the form of assembler-language statements, or both. The machine instructions branch around the data fields, load registers, and give control to the system. The instruction that gives control to the system for RACROUTE is a branch instruction. The macro expansion appears as part of the assembler output listing.

**Note:** High-level Assembler Release 4, or an equivalent assembler, is now required to assemble the RACROUTE macros.

The data fields, which are derived from parameters of the macro instruction, are used at execution time by the control program routine that performs the service associated with the macro.

## **Reading the Macro Instructions**

Each macro description begins with a syntax diagram.

The syntax layout assumes that the standard begin, end, and continue columns are used. Therefore, column 1 is assumed to be the begin column. To change the begin, end, and continue columns, use the ICTL instruction to establish the coding format you want to use. If you do not use ICTL, the assembler recognizes the standard columns. To code the ICTL instruction, see the *High Level Assembler for MVS & z/VM & VSE Language Reference*.

Figure 1 on page 4 shows a sample macro instruction, RACROUTE REQUEST=AUTH, and summarizes all the coding information that is available for it. The example is divided into three columns, A, B, and C.

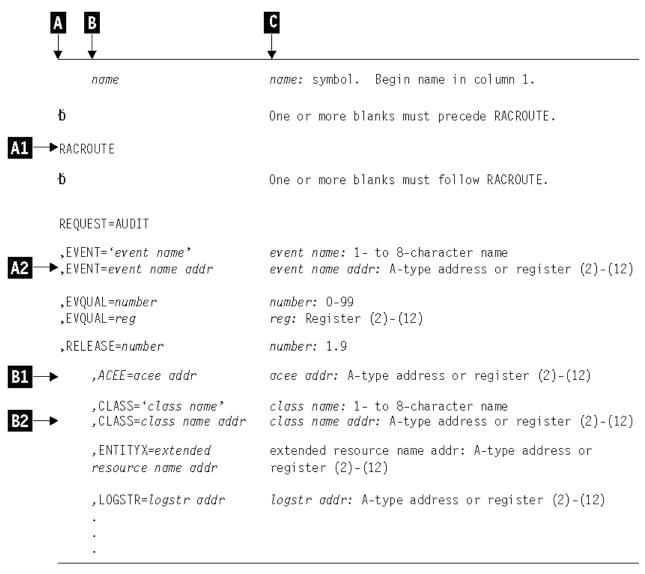


Figure 1. Sample Macro Instruction

- The first column, A, contains those parameters that are required for that macro instruction. If a single line appears in that column, A1, the parameter on that line is required and you must code it. If two or more lines appear together, A2, you must code the parameter appearing on one and only one of the lines.
- The second column, **B**, contains those parameters that are optional for that macro instruction. If a single line appears in that column, **B1**, the parameter on that line is optional. If two or more lines appear together, **B2**, the entire parameter is optional, but if you elect to make an entry, code one and only one of the lines.
- The third column, **C**, provides additional information about coding the macro instruction.

When substitution of a variable is required in column **C**, the following classifications are used:

#### symbol

Any symbol valid in the assembler language. That is, an alphabetic character followed by 0-7 alphameric characters, with no special characters and no blanks.

#### **Rx-type address**

Any address that is valid in an Rx-type instruction (such as LA).

#### register (2)-(12)

One of general registers 2 through 12, specified within parentheses, previously loaded with the rightadjusted value or address indicated in the parameter description. You must set the unused high-order bits to zero. You can designate the register symbolically or with an absolute expression.

#### decimal digit

Any decimal digit up to the value indicated in the parameter description. If both symbol and decimal digit are indicated, an absolute expression is also allowed.

#### register (1)

General register 1, previously loaded with the right-adjusted value or address indicated in the parameter description. You must set the unused high-order bits to zero. Designate the register as (1) only.

#### A-type address

Any address that can be written in an A-type address constant.

#### default

A value that is used in default of a specified value; that is, the value the system assumes if the parameter is not coded.

Use the parameters to specify the services and options to be performed, and write them according to the following rules:

- If the selected parameter is written in all capital letters (for example, PROFILE or ENTITY or ENTITYX), code the parameter exactly as shown.
- If the selected parameter is written in italics, substitute the indicated value, address, or name.
- If the selected parameter is a combination of capital letters and italics separated by an equal sign (for example, VOLSER=*vol addr*), code the capital letters and equal sign as shown, and then make the indicated substitution for the italics.
- Code commas and parentheses exactly as shown.
- Positional parameters (parameters without equal signs) appear first; you must code them in the order shown. You may code keyword parameters (parameters with equal signs) in any order.
- If you select a parameter, read the third column before proceeding to the next parameter. The third column often contains coding restrictions for the parameter.

### **Continuation Lines**

You can continue the parameter field of a macro instruction on one or more additional lines according to the following rules:

- 1. Enter a continuation character (not blank, and not part of the parameter coding) in column 72 of the line.
- 2. Continue the parameter field on the next line, starting in column 16. All columns to the left of column 16 must be blank.

You can code the parameter field being continued in one of two ways. Either code the parameter field through column 71, with no blanks, and continue in column 16 of the next line, or truncate the parameter field with a comma, where a comma normally falls, with at least one blank before column 71, and then continue in column 16 of the next line. Figure 2 on page 5 shows an example of each method.

1	10	16	44	72
		l.		l.
$\downarrow$	$\downarrow$	$\downarrow$	$\downarrow$	$\downarrow$
NAME1	0P1	OPERAND1, OPERAND2, OPERAN FRAND7	D3,OPERAND4,OPERAND5,OPE	RAND6,0PX
NAME2	0P2	OPERAND1, OPERAND2, OPERAND3, OPERAND4,	THIS IS ANOTHER WAY	X X
		OPERAND5, OPERAND6, OPERAN	D7	

Figure 2. Continuation Coding

Using RACF System Macros

# **Chapter 2. RACF System Macros**

This chapter contains the external RACF system macros that other callers can use to invoke RACF or another security product.

The RACF system macros are received as part of the z/VM program product; installations receive these macros even if they do not intend to install RACF. The RACROUTE macro instruction is the interface for all products that provide resource control. An external security product must be installed and active in order to use any of the RACROUTE interface function.

The following lists the RACF macros that you can invoke with the full function RACROUTE interface. IBM recommends that installations use the full function RACROUTE interface instead of the independent RACF system macros. Keywords and macro invocations introduced after Release 1.8.2 are supported only if you invoke them using this RACROUTE interface.

- <u>"RACROUTE REQUEST=AUDIT: General-Purpose Security-Audit Request" on page 27</u> is used to audit requests to use a function or access a resource without authorization checking.
- <u>"RACROUTE REQUEST=AUTH: Check RACF Authorization" on page 35</u> is used to provide authorization checking when a user requests to use a function or access a resource.
- <u>"RACROUTE REQUEST=DEFINE: Define, Modify, Rename, or Delete a Resource for RACF" on page 55</u> is used to define, modify, or delete resource profiles for RACF.
- <u>"RACROUTE REQUEST=DIRAUTH: Check RACF-Directed Authorization to a Sent Message" on page 86</u> is used to perform security label authorization checking on messages for installations using SECLABELS.
- <u>"RACROUTE REQUEST=EXTRACT: Replace or Retrieve Fields" on page 92</u> is used to retrieve or update specified resource profile fields or to encode data.
- "RACROUTE REQUEST=FASTAUTH: Verify Access to Resources" on page 121 is used to provide authorization checking when a user requests access to a RACF-protected resource similar to RACROUTE REQUEST=AUTH. However, RACROUTE REQUEST=FASTAUTH verifies access to resources that have RACF profiles brought into main storage by the REQUEST=LIST macro service. RACF does not perform any auditing with this request.
- "RACROUTE REQUEST=LIST: Build In-Storage Profiles" on page 128 is used to retrieve general resource profiles and build an in-storage list for faster authorization checking. The list is attached to the ACEE.
- <u>"RACROUTE REQUEST=STAT: Determine RACF Status" on page 138</u> is used to determine if RACF or another security product is active and, optionally, to determine whether protection is in effect for a given resource class. REQUEST=STAT can also be used to determine if a resource class name is defined.
- "RACROUTE REQUEST=TOKENBLD: Build a UTOKEN" on page 144 is used to modify an existing token.
- "RACROUTE REQUEST=TOKENMAP: Access Token Fields" on page 153 is used to convert a user token (UTOKEN) or a resource token (RTOKEN) into either internal or external format.
- <u>"RACROUTE REQUEST=TOKENXTR: Extract UTOKENS" on page 158</u> is used to extract a UTOKEN from the current task or address space ACEE.
- <u>"RACROUTE REQUEST=VERIFY: Identify and Verify a RACF-Defined User" on page 162</u> is used to provide user identification and verification.
- <u>"RACROUTE REQUEST=VERIFYX: Verify User and Return a UTOKEN" on page 185</u> is used to create a user token (UTOKEN) for a unit of work. It provides for propagation of USERID, GROUPID, and SECLABEL for locally submitted jobs and is similar to VERIFY in some respects.

The following lists RACF system macros which are invoked independently of the RACROUTE interface.

 <u>"RACSYNC Macro (z/VM Only)" on page 204</u> is used on z/VM to access the returned RACROUTE parameter list and load registers as if the call were synchronous.

# **RACROUTE: Router Interface**

The RACROUTE macro is the interface to RACF (or another external security manager) for z/VM resource managers. The macro descriptions in this book define this interface. This does not imply that the z/VM operating system supports all the functions allowed by the interface. Rather, it defines the macros and keywords that are available for z/VM resource managers to implement security for data and other resources.

#### • On z/VM:

A service machine that is running a CMS-based application, for example, can request a user's authority to a specific resource. The application service machine invokes RACROUTE to send the request to the RACF service machine. The RACF service machine makes a decision on the request and sends the response to the application service machine that made the request.

Keywords that are used specifically to support the RACROUTE implementation on z/VM are identified as such and require that RELEASE=1.9 or a later release number be specified.

When you use RACROUTE on CMS, communication between the RACF service machine and the invoker of the RACROUTE request uses CMSIUCV macro invocations. Installations planning to use RACROUTE must ensure their applications can coexist with CMSIUCV.

When you use RACROUTE on GCS, communication between the RACF service machine and the invoker of the RACROUTE request uses IUCVINI and IUCVCOM macro invocations. Installations planning to use RACROUTE must ensure their applications can coexist with IUCVINI and IUCVCOM macro invocations.

For more information on using RACROUTE on z/VM, see <u>"Special Considerations for Using RACROUTE</u> on z/VM" on page 12.

In coding the RACROUTE macro to perform a particular request, you must also use the necessary parameters for that request type on the RACROUTE macro instruction. For example, if you code RACROUTE to access REQUEST=AUTH, you must code REQUEST=AUTH and any other required parameters as well as any optional ones you need from the RACROUTE REQUEST=AUTH macro. RACROUTE ensures that only the parameters applicable to the RACROUTE REQUEST=AUTH request type have been coded.

**Note:** With Release 1.9 or later, when the function verifies the parameter list, if a keyword other than SEGDATA, STOKEN, TOKNIN, or TOKNOUT has an associated length and this length is zero, the function assumes that the keyword is not specified. For the SEGDATA keyword on the RACROUTE REQUEST=EXTRACT, TYPE=REPLACE, a length of zero is valid. For STOKEN, TOKNIN, and TOKNOUT, the keyword is considered not specified if both the associated length and version fields are zero in the token area.

Table 1 on page 8 identifies the system macro request types that are replacements for the independent RACF system macros documented in Appendix A, "Independent RACF System Macros," on page 207.

Table 1. RACROUTE REQUEST=type and Independent RACF System Macros						
RACROUTE Request Type	Equivalent Independent RACF System Macro					
REQUEST=AUTH	RACHECK					
REQUEST=DEFINE	RACDEF					
REQUEST=EXTRACT	RACXTRT					
REQUEST=FASTAUTH	FRACHECK					
REQUEST=LIST	RACLIST					
REQUEST=STAT	RACSTAT					
REQUEST=VERIFY	RACINIT					

## **Keyword and Parameter Cross-Reference for RACROUTE**

<u>Table 2 on page 9</u> lists the parameters available through the RACROUTE macro interface and crossreferences them to each REQUEST=*type* in the entire RACROUTE macro. The allowable parameters for each REQUEST=*type* are marked with an "X". See the specific RACROUTE REQUEST=*type* macro descriptions for information about the use of the parameters for each type of request.

Table 2. RACROUT		-	DEFIN	DIRA	EXTR	FASTA			TOKE	токе	токе	VERIF	VERIF
Parameters	AUDIT	AUTH	E	UTH	ACT	UTH	LIST	STAT	NBLD	NMAP	NXTR	Y	YX
ACCLVL=		х	Х										
ACEE=	Х	х	Х		х	Х	Х	х			Х	Х	
ACTINFO=												Х	х
APPL=		Х				Х	Х	х				Х	Х
ATTR=		Х				Х							
AUDIT=			Х										
CHKAUTH=			Х										
CLASS=	Х	х	Х		Х	Х	Х	Х					
DATA=			Х										
DATEFMT=					Х								
DECOUPL=	Х	х	Х	Х	х	Х	Х	х	х	Х	х	Х	Х
DERIVE=					х								
DSTYPE=		х	Х										
ECB1=	Х	х	Х	Х	х	Х	Х	х	Х	х	Х	Х	Х
ECB2=	Х	х	Х	Х	х	Х	Х	х	Х	х	Х	х	Х
ENCRYPT=					х							Х	Х
ENTITY=		х	Х		х	Х							
ENTITYX=	Х	х	Х		х								
ENTRY=								х					
ENVIR=			Х				Х					х	
ENVRIN=												Х	
ENVROUT=												Х	
ERASE=			Х										
EVENT=	Х												
EVQUAL=	Х												
EXENODE=									Х			Х	Х
EXPDT=			Х										
EXPDTX=			Х										
FIELDS=					х								
FILESEQ=		x	Х										
FILTER=							Х						
FLDACC=					x								
FORMOUT=										х			
GENERIC=		x	Х		x								

Table 2. RACROUTE	E REQUEST=ke	eyword C	ross-Refe	rence (co	ntinued)								
RACROUTE Parameters	AUDIT	AUTH	DEFIN E	DIRA UTH	EXTR ACT	FASTA UTH	LIST	STAT	TOKE NBLD	TOKE NMAP	TOKE NXTR	VERIF Y	VERIF YX
GROUP=								Х	Х			Х	Х
GROUPID=		Х											
INSTLN=		Х	Х			Х	Х					Х	Х
JOBNAME=												Х	Х
LEVEL=			Х										
LIST=							Х						
LOG=		Х		Х								Х	Х
LOGSTR=	Х	Х										Х	Х
MATCHGN=					Х								
MCLASS=			Х										
MENTITY=			Х										
MENTX=			Х										
MF=	Х	Х	Х	Х	х	Х	Х	х	х	х	Х	х	Х
MGENER=			Х										
MGMTCLA=			Х										
MSGRTRN=	Х	Х	Х	Х	Х	Х	Х	Х	Х	Х	Х	Х	Х
MSGSP=	Х	Х	Х	Х	Х	Х	Х	Х	Х	Х	Х	Х	Х
MSGSUPP=	Х	Х	Х	Х	Х	Х	Х	Х	Х	Х	Х	Х	Х
MVOLSER=			Х										
NEWNAME=			Х										
NEWNAMX=			Х										
NEWPASS=												Х	Х
NOTIFY=			Х										
OLDVOL=		Х											
OWNER=			Х				Х						
PASSCHK=												Х	Х
PASSWRD=												Х	Х
PGMNAME=												Х	Х
POE=									Х			Х	Х
POSTEXI=	Х	Х	Х	Х	Х	Х	Х	Х	Х	Х	Х	Х	Х
PREEXI=	Х	Х	Х	Х	х	Х	Х	х	Х	х	Х	Х	Х
RACFIND=		Х	Х										
RECVR=		Х											
RELATED=	х	Х	Х	Х	х	Х	Х	х	х	х	Х	х	Х
RELEASE=	Х	Х	Х	Х	х	Х	Х	х	Х	х	Х	Х	Х
REMOTE=									х			х	Х
REQSTOR=	Х	Х	х	Х	х	Х	Х	х	х	х	Х	х	Х
RESOWN=			Х										
RESULT=	Х												

RACROUTE Parameters	AUDIT	AUTH	DEFIN E	DIRA UTH	EXTR ACT	FASTA UTH	LIST	STAT	TOKE NBLD	TOKE NMAP	TOKE NXTR	VERIF Y	VERIF YX
RETPD=			X	_		_							
RTOKEN=		х		Х									
SECLABL=			Х						x			х	х
SECLVL=			х										
SEGDATA=					x								
SEGMENT=					x								
SESSION=									х			х	Х
SGROUP=									х			х	х
SNODE=									х			х	Х
STAT=												х	х
STATUS=		Х											
STOKEN=									х			х	Х
STORCLA=			Х										
SUBPOOL=					х							х	
SUBSYS=	Х	Х	Х	Х	х	Х	Х	х	Х	Х	Х	Х	Х
SUSERID=									х			х	
TAPELBL=		Х	Х										
TERMID=									х			х	Х
TOKNIN=									х	Х		х	Х
TOKNOUT=									х	Х	Х	х	Х
TRUSTED=									Х			Х	Х
TYPE=			Х		х								
UACC=			Х										
UNIT=			Х										
USERID=		Х							Х			Х	Х
USERWRD=	Х	Х	Х	Х	х	Х	Х	х	х	х	Х	х	
UTOKEN=		Х											
VOLSER=		Х	Х		х								
WARNING=			х										
WKAREA=						Х							
WORKA=	Х	Х	х	Х	х	х	Х	x	x	х	Х	х	Х

## **Addressing Considerations**

If a caller is executing in 24-bit addressing mode, all parameters and parameter lists are assumed to reside below 16MB. If a caller, however, is executing in 31-bit addressing mode, all parameters and parameter lists may reside above 16MB (that is, all parameter addresses are 31-bit addresses).

All parameter lists generated by the RACROUTE macro are in a format that allows assembled code to be moved above 16MB without being reassembled.

# Special Considerations for Using RACROUTE on z/VM

The following section describe information you must consider before using RACROUTE on your z/VM system.

### **Authorization to Issue RACROUTE Requests**

Use the following procedure to authorize virtual machines to issue RACROUTE requests. This authorization applies to all RACROUTE requests that specify RELEASE=1.9 or any later release. (This authorization does not apply to RACROUTE requests issued within the RACF service machine.)

You should limit the number of virtual machines that are authorized to use the RACROUTE interface on z/VM. The performance of RACF may be affected if many virtual machines are issuing RACROUTE requests to the RACF service machine.

1. Identify the RACF service machine to which RACROUTE requests will be sent.

- Make sure the issuer of the RACROUTE requests has access to the RACF SERVMACH file. This file is placed on the CMS Y-disk during RACF installation, and the default is to send RACROUTE requests to RACFVM.
- If you want the RACROUTE requests to be sent to a RACF service machine other than RACFVM, copy the RACF SERVMACH file to another minidisk accessed by the RACROUTE issuer. Change the user ID in the RACF SERVMACH file to the user ID of the RACF service machine to which you want the RACROUTE requests sent.
- You may want to dedicate a RACF service machine to process RACROUTE requests.

See z/VM: RACF Security Server System Programmer's Guide for more information.

- 2. Make sure the RACROUTE issuer has IUCV authorization by performing one of these two steps:
  - a. To provide global IUCV authorization, so any user in the system can connect to the RACF service machine, update the RACF service machine's CP directory entry by adding this IUCV statement:

IUCV ALLOW

b. To give IUCV authorization to a single user, update the RACROUTE issuer's CP directory entry by adding an IUCV statement that specifies the RACF service machine with which the RACROUTE issuer will be communicating, for example:

IUCV RACEVM PRIORITY MSGLIMIT 255

See *z*/VM: Planning and Administration for more information.

- 3. RACF-authorize a connection to the RACF service machine
  - · Log on with a user ID having the system-SPECIAL attribute
  - Create a profile named ICHCONN in the FACILITY class:

RDEFINE FACILITY ICHCONN UACC(NONE)

Give READ or UPDATE access authority to appropriate service machines:

where *appropriate-access* is one of the following:

#### NONE

Prevents use of the RACROUTE macro

#### READ

Allows use of the RACROUTE macro request types that are less sensitive in nature. That is, any RACROUTE request which could execute without APF authority on a z/OS system (such as REQUEST=AUTH).

#### UPDATE

Allows use of the RACROUTE macro request types that are more sensitive in nature. That is, any RACROUTE request which could not execute without APF authority on a z/OS system (such as REQUEST=VERIFY).

**Note:** Refer to the description for the specific request to determine which level of authority is required.

• Activate the FACILITY class (if this class is not already active):

SETROPTS CLASSACT(FACILITY)

4. Follow the procedures described in <u>"Issuing RACROUTE Requests on CMS" on page 13</u> or <u>"Issuing RACROUTE Requests on GCS" on page 13</u> to set up the environment to issue RACROUTE requests on CMS or GCS, respectively.

The RPIUCMS and RPIUGCS modules referred to in the procedures are available in the RACF product, not the z/VM operating system. If you install another external security product on z/VM, that external security product should provide equivalent RPIUCMS and RPIUGCS functions as described in <u>Appendix</u> C, "RACROUTE Interface to an External Security Manager Product (Non-RACF) on z/VM," on page 337.

### **Issuing RACROUTE Requests on CMS**

Before issuing RACROUTE requests on CMS, the user machine must set up an environment by executing the following RACF module:

RPIUCMS INIT

The following message is issued if the module execution is successful:

RPICMS016I USER/RACF z/VM communication path established

The user machine can now issue RACROUTE requests. After the RACROUTE requests are issued, the user machine should execute the following RACF module:

RPIUCMS TERM

When the user machine is logged off, the communication path is terminated. When the user machine is logged back on, the communication path must be re-established with RPIUCMS INIT.

**Note:** The RPIUCMS module runs as a nucleus extension and is placed on the CMS file mode Y when RACF is installed on z/VM.

### **Issuing RACROUTE Requests on GCS**

To issue RACROUTE requests on GCS, the user must have access to supervisor state and authorized GCS functions. For more information see the *z/VM: Group Control System* book's "Planning" section.

Before issuing RACROUTE requests on GCS, the user machine must set up an environment for the requests to be processed. Each authorized member of the GCS group who will be issuing RACROUTE requests must do the following:

1. Issue GCS command:

GLOBAL LOADLIB RPIGCS

2. Issue GCS command:

LOADCMD RPIUGCS RPIATGCS

3. Issue GCS command:

LOADCMD RPISSSRC RPISSSRC

4. Execute the RACF module:

RPISSSRC

5. Execute the RACF module:

RPIUGCS INIT

The following message is issued if the command is successful:

RPIGCS012I USER/RACF z/VM communication path established

The user machine can now issue RACROUTE requests. After the RACROUTE requests are issued, the user machine should execute the following RACF module:

RPIUGCS TERM

When the user machine is logged off, the communication path is terminated. When the user machine is logged back on, the communication path must be re-established using the procedure described above.

## Event Control Blocks (ECBs) and Their Significance on z/VM

• No event-control-block (ECB) address specified

If the application program does not specify an ECB address on the RACROUTE macro invocation, when control is returned to the application program, registers 15, 0, and 1 are set with the answer to the RACROUTE request. The scenario is analogous to issuing a RACROUTE request on z/OS.

• One ECB address specified

Upon return of the RACROUTE invocation, register 15 contains a return code. This return code is not the answer to the request; rather, it indicates if the request has been accepted for processing by RACF. Return code 0 means that the request was successfully sent to RACF. Any return code other than 0 means that RACF was not available to process the request.

If the request has been accepted, the application can issue a WAIT macro instruction, which waits for the ECB.

When RACF processes the request and sends the response, the ECB is posted using the POST macro to signal completion of the request. This notifies the application program that the answer to the RACROUTE request is available.

Two ECB addresses specified

Upon return of the RACROUTE invocation, register 15 contains a return code. This return code is not the answer to the request, but rather an indication of whether the RACROUTE request has been accepted for processing by RACF. Return code 0 means that the request was successfully sent to RACF. Any return code other than 0 means that RACF was not available to process the request.

If the request has been accepted, the application can go on to other tasks while the particular task for which the RACROUTE was invoked goes into a wait state.

When RACF processes the request and sends the response, both ECBs are posted with the mask X'40008000'. (The POST macro is not used.) This notifies the application program that the answer to the RACROUTE request is available.

As the application program is processing other tasks, it periodically checks the high-order bits of the two ECBs to see whether RACF has returned a decision. The other tasks that are being processed in the machine do not have to wait until that particular RACROUTE request is processed.

When either one or two ECBs are specified, the answer to the RACROUTE invocation is contained in the beginning of the RACROUTE-request parameter list. The application program must use either the RACSYNC macro or the ICHSAFP macro to set up addressability to the RACROUTE parameter list to examine the following fields and so determine the disposition of the RACROUTE request:

• RACF return and reason codes

- SAFPRRET
- SAFPRREA
- RACROUTE return and reason codes
  - SAFPSFRC
  - SAFPSFRS

The RACROUTE return and reason codes from a z/VM invocation of RACROUTE are treated the same as the SAF return and reason codes from an z/OS invocation of RACROUTE.

- RACF returned data
  - SAFPRETD

This field contains the address of returned data from RACROUTE.

### **ACIGROUP Considerations for the ENTITY Parameter**

For creation of entity names pertaining to the classes VMRDR or VMMDISK, the following condition applies in the z/VM environment.

If the resource class for an authorization check is VMMDISK or VMRDR, the issuer of RACROUTE must issue a DIAGNOSE code X'A0', subcode X'00', to extract the ACIGROUP of the requesting user.

If an ACIGROUP exists, the entity name must be prefixed with the ACIGROUP before issuing the RACROUTE request.

For information on using DIAGNOSE code X'A0', subcode X'00', refer to z/VM: CP Programming Services.

### **Example 1**

A resource manager wants to determine whether USERA has access to USERB's 191 minidisk. USERB is connected to ACIGROUP GROUP1. The invoker builds the RACROUTE entity name as follows:

USERB.191

DIAGNOSE code X'AO', subcode X'OO', must now be issued to determine whether USERB is associated with an ACIGROUP. If the diagnose return code indicates no connection, the entity name must remain as USERB.191.

If the diagnose indicates an ACIGROUP connection, the entity name must be prefixed with the data returned by the diagnose instruction, as in

GROUP1.USERB.191

### Example 2

A resource manager wants to determine whether USERA has access to USERB's virtual reader. USERB is connected to ACIGROUP GROUP1. The invoker builds the RACROUTE entity name as follows:

USERB

DIAGNOSE code X'A0', subcode X'00', must now be issued to determine whether USERB is associated with an ACIGROUP. If the diagnose return code indicates no connection, the entity name must remain as USERB.

If the diagnose indicates an ACIGROUP connection, the entity name must be prefixed with the data returned by the diagnose instruction.

GROUP1.USERB

# **RACROUTE (Standard Form)**

The standard form of the RACROUTE macro is written as follows:

пате	name: Symbol. Begin name in column 1.
L RACROUTE	One or more blanks must precede RACROUTE.
<b>_</b>	One or more blanks must follow RACROUTE.
REQUEST= <i>type</i>	<i>type</i> : System macro request type
,WORKA=work area addr	work area addr: A-type address or register (2) - (12)
,DECOUPL=YES ,DECOUPL=NO	Default: DECOUPL=NO
,MSGRTRN=YES	
,MSGRTRN=NO	Default: MSGRTRN=NO
,MSGSP=subpool number	subpool number: Decimal digit 0-255; default is 0.
,MSGSUPP=YES ,MSGSUPP=NO	Default: MSGSUPP=NO
,RELATED=value	value: Any valid macro keyword specified
,REQSTOR=reqstor addr	reqstor addr: A-type address or register (2) - (12)
	<b>Note:</b> If you specify REQSTOR and RACF is installed, you must either update the RACF router table to match the operand or specify DECOUPL=YES.
,SUBSYS=subsys addr	subsys addr: A-type address or register (2) - (12)
	<b>Note:</b> If you specify SUBSYS and RACF is installed, you must either update the RACF router table to match the operand or specify DECOUPL=YES.

#### THE FOLLOWING KEYWORDS APPLY ONLY IN THE CMS and GCS ENVIRONMENTS

,ECB1= <i>ECB1</i> address	<i>ECB1 address</i> : A-type address or register (2) - (12)
,ECB2=ECB2 address	ECB2 address: A-type address or register (2) - (12)
,POSTEXI=postprocessing exit address	postprocessing exit address: A-type address or register (2) - (12)
,PREEXI=preprocessing exit address	preprocessing exit address: A-type address or register (2) - (12)
,USERWRD=request identifier address	request identifier address: A-type address or register (2) - (12)

For RACROUTE to work correctly, once you have chosen a REQUEST, you must also specify the parameters that belong to that request. Please see the RACROUTE REQUEST= macros for the necessary parameters.

This request requires a standard 18-word save area that is pointed to by register 13.

Data areas returned to the caller by RACF are either above or below 16MB, depending upon the caller's addressing mode and the data area in question.

The parameters are explained as follows:

```
,REQUEST=AUDIT
,REQUEST=AUTH
,REQUEST=DEFINE
,REQUEST=DIRAUTH
,REQUEST=EXTRACT
,REQUEST=FASTAUTH
,REQUEST=LIST
,REQUEST=STAT
,REQUEST=TOKENBLD
,REQUEST=TOKENMAP
,REQUEST=VERIFY
,REQUEST=VERIFY
```

specifies the system macro request type.

To invoke a system macro request supported through the RACROUTE interface, you must also code the parameters associated with that particular request type on the RACROUTE macro instruction. See the extended description for the system macro request type you want to use for specific information about the keywords available for that particular request.

#### ,WORKA=work area addr

specifies the address of a 512-byte work area for use by the router and the RACF front-end routine. This parameter is required for execution of the RACROUTE macro. Where it is specified can vary. For example, on MF=S it must be specified on the MF=S invocation. For MF=E, it may be specified on the MF=E invocation, on an earlier MF=M invocation that points to the same parameter list, or on the MF=L invocation that built the parameter list.

#### ,DECOUPL=YES ,DECOUPL=NO

# specifies whether or not REQSTOR and SUBSYS are to be used for caller identification or to determine whether RACF function is to be performed or bypassed. (See the SUBSYS keyword.)

DECOUPL=YES specifies that REQSTOR and SUBSYS parameters do not require corresponding entries in the router table because they are to be used only for caller identification.

DECOUPL=NO specifies that REQSTOR and SUBSYS parameters must have corresponding entries in the router table because they are to be used not only for identification, but also to determine whether RACF function is to be performed or bypassed.

To use this keyword, you must specify RELEASE=1.9 or a later release number.

#### ,ECB1=ECB1 address

specifies the address of the first event control block (ECB) to be processed. This keyword is used to notify the RACROUTE invoker that the request has been processed.

This keyword applies to z/VM only.

#### ,ECB2=ECB2 address

specifies the address of the second event control block (ECB). This keyword is used to notify the RACROUTE invoker that the request has been processed.

This keyword applies to z/VM only.

### ,MSGRTRN=YES

#### ,MSGRTRN=NO

specifies whether you want to use message return processing. You can use this parameter in conjunction with the other MSG*xxxx* parameters to control the disposition of messages generated by this service.

To use this parameter, you must also specify RELEASE=1.8 or a later release number.

#### Note:

- 1. This parameter applies to REQUEST=AUTH, REQUEST=DEFINE, REQUEST=VERIFY, and REQUEST=VERIFYX.
- 2. IRR102I, IRR101I, ICH408I, ICH70001I, ICH70002I, ICH70003I, ICH70004I, ICH70005I, ICH70006I, and ICH70007I messages can be returned for RACF.
- 3. When control returns from RACROUTE, the RACROUTE parameter-list field is mapped by SAFPMSAD in the ICHSAFP mapping macro. SAFPMSAD is nonzero if messages have been returned. This field will contain the address of an area that consists of two fullwords followed by the message itself in write-to-operator (WTO) parameter-list format. The first word is the length of the area including the two-fullword header; the second word points to the next message area, if there is one, or contains zero if no more messages areas exist.

You must issue the FREEMAIN macro to release the message area.

#### ,MSGSP=subpool number

specifies the storage subpool into which you want RACF messages returned. You can use this parameter in conjunction with the other MSG*xxxx* parameters to control the disposition of messages generated by this service. If you do not specify a subpool, the default subpool is 0.

**On z/VM in the CMS Environment:** If you specify a subpool, you must adhere to the subpools supported by the CMS/OS simulation of GETMAIN. For more information, see the <u>z/VM: CMS</u> *Application Development Guide for Assembler*.

**On z/VM in the GCS Environment:** If you specify a subpool, you must adhere to the subpools supported by GCS. For more information, see the *z/VM: Group Control System*.

**Note:** This parameter applies to REQUEST=AUTH, REQUEST=DEFINE, REQUEST=VERIFY, and REQUEST=VERIFYX.

#### ,MSGSUPP=YES ,MSGSUPP=NO

specifies whether you want to suppress WTO messages from within RACF processing. You can use this parameter in conjunction with the other MSG*xxxx* parameters to control the disposition of messages generated by this service.

To use this parameter, you must also specify RELEASE=1.8 or a later release number.

**Note:** This parameter applies to REQUEST=AUTH, REQUEST=DEFINE, REQUEST=VERIFY, and REQUEST=VERIFYX, and, for RACF only, message ICH408I and associated auditing support informational messages (IRR series), as well as ICH70001I, ICH70002I, ICH70003I, ICH70006I, and ICH70007I.

#### ,POSTEXI=postprocessing exit address

specifies the address of a postprocessing exit routine that is given control after the RACF service machine responds to the RACROUTE request but before the user machine regains control. If the request is not sent to the RACF service machine (usually because of an error condition), the postprocessing exit is still given control before the user machine regains control.

On an asynchronous RACROUTE request (ECB1= or ECB2= is specified), if the return code from the exit is anything other than zero, RACF does not post the ECB because it is assumed the application has done so.

The exit runs in the user's virtual machine, and the application must load the exit. The exit receives control through a BALR instruction, with register 1 pointing to a fullword that contains the address of the RACROUTE parameter list (mapped by ICHSAFP).

This keyword applies to z/VM only.

#### ,PREEXI=preprocessing exit address

specifies the address of a preprocessing exit routine that is given control in the invoker's machine before sending the request to the RACF service machine for processing.

On an asynchronous RACROUTE request (ECB1= or ECB2= is specified), if the return code from the exit is anything other than zero, RACF does not post the ECB because it is assumed the application has done so.

The exit runs in the user's virtual machine, and the application must load the exit. The exit receives control through a BALR instruction, with register 1 pointing to a fullword that contains the address of the RACROUTE parameter list (mapped by ICHSAFP).

This keyword applies to z/VM only.

#### ,RELATED=value

specifies information used to make notes to yourself to document macro instructions by relating functions or services to corresponding functions or services. You can use any format and put in any length and type of data you want.

#### ,REQSTOR=reqstor addr

specifies the address of an 8-byte character field containing the name of the piece of code that is making the request. (This address identifies a unique piece of code within a set of code that exists in a subsystem.) If this operand is omitted, a string of eight blanks is assumed.

Beginning with Release 1.9, you do not have to put a matching entry in the router table if you specify the DECOUPL keyword. (See the DECOUPL keyword.)

Before Release 1.9, if you specified this operand and RACF was installed, you had to update the RACF router table with a matching entry. If you did not update the table, RACF processing was bypassed. For a description of the RACF router table and the macro used to update it, see "ICHRFRTB Macro" in *z/VM: RACF Security Server Macros and Interfaces*.

#### ,SUBSYS=subsys addr

specifies the address of an 8-byte character field containing the calling subsystem's name, version, and release level. If this operand is omitted, a string of eight blanks is assumed.

Beginning with Release 1.9, you do not have to put a matching entry in the router table if you specify the DECOUPL keyword. (See the DECOUPL keyword.)

Before Release 1.9, if you specified this operand and RACF was installed, you had to update the RACF router table with a matching entry. If you did not update the table, RACF processing was bypassed.

For a description of the RACF router table and the macro used to update it, see "ICHRFRTB Macro" in *z/VM: RACF Security Server Macros and Interfaces*.

#### ,USERWRD=request identifier address

specifies 4 bytes of data you can use to identify the specific RACROUTE request being made. The data can be of any format and type.

Specific to the GCS environment, GCS provides a multitasking capability that allows a GCS-based resource manager to generate more than one task in the same virtual machine. It may be important to the resource manager to be able to create a separate ACEE to represent the same user in more than one of these separate tasks. Ordinarily, the ACEE created by RACROUTE REQUEST=VERIFY processing for one task overlays the ACEE created by RACROUTE REQUEST=VERIFY processing for the task before it, if the request is being issued from the same virtual machine. For example, TASK1 performs a RACROUTE REQUEST=VERIFY and creates an ACEE; then TASK2 performs a RACROUTE REQUEST=VERIFY for the same user ID and creates an ACEE; this ACEE overlays the ACEE created by TASK1. Should TASK1 perform a RACROUTE REQUEST=AUTH, that RACROUTE REQUEST=AUTH uses the ACEE created by TASK2, which would be incorrect.

To prevent this from happening, whenever you need to maintain more than one ACEE concurrently for a user in the same GCS machine, you must specify a USERWRD on the RACROUTE REQUEST=VERIFY to create the ACEE. You must do this for all subsequent RACROUTE invocations for that user. USERWRD is the key that RACF uses to distinguish and manage the ACEEs that represent a single user.

In the CMS environment, RACF ignores this keyword.

This keyword applies to z/VM only.

#### **Return Codes**

These return codes represent return codes from all invocations of the RACROUTE macro; for example, REQUEST=AUTH, REQUEST=VERIFY. For specific information on the success or failure of the invocation in question, see the section of this book that describes that invocation.

When you execute the macro, space for RACF return codes and their respective reason codes is reserved in the first two words of the RACROUTE parameter list. You can access them using the ICHSAFP mapping by loading the ICHSAFP pointer with the label that you specified on the list form of the macro. When control is returned, register 15 contains one of the following SAF return codes.

#### Note:

All return and reason codes are shown in hexadecimal.

#### SAF Return Code Meaning

00

The requested security function completed successfully. For example, if the requested function was 'AUTH', the authorization request was accepted.

04

The requested function has not been processed. For example, if the request was 'AUTH', RACF or the SAF router could neither accept nor fail the request. The following are some possible reasons for a request's not being processed.

• The SAF router is not active.

- The RACF front-end routine detected that a null action was requested for the specified request type, resource type, and subsystem ID.
- The combination of request, resource, and subsystem could not be found in the RACF router table.
- RACF is not active on the system, and RACFIND=YES was not specified, and there is no RACROUTE installation exit routine (or an exit originated a return code of 4).
- RACF is active on the system, but no profile exists for the specified resource.
- The class is not defined to RACF.

80

The requested function was processed by RACF, the SAF router, or the router exit (ICHRTX00) and failed. (**On z/VM**, ICHRTX00 is a RACF exit.) If the requested function was AUTH, the authorization request has failed. For example, if RACF is inactive for an 'AUTH' request with RACFIND=YES, the SAF router fails the request. The RACF- or router-exit return code and reason codes are returned in the first two words of the RACROUTE input parameter list.

Note: On z/VM, RACF performs the function of the SAF router.

## Additional Return Codes and Reason Codes (z/VM only)

The following return and reason codes are issued only in the z/VM environment. They can be issued for any RACROUTE request.

**Note:** Some RACROUTE parameter errors result in a RACF abend. **On z/VM**, these abends are simulated by RACF return and reason codes. The RACF return and reason codes reflect the abend reason codes documented in *z/VM*: *RACF Security Server Messages and Codes*.

#### Note:

All return and reason codes are shown in hexadecimal.

#### RACF Return Code Meaning

FFF

Processing could not be completed in the RACF service machine.

#### RACF Reason Code Meaning

00

GETMAIN failed.

#### 04

FREEMAIN failed.

08

IUCV RECEIVE failed.

#### 0C

IUCV SEND failed.

10

The connection was severed.

#### 14

The IUCV CONNECT failed.

### 18

A communication error occurred.

#### 1C

An abend occurred in the RACF service machine.

#### 20

The user is not authorized to issue this request.

#### FFE

Processing could not be completed in the user machine.

RACF Reason Code Meaning

#### 00

GETMAIN failed.

FREEMAIN failed.

04

IUCV RECEIVE failed.

#### 0C

IUCV SEND failed.

#### 10

The connection was severed.

#### 14

The IUCV CONNECT failed.

#### 18

A communication error occurred.

### 1C

An abend occurred in the RACF service machine.

#### 20

The user is not authorized to issue this request.

## Example 1

**Operation:** Invoke the SAF router to perform authorization checking, using the standard form, for a non-VSAM data set residing on the volume pointed to by register 8. Register 7 points to the data set name and the RACF user is requesting the highest level of control over the data set. The "RACF-indicated" bit in the data set's DSCB is on.

RACROUTE	VOĽ	UEST=AUTH,WORKA=RACWK,ENTITY=((R7)), SER=(R8),CLASS='DATASET',ATTR=ALTER, FIND=YES	X X
•			
RACWK	DS	CL512	

## **Example 2**

**Operation:** Invoke the SAF router to perform authorization checking, using the standard form, for an IMS transaction pointed to by register 5. The user requests only read access.

RACROUTE	REQUEST=FASTAUTH, WORKA=RACWK,ENTITY=(R5), CLASS='TIMS',WKAREA=FRACWK, ATTR=READ	X X X
•		
FRACWK RACWK	DS 16F DS CL512	

# **RACROUTE (List Form)**

The list form of the RACROUTE macro is written as follows. Refer to the Standard Form of the RACROUTE macro to determine additional parameters that are required by the time the RACROUTE service is invoked using the Execute Form of the macro.

name	name: Symbol. Begin name in column 1.
L RACROUTE	One or more blanks must precede RACROUTE.
-	One or more blanks must follow RACROUTE.
REQUEST= <i>type</i>	<i>type</i> : System macro request type
,WORKA=work area addr	work area addr: A-type address
,DECOUPL=YES ,DECOUPL=NO	Default: DECOUPL=NO
,MSGRTRN=YES ,MSGRTRN=NO	Default: MSGRTRN=NO
,MSGSP=subpool number	subpool number: Decimal digit 0-255; default is 0.
,MSGSUPP=YES ,MSGSUPP=NO	Default: MSGSUPP=NO
,RELATED=value	value: Any valid macro keyword specified
,REQSTOR=reqstor addr	<i>reqstor addr</i> : A-type address <b>Note:</b> If you specify REQSTOR and RACF is installed, you must either update the RACF router table to match the operand or specify DECOUPL=YES.
,SUBSYS=subsys addr	<i>subsys addr</i> : A-type address <b>Note:</b> If you specify SUBSYS and RACF is installed, you must either update the RACF router table to match the operand or specify DECOUPL=YES.

,MF=L

#### THE FOLLOWING KEYWORDS APPLY ONLY IN THE Z/VM ENVIRONMENT

,ECB1= <i>ECB1</i> address	ECB1 address: A-type address
,ECB2=ECB2 address	ECB2 address: A-type address
,POSTEXI=postprocessing exit address	postprocessing exit address: A-type address
,PREEXI=preprocessing exit address	preprocessing exit address: A-type address
,USERWRD=request identifier address	request identifier address: A-type address

The REQUEST= parameters are explained under their respective invocations. The RACROUTE parameters are explained under the standard form of the RACROUTE macro with the following exception:

### ,MF=L

specifies the list form of the RACROUTE macro instruction.

# **RACROUTE (Execute Form)**

The execute form of the RACROUTE macro is written as follows. Refer to the Standard Form of the RACROUTE macro to determine additional parameters that are required by the time the RACROUTE service is invoked using the Execute form of the macro.

пате	name: Symbol. Begin name in column 1.
RACROUTE	One or more blanks must precede RACROUTE.
	One or more blanks must follow RACROUTE.
REQUEST= <i>type</i>	<i>type</i> : System macro request type
,WORKA=work area addr	work area addr: Rx-type address or register (2) - (12)
,DECOUPL=YES	

,DECOUPL=NO	
,MSGRTRN=YES ,MSGRTRN=NO	
,MSGSP=subpool number	subpool number: Decimal digit 0-255
,MSGSUPP=YES ,MSGSUPP=NO	
,RELATED=value	value: Any valid macro keyword specified
,REQSTOR=reqstor addr	reqstor addr: Rx-type address or register (2) - (12)
	<b>Note:</b> If you specify REQSTOR and RACF is installed, you must either update the RACF router table to match the operand or specify DECOUPL=YES.
,SUBSYS=subsys addr	subsys addr: Rx-type address or register (2) - (12)
	<b>Note:</b> If you specify SUBSYS and RACF is installed, you must either update the RACF router table to match the operand or specify DECOUPL=YES.
,MF=(E,ctrl addr)	<i>ctrl addr</i> : Rx-type address or register (1), (2) - (12)

## THE FOLLOWING KEYWORDS APPLY ONLY IN THE Z/VM ENVIRONMENT

,ECB1=ECB1 address	ECB1 address: Rx-type address or register (2) - (12)
,ECB2= <i>ECB2</i> address	ECB2 address: Rx-type address or register (2) - (12)
,POSTEXI=postprocessing exit address	postprocessing exit address: Rx-type address or register (2) - (12)
,PREEXI=preprocessing exit address	preprocessing exit address: Rx-type address or register (2) - (12)
,USERWRD=request identifier address	request identifier address: Rx-type address or register (2) - (12)

The REQUEST= parameters are explained under their respective invocations. The RACROUTE parameters are explained under the standard form of the RACROUTE macro with the following exceptions:

#### ,MF=(E,ctrl addr)

specifies the execute form of the RACROUTE macro where *ctrl addr* is the address of the associated parameter list.

# **RACROUTE (Modify Form)**

The modify form of the RACROUTE macro is written as follows. Refer to the Standard Form of the RACROUTE macro to determine additional parameters that are required by the time the RACROUTE service is invoked using the Execute form of the macro.

name	<i>name</i> : Symbol. Begin <i>name</i> in column 1.
 RACROUTE	One or more blanks must precede RACROUTE.
	One or more blanks must follow RACROUTE.
REQUEST= <i>type</i>	<i>type</i> : System macro request type
,WORKA=work area addr	work area addr: Rx-type address or register (2) - (12)
,DECOUPL=YES ,DECOUPL=NO	
,MSGRTRN=YES ,MSGRTRN=NO	
,MSGSP=subpool number	subpool number: Decimal digit 0-255
,MSGSUPP=YES ,MSGSUPP=NO	
,RELATED=value	value: Any valid macro keyword specified
,REQSTOR=reqstor addr	<i>reqstor addr</i> : Rx-type address or register (2) - (12) <b>Note:</b> If you specify REQSTOR and RACF is installed, you must either update the RACF router table to match the operand or specify DECOUPL=YES.

,SUBSYS=subsys addr	<i>subsys addr</i> : Rx-type address or register (2) - (12)
	<b>Note:</b> If you specify SUBSYS and RACF is installed, you must either update the RACF router table to match the operand or specify DECOUPL=YES.
,MF=(M,ctrl addr)	<i>ctrl addr</i> : Rx-type address or register (1), (2) - (12)

#### THE FOLLOWING KEYWORDS APPLY ONLY IN THE Z/VM ENVIRONMENT

,ECB1= <i>ECB1</i> address	<i>ECB1 address</i> : Rx-type address or register (2) - (12)
,ECB2= <i>ECB2</i> address	ECB2 address: Rx-type address or register (2) - (12)
,POSTEXI=postprocessing exit address	postprocessing exit address: Rx-type address or register (2) - (12)
,PREEXI=preprocessing exit address	preprocessing exit address: Rx-type address or register (2) - (12)
,USERWRD=request identifier address	request identifier address: Rx-type address or register (2) - (12)

The REQUEST= parameters are explained under their respective invocations. The RACROUTE parameters are explained under the standard form of the RACROUTE macro with the following exceptions:

### ,MF=(M,ctrl addr)

specifies the modify form of the RACROUTE macro, where *ctrl addr* is the address of the associated parameter list. The macro updates the parameter list, but does not execute the macro.

# RACROUTE REQUEST=AUDIT: General-Purpose Security-Audit Request

The RACROUTE REQUEST=AUDIT macro is a general-purpose security-audit request that can be used to audit the specified resource name (ENTITYX) and action. This request records events in system-management-facilities (SMF) type 80 records, and issues messages to the network security administrator.

To use this service, you must also specify RELEASE=1.9 or a later release number.

When RACF is installed, the caller of RACROUTE REQUEST=AUDIT must have at least UPDATE authority to the ICHCONN profile in the FACILITY class. For details on the ICHCONN profile, see <u>"Authorization to</u> Issue RACROUTE Requests" on page 12.

SMF records are provided by RACF, not z/VM.

# **RACROUTE REQUEST=AUDIT (Standard Form)**

The standard form of the RACROUTE REQUEST=AUDIT macro is written as follows. For a description of additional keywords that you can code and additional parameters that are required on the RACROUTE request, but that are not specific to this request type, see "RACROUTE (Standard Form)" on page 16.

#### Note:

RACROUTE REQUEST=AUDIT requires an ACEE. For most applications, the system will have created an ACEE to represent the active user. However, for special cases where no ACEE exists, the invoker must create one before invoking RACROUTE REQUEST=AUDIT.

The most common way to create an ACEE is to issue a RACROUTE REQUEST=VERIFY, specifying ENVIR=CREATE. After all RACROUTE invocations are complete, the invoker should issue RACROUTE REQUEST=VERIFY with ENVIR=DELETE specified, to delete the ACEE previously created.

пате	name: Symbol. Begin name in column 1.
RACROUTE	One or more blanks must precede RACROUTE.
<b>_</b>	One or more blanks must follow RACROUTE.
REQUEST=AUDIT	
,EVENT='event name'	event name: 1- to 8-character name
,EVENT=event name addr	event name addr: A-type address or register (2) - (12)
,EVQUAL=number	number: 0-99
,EVQUAL= <i>reg</i>	<i>reg</i> : Register (2) - (12)
,RELEASE=number	number: 1.9.2, or 1.9 <b>Default:</b> RELEASE=1.6
	<b>Note:</b> RACROUTE macro will not allow REQUEST=AUDIT to be specified unless RELEASE= is specified with a value of 1.9 or later.
,ACEE=acee addr	acee addr: A-type address or register (2) - (12)
,CLASS='class name'	class name: 1- to 8-character name
,CLASS=class name addr	class name addr: A-type address or register (2) - (12)
,ENTITYX=extended resource name addr	extended resource name addr: A-type address or register (2) - (12)

,LOGSTR=*logstr addr logstr addr*: A-type address or register (2) - (12)

,RESULT=SUCCESS

Default: RESULT=SUCCESS

,RESULT=FAILURE

,MF=S

The parameters are explained as follows:

#### ,ACEE=acee addr

specifies the address of an ACEE passed on a REQUEST=AUDIT. RACF searches local profiles chained off the ACEE that have been placed there with the RACROUTE REQUEST=LIST macro.

The ACEE used should have been created as the result of a previous RACROUTE invocation (such as REQUEST=VERIFY,ENVIR=CREATE).

### ,CLASS='class name'

#### ,CLASS=class name addr

specifies that you want RACF to perform authorization checking for a resource in this class. You can specify the class name or the class-name address. If you specify a class-name address, the address must point to an 8-byte field that contains the class name. The class name must be left-justified and padded to the right with blanks, if necessary.

For the event "GENERAL", REQUEST=AUDIT allows print service facility (PSF) on z/OS to perform auditing. Neither profiles nor settings specified in SETROPTS LOGOPTIONS are checked. It is assumed the requester always wants an SMF record cut. If the parameters are correct, auditing is always done.

For the class APPCLU, if SETROPTS LOGOPTIONS other than DEFAULT is specified, RACF uses the options to determine what auditing to perform. If SETROPTS LOGOPTIONS is set to DEFAULT, RACF searches the resource profile that matches the entity and uses the auditing options specified in the profile. If RACF does not find a corresponding profile, it does not perform any auditing. A message is issued to the network security administrator.

#### ,ENTITYX=extended resource name addr

specifies the address of a structure that consists of two 2-byte length fields, followed by the entity name.

- The first 2-byte field specifies a buffer length that can be from 0 to 255 bytes. This length field refers to the length of the buffer that contains the entity name; it does not include the length of either length field.
- The second 2-byte field specifies the actual length of the entity name. This length field includes the length of the actual name without any trailing blanks; it does not include the length of either length field.

These two length fields can be used in several different ways:

- If you know the length of the entity name, you can specify 0 in the first field and the length of the entity name in the second field. When you specify the second field, note that each byte counts. This means the entity name that you specify must match exactly the entity name on the RACF database.
- If you choose to place the entity name in a buffer area, specify the length of the buffer in the first field. For the second field, do one of the following:
  - If you know the length of the entity name, specify the length in the second field. The length of the first field can be from 0 to 255, but *must* be equal to or greater than the length of the second field.
  - If you do not know the length of the entity name, specify 0 in the second field, and RACF will count the number of characters in the entity name.

#### ,EVENT='event name'

#### ,EVENT=event name addr

specifies the name of the event that you want RACF to log. You can specify the event name or the event-name address. If you specify the event-name address, it must point to an 8-byte field that contains the event name. The event name must be left-justified and padded to the right with blanks.

The events that you can log with Release 1.9 or later are APPCLU (event code 26) and GENERAL (event code 27).

The event code GENERAL allows auditing of PSF security information. PSF uses qualify code 0 for this event. To achieve auditing, the LOGSTR and RESULT keywords should also be specified.

### ,EVQUAL=number

### ,EVQUAL=reg

specifies the event-code qualifier for the event that you want logged. If you specify a register rather than a number, you must enter the event-code qualifier in the low-order halfword of the register or the field the address in the register points to. With APPCLU, the qualifier can be from 0 to 12; with GENERAL, the qualifier can be from 0 to 99. See "SMF Records" in *z/VM: RACF Security Server Macros and Interfaces* for a description of RACF event-code qualifiers for an event.

#### ,LOGSTR=logstr addr

specifies the address of a 1-byte length field followed by up to 255 bytes of character data that will be written to the SMF DATA file for z/VM, together with RACF audit information.

#### ,RELEASE=number

specifies the RACF release level of the parameter list to be generated by this macro.

**Note:** RELEASE=1.10 is not supported on the RACROUTE REQUEST=AUDIT macro. Invocations of this macro must specify RELEASE=1.9.2 or lower.

To use the parameters associated with a release, you must specify the release number of that release or a later release number. If you specify an earlier release level, the parameter is not accepted by macro processing, and an error message is issued at assembly time.

RACROUTE macro will not allow REQUEST=AUDIT to be specified unless RELEASE= is specified with a value of 1.9 or later.

#### ,RESULT=SUCCESS ,RESULT=FAILURE

specifies that the resource manager (for example, PSF) can specify a RESULT keyword that causes the audit record to be marked as a success or as a failure.

The default is RESULT=SUCCESS.

#### ,MF=S

specifies the standard form of the RACROUTE REQUEST=AUDIT macro instruction.

### **Return Codes and Reason Codes**

When you execute the macro, space for the RACF return code and reason code is reserved in the first two words of the RACROUTE parameter list. You can access them using the ICHSAFP mapping macro by loading the ICHSAFP pointer with the label that you specified on the list form of the macro. When control is returned, register 15 contains the SAF return code.

#### Note:

All return and reason codes are shown in hexadecimal.

#### **SAF Return Code**

Meaning

00

RACROUTE REQUEST=AUDIT has completed successfully.

#### RACF Return Code Meaning

#### 00

The requested security function has completed successfully.

#### 04

The requested function could not be performed.

#### RACF Return Code Meaning

#### 00

No security decision could be made.

#### Reason Code Meaning

#### 00

The RACF router was not loaded; the request, resource, subsystem combination could not be found in the RACF ROUTER table; no successful exit processing can take place.

#### 04

The class is not active.

### 08

The requested function failed.

# **RACF Return Code**

## Meaning

#### 08

The class was not specified or not defined to RACF.

#### **0C**

Indicates an internal error from RACXTRT.

#### Reason Code Meaning

#### ххуу

xx is a return code from RACXTRT; yy is a reason code from RACXTRT.

#### 10

Indicates parameter list-error as described by the following hex reason codes:

#### Reason Code Meaning

# 00

Invalid event

#### 04

Invalid event-code qualifier

#### 08

Invalid parameter-list version

### 0C

Invalid parameter-list length

### 10

Invalid entity.

### 14

No auditing is done. One of the following is true:

- No profile is found and LOGOPTIONS is not set for this class.
- No profile is found and the class is included in a RACLIST.
- The class is not in a RACLIST.

### Example

**Operation:** Invoke the RACROUTE REQUEST=AUDIT macro to search for a profile in the APPCLU class to match the entity specified in LULUPAIR. The profiles to be searched have been placed in storage using the RACROUTE REQUEST=LIST macro. Be aware that if SETROPTS LOGOPTIONS other than DEFAULT has been specified for the APPCLU class, those auditing options are the ones that RACF uses. Set the auditing options so that an SMF 80 event APPCLU event-code qualifier 04 (partner session keys were not equal) is logged. A message is sent to the security console, and message ICH70005I is sent to the caller.

Note: The message cannot be received by anyone other than the caller to which it was directed.

```
RACROUTE REQUEST=AUDIT,CLASS='APPCLU',ENTITYX=LULUPAIR, X
ACEE=VTAMACEE,EVENT='APPCLU',EVQUAL=CODE04, X
WORKA=RACWK,RELEASE=1.9
.
.
RACWK DS CL512
LULUPAIR DS 0CL16
BUFLEN DC AL2(12)
ENTLEN DC AL2(12)
ENTLEN DC CL12'NET1.LU1.LU2'
```

# **RACROUTE REQUEST=AUDIT (List Form)**

The list form of the RACROUTE REQUEST=AUDIT macro is written as follows. Refer to the Standard Form of the RACROUTE REQUEST=AUDIT macro to determine additional parameters that are required by the time the RACROUTE service is invoked using the Execute form of the macro.

. \_

пате	<i>name</i> : Symbol. Begin <i>name</i> in column 1.
ზ RACROUTE	One or more blanks must precede RACROUTE.
ð	One or more blanks must follow RACROUTE.
REQUEST=AUDIT	
,RELEASE=number	number: See Standard Form and extended definition.
,ACEE=acee addr	acee addr: A-type address
,CLASS='class name' ,CLASS=class name addr	<i>class name</i> : 1- to 8-character name <i>class name addr</i> : A-type address
,ENTITYX=extended resource name addr	extended resource name addr: A-type address
,EVENT='event name' ,EVENT=event name addr	event name: 1- to 8-character name event name addr: A-type address

,EVQUAL=number	number: 0-99
,LOGSTR=logstr addr	<i>logstr addr</i> : A-type address
,RESULT=SUCCESS ,RESULT=FAILURE	<b>Default:</b> RESULT=SUCCESS
,MF=L	

The parameters are explained under the standard form of the RACROUTE REQUEST=AUDIT macro with the following exception:

#### ,MF=L

specifies the list form of the RACROUTE REQUEST=AUDIT macro instruction.

# **RACROUTE REQUEST=AUDIT (Execute Form)**

The execute form of the RACROUTE REQUEST=AUDIT macro is written as follows. Refer to the Standard Form of the RACROUTE REQUEST=AUDIT macro to determine additional parameters that are required by the time the RACROUTE service is invoked using the Execute form of the macro.

пате	<i>name</i> : Symbol. Begin <i>name</i> in column 1.
ზ RACROUTE	One or more blanks must precede RACROUTE.
Ъ	One or more blanks must follow RACROUTE.
REQUEST=AUDIT	
,RELEASE=number	number: See Standard Form and extended description.
,ACEE=acee addr	acee addr: Rx-type address or register (2) - (12)
,CLASS=class name addr	class name addr: Rx-type address or register (2) - (12)
,ENTITYX=extended resource name addr	extended resource name addr: Rx-type address or register (2) - (12)
,EVENT=event name addr	event name addr: Rx-type address or register (2) - (12)

#### **RACROUTE REQUEST=AUDIT (Modify Form)**

,EVQUAL=number	number: 0-99
,EVQUAL=reg	<i>reg</i> : Register (2) - (12)
,LOGSTR=logstr addr	<i>logstr addr</i> : Rx-type address or register (2) - (12)
,RESULT=SUCCESS	
,RESULT=FAILURE	
,MF=(E,ctrl addr)	<i>ctrl addr</i> : Rx-type address or register (1) - (12)

The parameters are explained under the standard form of the RACROUTE REQUEST=AUDIT macro with the following exception:

#### ,MF=(E,ctrl addr)

specifies the execute form of the RACROUTE REQUEST=AUDIT macro instruction.

# **RACROUTE REQUEST=AUDIT (Modify Form)**

The modify form of the RACROUTE REQUEST=AUDIT macro is written as follows. Refer to the Standard Form of the RACROUTE REQUEST=AUDIT macro to determine additional parameters that are required by the time the RACROUTE service is invoked using the Execute form of the macro.

пате	name: Symbol. Begin name in column 1.
ზ RACROUTE	One or more blanks must precede RACROUTE.
þ	One or more blanks must follow RACROUTE.
REQUEST=AUDIT	
,RELEASE=number	number: See Standard Form and extended description.
,ACEE=acee addr	acee addr: Rx-type address or register (2) - (12)
,CLASS=class name addr	class name addr: Rx-type address or register (2) - (12)
,ENTITYX=extended resource name addr	extended resource name addr: Rx-type address or register (2) - (12)
,EVENT=event name addr	event name addr: Rx-type address or register (2) - (12)

,EVQUAL=number	number: 0-99
,EVQUAL=reg	<i>reg</i> : Register (2) - (12)
,LOGSTR=logstr addr	<i>logstr addr</i> : Rx-type address or register (2) - (12)
,RESULT=SUCCESS	
,RESULT=FAILURE	

,MF=M

The parameters are explained under the standard form of the RACROUTE REQUEST=AUDIT macro with the following exception:

,MF=M

specifies the modify form of the RACROUTE REQUEST=AUDIT macro instruction.

# **RACROUTE REQUEST=AUTH: Check RACF Authorization**

The RACROUTE REQUEST=AUTH macro checks a user's authority to access a resource, based on a profile in the RACF database when a user requests access to a RACF-protected resource.

When RACF is installed, the caller of RACROUTE REQUEST=AUTH must have at least READ authority to access the ICHCONN profile in the FACILITY class. To specify the USERID and ACEE keywords, the caller must have at least UPDATE authority to access the ICHCONN profile in the FACILITY class. For details on the ICHCONN profile, see "Authorization to Issue RACROUTE Requests" on page 12.

# **RACROUTE REQUEST=AUTH (Standard Form)**

The standard form of the RACROUTE REQUEST=AUTH macro is written as follows. For a description of additional keywords that you can code and additional parameters that are required on the RACROUTE request, but that are not specific to this request type, see the standard form of the RACROUTE macro.

#### Note:

RACROUTE REQUEST=AUTH requires an ACEE. For most applications, the system will have created an ACEE to represent the active user. However, for special cases where no ACEE exists, the invoker must create one before invoking RACROUTE REQUEST=AUTH.

The most common way to create an ACEE is to issue a RACROUTE REQUEST=VERIFY, specifying ENVIR=CREATE. After all RACROUTE invocations are complete, the invoker should issue RACROUTE REQUEST=VERIFY with ENVIR=DELETE specified, to delete the ACEE previously created.

пате

name: Symbol. Begin name in column 1.

\_\_\_\_

One or more blanks must precede RACROUTE.

RACROUTE

One or more blanks must follow RACROUTE.

## REQUEST=AUTH

,CLASS='class name'	class name: 1- to 8-character name
,CLASS=class name addr	<i>class name addr</i> : A-type address or register (2) - (12)
,ENTITY=resource name addr	resource name addr: A-type address only
,ENTITY=(resource name addr)	resource name addr: A-type address or register (2) - (12)
,ENTITYX=extended resource name addr	extended resource name addr: A-type address only
,ENTITYX=(extended resource name addr)	extended resource name addr: A-type address or register (2) - (12)
,VOLSER=vol addr	<i>vol addr</i> : A-type address or register (2) - (12)
	<b>Note:</b> VOLSER is required for CLASS=DATASET and DSTYPE not equal to M when a discrete profile name is used and when ENTITY is also coded.
,ACCLVL=(access level addr,parm list addr)	<i>parm list addr</i> : A-type address or register (2) - (12)
,ACEE=acee addr	acee addr: A-type address or register (2) - (12)
,APPL='applname'	applname: 1- to 8-character name
,APPL=appIname addr	applname addr: A-type address or register (2) - (12)
,ATTR=READ ,ATTR=UPDATE ,ATTR=CONTROL	<b>Default:</b> ATTR=READ
,ATTR=ALTER	
,ATTR=reg	<i>reg</i> : register (2) - (12)
,DSTYPE=N ,DSTYPE=V ,DSTYPE=M	<b>Default:</b> DSTYPE=N
,DSTYPE=T	

,FILESEQ=number ,FILESEQ=reg	number: 1-9999 reg: register (2) - (12)
,GENERIC=YES ,GENERIC=ASIS	Default: GENERIC=ASIS
,GROUPID=ʻgroupid' ,GROUPID=groupid addr	<i>groupid</i> : 1- to 8-character group ID <i>groupid addr</i> : A-type address or register (2) - (12)
,INSTLN=parm list addr	parm list addr: A-type address or register (2) - (12)
,LOG=ASIS ,LOG=NOFAIL ,LOG=NONE ,LOG=NOSTAT	Default: LOG=ASIS
,LOGSTR=logstr addr	<i>logstr addr</i> : A-type address or register (2) - (12)
,OLDVOL=old vol addr	old vol addr: A-type address or register (2) - (12)
,RACFIND=YES ,RACFIND=NO	
,RECVR=recvr addr	<i>recvr addr</i> : A-type address or register (2) - (12)
,RELEASE=number	<i>number</i> : 1.9.2, 1.9, 1.8X, 1.8.1, 1.8, 1.7, or 1.6 <b>Default:</b> RELEASE=1.6
,RTOKEN=rtoken addr	rtoken addr: A-type address or register (2) - (12)
,STATUS=NONE ,STATUS=EVERDOM ,STATUS=WRITEONLY ,STATUS=ACCESS	Default: STATUS=NONE

,TAPELBL=BLP ,TAPELBL=NL

,USERID='userid' ,USERID=userid addr	<i>userid</i> : 1- to 8-character user ID <i>userid addr</i> : A-type address or register (2) - (12)
,UTOKEN=token addr	token addr: A-type address or register (2) - (12)
,MF=S	

The parameters are explained as follows:

#### ,ACCLVL=access level addr

#### ,ACCLVL=(access level addr,parm list addr)

specifies the tape-label access-level information for the z/OS tape-label functions. The access level pointed to by the specified address is a 1-byte length field, containing the value (0-8) of the length of the following data, followed by an 8-character string that will be passed to the RACHECK installation-exit routines. The optional parameter list pointed to by the specified address contains additional information to be passed to the RACHECK installation-exit routines. RACF does not inspect or modify this information.

**On z/VM,** the address must point to a 1-byte length field, followed by the parameter list. Note that the parameter list must not contain any addresses.

#### ,ACEE=acee addr

specifies the address of the ACEE to be used during RACF authorization-check processing.

If no ACEE is specified, RACF uses the TASK ACEE pointer (TCBSENV) in the extended task control block (TCB). Otherwise, or if the TASK ACEE pointer is zero, RACF uses the main ACEE for the address space. The main ACEE is pointed to by the ASXBSENV field of the address-space extension block.

**On z/VM,** the ACEE used should have been created as the result of an earlier RACROUTE invocation (for example, REQUEST=VERIFY,ENVIR=CREATE).

When RACF is installed, the caller of RACROUTE REQUEST=AUTH must have at least UPDATE authority to the ICHCONN profile in the FACILITY class to use the USERID and ACEE keywords. For details on the ICHCONN profile, see *z/VM: RACF Security Server Security Administrator's Guide*.

#### ,APPL='applname'

#### ,APPL=applname addr

specifies the name of the application requesting authorization checking. The *application name* is not used for the authorization checking process but is made available to the installation exit routine or routines called by the RACROUTE REQUEST=AUTH routine. If the address is specified, the address must point to an 8-byte field containing the application name, left-justified and padded with blanks.

#### ,ATTR=READ ,ATTR=UPDATE ,ATTR=CONTROL ,ATTR=ALTER

#### ,ATTR=reg

specifies the level of authority requested. RACF checks the resource profile protecting the resource identified by the ENTITY and CLASS keywords. The values have the following hierarchical order:

READ

#### UPDATE

#### CONTROL

### ALTER.

That is, if a user has update authority and ATTR=READ is specified, RACF returns a return code of 0. If ATTR=CONTROL, RACF returns a return code of 8.

If a register is specified, the register must contain one of the following codes in the low-order byte of the register:

X'02' READ X'04' UPDATE X'08' CONTROL X'80' ALTER.

The default is ATTR=READ.

#### ,CLASS='class name'

### ,CLASS=class name addr

specifies that RACF authorization checking is to be performed for a resource of the specified class. The address must point to a 1-byte field indicating the length of the class name, followed by the class name.

The specified class must be defined in the RACF class descriptor table, and must be active for this request to be processed. In addition, if the class descriptor table specifies that RACLIST is required, the SETROPTS RACLIST option must be active for the class.

## ,DSTYPE=N ,DSTYPE=V ,DSTYPE=M

## ,DSTYPE=T

specifies the type of data set associated with the request:

### Ν

for non-VSAM

۷

for VSAM

Μ

for model profile

Т

for tape.

If DSTYPE=T is specified and tape data-set protection is not active, the processing is the same as for RACROUTE REQUEST=AUTH CLASS=TAPEVOL.

DSTYPE should be specified only for CLASS=DATASET.

**On z/VM,** data sets may exist on OS or DOS minidisks or on tape volumes, but the z/VM operating system does not use RACROUTE to provide security for these data sets.

```
,ENTITY=resource name addr
,ENTITY=(resource name addr)
,ENTITYX=extended resource name addr
,ENTITYX=(extended resource name addr)
specifies the resource address.
```

#### **Consideration:**

IBM recommends that you use ENTITYX rather than ENTITY. With ENTITY, the entity name you pass to RACF must be in a buffer, the size of which is determined by the length in the RACF class-descriptor table (CDT). If the maximum length of a class-descriptor entity increases in the future, you must modify your program to use a larger buffer. By using ENTITYX, you avoid this possible problem because you remove the CDT dependency from your program.

For the ENTITY keyword, the resource name is a 44-byte DASD data-set name for CLASS=DATASET, or a 6-byte volume serial number for CLASS=DASDVOL or CLASS=TAPEVOL. The length of all other resource names is determined from the class-descriptor tables.

- ENTITY=*resource name addr* or ENTITY=(*resource name addr*) specifies that RACF authorization checking is to be performed for the resource whose name is pointed to by the specified address. The name must be left-justified in the field and padded with blanks.
- ENTITYX=*extended resource address* or ENTITYX=(*extended resource address*) specifies the address of a structure that consists of two 2-byte length fields, followed by the entity name.
  - The first 2-byte field specifies a buffer length, which can be from 0 to 255 bytes. This length field refers to the length of the buffer that contains the entity name; it does not include the length of either length field.
  - The second 2-byte field specifies the actual length of the entity name. This length field includes the length of the actual name without any trailing blanks; it does not include the length of either length field.

These two length fields can be used in several different ways:

- If you know the length of the entity name, you can specify 0 in the first field and the length of the entity name in the second field. When you specify the second field, note that each byte counts. This means the entity name that you specify must match exactly the entity name on the RACF database.
- If you choose to place the entity name in a buffer area, specify the length of the buffer in the first field. For the second field, do one of the following:
  - If you know the length of the entity name, specify the length in the second field. The length of the first field can be from 0 to 255, but *must* be equal to or greater than the length of the second field.
  - If you do not know the length of the entity name, specify 0 in the second field, and RACF will count the number of characters in the entity name.

To use this keyword, you must also specify RELEASE=1.9 or later.

#### ,FILESEQ=number

#### ,FILESEQ=reg

specifies the file-sequence number of a tape data set on a tape volume or within a tape-volume set. The value must be in the range 1 - 9999. If a register is specified, it must contain the file-sequence number in the low-order halfword.

If CLASS=DATASET and DSTYPE=T are not specified, FILESEQ is ignored.

**On z/VM,** the z/VM operating system does not use RACROUTE to provide security for tape volumes; however, you may have installed on z/VM a tape-management product that does use RACROUTE.

# ,GENERIC=YES

#### ,GENERIC=ASIS

specifies whether the resource name is to be treated as a generic profile name. GENERIC is ignored if the GENCMD option on the RACF SETROPTS command is not specified for the class (see <u>z/VM: RACF</u> <u>Security Server Command Language Reference</u>).

This keyword is designed primarily for use by RACF commands.

#### YES

The resource name is considered a generic profile name, even if it does not contain a generic character: an asterisk (\*), a percent sign (%), or, for general-resource classes, an ampersand sign (&).

#### ASIS

The resource name is considered generic if it contains a generic character: an asterisk (\*), a percent sign (%), or, for general-resource classes, an ampersand sign (&).

### ,GROUPID='groupid'

#### ,GROUPID=groupid address

specifies the group ID that RACF uses to perform third-party authorization checking. This is an 8-character field, left-justified, and padded to the right with blanks.

If the calling program wants a third-party authorization check performed on the group ID rather than the user ID, the USERID keyword must be specified as \*NONE\*. That is, when the caller invokes third-party authorization checking, RACF verifies the authority of the group ID to the requested resource; RACF disregards the group ID associated with the ACEE of the caller.

#### ,INSTLN=parm list addr

specifies the address of an area that is to contain parameter information meaningful to the RACHECK installation exit routine. This information is passed to the installation exit routine when it is given control by RACROUTE REQUEST=AUTH.

The INSTLN parameter can be used by an application program acting as a resource manager that needs to pass information to the RACHECK installation exit routine.

The address must point to a 1-byte length field, followed by the parameter list. The parameter list must not contain any addresses.

#### ,LOG=ASIS

## ,LOG=NOFAIL

#### ,LOG=NONE

#### ,LOG=NOSTAT

specifies the types of access attempts to be recorded on the SMF DATA file for z/VM:

#### ASIS

RACF records the event in the manner specified in the profile that protects the resource, or by other methods such as a SETROPTS option.

#### NOFAIL

If the authorization check fails, the attempt is not recorded. If the authorization check succeeds, the attempt is recorded as in ASIS.

#### NONE

The attempt is not recorded.

#### NOSTAT

The attempt is not recorded. No logging occurs and no resource statistics (including messages and SMF records) are updated.

#### ,LOGSTR=logstr addr

specifies a variable-length data string consisting of a 1-byte, binary length field followed by character data that is to be included in the RACF SMF process records. The character data can be 0 to 255 bytes long. The RACF report writer includes LOGSTR data on the process reports.

To use this keyword, you must also specify RELEASE=1.9 or a later release number.

#### ,OLDVOL=old vol addr

specifies a volume serial number:

- · For CLASS=DATASET, within the same multivolume data set specified by VOLSER=
- For CLASS=TAPEVOL, within the same tape volume specified by ENTITY=.

RACF authorization checking verifies that the OLDVOL specified is part of the same multivolume data set or tape-volume set. RACF authorization checking will not look at global access table entries when the OLDVOL parameter is specified.

The specified address points to the field that contains the volume serial number padded to the right with blanks, if necessary, to make 6 characters.

**On z/VM,** data sets may exist on OS or DOS minidisks or on tape volumes, but the z/VM operating system does not use RACROUTE to provide security for these data sets.

#### ,RACFIND=YES ,RACFIND=NO

indicates whether the resource is meant to be protected by a discrete profile. The RACF processing and the possible return codes are given in Table 3 on page 42.

**Note:** In all cases, a return code of X'OC' is also possible if the OLDVOL specified was not part of the multivolume data set defined by VOLSER, or if it was not part of the same tape volume defined by ENTITY.

Operand	Generic Profile Checking Inactive	Generic Profile Checking Active
RACFIND=YES	Look for discrete profile; if found, exit with return code 00 or 08. If no discrete profile is found, exit with return code 08.	Look for discrete profile; if found, exit with return code 00 or 08. Look for generic profile; if found, exit with return code 00 or 08. Exit with return code 08 if neither a discrete nor a generic profile is found.
RACFIND=NO	No checking. Exit with return code 04.	Look for generic profile; if found, exit with return code 00 or 08. If not found, exit with return code 04.
RACFIND not specified	Look for discrete profile; if found, exit with return code 00 or 08. If no discrete profile is found, exit with return code 04.	Look for discrete profile; if found, exit with return code 00 or 08. Look for generic profile; if found, exit with return code 00 or 08. Exit with return code 04 if neither a discrete nor a generic profile is found.

Table 3. Types of Profile Checking Performed by RACROUTE REQUEST=AUTH

### ,RECVR=recvr addr

specifies the address of the user ID that has the authority to access the resource if a resource profile does not exist to protect it. The field is 8 bytes, left-justified and padded to the right with blanks.

To use this keyword, you must also specify RELEASE=1.9 or a later release number.

### ,RELEASE=number

specifies the RACF release level of the parameter list to be generated by this macro.

**Note:** RELEASE=1.10 is not supported on the RACROUTE REQUEST=AUTH macro. Invocations of this macro must specify RELEASE=1.9.2 or lower.

To use the parameters associated with a release, you must specify the number of that release or a later release number. If you specify an earlier release level, the parameter is not accepted by macro processing, and an error message is issued at assembly time.

The default is RELEASE=1.6.

### ,RTOKEN=rtoken addr

specifies the address of the RTOKEN of a unit of work. The first byte contains the length of the RTOKEN, followed by the UTOKEN of the creator of the resource. See the explanation of UTOKEN.

To use this keyword, you must also specify RELEASE=1.9 or later.

#### ,STATUS=NONE ,STATUS=EVERDOM ,STATUS=WRITEONLY ,STATUS=ACCESS

specifies the type of status required.

### NONE

No STATUS= functions have been requested.

#### EVERDOM

Security-label authorization checking includes a check to see whether the user has a security label, other than that of this job or logon session, that could *ever* dominate that of the current object. This is done primarily so that message security can determine what to do with the messages that cannot currently be shown to the user. For example, if the user does not have a security label that can ever dominate that of the message, the message may be deleted. There are no restrictions on the CLASS parameter. Be aware that choosing this option increases processing time. The default is that security-label authorization checking occurs with the security label of the current job or logon session.

#### WRITEONLY

The request is for output only in a class that also allows read or write functions. No reading is to be done.

#### ACCESS

The request is simply to return the user's highest current access to the resource specified. Upon successful completion, the user's access is returned in the RACF reason code. No auditing is done for this request.

**Note:** If the ATTR= keyword is specified along with STATUS=ACCESS, the ATTR= keyword will be ignored.

## ,TAPELBL=STD

# ,TAPELBL=BLP

## ,TAPELBL=NL

specifies the type of tape-label processing to be done:

#### STD

IBM or ANSI standard labels

### BLP

Bypass label processing

### NL

Non-labeled tapes.

For TAPELBL=BLP, the user must have the requested authority to the profile ICHBLP in the generalresource class FACILITY. For more information about using the ICHBLP profile on z/OS, see <u>z/VM</u>: RACF Security Server Security Administrator's Guide.

On z/OS for TAPELBL=NL or BLP, data management routines will not allow the user to protect volumes with volume serial number in the format "*Lnnnnn*."

This parameter is primarily intended for use by data-management routines to indicate the label type from the LABEL keyword on the JCL statement.

This parameter is valid for CLASS=DATASET and DSTYPE=T, or CLASS=TAPEVOL.

**On z/VM,** the z/VM operating system does not use RACROUTE to provide security for tape volumes; however, you may have installed on z/VM a tape-management product that does use RACROUTE.

#### ,USERID='userid'

#### ,USERID=userid address

specifies the userID that RACF uses to perform third-party authorization checking. This is an 8-character field that is left-justified and padded to the right with blanks.

If USERID is specified when the caller invokes RACROUTE REQUEST=AUTH, RACF verifies that user's authority to the given entity; RACF disregards the user ID associated with the ACEE of the caller.

**Note:** If the calling program does not specify the GROUPID keyword, the internal RACROUTE REQUEST=VERIFY function uses the default group associated with the specified user ID.

When RACF is installed, the caller of RACROUTE REQUEST=AUTH must have at least UPDATE authority to the ICHCONN profile in the FACILITY class to use the USERID and ACEE keywords. For details on the ICHCONN profile, see *z/VM: RACF Security Server Security Administrator's Guide*.

#### ,UTOKEN=token addr

specifies the address of the UTOKEN of the user for whom RACF will perform third-party authorization checking. The first byte contains the length of the UTOKEN, and the second byte contains the version number.

If UTOKEN is specified when the caller invokes RACROUTE REQUEST=AUTH, RACF verifies that user's authority to the given entity; RACF disregards the user ID associated with the ACEE of the caller.

To use this keyword, you must also specify RELEASE=1.9 or a later release number.

#### ,VOLSER=vol addr

specifies the volume serial number, as follows:

- For non-VSAM DASD data sets and tape data sets, this is the volume serial number of the volume on which the data set resides.
- For VSAM DASD data sets, this is the volume serial number of the catalog controlling the data set.

The volume serial number is optional if DSTYPE=M is specified; it is ignored if the profile name is generic.

The field pointed to by the specified address contains the volume serial number, padded to the right with blanks if necessary to make six characters. VOLSER= is only valid (and must be supplied) with CLASS=DATASET, (unless DSTYPE=M is specified) when ENTITY or ENTITYX is also coded.

**On z/VM,** data sets may exist on OS or DOS minidisks or on tape volumes, but the z/VM operating system does not use RACROUTE to provide security for these data sets.

#### ,MF=S

specifies the standard form of the RACROUTE REQUEST=AUTH macro instruction.

### **Return Codes and Reason Codes**

When you execute the macro, space for the RACF return code and reason code is reserved in the first two words of the RACROUTE parameter list. You can access them using the ICHSAFP mapping macro by loading the ICHSAFP pointer with the label that you specified on the list form of the macro. When control is returned, register 15 contains the SAF return code.

**Note:** Some RACROUTE parameter errors result in a RACF abend. On z/VM, these abends are simulated by RACF return and reason codes. For RACROUTE REQUEST=AUTH, RACF return code 282 corresponds to a RACF abend that is documented in <u>z/VM: RACF Security Server Messages and Codes</u>. The reason code also reflects the abend reason code.

#### Note:

All return and reason codes are shown in hexadecimal.

#### SAF Return Code Meaning

00

RACROUTE REQUEST=AUTH completed successfully.

#### RACF Return Code Meaning

00

The user is authorized by RACF to obtain use of a RACF-protected resource.

#### Reason Code Meaning

#### 00

Indicates a normal completion.

#### 04

Indicates the warning status of the resource was requested by the RACROUTE REQUEST=AUTH issuer's setting bit X'10' at offset 12 decimal in the request-specific portion of the RACROUTE REQUEST=AUTH parameter list with the resource in warning mode. The request-specific portion of the RACROUTE REQUEST=AUTH parameter list follows the RACROUTE parameter list (ICHSAFP) and is mapped by mapping macro, ICHACHKL.

#### 10

When CLASS=TAPEVOL, indicates the TAPEVOL profile contains a TVTOC.

#### 20

When CLASS=TAPEVOL, indicates that the TAPEVOL profile can contain a TVTOC, but currently does not (for a scratch pool volume).

### 24

When CLASS=TAPEVOL, indicates that the TAPEVOL profile does not contain a TVTOC.

### 14

Requested function with STATUS=ACCESS specified has completed successfully. The user's highest access to the specified resource is indicated by one of the following reason codes:

### **Reason Code**

### Meaning

#### 00

The user has no access.

#### 04

The user has READ authority.

### 08

The user has UPDATE authority.

### **0C**

The user has CONTROL authority.

### 10

The user has ALTER authority.

### 04

Requested function could not be completed. No RACF decision.

## **RACF Return Code**

## Meaning

#### 00

No security decision could be made.

#### Reason Code Meaning

### mea

00

One of the following has occurred:

- RACF is not installed
- Specified requester, subsystem, or class is not in the RACF router table
- Specified class is not in the RACF class descriptor table.

#### 04

The specified resource is not protected by RACF.

#### Reason Code Meaning

#### 00

One of the following has occurred:

- There is no RACF profile protecting the resource
- RACF is not active
- Specified class is not active
- Specified class requires SETROPTS RACLIST option to be active and it is not.

#### 582

Reserved.

#### 08

Requested function has failed.

#### RACF Return Code Meaning

#### 80

The user is not authorized by RACF to obtain use of the specified RACF-protected resource.

#### Reason Code Meaning

#### Mean

00

Indicates a normal completion.

#### 08

Indicates DSTYPE=T or CLASS=TAPEVOL was specified and the user is not authorized to use the specified volume.

### **0C**

Indicates the user is not authorized to use the data set.

### 10

Indicates DSTYPE=T or CLASS=TAPEVOL was specified and the user is not authorized to specify TAPELBL=(,BLP).

### 14

Indicates the user is not authorized to open a noncataloged data set.

### 18

Indicates the user is not authorized to issue RACROUTE REQUEST=AUTH when system is in tranquil state (MLQUIET).

### 20

The user's security label does not dominate that of the resource; it fails SECLABEL authorization checking.

### 24

The user's security label can never dominate that of the resource.

### 28

The resource must have a security label, but does not have one.

### 0C

The OLDVOL specified was not part of the multivolume data set defined by VOLSER, or it was not part of the same tape volume defined by ENTITY.

### 10

RACROUTE REQUEST=VERIFY was issued by a third party, and RACROUTE REQUEST=AUTH failed.

# Reason Code

# Meaning

### XXXX

Refer to <u>"RACROUTE REQUEST=VERIFY: Identify and Verify a RACF-Defined User" on page</u> <u>162</u> for the explanation of this reason code. Under SAF return code X'08', see RACF return code XXXX. 64

Indicates that the CHECK subparameter of the RELEASE keyword was specified on the execute form of the RACROUTE REQUEST=AUTH macro; however, the list form of the macro does not have the same RELEASE parameter. Macro processing terminates.

## **CDT Default Return Codes and Reason Codes**

Normally, if a resource profile is not found, the function returns a return code of 4. However, beginning with RACF 1.9, if a resource profile is not found, *but* a default return-code keyword is specified in the CDT for the class specified on the RACROUTE REQUEST=AUTH, the function returns that specified return code.

When a default return code of other than 4 is specified for a class in the CDT, that specified return code is returned and the reason code is incremented by hexadecimal 200.

## Example

**Operation:** Perform third-party RACF authorization checking, using the standard form, for a minidisk with a 4-character virtual address on a z/VM system. RACF does not allow the first character of a 4-character virtual address to be zero (0). For example, RACF allows SMITH.191, SMITH.1234, and SMITH.002, but not SMITH.0191. Use the following RACROUTE request to request an authority check on Smith's A-disk, which on a z/VM system would have a virtual address of 0191.

```
RACROUTE REQUEST=AUTH,CLASS=CLASSNL,ENTITY=ENTITYNA,
RELEASE=1.9.2,MF=S,WORKA=WORK,ATTR=READ,
                                                                      X
X
          USERID=IBMUSER
                CL39'SMITH.191'
ENTITYNA
           DC
                                        * entity
CLASSNL
           DC
                XL1'07'
                                        * class name length
                CL8'VMMDISK'
CLASSN
           DC
                                        * class name
IBMUSER
                                        * requesting user ID
           DC
                CL8'SUE'
                                        * ensure doubleword alignment
           DS
                0D
WORK
           DS
                CL512
                                        * storage for macro expansion
```

For further details on how to protect z/VM minidisks, see the <u>z/VM: RACF Security Server Security</u> Administrator's Guide.

# **RACROUTE REQUEST=AUTH (List Form)**

The list form of the RACROUTE REQUEST=AUTH macro is written as follows. Refer to the Standard Form of the RACROUTE REQUEST=AUTH macro to determine additional parameters that are required by the time the RACROUTE service is invoked using the Execute form of the macro.

пате	<i>name</i> : Symbol. Begin <i>name</i> in column 1.
L	One or more blanks must precede RACROUTE.
RACROUTE	
<b>_</b>	One or more blanks must follow RACROUTE.
REQUEST=AUTH	
,ACCLVL=access level addr	access level addr: A-type address

## **RACROUTE REQUEST=AUTH (List Form)**

,ACEE=acee addr	acee addr: A-type address
,APPL='applname' ,APPL=applname addr	<i>applname</i> : 1- to 8-character name <i>applname addr</i> : A-type address
,ATTR=READ ,ATTR=UPDATE ,ATTR=CONTROL ,ATTR=ALTER	<b>Default:</b> ATTR=READ
,CLASS='class name'	class name: 1- to 8-character name
,CLASS=class name addr	class name addr: A-type address
,DSTYPE=N ,DSTYPE=V ,DSTYPE=M	<b>Default:</b> DSTYPE=N
,DSTYPE=T	
,00111 2-1	
,ENTITY=(resource name addr)	resource name addr: A-type address
,ENTITYX=extended resource name addr	extended resource name addr: A-type address
,FILESEQ=number	number: 1-9999
,GENERIC=YES	
,GENERIC=ASIS	Default: GENERIC=ASIS
,GROUPID='groupid'	groupid: 1- to 8-character group ID
,GROUPID=groupid addr	groupid addr: A-type address
,INSTLN=parm list addr	parm list addr: A-type address
,LOG=ASIS ,LOG=NOFAIL ,LOG=NONE ,LOG=NOSTAT	Default: LOG=ASIS

,LOGSTR=logstr addr	<i>logstr addr</i> : A-type address
,OLDVOL=old vol addr	old vol addr: A-type address
,RACFIND=YES ,RACFIND=NO	
,RECVR= <i>recvr</i> addr	<i>recvr addr</i> : A-type address
,RELEASE=number	<i>number</i> : See Standard Form <b>Default:</b> RELEASE=1.6
,RTOKEN=rtoken addr	rtoken addr: A-type address
,STATUS=NONE ,STATUS=EVERDOM ,STATUS=WRITEONLY ,STATUS=ACCESS	Default: STATUS=NONE
,TAPELBL=STD ,TAPELBL=BLP ,TAPELBL=NL	<b>Default:</b> TAPELBL=STD
,USERID='userid'	userid: 1- to 8-character user ID
,USERID=userid addr	userid addr: A-type address
,UTOKEN=token addr	token addr: A-type address
,VOLSER=vol addr	<i>vol addr</i> : A-type address
	<b>Note:</b> VOLSER is required on either the list or the execute form of the macro for CLASS=DATASET and DSTYPE not equal to M when a discrete profile name is used.
,MF=L	

The parameters are explained under the standard form of the RACROUTE REQUEST=AUTH macro with the following exception:

#### ,MF=L

specifies the list form of the RACROUTE REQUEST=AUTH macro instruction.

# **RACROUTE REQUEST=AUTH (Execute Form)**

The execute form of the RACROUTE REQUEST=AUTH macro is written as follows. Refer to the Standard Form of the RACROUTE REQUEST=AUTH macro to determine additional parameters that are required by the time the RACROUTE service is invoked using the Execute form of the macro.

name	name: Symbol. Begin name in column 1.
L RACROUTE	One or more blanks must precede RACROUTE.
	One or more blanks must follow RACROUTE.
REQUEST=AUTH	
,ACCLVL=access level addr	access level addr: Rx-type address or register (2) - (12)
,ACEE=acee addr	<i>acee addr</i> : Rx-type address or register (2) - (12)
,APPL=applname addr	applname addr: Rx-type address or register (2) - (12)
,ATTR=READ ,ATTR=UPDATE ,ATTR=CONTROL ,ATTR=ALTER	
,ATTR=reg	<i>reg</i> : Register (2) - (12)
,CLASS=class name addr	class name addr: Rx-type address or register (2) - (12)
,DSTYPE=N ,DSTYPE=V ,DSTYPE=M ,DSTYPE=T	

,ENTITY=(resource name addr) resource name addr: Rx-type address or register (2) - (12)

,ENTITYX=extended resource name addr	<i>extended resource name addr</i> : Rx-type address or register (2) - (12)
,FILESEQ=number ,FILESEQ=reg	<i>number</i> : 1-9999 <i>reg</i> : Register (2) - (12)
,GENERIC=YES ,GENERIC=ASIS	
,GROUPID=groupid addr	groupid addr: Rx-type address or register (2) - (12)
,INSTLN=parm list addr	parm list addr: Rx-type address or register (2) - (12)
,LOG=ASIS ,LOG=NOFAIL ,LOG=NONE ,LOG=NOSTAT	
,LOGSTR= <i>logstr</i> addr	<i>logstr addr</i> : Rx-type address or register (2) - (12)
,LOGSTR=logstr addr ,OLDVOL=old vol addr	<i>logstr addr</i> : Rx-type address or register (2) - (12) <i>old vol addr</i> : Rx-type address or register (2) - (12)
,OLDVOL= <i>old vol addr</i> ,RACFIND=YES	
,OLDVOL=old vol addr ,RACFIND=YES ,RACFIND=NO	old vol addr: Rx-type address or register (2) - (12)
,OLDVOL=old vol addr ,RACFIND=YES ,RACFIND=NO ,RECVR=recvr addr ,RELEASE=number ,RELEASE=(,CHECK)	old vol addr: Rx-type address or register (2) - (12) recvr addr: Rx-type address or register (2) - (12) number: See Standard Form

,STATUS=WRITEONLY ,STATUS=ACCESS

,TAPELBL=STD ,TAPELBL=BLP ,TAPELBL=NL	
,USERID=userid addr	userid addr: Rx-type address or register (2) - (12)
,UTOKEN=token addr	token addr: Rx-type address or register (2) - (12)
,VOLSER=vol addr	<i>vol addr</i> : Rx-type address or register (2) - (12) <b>Note:</b> VOLSER is required on either the list or the execute form of the macro for CLASS=DATASET and DSTYPE not equal to M when a discrete profile name is used.
,MF=(E,ctrl addr)	<i>ctrl addr</i> : Rx-type address, or register (1) or (2) - (12)

The parameters are explained under the standard form of the RACROUTE REQUEST=AUTH macro with the following exceptions:

### ,RELEASE=number ,RELEASE=(,CHECK) ,RELEASE=(number,CHECK)

specifies the RACF release level of the parameter list to be generated by this macro.

**Note:** RELEASE=1.10 is not supported on the RACROUTE REQUEST=AUTH macro. Invocations of this macro must specify RELEASE=1.9.2 or lower.

To use the parameters associated with a release, you must specify the release number of that release or a later release number. If you specify an earlier release level, the parameter is not accepted by macro processing, and an error message is issued at assembly time.

When you specify the RELEASE keyword, checking is done at assembly time. Compatibility between the list and execute forms of the RACROUTE REQUEST=AUTH macro will be validated at execution time if you specify the CHECK subparameter on the execute form of the macro.

The size of the list form expansion must be large enough to accommodate all parameters defined by the RELEASE keyword on the execute form of the macro. Otherwise, when CHECK processing is requested, the execute form of the macro is not done, and a return code of X'64' is returned.

The default is RELEASE=1.6.

#### ,MF=(E,ctrl addr)

specifies the execute form of the RACROUTE REQUEST=AUTH macro instruction.

# **RACROUTE REQUEST=AUTH (Modify Form)**

The modify form of the RACROUTE REQUEST=AUTH macro is written as follows. Refer to the Standard Form of the RACROUTE REQUEST=AUTH macro to determine additional parameters that are required by the time the RACROUTE service is invoked using the Execute form of the macro.

пате	name: Symbol. Begin name in column 1.
RACROUTE	One or more blanks must precede RACROUTE.
ц.	One or more blanks must follow RACROUTE.
REQUEST=AUTH	
,ACCLVL=access level addr	access level addr: Rx-type address or register (2) - (12)
,ACEE=acee addr	acee addr: Rx-type address or register (2) - (12)
,APPL=applname addr	<i>applname addr</i> : Rx-type address or register (2) - (12)
,ATTR=READ ,ATTR=UPDATE ,ATTR=CONTROL ,ATTR=ALTER ,ATTR=reg	<i>reg</i> : Register (2) - (12)
,CLASS=class name addr	<i>class name addr</i> : Rx-type address or register (2) - (12)
,DSTYPE=N ,DSTYPE=V ,DSTYPE=M ,DSTYPE=T	
,ENTITY=(resource name addr) ,ENTITYX=extended resource name addr	<i>resource name addr</i> : Rx-type address or register (2) - (12) <i>extended resource name addr</i> : Rx-type address or register (2) - (12)

## **RACROUTE REQUEST=AUTH (Modify Form)**

,FILESEQ=number	number: 1-9999
,FILESEQ=reg	<i>reg</i> : Register (2) - (12)
,GENERIC=YES	
,GENERIC=ASIS	
,GROUPID=groupid addr	groupid addr: Rx-type address or register (2) - (12)
,INSTLN=parm list addr	parm list addr: Rx-type address or register (2) - (12)
,LOG=ASIS	
,LOG=NOFAIL	
,LOG=NONE	
,LOG=NOSTAT	
,LOGSTR=logstr addr	<i>logstr addr</i> : Rx-type address or register (2) - (12)
,OLDVOL=old vol addr	old vol addr: Rx-type address or register (2) - (12)
,	
,RACFIND=YES	
,RACFIND=NO	
,RECVR=recvr addr	<i>recvr addr</i> : Rx-type address or register (2) - (12)
,RELEASE=number	number: See Standard Form
,RELEASE=(,CHECK)	Default: RELEASE=1.6
,RELEASE=(number,CHECK)	
,RTOKEN=rtoken addr	<i>rtoken addr</i> : Rx-type address or register (2) - (12)
,STATUS=NONE	
,STATUS=EVERDOM	
,STATUS=WRITEONLY	
,STATUS=ACCESS	
,TAPELBL=STD	

,TAPELBL=BLP

,TAPELBL=NL

,USERID=userid addr	userid addr: Rx-type address or register (2) - (12)
,UTOKEN=token addr	token addr: Rx-type address or register (2) - (12)
,VOLSER=vol addr	<i>vol addr</i> : Rx-type address or register (2) - (12) <b>Note:</b> VOLSER is required on either the list or the execute form of the macro for CLASS=DATASET and DSTYPE not equal to M when a discrete profile name is used.
,MF=(M,ctrl addr)	<i>ctrl addr</i> : Rx-type address, or register (1) or (2) - (12)

The parameters are explained under the standard form of the RACROUTE REQUEST=AUTH macro with the following exceptions:

#### ,RELEASE=number ,RELEASE=(,CHECK) ,RELEASE=(number,CHECK)

specifies the RACF release level of the parameter list to be generated by this macro.

**Note:** RELEASE=1.10 is not supported on the RACROUTE REQUEST=AUTH macro. Invocations of this macro must specify RELEASE=1.9.2 or lower.

To use the parameters associated with a release, you must specify the release number of that release or a later release number. If you specify an earlier release level, the parameter is not accepted by macro processing, and an error message is issued at assembly time.

When you specify the RELEASE keyword, checking is done at assembly time. Compatibility between the list and execute forms of the RACROUTE REQUEST=AUTH macro will be validated at execution time if you specify the CHECK subparameter on the execute form of the macro.

The size of the list form expansion must be large enough to accommodate all parameters defined by the RELEASE keyword on the execute form of the macro. Otherwise, when CHECK processing is requested, the execute form of the macro is not done, and a return code of X'64' is returned.

The default is RELEASE=1.6.

#### ,MF=(M,ctrl addr)

specifies the modify form of the RACROUTE REQUEST=AUTH macro instruction.

# RACROUTE REQUEST=DEFINE: Define, Modify, Rename, or Delete a Resource for RACF

The RACROUTE REQUEST=DEFINE macro defines, modifies, renames, or deletes resource profiles for RACF. You can also use it for special cases of authorization checking. RACF uses the resulting profiles to perform authorization checking when a user requests access to a RACF-protected resource.

The RACDEF preprocessing and postprocessing exit routines can change or add the RACROUTE REQUEST=DEFINE parameters OWNER, LEVEL, UACC, or AUDIT.

When RACF is installed, the caller of RACROUTE REQUEST=DEFINE must have at least UPDATE authority to the ICHCONN profile in the FACILITY class. For details on the ICHCONN profile, see <u>"Authorization to Issue RACROUTE Requests" on page 12</u>.

# **RACROUTE REQUEST=DEFINE (Standard Form)**

The standard form of the RACROUTE REQUEST=DEFINE macro is written as follows. For a description of additional keywords that you can code and additional parameters that are required on the RACROUTE request, but that are not specific to this request type, see the standard form of the RACROUTE macro.

#### Note:

RACROUTE REQUEST=DEFINE requires an ACEE. For most applications, the system will have created an ACEE to represent the active user. However, for special cases where no ACEE exists, the invoker must create one before invoking RACROUTE REQUEST=DEFINE.

The most common way to create an ACEE is to issue a RACROUTE REQUEST=VERIFY, specifying ENVIR=CREATE. After all RACROUTE invocations are complete, the invoker should issue RACROUTE REQUEST=VERIFY with ENVIR=DELETE specified, to delete the ACEE previously created.

пате	name: Symbol. Begin name in column 1.
<b>ц</b>	One or more blanks must precede RACROUTE
RACROUTE	
<u>ц</u>	One or more blanks must follow RACROUTE.
REQUEST=DEFINE	
,ENTITY=profile name addr	profile name addr: A-type address or register (2) - (12)
,ENTITYX=extended profile name addr	extended profile name addr: A-type address or register (2) - (12)
,VOLSER=vol addr	<i>vol addr</i> : A-type address or register (2) - (12)
	<b>Note:</b> VOLSER is required for CLASS=DATASET and DSTYPE not equal to M when a discrete profile name is used.
,ACCLVL=access value addr	access value addr: A-type address or register (2) - (12)
,ACCLVL=(access value addr,parm list addr)	parm list addr: A-type address or register (2) - (12)
,ACEE=acee addr	acee addr: A-type address or register (2) - (12)
,AUDIT=NONE	<b>Note:</b> AUDIT is valid if TYPE=DEFINE is specified.
,AUDIT=audit value	audit value: ALL, SUCCESS, or FAILURES
,AUDIT=(audit value(access level),audit value(access level))	Default: AUDIT=READ
,AUDIT=reg	<i>reg</i> : register (2) - (12)

,CHKAUTH=YES ,CHKAUTH=NO	Default: CHKAUTH=NO
,CLASS='class name' ,CLASS=class name addr	<i>class name</i> : 1- to 8-character name. <i>class name addr</i> : A-type address or register (2) - (12) <b>Default:</b> CLASS=DATASET
,DATA=data addr	data addr: A-type address or register (2) - (12)
,DSTYPE=N ,DSTYPE=V ,DSTYPE=M ,DSTYPE=T	<b>Default:</b> DSTYPE=N
,ENVIR=VERIFY	Specifies that only verification is to be done.
	<b>Default:</b> Normal RACROUTE REQUEST=DEFINE processing
,ERASE=YES ,ERASE=NO	Default: ERASE=NO
,EXPDT=expir-date addr ,EXPDTX=extended expir-date addr	<i>expir-date addr</i> : A-type address or register (2) - (12) <i>extended expir-date addr</i> : A-type address or register (2) - (12)
,RETPD=retn-period addr	<i>retn-period addr</i> : A-type address or register (2) - (12) <b>Default:</b> See description of parameter.
,FILESEQ=number ,FILESEQ=reg	number: 1-9999 reg: Register (2) - (12)
,GENERIC=YES ,GENERIC=ASIS	Default: GENERIC=ASIS
,INSTLN=parm list addr	parm list addr: A-type address or register (2) - (12)
,LEVEL=number ,LEVEL=reg	<b>Default:</b> LEVEL=zero <i>reg</i> : Register (2) - (12)
,MCLASS='class name' ,MCLASS=class name addr	class name: 1- to 8-character name class name addr: A-type address or register (2) - (12)

# **Default:** MCLASS=DATASET

,MENTITY=entity addr ,MENTX=extended entity addr	<i>entity addr</i> : A-type address or register (2) - (12) <i>extended entity addr</i> : A-type address or register (2) - (12)
,MGENER=ASIS ,MGENER=YES	Default: MGENER=ASIS
,MGMTCLA=management type addr	management type addr: A-type address or register (2) - (12)
,MVOLSER=volser addr	<i>volser addr</i> : A-type address or register (2) - (12)
,NOTIFY=notify-id addr	notify-id addr: A-type address or register (2) - (12)
,OWNER=owner id addr	owner id addr: A-type address or register (2) - (12)
,RACFIND=YES ,RACFIND=NO	
,RELEASE=number	<i>number</i> : 1.9.2, 1.9, 1.8.1, 1.8, 1.7, or 1.6 <b>Default:</b> RELEASE=1.6
,RELEASE=number ,RESOWN=resource owner addr	
	Default: RELEASE=1.6
,RESOWN=resource owner addr	<b>Default:</b> RELEASE=1.6 <i>resource owner addr</i> : A-type address or register (2) - (12)
,RESOWN=resource owner addr ,SECLABL=addr	<b>Default:</b> RELEASE=1.6 <i>resource owner addr</i> : A-type address or register (2) - (12) <i>addr</i> : A-type address or register (2) - (12)
,RESOWN=resource owner addr ,SECLABL=addr ,SECLVL=addr	Default: RELEASE=1.6 resource owner addr: A-type address or register (2) - (12) addr: A-type address or register (2) - (12) addr: A-type address or register (2) - (12)
,RESOWN=resource owner addr ,SECLABL=addr ,SECLVL=addr ,STORCLA=storage class addr ,TAPELBL=STD ,TAPELBL=BLP	Default: RELEASE=1.6 resource owner addr: A-type address or register (2) - (12) addr: A-type address or register (2) - (12) addr: A-type address or register (2) - (12) storage class addr: A-type address or register (2) - (12)

,TYPE=DEFINE,NEWNAMX =extended new resource name addr	<i>extended new resource name addr</i> : A-type address or register (2) - (12)
,TYPE=ADDVOL,OLDVOL =old vol addr	old vol addr: A-type address or register (2) - (12)
,TYPE=CHGVOL,OLDVOL =old vol addr	
,TYPE=DELETE	
,UACC=ALTER	
,UACC=CONTROL	
,UACC=UPDATE	
,UACC=READ	
,UACC=NONE	
,UACC=reg	<i>reg</i> : Register (2) - (12)
,UNIT=unit addr	<i>unit addr</i> : A-type address or register (2) - (12)
,WARNING=YES	
,WARNING=NO	Default: WARNING=NO
	<b>Note:</b> WARNING is valid if TYPE=DEFINE is specified.

,MF=S

The parameters are explained as follows:

# ,ENTITY=profile name addr

# ,ENTITYX=extended profile name addr

specifies the address:

- ENTITY=*profile name addr* specifies the address of the name of the discrete or generic profile that is to be defined to, modified, or deleted from RACF. The profile name is a 44-byte DASD data-set name for CLASS=DATASET, or a 6-byte volume serial name for CLASS=DASDVOL or CLASS=TAPEVOL. The lengths of all other profile names are determined by the class-descriptor table. The name must be left-justified in the field and padded with blanks.
- ENTITYX=*extended profile name addr* specifies the address of a structure that consists of two 2-byte length fields, followed by the entity name.
  - The first 2-byte field specifies a buffer length which can be from 0 to 255 bytes. This length field refers to the length of the buffer that contains the entity name; it does not include the length of either length field.
  - The second 2-byte field specifies the actual length of the entity name. This length field includes the length of the actual name without any trailing blanks; it does not include the length of either length field.

These two length fields can be used in several different ways:

- If you know the length of the entity name, you can specify 0 in the first field and the length of the entity name in the second field. When you specify the second field, note that each byte counts. This means the entity name that you specify must match exactly the entity name on the RACF database.
- If you choose to place the entity name in a buffer area, specify the length of the buffer in the first field. For the second field, do one of the following:
  - If you know the length of the entity name, specify the length in the second field. The length of the first field can be from 0 to 255, but *must* be equal to or greater than the length of the second field.
  - If you do not know the length of the entity name, specify 0 in the second field, and have RACF determine the number of characters in the entity name.

To use this keyword, you must also specify RELEASE=1.9 or a later release number.

# **Consideration:**

IBM recommends that you use ENTITYX rather than ENTITY. With ENTITY, the entity name you pass to RACF must be in a buffer, the size of which is determined by the length in the RACF class-descriptor table (CDT). If the maximum length of a class-descriptor entity increases in the future, you must modify your program to use a larger buffer. By using ENTITYX, you avoid this possible problem because you have removed the CDT dependency from your program.

# ,VOLSER=vol addr

specifies the address of the volume serial number:

- For TYPE=ADDVOL, of the new volume to be added to the definition of the data set
- For TYPE=ADDVOL and CLASS=TAPEVOL, of the new volume being added to the tape volume set identified by ENTITY or ENTITYX
- For TYPE=DEFINE and CLASS=DATASET, of the catalog (for a VSAM data set), or of the volume on which the data set resides (for a non-VSAM data set).

The volume serial number is optional if DSTYPE=M is specified; it is ignored if the profile name is generic.

The field pointed to by the specified address contains the volume serial number, padded to the right with blanks if necessary to make six characters.

z/On z/VM, data sets may exist on OS or DOS minidisks or on tape volumes, but the z/VM operating system does not use RACROUTE to provide security for these data sets.

# ,ACCLVL=access value addr

# ,ACCLVL=(access value addr,parm list addr)

specifies the tape-label access-level information for the z/OS tape-label functions. The address must point to a field containing a one-byte length field (with a value that can range from 0 to 8) followed by an 8-character string that will be passed to the RACDEF installation exit routines. The parameter list address points to a parameter list containing additional information to be passed to the RACDEF installation exit routines.

RACF does not check or modify this information.

# ,ACEE=acee addr

specifies the address of the ACEE to be used during RACROUTE REQUEST=DEFINE processing.

The ACEE should have been created as the result of a previous RACROUTE invocation (such as REQUEST=VERIFY,ENVIR=CREATE).

# ,AUDIT=NONE

#### ,AUDIT=audit value

# ,AUDIT=(audit value(access level),audit value(access level),. . .)

# ,AUDIT=reg

specifies the types of accesses and the access levels that are to be logged to the SMF data file.

For *audit value*, specify one of the following: ALL, SUCCESS, or FAILURES. You may optionally specify an *access level(access authority)* following each *audit value*.

Access Levels:

- READ logs access attempts at any level. READ is the default access-level value.
- UPDATE logs access attempts at the UPDATE, CONTROL, and ALTER levels.
- CONTROL logs access attempts at the CONTROL and ALTER levels.
- ALTER logs access attempts at the ALTER level only.

**Note:** For more information about specific audit values and access levels, see <u>z/VM: RACF Security</u> Server Command Language Reference.

RACF resolves combinations of conflicting specifications by using the most encompassing specification. Thus, in the case of the following:

ALL(UPDATE), FAILURES(READ)

RACF assumes SUCCESS(UPDATE), FAILURES(READ).

For compatibility with previous releases, register notation can also be specified as AUDIT=*reg* if the register is not given as a symbolic name; for example, ALL, SUCCESS, or FAILURES.

Logging is controlled separately for SUCCESS and FAILURES, and can also be suppressed or requested using the RACHECK postprocessing installation exit routine.

If a register is specified, its low-order byte must contain one of the following valid audit values:

Bit	-
Dit	Meaning
0	ALL
1	SUCCESS
2	FAILURES
3	NONE
4-5	Qualifier for

Qualifier for SUCCESS

6-7

**Qualifier for FAILURES** 

The qualifier codes are as follows:

# 00

READ

```
01
```

UPDATE

10

CONTROL

11

ALTER

Only one of bits 0 through 3 can be on. If ALL is specified, the two qualifier fields can be used to request different logging levels for successful and unsuccessful events.

**Note:** RACF does not check the validity of the audit type if it has been added or modified by the RACDEF preprocessing or postprocessing exit routine.

AUDIT is valid if TYPE=DEFINE is specified.

# ,CHKAUTH=YES ,CHKAUTH=NO

specifies whether or not an internal RACROUTE REQUEST=AUTH with ATTR=ALTER is to be done to verify that the user is authorized to perform the operation.

CHKAUTH=YES is valid when TYPE=DEFINE,NEWNAME or TYPE=DEFINE,NEWNAMX, or TYPE=DELETE is specified.

For DSTYPE=T, CHKAUTH=YES specifies that an internal RACROUTE REQUEST=AUTH with ATTR=UPDATE be done to verify that the user is authorized to define a data set (TYPE=DEFINE), delete a data set (TYPE=DELETE), or add a volume (TYPE=ADDVOL).

The default is CHKAUTH=NO.

# ,CLASS='class name'

# ,CLASS=class name addr

specifies that a profile is to be defined, modified, or deleted in the specified class. If an address is specified, the address must point to a one-byte length field followed by the class name (such as DATASET or TAPEVOL). The class name should be no longer than 8 characters.

# ,DATA=data addr

specifies the address of a field that contains up to 255 characters of installation-defined data to be placed in the profile. The data address must point to a field containing a one-byte length field (whose value can range from 0 to 255) followed by the actual installation-defined data.

DATA is valid if TYPE=DEFINE is specified.

# ,DSTYPE=N ,DSTYPE=V ,DSTYPE=M

# ,DSTYPE=T

specifies the type of data set associated with the request:

# Ν

for non-VSAM

# v

for VSAM

# Μ

for model profile

Т

for tape.

If DSTYPE=T is specified and tape data-set protection is not active, the processing is the same as for RACROUTE REQUEST=DEFINE, CLASS='TAPEVOL'.

Specify DSTYPE only when the value of CLASS is DATASET.

On z/VM, data sets may exist on OS or DOS minidisks or on tape volumes, but the z/VM operating system does not use RACROUTE to provide security for these data sets.

# ,ENVIR=VERIFY

specifies that no profile is to be created, but that the user's authority to define or rename the resource or profile is to be checked, along with any other authorization processing that is necessary.

If you specify ENVIR, you must also specify RELEASE=1.8.1 or a later release number.

Note: If you do not specify ENVIR=VERIFY, normal RACROUTE REQUEST=DEFINE processing occurs.

# ,ERASE=YES

# ,ERASE=NO

specifies whether the DASD data set, or the released space, is to be erased when it is deleted or part of its space is to be released for reuse.

If ERASE=YES is specified, the data set is erased when it is deleted or released for reuse.

If ERASE=NO is specified, the data set is not erased, deleted, or released.

The default is ERASE=NO.

Specify ERASE only for CLASS=DATASET.

Note: This parameter may be overridden by the RACF SETROPTS ERASE command.

**On z/VM,** data sets may exist on OS or DOS minidisks, but the z/VM operating system does not use RACROUTE to provide security for these data sets.

#### ,EXPDT=expir-date addr ,EXPDTX=extended expir-date addr ,RETPD=retn-period addr

specifies the address containing information about the expiration date or RACF security retention period of the data set.

- EXPDT=*expir-date addr* specifies the address of a 3-byte field containing the expiration date of the data set. The date is given in packed decimal form as YYDDDF, where YY is the year and DDD is the day number. The year must be in the range 00 through 99, and the date number must be in the range 1 through 366. Note that the year is treated as 19YY. To specify a year in the range 2000-2155, you must use EXPDTX instead of EXPDT. F allows the date to remain a positive integer when converted from packed decimal to hexadecimal. All fields are right-justified.
- EXPDTX=*extended expir-date addr* specifies the address of a 4-byte field that contains the address of the expiration date of the data set. The date is given in packed decimal form as CCYYDDDF, where CC is 00 for years in the range 1900-1999, 01 for years in the range 2000-2099, and 02 for years in the range 2100-2155. The year must be in the range 00 through 99. The day must be in the range 1 through 366. The combined CCYY value cannot specify a year greater than 2155, so 0255 is the maximum value that can be specified for the combined CCYY field. All fields are right-justified. F allows the date to remain a positive integer when converted from packed decimal to hexadecimal.

**Note:** Specifying 99365 or 99366 for YYDDD on EXPDT, or 0099365 or 0099366 for CCYYDDD on EXPDTX indicates an expiration date of NEVER EXPIRES. This means that an actual expiration date of 12/31/1999 cannot be specified using either of these keywords. Use the RETPD keyword with the appropriate value if the expiration date is desired.

• RETPD=*retn-period addr* specifies the address of a 2-byte binary field containing the number of days after which RACF protection for the data set expires. The value specified must be in the range 1 through 65533. To indicate that there is no expiration date, specify 65534.

If you do not specify any of these parameters, a default RACF security retention period is obtained from the RETPD keyword specified on an earlier RACF SETROPTS command.

These parameters are valid if CLASS=DATASET and DSTYPE=T.

**On z/VM,** the z/VM operating system does not use RACROUTE to provide security for tape volumes; however, you may have installed on z/VM a tape-management product that does use RACROUTE.

# ,FILESEQ=number

# ,FILESEQ=reg

specifies the file sequence number of a tape data set on a tape volume or within a tape-volume set. The *number* must be in the range 1 through 9999. If a register is specified, it must contain the file sequence number in the low-order halfword. If CLASS=DATASET and DSTYPE=T are not specified, FILESEQ is ignored.

**On z/VM,** the z/VM operating system does not use RACROUTE to provide security for tape volumes; however, you may have installed on z/VM a tape-management product that does use RACROUTE.

# ,GENERIC=YES ,GENERIC=ASIS

specifies whether the resource name is treated as a generic profile name. If GENERIC is specified with CLASS=DEFINE, NEWNAME, or NEWNAMX, GENERIC applies to both the old and new names. GENERIC is ignored if the GENCMD option on the RACF SETROPTS command is not specified for the class. See *z/VM: RACF Security Server Command Language Reference*.

This keyword is designed primarily for use by RACF commands.

#### YES

The resource name is considered a generic profile name, even if it does not contain a generic character: an asterisk (\*), a percent sign (%), or, for general resource classes, an ampersand sign (&).

# ASIS

The resource name is considered a generic if it contains a generic character: an asterisk (\*), a percent sign (%), or, for general resource classes, an ampersand sign (&).

# ,INSTLN=parm list addr

specifies the address of an area that is to contain parameter information meaningful to the RACDEF installation exit routines. This information is passed to the installation exit routines when they are given control from the RACROUTE REQUEST=DEFINE routine.

The INSTLN parameter can be used by an application program acting as a resource manager that needs to pass information to the RACROUTE REQUEST=DEFINE routine.

#### ,LEVEL=number

#### ,LEVEL=reg

specifies a level value for the profile. The level number must be a valid decimal number in the range 0 to 99. If a register is specified, its low-order byte must contain the binary representation of the number.

LEVEL is valid if TYPE=DEFINE is specified.

#### ,MCLASS='class name'

#### ,MCLASS=class name addr

specifies the class to which the profile defined by MENTITY= or MENTX= belongs. If an address is specified, the address must point to a 1-byte length field followed by the class name. The class name should be no longer than 8 characters. The default is MCLASS=DATASET.

#### ,MVOLSER=volser addr

specifies the address of the volume serial number of the volume associated with the profile in the MENTITY operand. The field pointed to by the specified address contains the volume serial number, padded to the right with blanks if necessary to make six characters.

If you specify MENTITY or MENTX and CLASS=DATASET, you must specify MVOLSER with the name of the VOLSER or with blanks.

If you specify with blanks, the discrete MENTITY or MENTX data-set profile name must be unique, meaning it has no duplicates on the database. In this case, RACF determines the correct MVOLSER.

**On z/VM,** data sets may exist on OS or DOS minidisks or on tape volumes, but the z/VM operating system does not use RACROUTE to provide security for these data sets.

# ,MENTITY=entity addr

#### ,MENTX=extended entity address

specifies the address of the name of the discrete or generic profile that is to be used:

• MENTITY=*entity addr* specifies the address of the name of the discrete or generic profile that is to be used as a model in defining the ENTITY or ENTITYX profile. The profile can belong to any class, as specified by the MCLASS parameter, and can be either a discrete or a generic profile.

MENTITY can be specified with TYPE=DEFINE but not with TYPE=DEFINE,NEWNAME=*new resource name addr*.

For data sets, the name is contained in a 44-byte field pointed to by the specified address. For general-resource classes, the length of the field is determined by the RACF class-descriptor table (CDT). The name is left-justified in the field and padded with blanks.

• MENTX=*extended entity address* specifies the address of the name of the discrete or generic profile that is to be used as a model from which to define the ENTITY or ENTITYX profile. The structure consists of two 2-byte length fields, followed by the entity name.

- The first 2-byte field specifies a buffer length that can be from 0 to 255 bytes. This length field refers to the length of the buffer that contains the entity name from which you are modeling; it does not include the length of either length field.
- The second 2-byte field specifies the actual length of the entity name from which you are modeling. This length field includes the length of the actual name without any trailing blanks; it does not include the length of either length field.

These two length fields can be used in several different ways:

- If you know the length of the entity name you are using as a model, you can specify 0 in the first field and the length of the entity name in the second field. When you specify the second field, note that each byte counts. This means the entity name that you specify will be used as a model, using the specified length.
- If you choose to place the entity name in a buffer area, specify the length of the buffer in the first field. For the second field, do one of the following:
  - If you know the length of the entity name you are using as a model, specify the length in the second field. The length of the first field can be from 0 to 255, but *must* be equal to or greater than the length of the second field.
  - If you do not know the length of the entity name you are using as a model, specify 0 in the second field, and have RACF determine the number of characters in the entity name.

To use this keyword, you must also specify RELEASE=1.9 or a later release number.

# **Consideration:**

IBM recommends that you use MENTX rather than MENTITY. With MENTITY, the entity name you pass to RACF must be in a buffer, the size of which is determined by the length in the RACF class-descriptor table. If the maximum length of a class-descriptor entity increases in the future, you must modify your program to use a larger buffer. By using MENTX, you avoid this possible problem, because you remove the CDT dependency from your program.

The profile can belong to any class, as specified by the MCLASS parameter, and can be either a discrete or generic profile. MENTX can be specified with TYPE=DEFINE, but not with TYPE=DEFINE,NEWNAME= or TYPE=DEFINE,NEWNAMX=.

# ,MGENER=ASIS

# ,MGENER=YES

specifies whether the profile name defined by MENTITY or MENTX is to be treated as a generic name.

# ASIS

The profile name is considered a generic if it contains a generic character: an asterisk (\*), a percent sign (%), or, for general resource classes, an ampersand sign (&).

# YES

The profile name is considered a generic, even if it does not contain a generic character: an asterisk (\*), a percent sign (%) or, for general resource classes, an ampersand sign (&).

MGENER is ignored if the GENCMD option on the RACF SETROPTS command is not specified for the class. See *z/VM: RACF Security Server Command Language Reference*.

# ,MGMTCLA=management type addr

specifies the address of a management class to which the resource owner must have authority. The address must point to an 8-byte field that contains a management-class name preceded by a halfword length. If you specify MGMTCLA, you must also specify TYPE=DEFINE, RESOWN, and RELEASE=1.8.1 or a later release number.

When MGMTCLA is specified, RACROUTE REQUEST=DEFINE processing invokes REQUEST=AUTH processing to verify that the RESOWNER is authorized to the management class.

#### ,NOTIFY=notify-id addr

specifies the address of an 8-byte area containing the user ID of the RACF-defined user who is to be notified when an unauthorized attempt to access the resource protected by this profile is detected.

# ,OWNER=owner id addr

specifies the address of a field containing the profile owner's ID. The owner's ID must be a valid (RACF-defined) user ID or group name. The address must point to an 8-byte field containing the owner's name, left-justified and padded with blanks.

OWNER is valid if TYPE=DEFINE is specified.

# ,RACFIND=YES ,RACFIND=NO

specifies whether or not a discrete profile is involved in RACROUTE REQUEST=DEFINE processing.

When TYPE=DEFINE is specified, RACFIND=YES means that a discrete profile is to be created. When the request type TYPE=DELETE, DEFINE with NEWNAME or NEWNAMX, CHGVOL, or ADDVOL is specified, RACFIND=YES means that a discrete profile already exists. The bit on the VTOC is ignored.

When TYPE=DEFINE is specified, RACFIND=NO means that no discrete profile is to be created, but some authorization checking is required. For other types of action, no discrete profile should exist.

**Note:** Use of RACFIND=YES with TYPE=DEFINE is not a recommended programming interface unless NEWNAME, NEWNAMX, CHGVOL, or ADDVOL is also specified. Creation of discrete profiles is intended to be done either by using the RACF command processors or by using the z/OS routines that create data sets.

# ,RELEASE=number

specifies the RACF release level of the parameter list to be generated by this macro.

**Note:** RELEASE=1.10 is not supported on the RACROUTE REQUEST=DEFINE macro. Invocations of this macro must specify RELEASE=1.9.2 or lower.

To use the parameters associated with a release, you must specify the number of that release or a later release number. If you specify an earlier release level, the parameter is not accepted by macro processing, and an error message is issued at assembly time.

The default is RELEASE=1.6.

When you specify the RELEASE keyword, checking is done at assembly time.

# ,RESOWN=resource owner addr

specifies the address of a field containing the resource owner's ID. If you specify RESOWN, you must also specify TYPE=DEFINE and the current RELEASE parameter. The resource owner's ID must be a valid (RACF-defined) user ID or group name, or \*NONE\*. If the resource owner's ID is specified as \*NONE\*, RACF performs third-party authorization checking using USERID=\*NONE\*. The address must point to a 2-byte field followed by the resource owner's name.

# ,SECLABL=addr

specifies the address of an 8-byte, left-justified character field containing the security label.

To use this keyword, you must also specify RELEASE=1.9 or a later release number.

An installation can use SECLABEL to establish an association between a specific RACF security level (SECLEVEL) and a set of (zero or more) RACF security categories (CATEGORY).

# ,SECLVL=addr

specifies the address of a list of installation-defined security-level identifiers. Each identifier is a halfword containing a value that corresponds to an installation-defined security-level name.

The identifiers must be in the range 1 through 254. Only one identifier may be passed in the list.

The list must start with a fullword containing the number of entries in the list (currently, only 0 or 1).

# ,STORCLA=storage class addr

specifies the address of the storage class to which the resource owner must have authority. The address must point to a 2-byte field followed by the management class name. If you specify

STORCLA, you must also specify TYPE=DEFINE, RESOWN, and RELEASE=1.8.1 or a later release number.

When specified, RACROUTE REQUEST=DEFINE processing invokes REQUEST=AUTH processing to verify that the RESOWNER is authorized to the storage class.

#### ,TAPELBL=STD ,TAPELBL=BLP ,TAPELBL=NL

specifies the type of tape labeling to be done:

# STD

IBM or ANSI standard labels

# BLP

Bypass label processing

# NL

Unlabeled tapes.

For TAPELBL=BLP, the user must have the requested authority to the profile ICHBLP in the general-resource class FACILITY.

For TAPELBL=NL or BLP, the user is not allowed to protect volumes with volume serial numbers in the format "Lnnnnn".

The TAPELBL parameter is passed to the RACROUTE REQUEST=DEFINE installation exits.

This parameter is primarily intended for use by data-management routines to indicate the label type from the LABEL keyword on the JCL statement.

This parameter is valid for CLASS=DATASET and DSTYPE=T or CLASS=TAPEVOL.

**On z/VM**, the z/VM operating system does not use RACROUTE to provide security for tape volumes; however, you may have installed on z/VM a tape-management product that does use RACROUTE.

# ,TYPE=DEFINE

```
,TYPE=DEFINE,NEWNAME=new resource name addr
,TYPE=DEFINE,NEWNAMX=extended new resource name addr
,TYPE=ADDVOL,OLDVOL=old vol addr
,TYPE=CHGVOL,OLDVOL=old vol addr
,TYPE=DELETE
```

specifies the type of action to be taken:

# Note:

- If SETROPTS ADDCREATOR is in effect when a new DATASET or general resource profile is defined, the profile creator's user ID is placed on the profile access list with ALTER authority.
- If SETROPTS NOADDCREATOR is in effect when:
  - A new generic profile is defined, the profile creator's user ID is not placed on the profile's access list. If you use profile modeling when defining a generic profile, RACF copies the access list exactly. If the creator's user ID appeared in the model's access list, the same authority is copied to the new profile.
  - A new discrete DATASET or TAPEVOL profile is defined, the profile creator's user ID is placed on the profile's access list with ALTER authority. If you use profile modeling when defining one these profiles, if the creator's user ID appeared in the model's access list, the authority is created in the new profile with ALTER authority.
  - Any other new discrete profile is defined, the profiles creator's user ID is not placed on the access list. If you use profile modeling when defining one of these profiles, RACF copies the access list exactly. If the creator's user ID appeared in the model's access list, the same authority is copied to the new profile.

# DEFINE

adds the profile of the resource to the RACF database and establishes the current user as the owner of the profile.

# **DEFINE, NEWNAME**

The address points to a field containing the new name for the resource that is to be renamed. The field should be 44 bytes when class is DATASET or the maximum name length allowed for the general-resource class.

NEWNAME is valid with CLASS=DATASET, FILE, and DIRECTRY. NEWNAME is not valid with DSTYPE=T.

# **DEFINE, NEWNAMX**

The address points to a structure that consists of two 2-byte length fields, followed by the entity name.

- The first 2-byte field specifies a buffer length that can be from 0 to 255 bytes. This length field refers to the length of the buffer that contains the entity name; it does not include the length of either length field.
- The second 2-byte field specifies the actual length of the entity name. This length field includes the length of the actual name without any trailing blanks; it does not include the length of either length field.

These two length fields can be used in several different ways:

- If you know the length of the entity name, you can specify 0 in the first field and the length of the entity name in the second field. When you specify the second field, note that each byte counts. This means that the entity name you specify will be added to the RACF database using the specified length.
- If you choose to place the entity name in a buffer area, specify the length of the buffer in the first field. For the second field, do one of the following:
  - If you know the length of the entity name, specify the length in the second field. The length of the first field can be from 0 to 255, but *must* be equal to or greater than the length of the second field.
  - If you do not know the length of the entity name, specify 0 in the second field, and have RACF determine the number of characters in the entity name.

NEWNAMX is valid with CLASS=DATASET, FILE, and DIRECTRY. NEWNAMX is not valid with DSTYPE=T.

To use this keyword, you must also specify RELEASE=1.9 or later.

# **Consideration:**

IBM recommends that you use NEWNAMX rather than NEWNAME. With NEWNAME, the entity name you pass to RACF must be in a buffer, the size of which is determined by the length in the RACF class-descriptor table (CDT). If the maximum length of a class-descriptor entity increases in the future, you must modify your program to use a larger buffer. By using NEWNAMX, you avoid this possible problem, because you remove the CDT dependency from your program.

The following parameters are ignored if you specify NEWNAME or NEWNAMX: ACCLVL, AUDIT, CATEGORY, DATA, ERASE, EXPDT, EXPDTX, FILESEQ, INSTLN, LEVEL, MCLASS, MENTITY, MENTX, MGENER, MVOLSER, NOTIFY, OWNER, RETPD, SECLABL, SECLVL, TAPELBL, UACC, UNIT, and WARNING.

# ADDVOL

Adds the new volume to the definition of the specified resource.

For the DATASET class, the OLDVOL address specifies a previous volume of a multivolume data set.

For the TAPEVOL class, the ENTITY or ENTITYX address specifies a previous volume of a tape-volume set.

This parameter applies only to discrete profiles.

**On z/VM,** the z/VM operating system does not use RACROUTE to provide security for tape volumes; however, you may have installed on z/VM a tape-management product that does use RACROUTE.

#### CHGVOL

Changes the volume serial number in the definition of the specified resource from the old volume serial number identified in OLDVOL to the new volume serial number identified in the VOLSER parameter.

This parameter applies only to discrete profiles. TYPE=CHGVOL is not valid with DSTYPE=T.

**On z/VM,** the z/VM operating system does not use RACROUTE to provide security for tape volumes; however, you may have installed on z/VM a tape-management product that does use RACROUTE.

#### DELETE

Removes the profile from the RACF database. (For a multivolume data set or a tape-volume set, only the specified volume is removed from the definition.)

If DSTYPE=T is specified, the data sets must be deleted in reverse of the order in which they were created. For example, if file1 has data-set1, file2 has data-set2, and file3 has data-set3, you must do the RACROUTE REQUEST=DEFINE,TYPE=DELETE,DSTYPE=T for file3, file2, and file1, in that order.

# ,UACC=ALTER ,UACC=CONTROL ,UACC=UPDATE ,UACC=READ ,UACC=NONE ,UACC=reg

specifies a universal access authority for the profile. UACC must contain a valid access authority (ALTER, CONTROL, UPDATE, READ, or NONE).

If a register is specified, the low-order byte must contain one of the following valid access authorities:

X'80' ALTER X'40' CONTROL X'20' UPDATE X'10' READ X'01' NONE

UACC is valid if TYPE=DEFINE is specified.

# ,UNIT=unit addr

specifies the address of a field containing unit information. If a unit address is specified, the unit information in the data-set profile is replaced by the unit information pointed to by this unit address. The unit address must point to a field containing a 1-byte length field (whose value can range from 4 through 8) followed by the actual unit information. If the value in the length field is 4, the unit information is assumed to contain a copy of the information in the UCBTYP field of the UCB. Otherwise the unit information is assumed to be in the generic form (for example, 3330-1).

UNIT is valid if TYPE=CHGVOL or TYPE=DEFINE is specified and is ignored for generic names.

**On z/VM,** data sets may exist on OS or DOS minidisks or on tape volumes, but the z/VM operating system does not use RACROUTE to provide security for these data sets.

# ,WARNING=YES

# ,WARNING=NO

If WARNING=YES is specified, the WARNING indicator is set in the profile. Access is granted to the resource and the event is logged as a warning if either the SUCCESS or FAILURES logging is requested.

This keyword is designed primarily for use by RACF commands.

WARNING is valid if TYPE=DEFINE is specified.

#### ,MF=S

specifies the standard form of the RACROUTE REQUEST=DEFINE macro instruction.

# **Return Codes and Reason Codes**

When you execute the macro, space for the RACF return code and reason code is reserved in the first two words of the RACROUTE parameter list. You can access them, using the ICHSAFP mapping macro, by loading the ICHSAFP pointer with the label that you specified on the list form of the macro. When control is returned, register 15 contains the SAF return code.

**Note:** Some RACROUTE parameter errors result in a RACF abend. On z/VM, these abends are simulated by RACF return and reason codes. For RACROUTE REQUEST=DEFINE, RACF return code 285 corresponds to a RACF abend that is documented in <u>z/VM: RACF Security Server Messages and Codes</u>. The reason code will also reflect the abend reason code.

#### Note:

All return and reason codes are shown in hexadecimal.

# SAF Return Code Meaning

00

RACROUTE REQUEST=DEFINE has completed successfully.

#### RACF Return Code Meaning

#### 00

RACROUTE REQUEST=DEFINE has completed successfully.

Reason Code Meaning

#### 00

Indicates a normal completion.

#### 08

Indicates that MODEL was specified, but the SECLABEL value has not been copied because of one of two reasons:

- SETROPTS SECLABELCONTROL is on, but issuer is not system SPECIAL, or
- SETROPTS MLSTABLE is on, but SETROPTS MLQUIET is not

# 04

The requested function could not be performed.

# RACF Return Code Meaning

# 00

No security decision could be made.

#### Reason Code Meaning

# 00

The RACF router was not loaded; the request, resource, subsystem combination could not be found in the RACF ROUTER table; no successful exit processing can take place.

# 04

Indicates RACFIND=NO was specified and no generic profile applying to the data set was found.

# 04

RACROUTE REQUEST=DEFINE has completed processing.

Reason Code Meaning

Indicates the following:

- For TYPE=DEFINE, the resource name was previously defined.
- For TYPE=DEFINE,NEWNAME or NEWNAMX, the new resource name was previously defined.
- For TYPE=DELETE, the resource name was not previously defined.

#### 04

Indicates for TYPE=DEFINE that the data set name was previously defined on a different volume and that the option disallowing duplicate data sets was specified at IPL.

# 08

The requested function failed.

# RACF Return Code

Meaning

# 08

RACROUTE REQUEST=DEFINE has completed processing.

#### Reason Code Meaning

# 00

Indicates the following:

- For TYPE=DEFINE, RACF has failed the check for authority to allocate a data set or create a profile with the specified name.
- For TYPE=DELETE or TYPE=DEFINE, NEWNAME or NEWNAMX, if CHKAUTH=YES is specified, RACF has failed the authorization check.
- For TYPE=ADDVOL,OLDVOL or for TYPE=CHGVOL,OLDVOL, indicates that no profile was found that contained the specified volume and entity name.

# 04

Indicates for TYPE=DEFINE that no profile was found to protect the data set and that the RACF protect-all option is in effect.

# 08

Indicates TYPE=DEFINE (or TYPE=ADDVOL,OLDVOL or TYPE=CHGVOL,OLDVOL) and DSTYPE=T were specified, and the user is not authorized to define a data set on the specified volume, or an ADDVOL was attempted to add a forty-third volume, but the maximum number of volumes that a data set can span is 42.

# **0C**

Indicates TYPE=DEFINE and DSTYPE=T were specified, and the user is not authorized to define a data set with the specified name.

# 10

Indicates DSTYPE=T or CLASS=TAPEVOL was specified, and the user is not authorized to specify TAPELBL=(,BLP)

# 18

Indicates that the user is not authorized to issue RACROUTE REQUEST=DEFINE when the system is in the tranquil state (when SETROPTS MLQUIET option is in effect).

# 1C

This can occur when PROFDEF=NO is specified in the class descriptor table.

20

Indicates the data-set owner is not authorized to use the specified DFP storage class.

24

Indicates the data-set owner is not authorized to use the specified DFP management class.

For CLASS=FILE or CLASS=DIRECTRY, the second qualifier in ENTITY or ENTITYX resource name is not a RACF-defined user.

# 2C

For TAPE data set, a security label is expected but is not specified.

#### 30

For TAPE data set, the USER SECLABEL does not dominate the TAPE's security label when TYPE=DELETE. When type is DEFINE, ADDVOL, OR CHGVOL, the USER security label is not equal to the TAPE's security label.

# 34

For TYPE=DEFINE, RACF has denied the authorization to allocate the data set with that name because of one of the following:

- The profile protecting it has no security label.
- The user does not dominate the security label of the profile protecting the entity.
- The data set is not protected by any profile.

For TYPE=DEFINE, NEWNAME= or NEWNAMX=, RACF has denied the authorization to rename the data set because the new data-set name is either:

- Protected by a profile with no security label.
- Protected by a profile whose security label the user does not dominate.
- Protected by no profile.

# 38

The request to rename a profile is denied because the SETROPTS MLS option is in effect and one of the following is true:

- The entity is not protected by a profile.
- The entity is protected by a profile with no security label.
- The entity is protected by a profile whose security label the user cannot possibly dominate.

3C

The request to rename the resource is denied because the SETROPTS MLS option is in effect and one of the following is true:

- The new name will not be protected by any profile.
- The new name is protected by a profile with no security label.
- The user can never equal the security label that will protect the new name.

40

The request to rename the resource is denied because the security label of the generic profile protecting the new data-set name does not dominate the security label of the generic profile protecting the entity name. This is equivalent to writing down, and is disallowed because the SETROPTS MLS option is in effect.

44

The request to RACDEF is denied because the profile defined will have a security label different from the generic profile covering it and that the SETROPTS MLSTABLE option is in effect. This will happen under the following circumstances:

- The request to define a DASDVOL data set is denied because the parent generic profile has a different security label.
- The request to define a TAPEVOL data set failed for one of the following reasons:
  - The data set has a parent generic with a different security label.
  - The tape volume is not defined and a generic tape profile exists with a security label different from the security label added to the discrete tape profile.

- The tape volume is defined and the security label being added is different from the security label of the generic profile protecting it.
- The request to add a volume is denied because the new volume will have a security label different from the security label of the generic profile protecting it.
- The request to rename the profile is denied because the security label of the generic profile covering the new name is different from the security label of the entity profile.

The request to REQUEST=DEFINE is failed because the user is not SPECIAL, SETROPTS GENERICOWNER is in effect, and one of the following happens:

- For TYPE=DEFINE, the user cannot define the profile because of generic owner requirements with respect to the generic profile covering the entity name. This restriction does not apply to data sets.
- For TYPE=DEFINE, NEWNAME= or NEWNAMX=, the user does not meet the generic owner requirements with respect to the less specific generic profile for NEWNAME. This reason does not apply to the DATASET class.
- For TYPE=ADDVOL, the user is not allowed to add a volume profile because a generic profile exists in the class and the user does not meet the generic owner requirement.
- For TYPE=DEFINE, DSTYPE=T, and CLASS=DATASET, the request is failed because a discrete, automatic, tape profile will be defined, but the user does not meet the generic owner requirement with respect to the generic TAPEVOL profile.

# 4C

Indicates that the RESOWNER is a revoked user ID.

# **0C**

For TYPE=DEFINE,NEWNAME or NEWNAMX, the old resource name was not defined; or for CLASS=DATASET, if the generation-data-group (GDG) modeling function is active, an attempt was made to rename a GDG name to a name that requires the creation of a new profile; or if generic profile checking is active, the old resource name was protected by a generic profile and there is no generic profile that will protect the new resource name. This last case refers only to an attempt to rename an existing profile, which cannot be found.

# 10

For TYPE=DEFINE with MENTITY or MENTX, the model resource was not defined.

# 64

Indicates that the CHECK subparameter of the RELEASE keyword was specified on the execute form of the RACROUTE REQUEST=DEFINE macro; however, the list form of the macro does not have the same RELEASE parameter. Macro processing terminates.

# Example 1

**Operation:** Invoke RACF to define a discrete profile for a non-VSAM data set residing on the volume pointed to by register 8. Register 7 points to the data-set name. All successful requests for update authority to the data set are to be audited, as well as all unsuccessful ones.

```
RACROUTE REQUEST=DEFINE,ENTITY=(R7),VOLSER=(R8),CLASS='DATASET', X
AUDIT=(SUCCESS(UPDATE),FAILURES), X
RACFIND=YES
```

# Example 2

**Operation:** Use the standard form of the RACROUTE REQUEST=DEFINE macro to define a discrete dataset profile for a non-VSAM DASD data set. The data set for which you are creating a profile is a non-VSAM DASD data set named DSNAME. It resides on a volume named VOLID. You want to create a discrete profile by specifying the RACFIND keyword. In addition, you want to notify the user called USERNAME of any access attempts that have been rejected because they exceed the UACC you are allowing for READ.

> Х Х

```
RACROUTE REQUEST=DEFINE,ENTITY=DSNAME,VOLSER=VOLID,
CLASS='DATASET',UACC=READ,
RACFIND=YES,NOTIFY=USERNAME,RELEASE=1.7
```

# **Example 3**

**Operation:** Use the standard form of the macro to check the authority of a user to define a discrete data-set profile for a non-VSAM DASD data set, but do not actually build the profile. The name of the data set is DSNAME.

```
RACROUTE REQUEST=DEFINE,ENTITY=DSNAME,VOLSER=VOLID, X
CLASS='DATASET',RACFIND=NO
```

# **Example 4**

**Operation:** Use the standard form of the macro to define a generic data-set profile named PROFNAME. As a model for the new profile, use the discrete profile named MDELPROF whose volume serial number is in MDELVOL. Notify the user named USERNAME of any access attempts that have been rejected because they exceed the UACC you are allowing for READ.

```
RACROUTE REQUEST=DEFINE,ENTITY=PROFNAME,
CLASS='DATASET',GENERIC=YES,MENTITY=MDELPROF,
MVOLSER=MDELVOL,UACC=READ,
                                                                                                             X
X
X
                NOTIFY=USERNAME, RELEASE=1.7
```

# **Example 5**

**Operation:** Use the standard form of the macro to define a tape-volume profile for a volume whose ID is VOLID. Allow a universal access level of READ.

```
RACROUTE REQUEST=DEFINE, ENTITY=VOLID, CLASS='TAPEVOL', UACC=READ
```

# **Example 6**

**Operation:** Use the standard form of the macro to delete a discrete data-set profile named DSNAME located on the volume named VOLID.

```
RACROUTE REQUEST=DEFINE, TYPE=DELETE, ENTITY=DSNAME,
         VOLSER=VOLID, CLASS= 'DATASET
```

Х

# **RACROUTE REQUEST=DEFINE (List Form)**

The list form of the RACROUTE REQUEST=DEFINE macro is written as follows. Refer to the Standard Form of the RACROUTE REQUEST=DEFINE macro to determine additional parameters that are required by the time the RACROUTE service is invoked using the Execute form of the macro.

пате

name: Symbol. Begin name in column 1.

RACROUTE	One or more blanks must precede RACROUTE.
<b>_</b>	One or more blanks must follow RACROUTE.
REQUEST=DEFINE	
,ACCLVL=access value addr ,ACCLVL=(access value addr,parm list addr)	
,ACEE=acee addr	acee addr: A-type address
,AUDIT=NONE ,AUDIT=audit value ,AUDIT=(audit value(access level),audit value(access level))	<i>audit value</i> : ALL, SUCCESS, or FAILURES <b>Default:</b> AUDIT=READ
,CHKAUTH=YES ,CHKAUTH=NO	Default: CHKAUTH=NO
,CLASS='class name' ,CLASS=class name addr	<i>class name</i> : 1- to 8-character name <i>class name addr</i> : A-type address <b>Default:</b> CLASS=DATASET
,DATA=data addr	data addr: A-type address
,DSTYPE=N ,DSTYPE=V ,DSTYPE=M ,DSTYPE=T	<b>Default:</b> DSTYPE=N
,ENTITY=profile name addr ,ENTITYX=extended profile name addr	profile name addr: A-type address extended profile name addr: A-type address

**Note:** ENTITY or ENTITYX must be specified on the list, execute, or modify form of the macro.

,ENVIR=VERIFY	Specifies that only verification is to be done. <b>Default:</b> Normal RACROUTE REQUEST=DEFINE processing.
,ERASE=YES ,ERASE=NO	Default: ERASE=NO
,EXPDT=expir-date addr ,EXPDTX=extended expir-date addr ,RETPD=retn-period addr	<i>expir-date addr</i> : A-type address <i>extended expir-date addr</i> : A-type address <i>retn-period addr</i> : A-type address
,FILESEQ=number	number: 1-9999
,GENERIC=YES ,GENERIC=ASIS	Default: GENERIC=ASIS
,INSTLN=parm list addr	parm list addr: A-type address
,LEVEL=number	Default: LEVEL=zero.
,MCLASS='class name' ,MCLASS=class name addr	<i>class name</i> : 1- to 8-character name <i>class name addr</i> : A-type address <b>Default:</b> MCLASS=DATASET
,MENTITY=entity addr ,MENTX=extended entity addr	<i>entity addr</i> : A-type address <i>extended entity addr</i> : A-type address
,MGENER=ASIS ,MGENER=YES	Default: MGENER=ASIS
,MGMTCLA=management type addr	<i>management type addr</i> : A-type address <b>Default:</b> See description of parameter.
,MVOLSER=volser addr	<i>volser addr</i> : A-type address
,NOTIFY=notify-id addr	notify-id addr: A-type address

,OWNER=owner id addr	owner id addr: A-type address
,RACFIND=YES ,RACFIND=NO	
,RELEASE=number	<i>number</i> : See Standard Form <b>Default:</b> RELEASE=1.6
,RESOWN=resource owner addr	resource owner addr: A-type address
,SECLABL=addr	<i>addr</i> : A-type address
,SECLVL=addr	<i>addr</i> : A-type address
,STORCLA=storage class addr	storage class addr: A-type address
,TAPELBL=STD ,TAPELBL=BLP ,TAPELBL=NL	Default: TAPELBL=STD
,	
	Default: TYPE=DEFINE
,TYPE=DEFINE ,TYPE=DEFINE,NEWNAME =new resource name addr	<b>Default:</b> TYPE=DEFINE <i>new resource name addr</i> : A-type address
,TYPE=DEFINE ,TYPE=DEFINE,NEWNAME = <i>new</i>	
,TYPE=DEFINE ,TYPE=DEFINE,NEWNAME =new resource name addr ,TYPE=DEFINE,NEWNAMX =extended new resource name	<i>new resource name addr</i> : A-type address <i>extended new resource name addr</i> : A-type address
,TYPE=DEFINE ,TYPE=DEFINE,NEWNAME =new resource name addr ,TYPE=DEFINE,NEWNAMX =extended new resource name addr ,TYPE=ADDVOL,OLDVOL =old vol	<i>new resource name addr</i> : A-type address <i>extended new resource name addr</i> : A-type address
,TYPE=DEFINE ,TYPE=DEFINE,NEWNAME =new resource name addr ,TYPE=DEFINE,NEWNAMX =extended new resource name addr ,TYPE=ADDVOL,OLDVOL =old vol addr ,TYPE=CHGVOL,OLDVOL =old vol	<i>new resource name addr</i> : A-type address <i>extended new resource name addr</i> : A-type address
,TYPE=DEFINE ,TYPE=DEFINE,NEWNAME =new resource name addr ,TYPE=DEFINE,NEWNAMX =extended new resource name addr ,TYPE=ADDVOL,OLDVOL =old vol addr ,TYPE=CHGVOL,OLDVOL =old vol addr	<i>new resource name addr</i> : A-type address <i>extended new resource name addr</i> : A-type address
,TYPE=DEFINE ,TYPE=DEFINE,NEWNAME =new resource name addr ,TYPE=DEFINE,NEWNAMX =extended new resource name addr ,TYPE=ADDVOL,OLDVOL =old vol addr ,TYPE=CHGVOL,OLDVOL =old vol addr ,TYPE=DELETE	<i>new resource name addr</i> : A-type address <i>extended new resource name addr</i> : A-type address
,TYPE=DEFINE ,TYPE=DEFINE,NEWNAME =new resource name addr ,TYPE=DEFINE,NEWNAMX =extended new resource name addr ,TYPE=ADDVOL,OLDVOL =old vol addr ,TYPE=CHGVOL,OLDVOL =old vol addr ,TYPE=DELETE ,UACC=ALTER	<i>new resource name addr</i> : A-type address <i>extended new resource name addr</i> : A-type address
,TYPE=DEFINE ,TYPE=DEFINE,NEWNAME =new resource name addr ,TYPE=DEFINE,NEWNAMX =extended new resource name addr ,TYPE=ADDVOL,OLDVOL =old vol addr ,TYPE=CHGVOL,OLDVOL =old vol addr ,TYPE=DELETE ,UACC=ALTER ,UACC=CONTROL	<i>new resource name addr</i> : A-type address <i>extended new resource name addr</i> : A-type address
,TYPE=DEFINE ,TYPE=DEFINE,NEWNAME =new resource name addr ,TYPE=DEFINE,NEWNAMX =extended new resource name addr ,TYPE=ADDVOL,OLDVOL =old vol addr ,TYPE=CHGVOL,OLDVOL =old vol addr ,TYPE=DELETE ,UACC=ALTER ,UACC=CONTROL ,UACC=UPDATE	<i>new resource name addr</i> : A-type address <i>extended new resource name addr</i> : A-type address

,VOLSER=vol addr	<i>vol addr</i> : A-type address
	<b>Note:</b> VOLSER is required (on either LIST or EXECUTE) for CLASS=DATASET and DSTYPE not equal to M when a discrete profile name is used.
,WARNING=YES ,WARNING=NO	<b>Note:</b> Warning is valid if TYPE=DEFINE is specified.
.MF=L	

The parameters are explained under the standard form of the RACROUTE REQUEST=DEFINE macro instruction with the following exception:

,MF=L

specifies the list form of the RACROUTE REQUEST=DEFINE macro instruction.

# **RACROUTE REQUEST=DEFINE (Execute Form)**

The execute form of the RACROUTE REQUEST=DEFINE macro is written as follows. Refer to the Standard Form of the RACROUTE REQUEST=DEFINE macro to determine additional parameters that are required by the time the RACROUTE service is invoked using the Execute form of the macro.

пате	name: Symbol. Begin name in column 1.
L RACROUTE	One or more blanks must precede RACROUTE.
	One or more blanks must follow RACROUTE.
REQUEST=DEFINE	
,ACCLVL=access value addr	access value addr: Rx-type address or register (2) - (12)
,ACCLVL=(access value addr,parm list addr)	<i>parm list addr</i> : Rx-type address or register (2) - (12)
,ACEE=acee addr	acee addr: Rx-type address or register (2) - (12)
,AUDIT=NONE	
,AUDIT=audit value	audit value: ALL, SUCCESS, or FAILURES
,AUDIT=(audit value (access level),audit value(access level))	access level: READ, UPDATE, CONTROL, or ALTER

,AUDIT=reg	<i>reg</i> : Register (2) - (12)
,CHKAUTH=YES ,CHKAUTH=NO	
,CLASS=class name addr	class name addr: Rx-type address or register (2) - (12)
,DATA=data addr	<i>data addr</i> : Rx-type address or register (2) - (12)
,DSTYPE=N ,DSTYPE=V ,DSTYPE=M ,DSTYPE=T	
,ENTITY=profile name addr	<i>profile name addr</i> : Rx-type address
,ENTITYX=extended profile name addr	extended profile name addr: Rx-type address or register (2) - (12)
	<b>Note:</b> ENTITY or ENTITYX must be specified on the list, execute, or modify form of the macro.
,ENVIR=VERIFY	Specifies that only verification is to be done.
,ERASE=YES ,ERASE=NO	Specifies that only verification is to be done.
,ERASE=YES	
,ERASE=YES ,ERASE=NO	Specifies that only verification is to be done. expir-date addr: Rx-type address or register (2) - (12) extended expir-date addr: Rx-type address or register (2) - (12)
,ERASE=YES ,ERASE=NO ,EXPDT=expir-date addr ,EXPDTX=extended expir-date	<i>expir-date addr</i> : Rx-type address or register (2) - (12)
,ERASE=YES ,ERASE=NO ,EXPDT= <i>expir-date addr</i> ,EXPDTX= <i>extended expir-date</i> <i>addr</i> ,RETPD= <i>retn-period addr</i>	<i>expir-date addr</i> : Rx-type address or register (2) - (12) <i>extended expir-date addr</i> : Rx-type address or register (2) - (12) <i>retn-period addr</i> : Rx-type address or register (2) - (12)
,ERASE=YES ,ERASE=NO ,EXPDT=expir-date addr ,EXPDTX=extended expir-date addr	<i>expir-date addr</i> : Rx-type address or register (2) - (12) <i>extended expir-date addr</i> : Rx-type address or register (2) - (12)
,ERASE=YES ,ERASE=NO ,EXPDT= <i>expir-date addr</i> ,EXPDTX= <i>extended expir-date</i> <i>addr</i> ,RETPD= <i>retn-period addr</i> ,FILESEQ= <i>number</i>	expir-date addr: Rx-type address or register (2) - (12) extended expir-date addr: Rx-type address or register (2) - (12) retn-period addr: Rx-type address or register (2) - (12) number: 1-9999
,ERASE=YES ,ERASE=NO ,EXPDT= <i>expir-date addr</i> ,EXPDTX= <i>extended expir-date addr</i> ,RETPD= <i>retn-period addr</i> ,FILESEQ= <i>number</i> ,FILESEQ= <i>reg</i> ,GENERIC=YES	expir-date addr: Rx-type address or register (2) - (12) extended expir-date addr: Rx-type address or register (2) - (12) retn-period addr: Rx-type address or register (2) - (12) number: 1-9999

# **RACROUTE REQUEST=DEFINE (Execute Form)**

,LEVEL=reg	<i>reg</i> : Register (2) - (12)
,MCLASS=class name addr	<i>class name addr</i> : Rx-type address or register (2) - (12)
,MENTITY=entity addr ,MENTX=extended entity addr	<i>entity addr</i> : Rx-type address or register (2) - (12) <i>extended entity addr</i> : Rx-type address or register (2) - (12)
,MGENER=ASIS ,MGENER=YES	
,MGMTCLA=management type addr	management type addr: Rx-type address or register (2) - (12)
,MVOLSER=volser addr	<i>volser addr</i> : Rx-type address or register (2) - (12)
,NOTIFY=notify-id addr	notify-id addr: Rx-type address or register (2) - (12)
OWNER=owner id addr	owner id addr: Rx-type address or register (2) - (12)
,RACFIND=YES ,RACFIND=NO	
,RELEASE=number	number: See Standard Form
,RELEASE=(,CHECK) ,RELEASE=(number,CHECK)	Default: RELEASE=1.6
,RESOWN=resource owner addr	<i>resource owner addr</i> : Rx-type address or register (2) - (12)
,RESOWN=resource owner addr ,SECLABL=addr	<i>resource owner addr</i> : Rx-type address or register (2) - (12) <i>addr</i> : Rx-type address or register (2) - (12)
,SECLABL=addr	addr: Rx-type address or register (2) - (12)

,TYPE=DEFINE	
,TYPE=DEFINE,NEWNAME =new resource name addr	<i>new resource name addr</i> : Rx-type address or register (2) - (12)
,TYPE=DEFINE,NEWNAMX =extended new resource name addr	<i>extended new resource name addr</i> : Rx-type address or register (2) - (12)
,TYPE=ADDVOL,OLDVOL =old vol addr	old vol addr: Rx-type address or register (2) - (12)
,TYPE=CHGVOL,OLDVOL =old vol addr	
,TYPE=DELETE	
,UACC=ALTER	
,UACC=CONTROL	
,UACC=UPDATE	
,UACC=READ	
,UACC=NONE	
,UACC=reg	<i>reg</i> : Register (2) - (12)
,UNIT=unit addr	unit addr: Rx-type address or register (2) - (12)
,VOLSER=vol addr	<i>vol addr</i> : Rx-type address or register (2) - (12)
	<b>Note:</b> VOLSER is required for CLASS=DATASET and DSTYPE not equal to M when a discrete profile name is used.
,WARNING=YES	<b>Note:</b> Warning is valid if TYPE=DEFINE is specified.
,WARNING=NO	
,MF=(E,ctrl addr)	<i>ctrl addr</i> : Rx-type address or register (1) or (2) - (12)

The parameters are explained under the standard form of the RACROUTE REQUEST=DEFINE macro instruction with the following exceptions:

# ,MF=(E,ctrl addr)

specifies the execute form of the RACROUTE REQUEST=DEFINE macro using a remote, controlprogram parameter list.

# ,RELEASE=number ,RELEASE=(,CHECK) ,RELEASE=(number,CHECK)

specifies the RACF release level of the parameter list to be generated by this macro.

**Note:** RELEASE=1.10 is not supported on the RACROUTE REQUEST=DEFINE macro. Invocations of this macro must specify RELEASE=1.9.2 or lower.

To use the parameters associated with a release, you must specify the release number of that release or a later release number. If you specify an earlier release level, the parameter is not accepted by macro processing, and an error message is issued at assembly time.

The default is RELEASE=1.6.

When you specify the RELEASE keyword, checking is done at assembly time. Compatibility between the list and execute forms of the RACROUTE REQUEST=DEFINE macro will be validated at execution time if you specify the CHECK subparameter on the execute form of the macro.

The size of the list form expansion must be large enough to accommodate all parameters defined by the RELEASE keyword on the execute form of the macro. Otherwise, when CHECK processing is requested, the execute form of the macro is not done, and a return code of X'64' is returned.

# **RACROUTE REQUEST=DEFINE (Modify Form)**

The modify form of the RACROUTE REQUEST=DEFINE macro is written as follows. Refer to the Standard Form of the RACROUTE REQUEST=DEFINE macro to determine additional parameters that are required by the time the RACROUTE service is invoked using the Execute form of the macro.

пате	<i>name</i> : Symbol. Begin <i>name</i> in column 1.
L RACROUTE	One or more blanks must precede RACROUTE.
	One or more blanks must follow RACROUTE.
REQUEST=DEFINE	
,ACCLVL=access value addr	access value addr: Rx-type address or register (2) - (12)
,ACCLVL=(access value addr,parm list addr)	parm list addr: Rx-type address or register (2) - (12)
,ACEE=acee addr	acee addr: Rx-type address or register (2) - (12)
,AUDIT=NONE	
,AUDIT=audit value	audit value: ALL, SUCCESS, or FAILURES
,AUDIT=(audit value (access level),audit value(access level))	access level: READ, UPDATE, CONTROL, or ALTER
,AUDIT=reg	<i>reg</i> : Register (2) - (12)
,CHKAUTH=YES ,CHKAUTH=NO	
,CLASS=class name addr	class name addr: Rx-type address or register (2) - (12)

,DATA=data addr	data addr: Rx-type address or register (2) - (12)
,DSTYPE=N ,DSTYPE=V ,DSTYPE=M ,DSTYPE=T	
,ENTITY=profile name addr	profile name addr: Rx-type address
,ENTITYX=extended profile name addr	extended profile name addr: Rx-type address or register (2) - (12)
	<b>Note:</b> ENTITY or ENTITYX must be specified on either the list, execute, or modify form of the macro.
,ENVIR=VERIFY	Specifies that only verification is to be done.
,ERASE=YES ,ERASE=NO	
,EXPDT=expir-date addr	expir-date addr: Rx-type address or register (2) - (12)
,EXPDTX=extended expir-date addr	extended expir-date addr: Rx-type address or register (2) - (12)
,RETPD=retn-period addr	<i>retn-period addr</i> : Rx-type address or register (2) - (12)
,FILESEQ=number	number: 1-9999
,FILESEQ=reg	<i>reg</i> : Register (2) - (12)
,GENERIC=YES ,GENERIC=ASIS	
,INSTLN=parm list addr	parm list addr: Rx-type address or register (2) - (12)
,LEVEL=number	
,LEVEL=reg	<i>reg</i> : Register (2) - (12)
,MCLASS=class name addr	class name addr: Rx-type address or register (2) - (12)

# RACROUTE REQUEST=DEFINE (Modify Form)

,MENTITY=entity addr ,MENTX=extended entity addr	<i>entity addr</i> : Rx-type address or register (2) - (12) <i>extended entity addr</i> : Rx-type address or register (2) - (12)
,MGENER=ASIS ,MGENER=YES	
,MGMTCLA=management type addr	management type addr: Rx-type address or register (2) - (12)
,MVOLSER=volser addr	<i>volser addr</i> : Rx-type address or register (2) - (12)
,NOTIFY=notify-id addr	<i>notify-id addr</i> : Rx-type address or register (2) - (12)
,OWNER=owner id addr	owner id addr: Rx-type address or register (2) - (12)
,RACFIND=YES ,RACFIND=NO	
,RELEASE= <i>number</i> ,RELEASE=(,CHECK) ,RELEASE=( <i>number</i> ,CHECK)	<i>number</i> : See Standard Form <b>Default:</b> RELEASE=1.6
,RESOWN=resource owner addr	<i>resource owner addr</i> : Rx-type address or register (2) - (12)
,SECLABL=addr	addr: Rx-type address or register (2) - (12)
,SECLVL=addr	<i>addr</i> : Rx-type address or register (2) - (12)
,STORCLA=storage class addr	storage class addr: Rx-type address or register (2) - (12)
,TAPELBL=STD ,TAPELBL=BLP ,TAPELBL=NL	
,TYPE=DEFINE	
,TYPE=DEFINE,NEWNAME =new resource name addr	<i>new resource name addr</i> : Rx-type address or register (2) - (12)
,TYPE=DEFINE,NEWNAMX =extended new resource name addr	<i>extended new resource name addr</i> : Rx-type address or register (2) - (12)

,TYPE=ADDVOL,OLDVOL =old vol addr	old vol addr: Rx-type address or register (2) - (12)
,TYPE=CHGVOL,OLDVOL = <i>old vol</i> addr	
,TYPE=DELETE	
,UACC=ALTER	
,UACC=CONTROL	
,UACC=UPDATE	
,UACC=READ	
,UACC=NONE	
,UACC=reg	<i>reg</i> : Register (2) - (12)
,UNIT=unit addr	unit addr: Rx-type address or register (2) - (12)
,VOLSER=vol addr	<i>vol addr</i> : Rx-type address or register (2) - (12)
	<b>Note:</b> VOLSER is required for CLASS=DATASET and DSTYPE not equal to M when a discrete profile name is used.
,WARNING=YES	
,WARNING=NO	<b>Note:</b> Warning is valid if TYPE=DEFINE is specified.
,MF=(M,ctrl addr)	<i>ctrl addr</i> : Rx-type address or register (1) or (2) - (12)

The parameters are explained under the standard form of the RACROUTE REQUEST=DEFINE macro instruction with the following exceptions:

# ,RELEASE=number ,RELEASE=(,CHECK) ,RELEASE=(number,CHECK)

specifies the RACF release level of the parameter list to be generated by this macro.

**Note:** RELEASE=1.10 is not supported on the RACROUTE REQUEST=DEFINE macro. Invocations of this macro must specify RELEASE=1.9.2 or lower.

To use the parameters associated with a release, you must specify the release number of that release or a later release number. If you specify an earlier release level, the parameter is not accepted by macro processing, and an error message is issued at assembly time.

The default is RELEASE=1.6.

When you specify the RELEASE keyword, checking is done at assembly time. Compatibility between the list and execute forms of the RACROUTE REQUEST=DEFINE macro will be validated at execution time if you specify the CHECK subparameter on the execute form of the macro.

The size of the list form expansion must be large enough to accommodate all parameters defined by the RELEASE keyword on the execute form of the macro. Otherwise, when CHECK processing is requested, the execute form of the macro is not done, and a return code of X'64' is returned.

# ,MF=(M,ctrl addr)

specifies the modify form of the RACROUTE REQUEST=DEFINE macro using a remote control-program parameter list.

# RACROUTE REQUEST=DIRAUTH: Check RACF-Directed Authorization to a Sent Message

The RACROUTE REQUEST=DIRAUTH macro works on behalf of the message-transmission managers (that is, VTAM<sup>®</sup>, TSO/E, and Session Manager) to ensure that the receiver of a message meets security-label authorization requirements. That is, the SECLABEL of the receiver of the message must dominate (be equal to or higher than) the SECLABEL of the message. On z/VM, the RACROUTE REQUEST=DIRAUTH function is provided to be compatible with z/OS, but it has limited z/VM application.

All parameter lists generated by the RACROUTE REQUEST=DIRAUTH macro are in a format that allows assembled code to be moved above 16MB of virtual storage without being reassembled.

To use this service, you must also specify RELEASE=1.9 or a later release number.

When RACF is installed, the caller of RACROUTE REQUEST=DIRAUTH must have at least UPDATE authority to the ICHCONN profile in the FACILITY class. For more details about the ICHCONN profile, see "Authorization to Issue RACROUTE Requests" on page 12.

# **RACROUTE REQUEST=DIRAUTH (Standard Form)**

The standard form of the RACROUTE REQUEST=DIRAUTH macro is written as follows. For a description of additional keywords that you can code and additional parameters that are required on the RACROUTE request, but that are not specific to this request type, see the standard form of the RACROUTE macro.

# Note:

RACROUTE REQUEST=DIRAUTH requires an ACEE. For most applications, the system will have created an ACEE to represent the active user. However, for special cases where no ACEE exists, the invoker must create one before invoking RACROUTE REQUEST=DIRAUTH.

The most common way to create an ACEE is to issue a RACROUTE REQUEST=VERIFY, specifying ENVIR=CREATE. After all RACROUTE invocations are complete, the invoker should issue RACROUTE REQUEST=VERIFY with ENVIR=DELETE specified, to delete the ACEE previously created.

пате	name: Symbol. Begin name in column 1.
<u>ц</u>	One or more blanks must precede RACROUTE.
RACROUTE	
_	One or more blanks must follow RACROUTE.
REQUEST=DIRAUTH	
,RELEASE=number	<i>number</i> : 1.9.2 or 1.9

# Default: RELEASE=1.6

**Note:** RACROUTE macro will not allow REQUEST=DIRAUTH to be specified unless RELEASE= is also specified with a value of 1.9 or later.

,RTOKEN=message token addr message token addr: A-type address or register (2) - (12)

,LOG=ASIS

Default=ASIS

,LOG=NOFAIL

,MF=S

The parameters are explained as follows:

# ,LOG=ASIS

# ,LOG=NOFAIL

specifies the types of access attempts to the DIRAUTH resource class that RACF is to record on the SMF data set.

# ASIS

RACF records the event in the manner specified on the SETR LOGOPTIONS command for the DIRAUTH resource class.

# NOFAIL

If the authorization check fails, RACF does not record the attempt.

If the authorization check succeeds, RACF records the attempt as it does in ASIS.

# ,RELEASE=number

specifies the RACF release level of the parameter list to be generated by this macro.

To use the parameters associated with a release, you must specify the release number of that release or a later release number.

Note: RACROUTE REQUEST=DIRAUTH supports only RELEASE=1.9 or 1.9.2.

# ,RTOKEN=message token addr

specifies the address of the token of a resource (RTOKEN). The RTOKEN data contains the user token (UTOKEN) of the creator of the resource. If the first two bytes (length and version) are equal to 0, it is the same as not specifying the RTOKEN.

# ,MF=S

specifies the standard form of the RACROUTE REQUEST=DIRAUTH macro instruction.

# **Return Codes and Reason Codes**

When you execute the macro, space for the RACF return code and reason code is reserved in the first two words of the RACROUTE parameter list. You can access them using the ICHSAFP mapping macro, by loading the ICHSAFP pointer with the label that you specified on the list form of the macro. When control is returned, register 15 contains the SAF return code.

# Note:

All return and reason codes are shown in hexadecimal.

#### **RACROUTE REQUEST=DIRAUTH (Standard Form)**

# SAF Return Code

Meaning

#### 00

RACROUTE REQUEST=DIRAUTH has completed successfully.

# RACF Return Code

# Meaning

# 00

Receiver is authorized to view the message.

#### Reason Code Meaning

# 00

Function completed successfully.

# 04

RTOKEN passed belongs to an operator or a trusted user.

# 04

The requested function could not be performed.

#### RACF Return Code Meaning

# 00

No security decision could be made.

#### Reason Code Meaning

# 00

The RACF router was not loaded; the request, resource, subsystem combination could not be found in the RACF ROUTER table; no successful exit processing can take place.

# 04

DIRAUTH cannot make a decision.

# **Reason Code**

# Meaning

# 00

DIRAUTH class not active, or ACEE does not contain TOKEN information.

# 04

The caller was not SRB-mode compatible on ESA.

# 08

The definition of the provided security label was not found.

# 0C

The translation of the security label to its defining security level and categories failed.

# 10

The SECLABEL general-resource class was either not activated by SETROPTS CLASSACT(SECLABEL) or not brought into storage by SETROPTS RACLIST(SECLABEL).

# 14

No defining security level exists in the SECLABEL profile.

# FF

An unexpected error occurred while checking security-label authorization.

# 0C

Invalid parameters passed to DIRAUTH.

# Reason Code Meaning

The resource token (RTOKEN) was not specified.

04

Invalid resource token (RTOKEN) specified.

#### 08

The requested function failed.

RACF Return Code Meaning

#### 08

Receiver is not authorized to view the message.

#### Reason Code Meaning

00

The security label in the user's ACEE does not currently dominate that of the message; however, the user does possess a security label that can dominate that of the message.

04

The user's security label does not dominate that of the message, and the user does not possess a security label that ever will.

# Example 1

**Operation:** Invoke the RACROUTE REQUEST=DIRAUTH macro on behalf of the VTAM resource manager to perform security-label authorization checking in the "receiving" user's address space to ensure that the receiver's security label dominates that of the message. Specify that RACF should audit the event as specified in the SETROPTS LOGOPTIONS value for the DIRAUTH class.

In this example, the receiver's SECLABEL can never dominate the SECLABEL found in the TOKEN specified on the RTOKEN= keyword. The return code received from the DIRAUTH service is 8 and the reason code is 4.

Note: The message cannot be received by anyone other than the person to whom it was directed.

```
RACROUTE REQUEST=DIRAUTH,WORKA=RACWK,RTOKEN=(8), X
LOG=ASIS,RELEASE=1.9.2
```

RACWK DS CL512

# **RACROUTE REQUEST=DIRAUTH (List Form)**

The list form of the RACROUTE REQUEST=DIRAUTH macro is written as follows. Refer to the Standard Form of the RACROUTE REQUEST=DIRAUTH macro to determine additional parameters that are required by the time the RACROUTE service is invoked using the Execute form of the macro.

One or more blanks must follow RACROUTE.

```
namename: Symbol. Begin name in column 1.bOne or more blanks must precede RACROUTE.RACROUTE
```

ð

REQUEST=DIRAUTH ,RELEASE=number number: See Standard Form ,LOG=ASIS ,LOG=NOFAIL ,RTOKEN=message token addr message token addr: A-type address ,MF=L

The parameters are explained under the standard form of the RACROUTE REQUEST=DIRAUTH macro with the following exception:

#### ,MF=L

specifies the list form of the RACROUTE REQUEST=DIRAUTH macro instruction.

# **RACROUTE REQUEST=DIRAUTH (Execute Form)**

The execute form of the RACROUTE REQUEST=DIRAUTH macro is written as follows. Refer to the Standard Form of the RACROUTE REQUEST=DIRAUTH macro to determine additional parameters that are required by the time the RACROUTE service is invoked using the Execute form of the macro.

пате	name: Symbol. Begin name in column 1.
<b>_</b>	One or more blanks must precede RACROUTE.
RACROUTE	
	One or more blanks must follow RACROUTE.
REQUEST=DIRAUTH	
,RELEASE=number ,RELEASE=(,CHECK) ,RELEASE=(number,CHECK)	number: See Standard Form
,LOG=ASIS ,LOG=NOFAIL	

,RTOKEN=message token addr message token addr: Rx-type address or register (2) - (12)

,MF=(E,ctrl addr)

*ctrl addr*: Rx-type address or register (1) or (2) - (12)

The parameters are explained under the standard form of the RACROUTE REQUEST=DIRAUTH macro with the following exceptions:

# ,RELEASE=number ,RELEASE=(,CHECK) ,RELEASE=(number,CHECK)

specifies the RACF release level of the parameter list to be generated by this macro.

**Note:** RACROUTE REQUEST=DIRAUTH supports only RELEASE=1.9 or 1.9.2.

To use the parameters associated with a release, you must specify the release number of that release or a later release number. If you specify an earlier release level, the parameter is not accepted by macro processing, and an error message is issued at assembly time.

When you specify the RELEASE keyword, checking is done at assembly time. Compatibility between the list and execute forms of the RACROUTE REQUEST=DIRAUTH macro will be validated at execution time if you specify the CHECK subparameter on the execute form of the macro.

The size of the list form expansion must be large enough to accommodate all parameters defined by the RELEASE keyword on the execute form of the macro. Otherwise, when CHECK processing is requested, the execute form of the macro is not done, and a return code of X'64' is returned.

The default is RELEASE=1.6.

#### ,MF=(E,ctrl addr)

specifies the execute form of the RACROUTE REQUEST=DIRAUTH macro instruction.

# **RACROUTE REQUEST=DIRAUTH (Modify Form)**

The modify form of the RACROUTE REQUEST=DIRAUTH macro is written as follows. Refer to the Standard Form of the RACROUTE REQUEST=DIRAUTH macro to determine additional parameters that are required by the time the RACROUTE service is invoked using the Execute form of the macro.

пате	<i>name</i> : Symbol. Begin <i>name</i> in column 1.
	One or more blanks must precede RACROUTE.
RACROUTE	
L.	One or more blanks must follow RACROUTE.
REQUEST=DIRAUTH	
,RELEASE=number	number: See Standard Form

,RELEASE=(,CHECK)
,RELEASE=(number,CHECK)

,LOG=ASIS

,LOG=NOFAIL

,RTOKEN=message token addr	message token addr: Rx-type address or register (2) - (12)
,MF=(M,ctrl addr)	<i>ctrl addr</i> : Rx-type address or register (1) or (2) - (12)

The parameters are explained under the standard form of the RACROUTE REQUEST=DIRAUTH macro with the following exception:

# ,RELEASE=number ,RELEASE=(,CHECK) ,RELEASE=(number,CHECK)

specifies the RACF release level of the parameter list to be generated by this macro.

Note: RACROUTE REQUEST=DIRAUTH supports only RELEASE=1.9 or 1.9.2.

To use the parameters associated with a release, you must specify the number of that release or a later release number. If you specify a earlier release level, the parameter is not accepted by macro processing, and an error message is issued at assembly time.

Compatibility between the list and execute forms of the RACROUTE REQUEST=DIRAUTH macro will be validated at execution time if you specify the CHECK subparameter on the execute form of the macro.

The size of the list form expansion must be large enough to accommodate all parameters defined by the RELEASE keyword on the execute form of the macro. Otherwise, when CHECK processing is requested, the execute form of the macro is not done, and a return code of X'64' is returned.

The default is RELEASE=1.6.

# ,MF=(M,ctrl addr)

specifies the modify form of the RACROUTE REQUEST=DIRAUTH macro instruction.

# **RACROUTE REQUEST=EXTRACT: Replace or Retrieve Fields**

The RACROUTE REQUEST=EXTRACT macro retrieves or replaces certain specified fields from a RACF profile or encodes certain clear-text (readable) data.

When RACF is installed, the caller of RACROUTE REQUEST=EXTRACT must have at least UPDATE authority to the ICHCONN profile in the FACILITY class. For details on the ICHCONN profile, see "Authorization to Issue RACROUTE Requests" on page 12.

# Note:

1. Encoding, replacement, and extraction are mutually exclusive.

2. The area returned by a RACROUTE REQUEST=EXTRACT or EXTRACTN request is located below 16MB.

**ONLY** the following REQUEST=EXTRACT functions are general-use programming interfaces:

- Retrieving or updating fields in any other product segment in the user, group, and resource profiles
- Retrieving or updating the following installation-reserved fields:
  - USERDATA

- USRCNT
- USRDATA
- USRFLG
- USRNM

• Retrieving the current or a specified user's default group or password when the password is in legacy format (encoded with DES, masking, or an installation-defined method).

## Note:

The following two functions of RACROUTE REQUEST=EXTRACT are general-use programming interfaces, but are not recommended:

- Retrieving or updating fields in the BASE segment of a user, resource, or group profile
- Retrieving or updating data from the LANGUAGE segment.

Specifically, they are not recommended for use as a programming interface by IBM program products or by customer-written applications, because they may not be supported by security products other than RACF.

The following are the recommended methods for manipulating BASE and LANGUAGE segment data.

- For reading information, customers and customer programs should use
  - Output from Database Unload (IRRDBU00), or
  - A relational database created from the IRRDBU00 output.
- For reading/updating information, customers and customer programs should use RACF commands to access data.

If a customer program needs to manipulate database information in a manner not provided by RACF commands, the functions of RACROUTE REQUEST=EXTRACT, though not recommended, are preferred over ICHEINTY.

IBM program products should not use RACROUTE REQUEST=EXTRACT to retrieve or update fields by name when those fields are in the BASE segment.

To see the names of database fields that you can retrieve and update, refer to the database template listings in <u>Appendix B</u>, "RACF Database Templates," on page 293; these listings show the valid segment and field names, and the basic information content of the fields. It shows also what is and what is not part of the product interface.

## **RACROUTE REQUEST=EXTRACT (Standard Form)**

The standard form of the RACROUTE REQUEST=EXTRACT macro is written as follows. For a description of additional keywords that you can code and additional parameters that are required on the RACROUTE request, but that are not specific to this request type, see the standard form of the RACROUTE macro.

## Note:

RACROUTE REQUEST=EXTRACT requires an ACEE. For most applications, the system will have created an ACEE to represent the active user. However, for special cases where no ACEE exists, the invoker must create one before invoking RACROUTE REQUEST=EXTRACT.

The most common way to create an ACEE is to issue a RACROUTE REQUEST=VERIFY, specifying ENVIR=CREATE. After all RACROUTE invocations are complete, the invoker should issue RACROUTE REQUEST=VERIFY with ENVIR=DELETE specified, to delete the ACEE previously created.

## RACROUTE REQUEST=EXTRACT (Standard Form)

пате	name: Symbol. Begin name in column 1.
L.	One or more blanks must precede RACROUTE.
RACROUTE	
	One or more blanks must follow RACROUTE.
REQUEST=EXTRACT	
,TYPE=EXTRACT	
,TYPE=EXTRACTN	
,TYPE=REPLACE	
,TYPE=ENCRYPT	
,ACEE=acee addr	acee addr: A-type address or register (2) - (12)
,ENTITY=profile name addr	profile name addr: A-type address or register (2) - (12)
,ENTITYX=extended profile name addr	extended profile name addr: A-type address or register (2) - (12)
,FLDACC=YES	
,FLDACC=NO	Default: FLDACC=NO
,GENERIC=ASIS	Default: GENERIC=ASIS
,GENERIC=YES	
,RELEASE=number	number: 1.10, 1.9.2, 1.9, 1.8.1, 1.8, 1.7, or 1.6
	Default: RELEASE=1.6
,VOLSER=vol addr	<i>vol addr</i> : A-type address or register (2) - (12)
,MF=S	
	lic specified:

## If TYPE=EXTRACT or EXTRACTN is specified:

,CLASS='class name' class name: 1- to 8-character name

,CLASS=class name addr	<i>class name addr</i> : A=type address or register (2) - (12) <b>Default:</b> CLASS='USER'
,DATEFMT=YYYYDDDF	
,DATEFMT=YYDDDF	Default: DATEFMT=YYDDDF
,DERIVE=YES	See explanation of keyword.
	Default: Normal processing
,FIELDS=field addr	field addr: A-type address or register (2) - (12)
,MATCHGN=YES	
,MATCHGN=NO	Default: MATCHGN=NO
,SEGMENT='segment name'	segment name: 1- to 8-character name
,SEGMENT=segment name addr	segment name addr: A-type address or register (2) - (12)
,SUBPOOL=subpool number	subpool number: Decimal digit 0-255
	<b>Default:</b> See explanation of SUBPOOL keyword later in this section.
If TYPE=REPLACE is specified:	
,CLASS='class name'	class name: 1- to 8-character name
,CLASS=class name addr	<i>class name addr</i> : A-type address or register (2) - (12) <b>Default:</b> CLASS='USER'
,DATEFMT=YYYYDDDF	
,DATEFMT=YYDDDF	Default: DATEFMT=YYDDDF
,FIELDS=field addr	field addr: A-type address or register (2) - (12)
,SEGDATA=segment data addr	segment data addr: A-type address or register (2) - (12)
,SEGMENT='segment name' ,SEGMENT=segment name addr	segment name: 1- to 8-character name segment name addr: A-type address or register (2) - (12)
,	

## If TYPE=ENCRYPT is specified:

,ENCRYPT=(*data addr*,DES)

data addr: A-type address or register (2) - (12)

,ENCRYPT=(data addr,HASH)

,ENCRYPT=(data addr,INST)

,ENCRYPT=(data addr,STDDES)

**Note:** If TYPE=ENCRYPT is specified, the only other allowable parameters are ENTITY, ENTITYX, RELEASE, ENCRYPT, with ENCRYPT being required.

The parameters are explained as follows:

## ,ACEE=acee addr

specifies an alternate ACEE for RACF to use rather than the current ACEE. For example, for the USER class or for CLASS= not specified, if the ENTITY or ENTITYX parameter has not been specified, or ENTITYX has been specified with zero for the buffer length and zero for the actual entity name length, RACF refers to the ACEE during extract processing of user data.

If you want to use the ACEE parameter, you must specify RELEASE=1.8 or later.

The ACEE should have been created as the result of an earlier RACROUTE invocation (for example, REQUEST=VERIFY,ENVIR=CREATE).

## ,CLASS='class name'

## ,CLASS=class name addr

specifies the class the entity is in. The class name can be USER, GROUP, CONNECT, DATASET, or any general-resource class defined in the class-descriptor table.

If you specify CLASS, you must specify RELEASE=1.8 or later.

## ,DATEFMT=YYYYDDDF ,DATEFMT=YYDDDDF

specifies the format of the date that you want to extract or replace. If you specify DATEFMT=YYYYDDDF and TYPE=EXTRACT or EXTRACTN, RACF retrieves date fields in the format ccyydddF where cc=19 or cc=20. If TYPE=REPLACE is specified, RACF accepts dates in the format ccyydddF where cc=19 or cc=20. When accepting a date as input to place into the database, RACF validates that cc=19 or 20 and that:

- For cc=19, 70 < yy <= 99 and
- For cc=20, 00 <= yy <= 70.

If you specify DATEFMT=YYDDDF, RACF retrieves and accepts dates in the normal three byte format.

To specify the DATEFMT keyword, you must specify Release 1.10.

## ,DERIVE=YES

specifies that the desired field be obtained from the DFP segment of the appropriate profile. To specify DERIVE, you must also specify RELEASE=1.8.1 or later.

DERIVE requests are limited to the DFP segment of the DATASET and USER profiles. The following explains the DERIVE processing for both a DATASET and a USER request.

DATASET

Specifying the DERIVE=YES keyword with CLASS=DATASET and FIELDS=RESOWNER causes RACF to perform additional processing other than simply extracting the data-set resource owner from the data-set profile.

DFP uses this retrieved information for authority checking when allocating a new data set.

To process the request, RACF first attempts to extract the RESOWNER field from the DATASET profile specified by the ENTITY or ENTITYX keyword. If the profile exists and the RESOWNER field contains data, RACF checks to see whether that data is the user ID of a user or group currently defined to RACF. If so, RACF returns that user ID along with a reason code that indicates whether the user ID is that of a user or a group.

If RACF does not find a profile that matches the DATASET name specified by the ENTITY or ENTITYX keyword, RACF attempts to locate the generic DATASET profile that protects that DATASET name.

If it finds the generic profile, and the RESOWNER field contains data, RACF checks to see whether that data is the user ID of a user or a group currently defined to RACF. If so, RACF returns that user ID along with a reason code that indicates whether the user ID is that of a user or a group.

If RACF does not find a generic profile, or the retrieved data is neither a user or group, RACF returns the high-level qualifier from the name specified on the ENTITY or ENTITYX keyword along with a reason code that indicates whether that high-level qualifier matches a defined user or group, or neither.

You specify a DERIVE request for RESOWNER as follows:

```
RACROUTE REQUEST=EXTRACT,TYPE=EXTRACT,
ENTITY=DSNAME,
VOLSER=MYDASD,
CLASS='DATASET',
FIELDS=RESFLDS,
SEGMENT='DFP',
DERIVE=YES,
RELEASE=1.8.1
.....
DSNAME DC CL44'USER1.DATASET'
MYDASD DC CL6'DASD1'
RESFLDS DC A(1)
DC CL8'RESOWNER'
```

Note: You must specify all the keywords in the example for the DERIVE request to work.

• USER

The purpose of specifying the DERIVE=YES keyword with CLASS=USER is to obtain the desired DFP field information (STORCLAS, MGMTCLAS, DATACLAS or DATAAPPL) from the profile of the user. If the user's profile does not contain the desired DFP fields, RACF goes to the user's default group and attempts to obtain the information for the remaining fields from the GROUP profile (the remaining fields being those that do not contain information in the USER profile.)

You specify a DERIVE request for information from a USER profile as follows:

```
RACROUTE REQUEST=EXTRACT,TYPE=EXTRACT,
ENTITY=USER01,
CLASS='USER',
FIELDS=STRFLDS,
SEGMENT='DFP',
DERIVE=YES,
RELEASE=1.8.1
.....
USER01 DC CL8'USER01'
STRFLDS DC A(1)
DC CL8'STORCLAS'
```

RACF processes the DERIVE keyword if it is specified with the DATASET or USER class. In addition, for DERIVE processing to occur, SEGMENT=DFP and RELEASE=1.8.1 or later must also be specified.

The DFP segment is only used in a z/OS environment.

```
,ENCRYPT=(data addr,DES)
,ENCRYPT=(data addr,HASH)
,ENCRYPT=(data addr,INST)
,ENCRYPT=(data addr,STDDES)
```

specifies the user-authentication key and authentication method.

**Note:** If SETROPTS PASSWORD(ALGORITHM(KDFAES)) is active and a password is being encrypted for subsequent input to RACROUTE REQUEST=VERIFY or RACROUTE REQUEST=VERIFYX with ENCRYPT=NO, then the password must be encoded using the DES method to be evaluated successfully. If a password is being encrypted for comparison with a password extracted using RACROUTE REQUEST=EXTRACT, TYPE=EXTRACT, the comparison fails if the extracted password is encrypted using the KDFAES algorithm, even if the clear text is correct.

Specifying zero for the 1-byte length associated with the user-authentication key has the same effect as not specifying the keyword. Upon return to the caller, the first subparameter contains the address of an area that contains a 1-byte length followed by the product of the authentication process. Neither the address itself nor the length is changed. Also, data is one-way transposed; that is, no facility is provided to recover the data in readable form.

• ,ENCRYPT=(data addr,DES)

Specifies the user-authentication key and the National Bureau of Standards Data Encryption Standard (DES) encryption method. The address points to a 1-byte length followed by from 1 to 255 bytes of text to be used as the key for encryption. The second subparameter specifies the RACFDES algorithm (RACF's variation of DES). When the DES algorithm is used, RACF uses the variable-length user-authentication key to encrypt eight bytes of clear-text data pointed to by the ENTITY or ENTITYX parameter, or by the user ID from the current ACEE (if no ENTITY or ENTITYX is specified or if ENTITYX is specified with zero for the buffer length and zero for the actual entity-name length).

RACF uses the first eight bytes of clear-text data pointed to by the ENTITY or ENTITYX parameter, or the user ID specified in the ACEE. All other text is ignored.

• ,ENCRYPT=(data addr,HASH)

Specifies the user-authentication key and the RACF hashing algorithm. The address points to a 1-byte length followed by from 1 to 255 bytes of text to be used as the user-authentication key. The second subparameter specifies the RACF hashing algorithm. When this hashing algorithm is used, the user-authentication key is masked instead of encrypted.

,ENCRYPT=(data addr,INST)

Specifies the user-authentication key and the INST authentication method. The address points to a 1-byte length followed by from 1 to 255 bytes of text to be used as the key for authentication. The second subparameter specifies whatever scheme the installation is using (INST value). When the INST algorithm is used, RACF passes to the installation-defined algorithm the variable-length user-authentication key and the eight bytes of clear-text data pointed to by the ENTITY or ENTITYX parameter, or by the user ID from the current ACEE (if no ENTITY or ENTITYX is specified or if ENTITYX is specified with zero for the buffer length and zero for the actual entity-name length).

If there is no installation-defined authentication method present, RACF uses the DES encryption method. RACF uses the first eight bytes of clear-text data pointed to by the ENTITY or ENTITYX parameter, or the user ID specified in the ACEE. All other text is ignored.

,ENCRYPT=(data addr,STDDES)

Specifies the user-authentication key and the STDDES authentication method. The address points to a 1-byte length followed by eight bytes of text to be used as the key for authentication. The second subparameter specifies the NBS DES algorithm. When the STDDES algorithm is used, RACF uses the 8-byte user authentication key to encrypt eight bytes of clear-text data pointed to by the ENTITY or ENTITYX parameter, or the user ID from the current ACEE if no ENTITY or ENTITYX is specified or if ENTITYX is specified with zero for the buffer length and zero for the actual entity-name length.

The authentication key must be eight bytes in length. Any other length for the key results in a parameter-list error. RACF uses the first eight bytes of clear-text data pointed to by the ENTITY or ENTITYX parameter, or the user ID specified in the ACEE. All other text is ignored.

## ,ENTITY=profile name addr

## ,ENTITYX=extended profile name addr

specifies the address:

• ,ENTITY=profile name addr

**For Release 1.7 or earlier** (limited to USER), specifies the address of an area eight bytes long that contains the resource name (user ID for CLASS=USER) for which profile data is to be extracted, or the user ID to be used when encoding. The name must be left-justified in the field and padded with blanks. If this parameter is not specified, a default value of zero indicates that RACF should use the user ID provided in the ACEE operand. If CLASS=USER is coded, information from the ACEE control block is returned in the result area.

**For Release 1.8 and later,** specifies the address of a resource name for which profile data is to be extracted or replaced for TYPE=EXTRACT, or REPLACE, or the clear-text data to be processed for TYPE=ENCRYPT. The area is 8 bytes long for USER and GROUP; 17 bytes long for CLASS=CONNECT; and 44 bytes long for DATASET. The lengths of all other profile names are determined by the class-descriptor table. The name must be left-justified in the field and padded with blanks. If this parameter is not specified, a default value of zero indicates that RACF should use the user ID provided in the ACEE operand. If CLASS=USER is coded, information from the ACEE control block is returned in the result area.

- ,ENTITYX=*extended profile name addr* specifies the address of a structure that consists of two 2-byte length fields, followed by the entity name.
  - The first 2-byte field specifies a buffer length that can be from 0 to 255 bytes. This length field refers to the length of the buffer that contains the entity name; it does not include the length of either length field.
  - The second 2-byte field specifies the actual length of the entity name. This length field includes the length of the actual name without any trailing blanks; it does not include the length of either length field.

These two length fields can be used in several different ways:

- If you know the length of the entity name, you can specify 0 in the first field and the length of the entity name in the second field. When you specify the second field, note that each byte counts. This means the entity name that you specify must match exactly the entity name on the RACF database.
- If you choose to place the entity name in a buffer area, specify the length of the buffer in the first field. For the second field, do one of the following:
  - If you know the length of the entity name, specify the length in the second field. The length of the first field can be from 0 to 255, but *must* be equal to or greater than the length of the second field.
  - If you do not know the length of the entity name, specify 0 in the second field, and have RACF determine the number of characters in the entity name.

If this parameter is not specified or is specified in one of the following formats, a default value of zero indicates that RACF should use the user ID from the current ACEE. These are the only two situations in which specifying zero for the buffer length and zero for the actual entity-name length does not result in a parameter-list error.

- Zero is specified for the buffer length and zero is specified for the actual entity-name length for TYPE=ENCRYPT.
- Zero is specified for the buffer length and zero is specified for the actual entity-name length for TYPE=EXTRACT with USER being specified for the class or CLASS= being unspecified.

## **Consideration:**

IBM recommends that you use ENTITYX rather than ENTITY. With ENTITY, the entity name you pass to RACF must be in a buffer, the size of which is determined by the length in the RACF class-descriptor table (CDT). If the maximum length of a class-descriptor entity increases in the future, you must modify your program to use a larger buffer. By using ENTITYX, you avoid this possible problem because you removed the CDT dependency from your program.

#### ,FIELDS=field addr

specifies the address of a variable-length list. The first field is a 4-byte field that contains the number of profile field names in the list that follows.

Specifying zero for this 4-byte field has the same effect as not specifying the keyword.

Each profile field name is eight bytes long, left-justified, and padded to the right with blanks. The allowable field names for each type of profile are in the template listings in <u>Appendix B</u>, "RACF <u>Database Templates</u>," on page 293. For an illustration of how to specify the FIELDS keyword, see the TYPE=REPLACE example.

For Release=1.7 or earlier, or if you allow the keyword to default, the following options exist:

- The only acceptable value of the count field is 1.
- The only acceptable field name is PASSWORD. Use this parameter when you want to extract the user's encoded password in addition to his or her user ID and connect group. RACF returns the encoded password in the result area at an offset from the start of the area specified by the halfword at offset 4. (See the result area under TYPE=EXTRACT.)

For Release=1.8 or later, the following options exist:

- The count field can contain numbers from 1 through 255.
- The field names can be any of the field names in the template listings.

If you specify TYPE=EXTRACT or EXTRACTN, RACF retrieves the contents of the named fields from the RACF profile indicated by the CLASS= and ENTITY= or ENTITYX= parameters, and returns the contents in the result area. (See the EXTRACT keyword for an explanation of the result area.)

Beginning with Release 1.8, you can specify TYPE=REPLACE. RACF replaces or creates the indicated fields in the profile specified on the CLASS and ENTITY or ENTITYX keywords with the data pointed to by the SEGDATA keyword.

#### Note:

- 1. Do not replace a repeat group-count field. Doing so causes unpredictable results.
- You cannot replace an entire repeat group, a single occurrence of a repeat group, or a single existing field in a repeat group. If you attempt to do so, RACF adds the data to the existing repeat group or groups.

The only things you can do is retrieve all occurrences of specified fields within a repeat group, or add a new occurrence of a repeat group.

3. If you add occurrences of a repeat group, RACF places those additions at the beginning of the repeat group.

The following example of TYPE=REPLACE replaces fields in the BASE segment. It shows one way to code the macro and the declarations necessary to make the macro work.

RACROUTE REQUEST=EXTRACT,TYPE=REPLACE, CLASS='USER', ENTITY=USERID, FIELDS=FLDLIST, SEGDATA=SEGDLIST, SEGMENT=BASE USERID DC CL8,'BILL' FLDLIST DC A(3) DC CL8'AUTHOR' DC CL8'DFLTGRP' DC CL8'DFLTGRP' DC CL8'NAME' SEGDLIST DC AL4(6),CL6'DJONES' DC AL4(8),CL8'SECURITY' DC AL4(11),CL11'BILL THOMAS' BASE DC CL8'BASE'

When the replacement action takes place, the following occurs:

- "DJONES" is placed in the AUTHOR field in the profile.
- "SECURITY" is placed in the DFLTGRP field in the profile.
- "BILL THOMAS" is placed in the 'NAME' field in the profile.

In this example, RACROUTE REQUEST=EXTRACT retrieves the UACC from a fully qualified, generic data-set profile. RACROUTE places the information in a work area in SUBPOOL 1.

```
RACROUTE REQUEST=EXTRACT,TYPE=EXTRACT,
VOLSER=VOLID
CLASS='DATASET',
ENTITY=DSN,
FIELDS=FLDS,
GENERIC=YES,
SUBPOOL=1,
RELEASE=1.8,
SEGMENT='TSO'
.....
DSN DC CL44'SYS1.LINKLIB'
FLDS DC A(1)
DC CL8 'UACC'
```

## ,FLDACC=NO

## ,FLDACC=YES

specifies whether field-level access checking should be performed.

If you specify FLDACC=YES, the RACF database manager checks to see that the user running your program has the authority to extract or modify the fields specified in the RACROUTE REQUEST=EXTRACT macro.

#### Note:

- 1. For field-level access checking to occur, you must specify RELEASE=1.8 or later when you code the macro. In addition, before the program executes, the security administrator must activate the FIELD class. If you code FLDACC=YES and the field class is not active, the request is failed with a return code 8, reason code 4.
- In addition, the security administrator must issue the RDEFINE and PERMIT commands to designate those users who have the authority to access the fields designated in the RACROUTE REQUEST=EXTRACT macro.
- 3. If you specify FLDACC=NO or omit the parameter, the manager ignores field-level access checking.

## ,GENERIC=ASIS

,GENERIC=YES specifies whether RACF is to treat the entity name as a generic profile name.

YES

RACF considers the entity name a generic profile name, even if it does not contain any of the generic characters. Characters considered generic are:

- For data set class:
  - Asterisk (\*)
  - Percent (%)
- For general resource class:
  - Asterisk (\*)
  - Percent (%),
  - Ampersand (&).

#### ASIS

RACF considers the entity name a generic profile name if it contains:

- For data set class:
  - Asterisk (\*)

- Percent (%)
- For general resource class:
  - Asterisk (\*)
  - Percent (%),
  - Ampersand (&).

**Note:** A profile in the RACFVARS class is not considered to be a generic profile even though it contains an ampersand sign.

If you specify GENERIC, you must specify RELEASE=1.8 or later.

## ,MATCHGN=YES ,MATCHGN=NO

specifies that you want to extract data from a profile that matches or covers the resource name specified on the ENTITY or ENTITYX keyword.

If you specify MATCHGN=YES, RACF extracts data from the discrete profile, if one exists; if a discrete profile does not exist, RACF extracts data from the best-matching generic profile. If a best-matching generic profile is found, that profile name is returned to the caller in the ENTITY or ENTITYX location.

Note: For MATCHGN=YES, the class must be active.

If ENTITYX is specified, the length of the best-matching profile name is also returned in the 2-byte, actual entity-name-length location. If the buffer length is less than the length of the best-matching profile, you get a return and reason code indicating that the profile was not found because the buffer length specified is too small.

If you specify MATCHGN=NO, RACF extracts data from a profile (discrete or generic) that **exactly** matches the name specified on the ENTITY or ENTITYX keyword.

To specify the MATCHGN keyword, you must specify Release=1.9 or a later release number.

## ,RELEASE=number

specifies the RACF release level of the parameter list to be generated by this macro.

**Note:** RELEASE 1.10 is only supported by the RACROUTE REQUEST=EXTRACT macro. Invocations of this macro can specify RELEASE=1.10 or lower. Invocations by other RACROUTE macros with RELEASE=1.10 will result in a failure.

To use the parameters associated with a release, you must specify the release number of that release or a later release number. If you specify an earlier release level, the parameter is not accepted by macro processing, and an error message is issued at assembly time.

The default is RELEASE=1.6.

## ,SEGDATA=segment data addr

specifies the address of a list of data items to be placed in the respective fields named by the FIELDS= parameter. You use the SEGDATA parameter when you specify TYPE=REPLACE. If you specify SEGDATA, you must also specify CLASS, FIELDS, and RELEASE=1.8 or a later release number. The stored data is paired in the following format:

- A 4-byte length field that contains the length of the data field that follows
- A data field of variable length.

Specifying zero for the length field will cause the field being replaced to be removed from the segment. Each length field is followed immediately by a data field, until the end of the replacement data is reached. The count field, which is pointed to by the first field in the FIELDS parameter, contains the total number of length-data pairs.

## ,SEGMENT='segment name'

## ,SEGMENT=segment name addr

specifies the RACF profile segment that RACF is to update or from which it is to extract data. If you allow the SEGMENT parameter to default, RACF assumes that you want to extract information from the base segment.

Each segment name is eight bytes long, left justified, and padded to the right with blanks. SEGMENT is not preceded by a 4-byte length field.

If you specify SEGMENT, you must also specify the CLASS and FIELDS keywords, and RELEASE=1.8 or a later release number.

#### ,SUBPOOL=subpool number

specifies the storage subpool from which the extract-function routine obtains an area needed for the extraction.

### On z/VM in the CMS Environment:

If this parameter is not specified, it defaults to 0. If you specify a subpool greater than 127, RACF for z/VM substitutes subpool 0.

You must adhere to the subpools supported by the CMS/OS simulation of GETMAIN. For more information, see the *z/VM: CMS Application Development Guide for Assembler*.

#### On z/VM in the GCS Environment:

If this parameter is not specified, it defaults to 229. If you specify a subpool, you must adhere to the subpools supported by GCS. For more information, see the *z/VM: Group Control System*.

If you are considering using the default subpool of 229 and your GCS application uses the RACROUTE REQUEST=EXTRACT macro to obtain data from RACF, the extracted data will reside in allocated storage until it is released by GCS task termination and can not be explicitly released by the GCS subtask. For long running GCS subtasks this may result in an out of storage condition. For GCS applications such as these, consider the specification of subpool 243 which enables the GCS subtask to explicitly release the storage. Note that storage allocated in subpool 243 is not released by GCS task termination, and will need to be explicitly released.

### ,TYPE=ENCRYPT ,TYPE=EXTRACT ,TYPE=EXTRACTN ,TYPE=REPLACE

specifies the type of function to be performed by the extract-function routine.

## ENCRYPT

Allows RACF to provide an authentication token to be used in verifying a user's identity. The ENCRYPT keyword specifies the user-authentication key to be used for authentication, and the authentication method. The first eight bytes of the area pointed to by the ENTITY or ENTITYX operand is used as the clear-text data to be processed by the INST, DES, and STDDES authentication routines. The HASH method uses the user-authentication key as clear-text data and masks the data instead of encrypting it. If ENTITY or ENTITYX is not specified, or ENTITYX is specified with zero for the buffer length and zero for the actual entity-name length, the user ID from the current ACEE is used as the clear-text data. If TYPE=ENCRYPT is specified, no work area is returned.

## EXTRACT

Extract information from any field in any profile.

The profile templates in Appendix B, "RACF Database Templates," on page 293 define the type and name of each field in each profile. If you specify EXTRACT, RACF extracts information from the profile determined by the ENTITY or ENTITYX and CLASS keywords.

Specifically, RACF extracts (from the RACF database) the fields specified in the FIELDS keyword from the segment specified by the SEGMENT keyword.

Otherwise, you can obtain the default user-class information from the current user's profile (the specified or default ACEE) if you do the following:

- Specify the USER class or do not specify the CLASS= keyword.
- Do not specify the SEGMENT and FIELDS keywords.
- Do not specify the ENTITY or ENTITYX keyword, or specify ENTITYX with zero for the buffer length and zero for the actual entity-name length.

When the default information is taken from the current user's profile (the specified or default ACEE), there is no I/O to the RACF database, and the user's ID and default connect group are extracted from the current ACEE. This also results in returning the language information as follows:

- If the user's primary and secondary languages are available, they are extracted from the current ACEE, along with a code indicating that the reported languages are defined in the user's profile.
- If the user's primary and secondary languages are not available in the user's profile, the installation default primary and secondary languages set by SETROPTS are returned, along with a code indicating that the reported languages are the installation default.

Additionally, if the user's work attributes (WORKATTR) information is available, it will also be extracted from the ACEE. For the format of the WORKATTR information returned from the ACEE, see "RXTW" on page 429

To use TYPE=EXTRACT to extract field information from a profile, you must specify RELEASE=1.8 or a later release number.

Note: If you specify TYPE=EXTRACT, do not specify ENCRYPT.

Upon return, register 1 contains the address of a result area that begins with a fullword containing the length and subpool number of the area. See <u>"RXTW" on page 429</u> for the mapping of this area. It is your responsibility to issue a FREEMAIN to release the area after you are through using it. See the description of the SUBPOOL keyword.

In general, RACF returns field data in the order it was specified, with a 4-byte length field preceding each profile field. The following lists show what is returned for different types of extractions:

- For a single field, you get:
  - A 4-byte length field that contains the length of the field that follows
  - If the requested field is a variable-length field, there is no additional length byte.

- For a combination field (representing one or more fields), you receive:
  - A 4-byte length field that contains the combined length of all the fields that follow
  - A combination field made up of 4-byte length fields followed by their respective individual data fields.

Total length of combination field |
4 bytes of data (length of data1) | data1 |
4 bytes of data (length of data2) | data2 |

- For a single field within a repeat group, you receive:
  - A 4-byte length field that contains the combined length of all the fields that follow
  - A 4-byte length field that indicates the length of the specified field in the first occurrence of the repeat group. This is followed by a 4-byte length field that indicates the length of the specified field in the second occurrence of the repeat group. This order repeats until all the occurrences of the repeat group are accounted for.

+----+ | Total length of all the following fields |

- For a combination field (representing one or more fields) within a repeat group, you receive:
  - A 4-byte length field that contains the combined length of all the fields that follow
  - A combination field consisting of a 4-byte length field indicating the length of the individual data field that follows it, followed by the next 4-byte length field indicating the length of the next individual data field. This order repeats until all the individual fields that make up the combination field are accounted for. The order begins again for the next occurrence of the repeat group.

```
+----+
the |
Total length of all occurences of
the |
group |
+----+
Combination field from first
occurence of repeat group -->
Combination field from next
occurence of repeat group -->
i 4 bytes of data (length of data1) | data1 |
i 4 bytes of data (length of data1) | data1 |
i 4 bytes of data (length of data2) | data2 |
i 4 bytes of data (length of data2) | data2 |
i 4 bytes of data (length of data2) | data2 |
i 4 bytes of data (length of data2) | data2 |
i 4 bytes of data (length of data2) | data2 |
i 4 bytes of data (length of data2) | data2 |
i 4 bytes of data (length of data2) | data2 |
i 4 bytes of data (length of data2) | data2 |
```

• When you specify the name of a repeat-group count field, you retrieve the 4-byte length followed by the 4-byte repeat group count.

When a field to be extracted is empty, the following results:

- For fixed length fields, RACF returns the default as specified by the template definitions. The default for flag fields is X'00'. The default for fixed-length fields in the BASE segment of the profile is binary 1(s). The default for fixed length fields in other segments is binary zeros.
- For variable-length fields, RACF returns a length of zero and no data.

#### EXTRACTN

Upon return, register 1 contains the address of a result area that begins with a fullword containing the area's subpool number and length. To see the format of the result area, see the explanation of TYPE=EXTRACT, above and <u>"RXTW" on page 429</u>. At offset 6 in the result area, there is a flag. If the flag has a X'80', the name returned is generic.

If you specify EXTRACTN, the macro extracts information from the profile that follows the profile determined by the ENTITY or ENTITYX and CLASS keywords. From that next profile, RACF extracts the fields specified in the FIELDS keyword from the segment specified by the SEGMENT keyword. In addition, RACF returns the name of the profile from which it extracted the data.

## Note:

- 1. If you specify TYPE=EXTRACTN, do not specify ENCRYPT=.
- To retrieve all profiles within a class, the database must be processed twice, once to extract all discrete profiles and once again to extract all generic profiles (see <u>"Example 2" on page 110</u>). In exception, the DATASET class needs to be processed only once to extract all discrete and generic profiles. (See <u>"Example 3" on page 112</u>.)

#### REPLACE

Use of the REPLACE option to update a profile requires a thorough knowledge of the interrelationships of fields within a profile, and of the potential relationships between profiles. For instance, if you use RACROUTE REQUEST=EXTRACT to update a password, you should also update the password change date. However, since you cannot update the password history,

subsequent password changes (by PASSWORD or LOGON, for example) could allow the old password to be used again.

If you specify TYPE=REPLACE, RACF takes the information in the fields specified in the FIELDS parameter and pointed to by SEGDATA, and places that information in the designated segment. (The segment is within the profile determined by the ENTITY or ENTITYX and CLASS keywords.) If you specify TYPE=REPLACE, you must specify FIELDS, SEGDATA=, and RELEASE=1.8 or later. If you want to replace a segment other than the base segment, you must specify the SEGMENT keyword with the segment you want. If you do not specify SEGMENT, the segment defaults to the base segment.

Note: If you specify TYPE=REPLACE, do not specify ENCRYPT=.

#### ,VOLSER=volser addr

specifies the volume serial number as follows:

- For non-VSAM DASD data sets and for tape data sets, this specifies the volume serial number of the volume on which the data set resides.
- For VSAM DASD data sets and tape data sets, this specifies the volume serial number of the catalog controlling the data set.

The field pointed to by the VOLSER address contains the volume serial number. If necessary, you must pad it to the right with blanks so it contains six characters.

If you specify VOLSER, you must specify RELEASE=1.8 or later.

VOLSER is valid with CLASS=DATASET.

**On z/VM,** data sets may exist on OS or DOS minidisks or on tape volumes, but the z/VM operating system does not use RACROUTE to provide security for these data sets.

#### ,MF=S

specifies the standard form of the RACROUTE REQUEST=EXTRACT macro instruction.

## **Return Codes and Reason Codes**

When you execute the macro, space for the RACF return code and reason code is reserved in the first two words of the RACROUTE parameter list. You can access them using the ICHSAFP mapping macro, by loading the ICHSAFP pointer with the label that you specified on the list form of the macro. When control is returned, register 15 contains the SAF return code.

## Note:

All return and reason codes are shown in hexadecimal.

#### SAF Return Code Meaning

00

RACROUTE REQUEST=EXTRACT has completed successfully.

### RACF Return Code Meaning

## 00

The extraction, replacement, or encoding completed successfully.

For DERIVE requests:

Reason Code Meaning

00

Some of the values are derived from the USER profile, and some may be derived from the GROUP profile.

High-level qualifier returned as RESOWNER, which matched a valid USER.

#### 08

DFP data returned from an EXTRACT request from USER profile was actually from the user's default connect group.

### **0C**

High-level qualifier returned as RESOWNER, which matched a valid GROUP.

## 24

RESOWNER field matched a valid USER.

#### 28

RESOWNER field matched a valid GROUP.

For other requests:

#### 2C

At least one, but not all, of the fields requested failed to be retrieved because of field-level access checking.

#### 04

The requested function could not be performed.

#### RACF Return Code Meaning

#### 00

No security decision could be made.

#### Reason Code Meaning

## 00

The RACF router was not loaded; the request, resource, subsystem combination could not be found in the RACF ROUTER table; no successful exit processing can take place.

#### 04

An ESTAE environment could not be established, or if Register 0 contains a reason code of 1, neither EXTRACT, EXTRACTN, REPLACE, nor ENCRYPT was specified for TYPE=.

## 08

For TYPE=EXTRACT, TYPE=EXTRACTN, or TYPE=REPLACE, the profile could not be found, or one of the other errors shown by the reason code has occurred.

## **Reason Code**

Meaning

## 00

No profile found.

# 04

08

Segment not found.

## 14

For EXTRACT:

Neither the RESOWNER field nor the high-level qualifier matched a valid USER or GROUP.

Field-level access checking failed. The field class may not be active.

## 18

For MATCHGN=YES with ENTITYX= specified, the buffer length specified was too small to return the matching generic profile.

## 0C

RACF is inactive.

The extract operation failed. Register 0 contains the RACF-manager return code that caused termination. This return code is not used for the encrypt function. The manager return code and reason codes are returned in the low-order and high-order halfwords of register 0.

#### 14

For TYPE=ENCRYPT or TYPE=EXTRACT of USER class data, ENTITY or ENTITYX was not specified and no ACEE exists or the ACEE was not for a defined user.

#### Reason Code Meaning

00

No ACEE exists.

.....

04

ACEERACF bit is off.

#### 80

The requested function failed.

## **RACF Return Code**

## Meaning

### 18

A parameter-list error was encountered.

## Reason Code Meaning

## 04

For a TYPE=REPLACE request, FIELDS= was not specified.

## 08

Invalid type specified.

## **0C**

Invalid number of fields.

## 10

Invalid class-name specified.

#### 14

Invalid version in parameter list.

#### 18

Invalid subpool specified.

#### 1C

Invalid parameter length.

### 20

For TYPE=REPLACE request, SEGDATA= was not specified.

#### 24

Invalid entity name specified.

#### 2C

For TYPE=ENCRYPT request, no user-authentication key was specified.

## 30

Invalid encoding method.

#### 34

ENTITY= or ENTITYX= was not specified with TYPE=REPLACE, TYPE=EXTRACTN, or TYPE=EXTRACT with class other than USER.

## 38

Multiple profiles and no volume specified.

#### 3C

Profile found, but the wrong volume serial number was specified.

For the ENTITYX format, both the entity-name length and the buffer length are zero.

### 48

Invalid entity-name length with the ENTITY or ENTITYX keyword:

- The specified length is less than zero.
- The specified length is one of the following:
  - Greater than 44 if CLASS=DATASET
  - Greater than 8 if CLASS=USER or GROUP
  - Greater than 17 if CLASS=CONNECT
  - Greater than the maximum for the specified class as defined in the class descriptor table.
- For a TYPE=ENCRYPT request, the specified length is not zero or eight.

#### 4C

Invalid buffer length specified with ENTITYX keyword:

- Less than zero
- Greater than 255
- Not zero but less than the entity name length.

## 50

The entity name contains a blank.

• If the ENTITYX keyword is specified and the entity-name length is given, the name has a blank in the beginning, in the middle, or at the end.

## 54

For a TYPE=ENCRYPT request for the STDDES authentication method, the specified data length is not 8.

## 5C

For a TYPE=EXTRACT request of user-class data that is defaulted from the ACEE, FIELDS= and SEGMENT= are not permitted because the user ID in the ACEE is not that of a RACF-defined user.

## 64

Indicates that the CHECK subparameter of the RELEASE keyword was specified on the execute form of the RACROUTE REQUEST=EXTRACT macro; however, the list form of the macro does not have the same RELEASE parameter. It also indicates that the TYPE parameters specified on the list and execute forms may not be the same TYPE. Macro processing terminates.

## Example 1

**Operation:** The following is an example of a RACROUTE REQUEST=EXTRACT that uses the STDDES authentication method to process the data in RANDATA, using the data in SESSNKEY as the authentication key. The function overlays the data in SESSNKEY with the product of the authentication process.

RACROUTE	REQUEST=EXTRACT,TYPE=ENCRYPT, BRANCH=YES, ENTITY=RANDATA, ENCRYPT=(SESSNKEY,STDDES), RELEASE=1.9, WORKA=RACWK	X X X X X
	C CL8'RANDATA1' DC AL1(8),CL8'SESSNKEY'	

## Example 2

**Operation:** The following is an example of a RACROUTE REQUEST=EXTRACT with EXTRACTN. It retrieves all profiles within any class (except the DATASET class). The database must be processed twice, once to extract all discrete profiles and once to extract all generic profiles.

```
EXTRINGR CSECT
*
*
         Entry Linkage
*
         STM
               14,12,12(13)
                                           Push caller registers
         BALR 12,0
                                           Establish
         USING *,12
                                           ... addressability
         GETMAIN R, LV=DYNLEN
                                           Get dynamic storage
         LR
               11,1
                                           Move getmained address to R11
         USING DYNAREA,11
                                           Addressability to DSECT
               13, SAVEAREA+4
         ST
                                           Save caller save area address
         LA
               15, SAVEAREA
                                           Get address of own save area
         ST
               15,8(13)
                                           Store in caller save area
         LR
               13,15
                                           Get address of own save area
*
         Initialize variables in dynamic storage area
*
*
*
         MVC
               ENTXBLEN, H6
                                           Set buffer length to 6
         MVC
               ENTXNLEN, HO
                                           Set entity length to 0
               ENTXNAME, BLNKNAME
         MVC
                                           Set entity name to blanks
*
*
         Copy static RACROUTE to dynamic GETMAINed areas
*
         MVC
               DYNRACR(RACRLEN), STATRACR
*
         Loop to retrieve the OWNER field from all discrete
*
         profiles in the TAPEVOL class.
*
DISLOOP
         EQU
                                           Start of discrete loop
         RACROUTE REQUEST=EXTRACT, TYPE=EXTRACTN, ENTITYX=ENTXBUFF
              FIELDS=FIELDS,WORKA=WORKAREA,RELEASE=1.9,MF=(E,DYNRACR)
         LTR
               15,15
                                           Check return code
         BNZ
               TRYGEN
                                           Exit on nonzero return code
*
                                           to search for generic profiles
*
*
*
         Do discrete TAPEVOL profile processing here.
*
*
*
                                           Free storage for this profile
         XR
               3,3
                                           Zero out register 3
         XR
               2,2
                                           Zero out register 2
                                           Base the result area on
         USING EXTWKEA,1
                                           register 1
*
         ICM
               3,1,EXTWSP
                                           Move the result area subpool
                                           into register 3
         ICM
               2,7,EXTWLN
                                           Move the result area length
                                           into register 2
*
         DROP
               1
                                           Drop basing on register 1
         FREEMAIN R, LV=(2), A=(1), SP=(3)
                                           Free storage before processing
                                           next profile
*
         В
               DISLOOP
                                           Process next discrete profile
*
TRYGEN
         EQU
                                           Search for generic profiles
               *
*
         MVC
               ENTXBLEN, H6
                                           Set buffer length to 6
         MVC
               ENTXNLEN, HO
                                           Set entity length to 0
         MVC
               ENTXNAME, BLNKNAME
                                           Set entity name to blanks
         SLR
               15,15
                                           Clear return code
*
         Modify request to set GENERIC to YES
*
*
         RACROUTE REQUEST=EXTRACT, TYPE=EXTRACTN, GENERIC=YES,
                                                                           *
               RELEASE=1.9, MF=(M, DYNRACR)
*
*
         Loop to retrieve the OWNER field from all generic
         profiles in the TAPEVOL class.
*
GENLOOP
         EQU
                                           Start of generic loop
               *
*
         RACROUTE REQUEST=EXTRACT, TYPE=EXTRACTN, ENTITYX=ENTXBUFF,
```

FIELDS=FIELDS, WORKA=WORKAREA, RELEASE=1.9, MF=(E, DYNRACR) LTR 15,15 Check return code DONE BNZ Exit on nonzero return code \* \* Do generic TAPEVOL profile processing here. \* \* \* Free storage for this profile \* XR 3,3 Zero out register 3 2,2 XR Zero out register 2 USING EXTWKEA,1 Base the result area on register 1 \* ICM 3,1,EXTWSP Move the result area subpool \* into register 3 ICM 2,7,EXTWLN Move the result area length into register 2 \* Drop basing on register 1 DROP 1 FREEMAIN R,LV=(2),A=(1),SP=(3) Free storage before processing next profile \* \* GENLOOP В Process next generic profile \* Return to caller \* Return to caller Caller's save area address DONE EQU 13, SAVEAREA+4 L FREEMAIN R, LV=DYNLEN, A=(11) LM 14,12,12(13) Get dynamic storage Pop registers SLR 15,15 Clear return code BR 14 Return to caller \* Static RACROUTE area \* STATRACR RACROUTE REQUEST=EXTRACT, TYPE=EXTRACTN, ENTITYX=\*-\*, FIELDS=\*-\*, SEGMENT='BASE', CLASS='TAPEVOL', GENERIC=ASIS, WORKA=\*-\*, RELEASE=1.9, MF=L RACRLEN EQU \*-STATRACR Length of RACROUTE \* Constants \* ΗO DC H'0' H'6' H6 DC CL6' BLNKNAME DC FIELDS DC A(1)DC CL8'OWNER' \* \* Result area mapping \* IRRPRXTW \* \* Dynamic area DYNAREA DSECT DYNRACR RACROUTE REQUEST=EXTRACT, TYPE=EXTRACTN, ENTITYX=\*-\*, FIELDS=\*-\*, SEGMENT='BASE', CLASS='TAPEVOL', GENERIC=ASIS, WORKA=\*-\*, RELEASE=1.9, MF=L \* \* ENTITYX structure ENTXBUFF DS 0CL10 ENTITYX structure ENTXBLEN DS Entity name buffer length Н ENTXNLEN DS Entity name actual length Н ENTXNAME DS CL6 Entity name Work and save areas WORKAREA DS 128F Work area SAVEAREA DC 18F'0' Save area DYNLEN EQU \*-DYNAREA Dynamic area length \* END

## **Example 3**

**Operation:** The following is an example of a RACROUTE REQUEST=EXTRACT with EXTRACTN. It retrieves all profiles within the DATASET class. The database needs to be processed only once to extract all discrete and generic profiles in the DATASET class.

```
EXTRTNDS CSECT
*
*
         Entry Linkage
*
         STM
                14,12,12(13)
                                            Push caller registers
         BALR 12,0
                                            Establish .
         USING *,12
                                            ... addressability
         GETMAIN R, LV=DYNLEN
                                            Get dynamic storage
         LR
                11,1
                                            Move getmained address to R11
         USING DYNAREA,11
                                            Addressability to DSECT
                13, SAVEAREA+4
                                            Save caller save area address
         ST
         LA
                15, SAVEAREA
                                            Get address of own save area
         ST
                15,8(13)
                                            Store in caller save area
         LR
                13,15
                                            Get address of own save area
*
*
         Initialize variables in dynamic storage area
*
*
         MVC
                ENTXBLEN, H44
                                            Set buffer length to 44
         MVC
                ENTXNLEN, HO
                                            Set entity length to 0
                ENTXNAME, BLNKNAME
         MVC
                                            Set entity name to blanks
*
*
         Copy static RACROUTE to dynamic GETMAINed areas
*
         MVC
                DYNRACR(RACRLEN), STATRACR
*
         Loop to retrieve the OWNER field from all DATASET
*
         profiles for each high level qualifier. Generic
*
         profiles are retrieved first.
*
LOOP
         EOU
                                            Start of loop
         RACROUTE REQUEST=EXTRACT, TYPE=EXTRACTN, ENTITYX=ENTXBUFF
               FIELDS=FIELDS, WORKA=WORKAREA, RELEASE=1.9, MF=(E, DYNRACR)
         LTR
                15,15
                                            Check return code
         BNZ
                DONE
                                            Exit on nonzero return code
*
*
         Do DATASET profile processing here.
*
*
*
                                            Free storage for this profile
         USING EXTWKEA,1
                                            Base the result area on
*
                                            register 1
         MVC
                DYNGENRC, EXTFLAG
                                            Make a local copy of generic
*
                                            flag
         XR
                3.3
                                            Zero out register 3
         ICM
                3,1,EXTWSP
                                            Move the result area subpool
                                            into register 3
*
         XR
                                            Zero out register 2
                2.2
         ICM
                2,7,EXTWLN
                                            Move the result area length
                                            into register 2
         DROP
                                            Drop basing on register 1
         FREEMAIN R, LV=(2), A=(1), SP=(3)
                                            Free storage before processing
                                            next profile
*
*
         TΜ
                DYNGENRC, X'80'
                                            Check generic bit
                                            Branch if generic bit is on
         BO
                GENERIC
                                            Otherwise, profile is not generic, so set GENERIC to
*
*
                                            ĀSIS
*
         RACROUTE REQUEST=EXTRACT, TYPE=EXTRACTN, GENERIC=ASIS,
                RELEASE=1.9, MF=(M, DYNRACR)
         В
                LOOP
                                            Process next profile
GENERIC EQU
                *
                                            Profile name is generic,
                                            so set GENERIC to YES
*
         RACROUTE REQUEST=EXTRACT, TYPE=EXTRACTN, GENERIC=YES,
                                                                            *
                RELEASE=1.9, MF=(M, DYNRACR)
*
         В
                LOOP
                                            Process next profile
*
         Return to caller
*
DONE
         EQU
                                            Return to caller
                *
```

```
13, SAVEAREA+4
                                               Caller's save area address
          FREEMAIN R, LV=DYNLEN, A=(11)
                                               Get dynamic storage
          LM
                 14,12,12(13)
                                               Pop registers
                 15,15
          SLR
                                               Clear return code
          BR
                 14
                                               Return to caller
*
*
          Static RACROUTE area
STATRACR RACROUTE REQUEST=EXTRACT, TYPE=EXTRACTN, ENTITYX=*-*,
                                                                                  *
                 FIELDS=*-*, SEGMENT='BASE', CLASS='DATASET',
GENERIC=ASIS, WORKA=*-*, RELEASE=1.9, MF=L
                                                                                  +
RACRLEN EQU
                 *-STATRACR
                                              Length of RACROUTE
*
*
          Constants
                 H'0'
ΗO
          DC
H44
                 H'44'
          DC
BLNKNAME DC
                 CL44' '
FIELDS
          DC A(1)
          DC CL8'OWNER'
*
*
          Result area mapping
*
          IRRPRXTW
*
*
          Dynamic area
DYNAREA DSECT
          RACROUTE REQUEST=EXTRACT, TYPE=EXTRACTN, ENTITYX=*-*,
FIELDS=*-*, SEGMENT='BASE', CLASS='DATASET',
DYNRACR
                 GENERIC=ASIS,WORKA=*-*,RELEASE=1.9,MF=L
*
*
          ENTITYX structure
ENTXBUFF DS
                 0CL48
                                               ENTITYX structure
ENTXBLEN DS
                 н
                                               Entity name buffer length
ENTXNLEN DS
                 Н
                                               Entity name actual length
ENTXNAME DS
                 CL44
                                               Entity name
*
          Work and save areas
*
WORKAREA DS
                 128F
                                               Work area
SAVEAREA DC
                 18F'0'
                                               Save area
DYNGENRC DS
                 CL1
                                               Local copy of generic flag
DYNLEN
          EQU
                 *-DYNAREA
                                               Dynamic area length
*
          END
```

## **RACROUTE REQUEST=EXTRACT (List Form)**

The list form of the RACROUTE REQUEST=EXTRACT macro is written as follows. Refer to the Standard Form of the RACROUTE REQUEST=EXTRACT macro to determine additional parameters that are required by the time the RACROUTE service is invoked using the Execute form of the macro.

name	<i>name</i> : Symbol. Begin <i>name</i> in column 1.
<b>_</b>	One or more blanks must precede RACROUTE.
RACROUTE	
	One or more blanks must follow RACROUTE.

REQUEST=EXTRACT

,TYPE=EXTRACT ,TYPE=EXTRACTN ,TYPE=REPLACE ,TYPE=ENCRYPT

,ACEE=acee addr acee addr: A-type address

,ENTITY=profile name addr profile name addr: A-type address ,ENTITYX=extended profile name extended profile name addr: A-type address addr

,FLDACC=YES ,FLDACC=NO

Default: FLDACC=NO

**Default:** GENERIC=ASIS

number: See Standard Form

,GENERIC=ASIS ,GENERIC=YES

,RELEASE=number

Default: RELEASE=1.6

,VOLSER=vol addr vol addr: A-type address

,MF=L

## If TYPE=EXTRACT or EXTRACTN is specified:

,CLASS='class name' ,CLASS=class name addr	<i>class name</i> : 1- to 8-character name <i>class name addr</i> : A-type address <b>Default:</b> CLASS='USER'
,DATEFMT=YYYYDDDF ,DATEFMT=YYDDDF	<b>Default:</b> DATEFMT=YYDDDF
,DERIVE=YES	See explanation of keyword. <b>Default:</b> Normal processing

,FIELDS=field addr	<i>field addr</i> : A-type address
,SEGMENT='segment name' ,SEGMENT=segment name addr	segment name: 1- to 8-character name segment name addr: A-type address
,SUBPOOL=subpool number	subpool number: Decimal digit 0-255 <b>Default:</b> See explanation for SUBPOOL keyword in <u>"RACROUTE</u> REQUEST=EXTRACT (Standard Form)" on page 93.

## If TYPE=REPLACE is specified:

,CLASS='class name'	class name: 1- to 8-character name
,CLASS=class name addr	class name addr: A-type address
	Default: CLASS='USER'
,DATEFMT=YYYYDDDF	
	Default: DATEFMT=YYDDDF
,FIELDS=field addr	field addr: A-type address
,MATCHGN=YES	
,MATCHGN=NO	Default: MATCHGN=NO
	segment data addr: A-type address
,SEGMENT='segment name'	segment name: 1- to 8-character name
,SEGMENT=segment name addr	segment name addr: A-type address

## If TYPE=ENCRYPT is specified:

,ENCRYPT=(data addr,DES)	data addr: A-type address
,ENCRYPT=(data addr,HASH)	
,ENCRYPT=(data addr,INST)	
,ENCRYPT=(data addr,STDDES)	

The parameters are explained under the standard form of the RACROUTE REQUEST=EXTRACT macro with the following exception:

### ,MF=L

specifies the list form of the RACROUTE REQUEST=EXTRACT macro.

## **RACROUTE REQUEST=EXTRACT (Execute Form)**

The execute form of the RACROUTE REQUEST=EXTRACT macro is written as follows. Refer to the Standard Form of the RACROUTE REQUEST=EXTRACT macro to determine additional parameters that are required by the time the RACROUTE service is invoked using the Execute form of the macro.

пате	<i>name</i> : Symbol. Begin <i>name</i> in column 1.
	One or more blanks must precede RACROUTE.
RACROUTE	
	One or more blanks must follow RACROUTE.
REQUEST=EXTRACT	
,ACEE=acee addr	acee addr: Rx-type address or register (2) - (12)
,ENTITY=profile name addr	profile name addr: Rx-type address or register (2) - (12)
,ENTITYX=extended profile name addr	extended profile name addr: Rx-type address or register (2) - (12)
,FLDACC=YES ,FLDACC=NO	
,GENERIC=ASIS ,GENERIC=YES	
,RELEASE=number	number: See Standard Form
,RELEASE=(,CHECK) ,RELEASE=( <i>number</i> ,CHECK)	<b>Default:</b> RELEASE=1.6
,TYPE=EXTRACT	
,TYPE=EXTRACTN	
,TYPE=REPLACE	
,TYPE=ENCRYPT	
,VOLSER=vol addr	<i>vol addr</i> : Rx-type address or register (2) - (12)

,MF=(E,ctrl addr)	<i>ctrl addr</i> : Rx-type address register (1), or register (2) - (12)
If TYPE=EXTRACT or EXTRACTN	l is specified:
,CLASS=class name addr	class name addr: Rx-type address or register (2) - (12)
,DATEFMT=YYYYDDDF ,DATEFMT=YYDDDF	Default: DATEFMT=YYDDDF
,DERIVE=YES	See explanation of keyword.
,FIELDS=field addr	field addr: Rx-type address or register (2) - (12)
,MATCHGN=YES ,MATCHGN=NO	
,SEGMENT=segment name addr	segment name addr: Rx-type address or register (2) - (12)
,SUBPOOL=subpool number	subpool number: Decimal digit 0-255
If TYPE=REPLACE is specified:	
,CLASS=class name addr	class name addr: Rx-type address or Register (2) - (12)
,DATEFMT=YYYYDDDF ,DATEFMT=YYDDDF	Default: DATEFMT=YYDDDF
,FIELDS=field addr	field addr: Rx-type address or register (2) - (12)
,SEGDATA=segment data addr	segment data addr: Rx-type address or register (2) - (12)
,SEGMENT=segment name addr	segment name addr: Rx-type address or register (2) - (12)
If TYPE=ENCRYPT is specified:	
,ENCRYPT=(data addr,DES) ,ENCRYPT=(data addr,HASH)	<i>data addr</i> : Rx-type address or register (2) - (12)

,ENCRYPT=(*data addr*,INST)

,ENCRYPT=(data addr,STDDES)

The parameters are explained under the standard form of the RACROUTE REQUEST=EXTRACT macro with the following exceptions:

#### ,MF=(E,ctrl addr)

specifies the execute form of the RACROUTE REQUEST=EXTRACT macro, using a remote, controlprogram parameter list.

## ,RELEASE=number

```
,RELEASE=(,CHECK)
,RELEASE=(number,CHECK)
```

specifies the RACF release level of the parameter list to be generated by this macro.

**Note:** RELEASE=1.10 is only supported by the RACROUTE REQUEST=EXTRACT macro Invocations of this macro can specify RELEASE=1.10 or lower. Invocations by other RACROUTE macros with RELEASE=1.10 will result in failure.

Certain parameters can be specified only with particular releases. If you specify a parameter with an incompatible release level, the parameter is not accepted by macro processing. An error message is issued at assembly time.

The default is RELEASE=1.6.

When you specify the RELEASE keyword, checking is done at assembly time. Compatibility between the list and execute forms of the RACROUTE REQUEST=EXTRACT macro will be validated at execution time if you specify the CHECK subparameter on the execute form of the macro.

The size of the list form expansion must be large enough to accommodate all parameters defined by the RELEASE keyword on the execute form of the macro. Otherwise, when CHECK processing is requested, the execute form of the macro is not done, and a return code of X'64' is returned.

## **RACROUTE REQUEST=EXTRACT (Modify Form)**

The modify form of the RACROUTE REQUEST=EXTRACT macro is written as follows. Refer to the Standard Form of the RACROUTE REQUEST=EXTRACT macro to determine additional parameters that are required by the time the RACROUTE service is invoked using the Execute form of the macro.

пате	<i>name</i> : Symbol. Begin <i>name</i> in column 1.
<u>ц</u>	One or more blanks must precede RACROUTE
RACROUTE	
<u>ц</u>	One or more blanks must follow RACROUTE.

## REQUEST=EXTRACT

,ACEE=acee addr	acee addr: Rx-type address or register (2) - (12)	
,ENTITY=profile name addr ,ENTITYX=extended profile name addr	profile name addr: Rx-type address or register (2) - (12) extended profile name addr: Rx-type address or register (2) - (12)	
,FLDACC=YES ,FLDACC=NO		
,GENERIC=ASIS ,GENERIC=YES		
,RELEASE= <i>number</i> ,RELEASE=(,CHECK) ,RELEASE=( <i>number</i> ,CHECK)	<i>number</i> : See Standard Form <b>Default:</b> RELEASE=1.6	
,TYPE=EXTRACT ,TYPE=EXTRACTN ,TYPE=REPLACE ,TYPE=ENCRYPT		
,VOLSER=vol addr	<i>vol addr</i> : Rx-type address or register (2) - (12)	
,MF=(M,ctrl addr)	<i>ctrl addr</i> : Rx-type address register (1), or register (2) - (12)	
If TYPE=EXTRACT or EXTRACTN is specified:		
,CLASS=class name addr	class name addr: Rx-type address or register (2) - (12)	
,DATEFMT=YYYYDDDF ,DATEFMT=YYDDDF	<b>Default:</b> DATEFMT=YYDDDF	
,DERIVE=YES	See explanation of keyword.	
,FIELDS=field addr	field addr: Rx-type address or register (2) - (12)	
,MATCHGN=YES ,MATCHGN=NO		

,SEGMENT=segment name addr	segment name addr: Rx-type address or register (2) - (12)
,SUBPOOL=subpool number	subpool number: Decimal digit 0-255
If TYPE=REPLACE is specified:	
,CLASS=class name addr	class name addr: Rx-type address or register (2) - (12)
,DATEFMT=YYYYDDDF	
,DATEFMT=YYDDDF	<b>Default:</b> DATEFMT=YYDDDF
,FIELDS=field addr	field addr: Rx-type address or register (2) - (12)
,SEGDATA=segment data addr	segment data addr: Rx-type address or register (2) - (12)
,SEGMENT=segment name addr	segment name addr: Rx-type address or register (2) - (12)
If TYPE=ENCRYPT is specified:	

,ENCRYPT=(data addr,DES)	data addr: Rx-type address or register (2) - (12)
,ENCRYPT=(data addr,HASH)	
,ENCRYPT=(data addr,INST)	
,ENCRYPT=(data addr,STDDES)	

The parameters are explained under the standard form of the RACROUTE REQUEST=EXTRACT macro with the following exceptions:

## ,RELEASE=number ,RELEASE=(,CHECK) ,RELEASE=(number,CHECK)

specifies the RACF release level of the parameter list to be generated by this macro.

**Note:** RELEASE 1.10 is only supported by the RACROUTE REQUEST=EXTRACT macro. Invocations of this macro can specify RELEASE=1.10 or lower. Invocations by other RACROUTE macros with RELEASE=1.10 will result in failure.

Certain parameters can be specified only with particular releases. If you specify a parameter with an incompatible release level, the parameter is not accepted by macro processing. An error message is issued at assembly time.

The default is RELEASE=1.6.

When you specify the RELEASE keyword, checking is done at assembly time. Compatibility between the list and execute forms of the RACROUTE REQUEST=EXTRACT macro will be validated at execution time if you specify the CHECK subparameter on the execute form of the macro.

The size of the list form expansion must be large enough to accommodate all parameters defined by the RELEASE keyword on the execute form of the macro. Otherwise, when CHECK processing is requested, the execute form of the macro is not done, and a return code of X'64' is returned.

### ,MF=(M,ctrl addr)

specifies the modify form of the RACROUTE REQUEST=EXTRACT macro, using a remote, controlprogram parameter list.

## **RACROUTE REQUEST=FASTAUTH: Verify Access to Resources**

The RACROUTE REQUEST=FASTAUTH macro is used to check a user's authorization for access to a resource. RACROUTE REQUEST=FASTAUTH verifies access to those resources whose RACF profiles have been brought into main storage by the RACROUTE REQUEST=LIST facility.

RACROUTE REQUEST=FASTAUTH does not perform logging, gather statistics, or issue SVCs. Therefore, use of RACROUTE REQUEST=FASTAUTH is recommended only for applications that have stringent performance requirements.

Two installation exits associated with RACROUTE REQUEST=FASTAUTH can be used to make additional security checks or to instruct RACROUTE REQUEST=FASTAUTH to either accept or fail the request. You may write an application that uses RACROUTE REQUEST=LIST and RACROUTE REQUEST=FASTAUTH for authorization checking on a resource class and associated resource group that your installation defines.

When RACF is installed, the caller of RACROUTE REQUEST=FASTAUTH must have at least READ authority to the ICHCONN profile in the FACILITY class. For more details about the ICHCONN profile, see "Authorization to Issue RACROUTE Requests" on page 12.

## **RACROUTE REQUEST=FASTAUTH (Standard Form)**

The standard form of the RACROUTE REQUEST=FASTAUTH macro instruction is written as follows. For a description of additional keywords that you can code and additional parameters that are required on the RACROUTE request, but that are not specific to this request type, see the standard form of the RACROUTE macro.

## Note:

RACROUTE REQUEST=FASTAUTH requires an ACEE. For most applications, the system will have created an ACEE to represent the active user. However, for special cases where no ACEE exists, the invoker must create one before invoking RACROUTE REQUEST=FASTAUTH.

The most common way to create an ACEE is to issue a RACROUTE REQUEST=VERIFY, specifying ENVIR=CREATE. After all RACROUTE invocations are complete, the invoker should issue RACROUTE REQUEST=VERIFY with ENVIR=DELETE specified, to delete the ACEE previously created.

пате

name: Symbol. Begin name in column 1.

One or more blanks must precede RACROUTE.

RACROUTE

\_\_\_

One or more blanks must follow RACROUTE.

**REQUEST=FASTAUTH** 

## RACROUTE REQUEST=FASTAUTH (Standard Form)

,CLASS='class name' ,CLASS=class name addr	<i>class name</i> : 1- to 8-character class name <i>class name addr</i> : A-type address or register (2) - (12)
,ENTITY=entity addr	<i>entity addr</i> : A-type address or register (2) - (12)
,WKAREA=area addr	area addr: A-type address or register (2) - (12)
,ACEE=acee addr	acee addr: A-type address or register (2) - (12)
,APPL='applname' ,APPL=applname addr	<i>applname</i> : 1- to 8-character name <i>applname addr</i> : A-type address or register (2) - (12)
,ATTR=READ ,ATTR=UPDATE ,ATTR=CONTROL	<b>Default:</b> ATTR=READ
,ATTR=UPDATE	<b>Default:</b> ATTR=READ <i>reg</i> : Registers (2) - (12)
,ATTR=UPDATE ,ATTR=CONTROL ,ATTR=ALTER	

,MF=S

The parameters are explained as follows:

## ,ACEE=acee addr

specifies the address of the ACEE to be used to check authorization and to locate the in-storage profiles (REQUEST=LIST output) for the specified classes.

The ACEE used should have been created by a previous RACROUTE invocation (for example, REQUEST=VERIFY, ENVIR=CREATE). If no ACEE is specified, the request fails.

## ,APPL='applname'

## ,APPL=applname addr

specifies the name of the application requesting the authorization checking. This information is not used for the authorization-checking process but is made available to the installation exit or exits. If an address is specified, it should point to an 8-byte area containing the application name, left-justified and padded with blanks if necessary.

## ,ATTR=READ ,ATTR=UPDATE ,ATTR=CONTROL

## ,ATTR=ALTER

## ,ATTR=reg

specifies the access authority the user must have to the resource profile. The following definitions apply:

## READ

RACF user or group can open the resource only to read.

#### UPDATE

RACF user or group can open the resource to read or write.

#### CONTROL

For VSAM data sets, RACF user or group has authority equivalent to the VSAM control password.

For non-VSAM data sets and other resources, RACF user or group has UPDATE authority.

## ALTER

RACF user or group has total control over the resource.

If a register is specified, the register must contain one of the following codes in the low-order byte of the register:

X'02' READ X'04' UPDATE X'08' CONTROL X'80' ALTER

The default is READ.

#### ,CLASS='class name'

#### ,CLASS=class name addr

specifies that RACF authorization checking is to be performed for a resource of the specified class. If an address is specified, the address must point to an 8-byte field containing the class name.

#### ,ENTITY=entity addr

specifies that RACF authorization checking is to be performed for the resource whose name is pointed to by the specified address. The resource name is a 6-byte volume serial number for CLASS=DASDVOL or CLASS=TAPEVOL. The name must be left-justified and padded with blanks. The length of all other resource names is determined from the class-descriptor tables.

#### ,INSTLN=parm list addr

specifies the address of an area that contains information for the RACROUTE REQUEST=FASTAUTH installation exit. This address is passed to the exit routine when the exit is given control. The INSTLN parameter is used by application or installation programs to pass information to the RACROUTE REQUEST=FASTAUTH installation exit.

The address must point to a 1-byte length field, followed by the parameter list. Note that the parameter list must not contain any address.

#### ,RELEASE=number

specifies the RACF release level of the parameter list to be generated by this macro.

**Note:** RELEASE=1.10 is not supported on the RACROUTE REQUEST=FASTAUTH macro. Invocations of this macro must specify RELEASE=1.9.2 or lower.

To use the parameters associated with a release, you must specify the number of that release or a later release number. If you specify an earlier release level, the parameter is not accepted by macro processing, and an error message is issued at assembly time. When you specify the RELEASE keyword, checking is done at assembly time.

The default is RELEASE=1.6.

## ,WKAREA=area addr

specifies the address of a 16-word work area to be used by RACROUTE REQUEST=FASTAUTH. It must contain the following information:

#### Word 12

The reason code that will pass back to the RACROUTE REQUEST=FASTAUTH caller using register 0.

## Word 13

The return code that RACROUTE REQUEST=FASTAUTH passes back to the caller in register 15.

#### Word 14

The address of the in-storage profile used to determine authorization, or zero if no profile was found.

## Word 15

A value provided by a preprocessing installation exit, or zero if there was no preprocessing exit. This will be passed back to the caller in register 1.

#### MF=S

specifies the standard form of the RACROUTE REQUEST=FASTAUTH macro instruction.

## **Return Codes and Reason Codes**

When you execute the macro, space for the RACF return code and reason code is reserved in the first two words of the RACROUTE parameter list. You can access them using the ICHSAFP mapping macro, by loading the ICHSAFP pointer with the label that you specified on the list form of the macro. When control is returned, register 15 contains the SAF return code.

## Note:

All return and reason codes are shown in hexadecimal.

## SAF Return Code Meaning

00

RACROUTE REQUEST=FASTAUTH has completed successfully.

## RACF Return Code Meaning

#### 00

The user or group is authorized to use the resource.

## Reason Code

Meaning

## 00

The RACROUTE REQUEST=FASTAUTH return code indicates whether the caller is authorized to the resource, and that the access attempt is not within the scope of the audit or global audit specification.

#### 04

The RACROUTE REQUEST=FASTAUTH return code indicates whether the caller is authorized to the resource, and that the access attempt is within the scope of the audit or global audit specification. The RACROUTE REQUEST=FASTAUTH caller should log the attempt by issuing a RACROUTE REQUEST=AUTH for the resource that the caller is attempting to access.

#### 04

The requested function could not be performed.

## RACF Return Code Meaning

No security decision could be made.

### Reason Code Meaning

mean

00

The RACF router was not loaded; the request, resource, subsystem combination could not be found in the RACF ROUTER table; no successful exit processing can take place.

## 04

The resource or class name is not defined to RACF.

## 08

The requested function failed.

#### RACF Return Code Meaning

## 08

The user or group is not authorized to use the resource.

## Reason Code Meaning

## 00

The RACROUTE REQUEST=FASTAUTH return code indicates whether the caller is authorized to the resource, and that the access attempt is not within the scope of the audit or global audit specification.

## 04

The RACROUTE REQUEST=FASTAUTH return code indicates whether the caller is authorized to the resource, and that the access attempt is within the scope of the audit or global audit specification. The RACROUTE REQUEST=FASTAUTH caller should log the attempt by issuing a RACROUTE REQUEST=AUTH for the resource that the caller is attempting to access.

## 0C

RACF is not active.

## 10

A RACROUTE REQUEST=FASTAUTH installation exit error occurred.

## 18

Indicates the profile has a conditional access list, the port-of-entry field in the security token is blank-filled, and the port-of-entry class is active.

## 64

Indicates that the CHECK subparameter of the RELEASE keyword was specified on the execute form of the RACROUTE REQUEST=FASTAUTH macro; however, the list form of the macro does not have the same RELEASE parameter. Macro processing terminates.

## **RACROUTE REQUEST=FASTAUTH (List Form)**

The list form of the RACROUTE REQUEST=FASTAUTH macro instruction is written as follows. Refer to the Standard Form of the RACROUTE REQUEST=FASTAUTH macro to determine additional parameters that are required by the time the RACROUTE service is invoked using the Execute form of the macro.

name	<i>name</i> : Symbol. Begin <i>name</i> in column 1.
<b>_</b>	One or more blanks must precede RACROUTE.
RACROUTE	
	One or more blanks must follow RACROUTE.

REQUEST=FASTAUTH

,ACEE=acee addr	acee addr: A-type address
,APPL='applname' ,APPL=applname addr	<i>applname</i> : 1- to 8-character name <i>applname addr</i> : A-type address
,ATTR=READ ,ATTR=UPDATE ,ATTR=CONTROL ,ATTR=ALTER	<b>Default:</b> ATTR=READ
,CLASS='class name' ,CLASS=class name addr	<i>class name</i> : 1- to 8-character class name <i>class name addr</i> : A-type address
,ENTITY=entity addr	entity addr: A-type address
,INSTLN=parm list addr	parm list addr: A-type address
,RELEASE=number	<i>number</i> : See Standard Form <b>Default:</b> RELEASE=1.6
,WKAREA=area addr ,MF=L	area addr: A-type address

The parameters are explained under the standard form of the RACROUTE REQUEST=FASTAUTH macro instruction with the following exception:

,MF=L

specifies the list form of the RACROUTE REQUEST=FASTAUTH macro instruction.

## **RACROUTE REQUEST=FASTAUTH (Execute Form)**

The execute form of the RACROUTE REQUEST=FASTAUTH macro instruction is written as follows. Refer to the Standard Form of the RACROUTE REQUEST=FASTAUTH macro to determine additional parameters that are required by the time the RACROUTE service is invoked using the Execute form of the macro.

пате

name: Symbol. Begin name in column 1.

RACROUTE	One or more blanks must precede RACROUTE.
<b>L</b>	One or more blanks must follow RACROUTE. REQUEST=FASTAUTH.
REQUEST=FASTAUTH	
,ACEE=acee addr	acee addr: Rx-type address or register (2) - (12)
,APPL=applname addr	applname addr: Rx-type address or register (2) - (12)
,ATTR=READ ,ATTR=UPDATE ,ATTR=CONTROL ,ATTR=ALTER	
,ATTR=reg	<i>reg</i> : Register (2) - (12)
,CLASS=class name addr	class name addr: Rx-type address or register (2) - (12)
,ENTITY=entity addr	entity addr: Rx-type address or register (2) - (12)
,INSTLN=parm list addr	parm list addr: Rx-type address or register (2) - (12)
,RELEASE=number ,RELEASE=(,CHECK) ,RELEASE=(number,CHECK)	<i>number</i> : See Standard Form <b>Default:</b> RELEASE=1.6
,WKAREA=area addr	area addr: Rx-type address or register (2) - (12)
,MF=(E,ctrl addr)	<i>ctrl addr</i> : Rx-type address or register (1) - (12)

The parameters are explained under the standard form of the RACROUTE REQUEST=FASTAUTH macro instruction with the following exceptions:

## ,MF=(E,ctrl addr)

specifies the execute form of the RACROUTE REQUEST=FASTAUTH macro instruction, using a remote, control-program parameter list.

## ,RELEASE=number ,RELEASE=(,CHECK) ,RELEASE=(number,CHECK)

specifies the RACF release level of the parameter list to be generated by the macro.

**Note:** RELEASE=1.10 is not supported on the RACROUTE REQUEST=FASTAUTH macro. Invocations of this macro must specify RELEASE=1.9.2 or lower.

To use the parameters associated with a release, you must specify the number of that release or a later release number. If you specify an earlier release level, the parameter is not accepted by macro processing, and an error message is issued at assembly time.

When you specify the RELEASE keyword, checking is done at assembly time. Compatibility between the list and execute forms of the RACROUTE REQUEST=FASTAUTH macro will be validated at execution time if you specify the CHECK subparameter on the execute form of the macro.

The size of the list form expansion must be large enough to accommodate all parameters defined by the RELEASE keyword on the execute form of the macro. Otherwise, when CHECK processing is requested, the execute form of the macro is not done, and a return code of X'64' is returned.

## **RACROUTE REQUEST=LIST: Build In-Storage Profiles**

RACROUTE REQUEST=LIST builds in-storage profiles for RACF-defined resources. RACROUTE REQUEST=LIST processes only those resources described by class descriptors. Profiles must be built by RACROUTE REQUEST=LIST before RACROUTE REQUEST=FASTAUTH can be used to verify a user's access to a resource. The RACROUTE REQUEST=LIST macro improves resource authorization-checking performance.

When RACF is installed, the caller of RACROUTE REQUEST=LIST must have at least UPDATE authority to the ICHCONN profile in the FACILITY class. For details on the ICHCONN profile, see <u>"Authorization to</u> Issue RACROUTE Requests" on page 12.

## **RACROUTE REQUEST=LIST (Standard Form)**

The standard form of the RACROUTE REQUEST=LIST macro is written as follows. For a description of additional keywords that you can code and additional parameters the are required on the RACROUTE request, but that are not specific to this request type, see the standard form of the RACROUTE macro.

## Note:

RACROUTE REQUEST=LIST requires an ACEE. For most applications, the system will have created an ACEE to represent the active user. However, for special cases where no ACEE exists, the invoker must create one before invoking RACROUTE REQUEST=LIST.

The most common way to create an ACEE is to issue a RACROUTE REQUEST=VERIFY, specifying ENVIR=CREATE. After all RACROUTE invocations are complete, the invoker should issue RACROUTE REQUEST=VERIFY with ENVIR=DELETE specified, to delete the ACEE previously created.

пате

name: Symbol. Begin name in column 1.

One or more blanks must precede RACROUTE.

RACROUTE

\_\_\_

One or more blanks must follow RACROUTE.

## REQUEST=LIST

,CLASS='class name'	class name: 1- to 8-character name
,CLASS=class name addr	class name addr: A-type address or register (2) - (12)
,ACEE=acee addr	acee addr: A-type address or register (2) - (12)
,APPL='applname'	applname: 1- to 8-character name
,APPL=applname addr	applname addr: A-type address or register (2) - (12)
,ENVIR=CREATE ,ENVIR=DELETE	Default: ENVIR=CREATE
,FILTER=filter addr	filter addr: A-type address or register (2) - (12)
,INSTLN=parm list addr	parm list addr: A-type address or register (2) - (12)
,LIST=list addr	<i>list addr</i> : A-type address or register (2) - (12)
,OWNER=YES	
,OWNER=NO	Default: OWNER=NO
,RELEASE=number	number: 1.9.2, 1.9, 1.8.1, 1.8, 1.7, or 1.6
	Default: RELEASE=1.6

,MF=S

.

The parameters are explained as follows:

### ,ACEE=acee addr

specifies the address of the ACEE. RACF uses the ACEE to anchor the list of in-storage profiles.

The ACEE should have been created as the result of a previous RACROUTE invocation (for example, REQUEST=VERIFY,ENVIR=CREATE). You are required to specify the ACEE parameter.

## ,APPL='applname'

### ,APPL=applname addr

specifies the name of the application requesting the authorization-checking. This information is not used for the authorization-checking process but is made available to the installation exit or exits. If an

address is specified, it should point to an 8-byte area containing the application name, left-justified and padded with blanks if necessary.

## CLASS='class name'

### CLASS=class name addr

specifies that RACROUTE REQUEST=LIST is to build an in-storage profile for the resources of the specified class. If an address is specified, the address must point to an 8-byte field containing the class name, left-justified and padded with blanks, if necessary. The class name must be defined by a class descriptor; if not, the class is not considered to be defined.

# ,ENVIR=CREATE

## ,ENVIR=DELETE

specifies the action to be performed by the RACROUTE REQUEST=LIST macro.

### CREATE

In-storage profiles for the specified class are to be built. The RACROUTE REQUEST=LIST function issues a return code of 18 if an in-storage list currently exists for the specified class.

### DELETE

The in-storage profiles for the specified class are to be freed. If class is not specified, the instorage profiles for all classes are freed.

### Note:

- 1. The user issuing the RACROUTE REQUEST=LIST macro has the responsibility to ensure that no multitasking that results in the issuing of a RACROUTE REQUEST=AUTH, RACROUTE REQUEST=FASTAUTH, RACROUTE REQUEST=VERIFY, or RACROUTE REQUEST=LIST macro occurs at the same time as the RACROUTE REQUEST=LIST.
- 2. When a user has issued a RACROUTE REQUEST=LIST, ENVIR=CREATE to build in-storage profiles, it is the user's responsibility to issue a RACROUTE REQUEST=LIST, ENVIR=DELETE to delete the in-storage profiles when they are no longer needed. Failure to do so may cause unpredictable results.

### ,FILTER=filter addr

specifies the address of a generic filter string, which RACF uses to search the RACF database and select profile names for which RACROUTE REQUEST=LIST builds in-storage profiles. The filter consists of a 2-byte length field followed by the filter string. The filter-string length must not exceed the length of the profile name as it is specified in the class-descriptor table.

Generic characters have special meaning when used as part of the filter string. Even when profiles do not allow an asterisk (\*) in the high-level qualifier, the FILTER operand does allow it.

• % (character in a name)

You can use the percent sign to represent any **one character** in the profile name, including a generic character. For example, if you specify DASD%% as a filter string, it can represent profile names such as DASD01, DASD2A, and DASD%5. If you specify %%%%% as a filter string, it can represent profile names such as DASD1, DASD2, DASD%, TAPE%, MY%%%, TAPE\* and %%%%\*.

• \* (0 through *n* characters in a qualifier)

You can use a single asterisk to represent **zero or more characters** in a qualifier, including generic characters. For example, AB\*.CD can represent profile names such as AB.CD, ABEF.CD, and ABX.CD. A single asterisk can also represent an entire qualifier. For example, ABC.\* represents profile names such as ABC.D, ABC.DEF, ABC.%%%, and ABC.%/DE.

• \*\* (0 through *n* qualifiers in a name)

You can use a double asterisk to represent **zero or more qualifiers** in the profile name. For example, AB.\*\*.CD represents profile names such as AB.CD, AB.DE.EF.CD, and AB.XYZ.CD. You cannot specify other characters with \*\* within a qualifier. For example, you can specify USER1.\*\*, but not USER1.A\*\*.

### Note:

1. To specify the filter function, you must also specify RELEASE=1.9 or a later release number.

- 2. You cannot specify FILTER with LIST on the same invocation, because the two keywords are mutually exclusive.
- 3. You can specify the FILTER keyword with ENVIR=CREATE. If you specify ENVIR=DELETE, RACROUTE REQUEST=LIST returns a return code of 18.

## ,INSTLN=parm list addr

specifies the address of an area that contains parameter information for the RACROUTE REQUEST=LIST installation exit. The address is passed to the installation exit when the exit is given control by the RACROUTE REQUEST=LIST routine. The INSTLN parameter can be used by an application or an installation program to pass information to the RACROUTE REQUEST=LIST installation exit.

The address must point to a 1-byte length field, followed by the parameter list. Note that the parameter list must not contain any address.

### ,LIST=addr

specifies the address of a list of resource names for which RACROUTE REQUEST=LIST is to build the in-storage profiles. The list consists of a 2-byte field containing the number of the names in the list, followed by one or more variable-length names. Each name consists of a 1-byte length field, which is the length of the name, followed by the name. A zero in the 2-byte field causes the operand to be omitted.

If LIST= and FILTER= are omitted, in-storage profiles are built for all the profiles defined to RACF in the given class as well as each member for a resource grouping associated with the specified class.

**Note:** This operand can be specified with ENVIR=CREATE. If ENVIR=DELETE is specified, the RACROUTE REQUEST=LIST macro issues a return code of 18.

## ,OWNER=YES

### ,OWNER=NO

specifies that the resource owner is to be placed in the profile access list with the ALTER authority. If the OWNER= operand is omitted, the default is NO.

### ,RELEASE=number

specifies the RACF release level of the parameter list to be generated by this macro.

**Note:** RELEASE=1.10 is not supported on the RACROUTE REQUEST=LIST macro. Invocations of this macro must specify RELEASE=1.9.2 or lower.

To use the parameters associated with a release, you must specify the number of that release or a later release number. If you specify an earlier release level, the parameter is not accepted by macro processing, and an error message is issued at assembly time. When you specify the RELEASE keyword, checking is done at assembly time.

The default is RELEASE=1.6.

### ,MF=S

specifies the standard form of the RACROUTE REQUEST=LIST macro instruction.

# **Return Codes and Reason Codes**

When you execute the macro, space for the RACF return code and reason code is reserved in the first two words of the RACROUTE parameter list. You can access them using the ICHSAFP mapping macro, by loading the ICHSAFP pointer with the label that you specified on the list form of the macro. When control is returned, register 15 contains the SAF return code.

### Note:

All return and reason codes are shown in hexadecimal.

SAF Return Code Meaning

#### 00

RACROUTE REQUEST=LIST completed successfully.

## **RACF return Code**

Meaning

## 00

RACROUTE REQUEST=LIST function completed successfully.

Create request successful, but no profiles were listed.

# **Reason Code**

# Meaning

## 00

04

Delete request successful. Create request successful, and profiles were listed.

# 04

The requested function could not be performed.

### RACF Return Code Meaning

### 00

No security decision could be made.

### Reason Code Meaning

### 00

The RACF router was not loaded; the request, resource, subsystem combination could not be found in the RACF ROUTER table; no successful exit processing can take place.

### 08

The specified class is not defined to RACF.

### 10

RACF or the resource class, or both, are not active.

### 14

RACLIST installation-exit error occurred.

### 80

The requested function failed.

# **RACF Return Code**

### Meaning

### 04

Unable to perform the requested function.

# **Reason Code**

# Meaning

## 00

Unable to establish an ESTAE environment.

### 01

The function code (the third byte of the parameter list) does not represent a valid function. 01 represents the RACF manager; 02 represents the RACROUTE REQUEST=LIST macro.

### 0C

An error was encountered during RACROUTE REQUEST=LIST processing.

# 18

Parameter-list error.

Reason Code Meaning

#### 00

No ACEE found

## 04

Class already RACLISTed

# 08

Invalid name length in list of names

**0C** 

LIST or FILTER specified on DELETE request

10

Invalid request type (not DEFINE or DELETE)

14

LIST and FILTER specified (they are mutually exclusive)

1C

RACF is not installed or an insufficient level of RACF is installed.

20

Invalid filter sequence

# 64

Indicates that the CHECK subparameter of the RELEASE keyword was specified on the execute form of the RACROUTE REQUEST=LIST macro; however, the list form of the macro does not have the same RELEASE parameter. Macro processing terminates.

**Note:** If the resource class specified by the CLASS= operand is inactive, RACROUTE REQUEST=LIST does not build the in-storage profiles and a code of OC is returned. If the resource group class is not active, RACROUTE REQUEST=LIST builds an in-storage profile but only from the individual resource profiles; resource-group profiles are ignored.

# Example 1

**Operation:** Use the standard form of the macro to build in-storage profiles for all the profiles in the APPCLU, and chain them off the ACEE whose address is pointed to by ACEEADDR.

RACROUTE REQUEST=LIST, CLASS='APPCLU', ACEE=ACEEADDR, ENVIR=CREATE

# **Example 2**

**Operation:** Use the standard form of the macro to build in-storage profiles for all the profiles whose names are in a list named PROFLIST and in the APPCLU class. Chain them from the task ACEE or address space ACEE.

```
RACROUTE REQUEST=LIST,CLASS='APPCLU',LIST=PROFLIST,ENVIR=CREATE

PROFLIST DS 0CL58

PROFNUM DC XL2'0004'

PROF1 DC AL1(12),CL12 'NETA.LU1.LU2'

PROF2 DC AL1(12),CL12 'NETB.LU1.LU2'

PROF3 DC AL1(14),CL14 'NETONE.LUA.LUB'

PROF4 DC AL1(14),CL14 'NETTW0.LUA.LUB'
```

# **Example 3**

**Operation:** Use the standard form of the macro to delete the in-storage profiles for the APPCLU class.

```
RACROUTE REQUEST=LIST, CLASS='APPCLU', ENVIR=DELETE
```

# **Example 4**

**Operation:** Use the standard form of the macro to build in storage all the profiles in the specified class that match the filter string.

```
RACROUTE REQUEST=LIST, CLASS='APPCLU', ENVIR=CREATE X
FILTER=FILTR, RELEASE=1.9.2
.
.
FILTR DS 0CL14
FILTRL DC XL2'000C'
FILTRT DC CL12 'NET*.LU*.LU*'
```

# **RACROUTE REQUEST=LIST (List Form)**

The list form of the RACROUTE REQUEST=LIST macro is written as follows. Refer to the Standard Form of the RACROUTE REQUEST=LIST macro (on page <u>"RACROUTE REQUEST=LIST (Standard Form)" on page</u> <u>128</u>) to determine additional parameters that are required by the time the RACROUTE service is invoked using the Execute form of the macro.

пате	name: Symbol. Begin name in column 1.
L RACROUTE	One or more blanks must precede RACROUTE.
<u>ц</u>	One or more blanks must follow RACROUTE.
REQUEST=LIST	
,ACEE=acee addr	acee addr: A-type address
,APPL='applname'	applname: 1- to 8-character name
,APPL=applname addr	applname addr: A-type address
,CLASS='class name'	class name: 1- to 8-character name
,CLASS=class name addr	class name addr: A-type address
,ENVIR=CREATE ,ENVIR=DELETE	Default: ENVIR=CREATE
,FILTER=filter addr	filter addr: A-type address

INSTLN=parm list addr parm list addr: A-type address

,LIST=*list addr list addr*: A-type address

,OWNER=YES ,OWNER=NO

Default: OWNER=NO

,RELEASE=number

*number*: See Standard Form **Default:** RELEASE=1.6

Default: SUBPOOL=255.

,MF=L

The parameters are explained under the standard form of the RACROUTE REQUEST=LIST macro with the following exception:

### ,MF=L

specifies the list form of the RACROUTE REQUEST=LIST macro instruction.

# **RACROUTE REQUEST=LIST (Execute Form)**

Refer to the Standard Form of the RACROUTE REQUEST=LIST macro (on page <u>"RACROUTE</u> <u>REQUEST=LIST (Standard Form)" on page 128</u>) to determine additional parameters that are required by the time the RACROUTE service is invoked using the Execute form of the macro.

The execute form of the RACROUTE REQUEST=LIST macro is written as follows.

пате	name: Symbol. Begin name in column 1.
RACROUTE	One or more blanks must precede RACROUTE.
<u>ц</u>	One or more blanks must follow RACROUTE.
REQUEST=LIST	
,ACEE=acee addr	acee addr: Rx-type address or register (2) - (12)
,APPL=applname addr	applname addr: Rx-type address or register (2) - (12)

,CLASS=class name addr	class name addr: Rx-type address or register (2) - (12)
,ENVIR=CREATE ,ENVIR=DELETE	
,FILTER=filter addr	<i>filter addr</i> : Rx-type address or register (2) - (12)
,INSTLN=parm list addr	parm list addr: Rx-type address or register (2) - (12)
,LIST=list addr	<i>list addr</i> : Rx-type address or register (2) - (12)
,OWNER=YES ,OWNER=NO	
,RELEASE=number	number: See Standard Form
,RELEASE=(,CHECK)	Default: RELEASE=1.6
,RELEASE=(number,CHECK)	
,MF=(E,,ctrl addr)	<i>ctrl addr</i> : Rx-type address or register (2) - (12)

The parameters are explained under the standard form of the RACROUTE REQUEST=LIST macro with the following exceptions:

## ,RELEASE=number ,RELEASE=(,CHECK) ,RELEASE=(number,CHECK)

specifies the RACF release level of the parameter list to be generated by this macro.

**Note:** RELEASE=1.10 is not supported on the RACROUTE REQUEST=LIST macro. Invocations of this macro must specify RELEASE=1.9.2 or lower.

To use the parameters associated with a release, you must specify the number of that release or a later release number. If you specify a parameter with an incompatible release level, the parameter is not accepted by macro processing.

When you specify the RELEASE keyword, checking is done at assembly time. Compatibility between the list and execute forms of the RACROUTE REQUEST=LIST macro will be validated at execution time if you specify the CHECK subparameter on the execute form of the macro.

The size of the list form expansion must be large enough to accommodate all parameters defined by the RELEASE keyword on the execute form of the macro. Otherwise, when CHECK processing is requested, the execute form of the macro is not done, and a return code of X'64' is returned.

The default is RELEASE=1.6.

## ,MF=(E,ctrl addr)

specifies the execute form of the RACROUTE REQUEST=LIST macro instruction, using a remote, control-program parameter list.

# **RACROUTE REQUEST=LIST (Modify Form)**

The modify form of the RACROUTE REQUEST=LIST macro is written as follows. Refer to the Standard Form of the RACROUTE REQUEST=LIST macro (on page <u>"RACROUTE REQUEST=LIST (Standard Form)"</u> on page <u>128</u>) to determine additional parameters that are required by the time the RACROUTE service is invoked using the Execute form of the macro.

пате	name: Symbol. Begin name in column 1.
L RACROUTE	One or more blanks must precede RACROUTE.
<b>_</b>	One or more blanks must follow RACROUTE.
REQUEST=LIST	
,ACEE=acee addr	<i>acee addr</i> : Rx-type address or register (2) - (12)
,APPL=applname addr	applname addr: Rx-type address or register (2) - (12)
,CLASS=class name addr	class name addr: Rx-type address or register (2) - (12)
,FILTER=filter addr	<i>filter addr</i> : Rx-type address or register (2) - (12)
,INSTLN=parm list addr	parm list addr: Rx-type address or register (2) - (12)
,ENVIR=CREATE ,ENVIR=DELETE	
,LIST=list addr	<i>list addr</i> : Rx-type address or register (2) - (12)
,OWNER=YES ,OWNER=NO	
,RELEASE=number	number: See Standard Form

,RELEASE=(,CHECK)

**Default:** RELEASE=1.6

,RELEASE=(*number*,CHECK)

,MF=(M,ctrl addr)

ctrl addr: Rx-type address or register (2) - (12)

The parameters are explained under the standard form of the RACROUTE REQUEST=LIST macro with the following exceptions:

### ,RELEASE=number ,RELEASE=(,CHECK) ,RELEASE=(number,CHECK)

specifies the RACF release level of the parameter list to be generated by this macro.

**Note:** RELEASE=1.10 is not supported on the RACROUTE REQUEST=LIST macro. Invocations of this macro must specify RELEASE=1.9.2 or lower.

To use the parameters associated with a release, you must specify the number of that release or a later release number. If you specify a parameter with an incompatible release level, the parameter is not accepted by macro processing.

When you specify the RELEASE keyword, checking is done at assembly time. Compatibility between the list and execute forms of the RACROUTE REQUEST=LIST macro will be validated at execution time if you specify the CHECK subparameter on the execute form of the macro.

The size of the list form expansion must be large enough to accommodate all parameters defined by the RELEASE keyword on the execute form of the macro. Otherwise, when CHECK processing is requested, the execute form of the macro is not done, and a return code of X'64' is returned.

The default is RELEASE=1.6.

# ,MF=(M,ctrl addr)

specifies the modify form of the RACROUTE REQUEST=LIST macro instruction, using a remote, control-program parameter list.

# **RACROUTE REQUEST=STAT: Determine RACF Status**

The RACROUTE REQUEST=STAT macro determines if RACF is active and, optionally, determines whether a given resource class is defined to RACF. If a resource class name is defined to RACF, the macro also determines whether the class is active.

To use this service, you must also specify RELEASE=1.9 or a later release number.

When RACF is installed, the caller of RACROUTE REQUEST=STAT must have at least READ authority to the ICHCONN profile in the FACILITY class. For more details on the ICHCONN profile, see <u>"Authorization to</u> Issue RACROUTE Requests" on page 12.

# **RACROUTE REQUEST=STAT (Standard Form)**

The standard form of the RACROUTE REQUEST=STAT macro is written as follows. For a description of additional keywords that you can code and additional parameters that are required on the RACROUTE request, but that are not specific to this request type, see the standard form of the RACROUTE macro.

пате

name: Symbol. Begin name in column 1.

RACROUTE	One or more blanks must precede RACROUTE.
<u>ц</u>	One or more blanks must follow RACROUTE.
REQUEST=STAT	
,RELEASE=number	number: 1.9.2 or 1.9
	Default:RELEASE=1.6
,CLASS='class name'	class name: 1- to 8-character class name
,CLASS=class name addr	class name addr: A-type address or register (2) - (12)
,ENTRY=entry addr	entry addr: A-type address or register (2) - (12)

,MF=S

The parameters are explained as follows:

## ,CLASS='class name'

### ,CLASS=class name addr

specifies the class name for which RACF authorization checking is performed. The name can be explicitly defined on the macro by enclosing the name in quotes. If specified, the address must point to an 8-byte field containing the class name, left-justified and padded with blanks if necessary. If CLASS= is omitted, the status of RACF is returned.

The class name specified must be a general resource defined to RACF in the class descriptor table. For information on the IBM-supplied classes, see "IBM-Supplied Class Descriptor Table Entires" in <u>z/VM:</u> RACF Security Server Macros and Interfaces.

Note: The classes DATASET, USER, and GROUP are not in the class descriptor table.

### ,ENTRY=entry addr

specifies the address of a 4-byte area that is set to the address of the specified class in the RACF class-descriptor table. This operand is ignored when the CLASS= operand is omitted.

### ,RELEASE=number

specifies the RACF release level of the parameter list to be generated by this macro.

**Note:** RELEASE=1.10 is not supported on the RACROUTE REQUEST=STAT macro. Invocations of this macro must specify RELEASE=1.9.2 or lower.

Certain parameters can be specified only with particular releases. If you specify a parameter with an incompatible release level, the parameter is not accepted by the macro processing. An error message is issued at assembly time.

When you specify the RELEASE keyword, checking is done at assembly time. Execution-time validation of the compatibility between the list and execute forms of the RACROUTE REQUEST=STAT macro can be done by specifying the CHECK subparameter on the execute form of the macro.

The release specified must be 1.9 or higher.

#### ,MF=S

specifies the standard form of the RACROUTE REQUEST=STAT macro instruction.

# **Return Codes and Reason Codes**

When you execute the macro, space for the RACF return code and reason code is reserved in the first two words of the RACROUTE parameter list. You can access them using the ICHSAFP mapping macro, by loading the ICHSAFP pointer with the label that you specified on the list form of the macro. When control is returned, register 15 contains the SAF return code.

## Note:

All return and reason codes are shown in hexadecimal.

### SAF Return Code Meaning

### 00

RACROUTE REQUEST=STAT has completed successfully.

### RACF Return Code Meaning

### 00

RACF is active and, if CLASS= was specified, the class is active.

### 04

The requested function could not be performed.

# **RACF Return Code**

### Meaning

### 00

No security decision could be made.

### **Reason Code**

### Meaning

# 00

The RACF router was not loaded; the request, resource, subsystem combination could not be found in the RACF ROUTER table; no successful exit processing can take place.

### 04

RACF is active; the class is inactive.

### 08

RACF is active; the class is not defined to RACF.

### 0C

RACF is inactive.

## 10

RACF is inactive; the class is inactive.

### 14

RACF is inactive.

### 1C

Incorrect parameter-list length is detected for the request-specific portion of the RACROUTE REQUEST=STAT parameter list. The parameter list length is not decimal 12.

### 18

RACF is not installed, or an insufficient level of RACF is installed.

### 64

Indicates that the CHECK subparameter of the RELEASE keyword was specified on the execute form of the RACROUTE REQUEST=STAT macro; however, the list form of the macro does not have the same RELEASE parameter. Macro processing terminates.

**Note:** The class-descriptor entry for the specified class is returned to the caller (in the 4-byte area addressed by the entry address for return codes 00, 04, 0C, and 10.

# Example 1

**Operation:** Determine whether the DASDVOL class is active, and retrieve the address of its class descriptor. A fullword, CDADDR, contains the class-descriptor address.

```
RACROUTE REQUEST=STAT, CLASS='DASDVOL', ENTRY=CDADDR
```

# **RACROUTE REQUEST=STAT (List Form)**

The list form of the RACROUTE REQUEST=STAT macro instruction is written as follows. Refer to the Standard Form of the RACROUTE REQUEST=STAT macro to determine additional parameters that are required by the time the RACROUTE service is invoked using the Execute form of the macro.

name	name: Symbol. Begin name in column 1.
RACROUTE	One or more blanks must precede RACROUTE.
L.	One or more blanks must follow RACROUTE.
REQUEST=STAT	
,RELEASE=number	number: See Standard Form
,CLASS='class name'	class name: 1- to 8-character class name
,CLASS=class name addr	class name addr: A-type address
,ENTRY=entry addr	entry addr: A-type address
,MF=L	

The parameters are explained under the standard form of the RACROUTE REQUEST=STAT macro with the following exception:

### ,MF=L

specifies the list form of the RACROUTE REQUEST=STAT macro.

# **RACROUTE REQUEST=STAT (Execute Form)**

The execute form of the RACROUTE REQUEST=STAT macro is written as follows. Refer to the Standard Form of the RACROUTE REQUEST=STAT macro to determine additional parameters that are required by the time the RACROUTE service is invoked using the Execute form of the macro.

### **RACROUTE REQUEST=STAT (Execute Form)**

пате	name: Symbol. Begin name in column 1.
L RACROUTE	One or more blanks must precede RACROUTE.
	One or more blanks must follow RACROUTE.
REQUEST=STAT	
,RELEASE=number ,RELEASE=(number,CHECK)	number: See Standard Form
,CLASS=class name addr	class name addr: Rx-type address or register (2) - (12)
,ENTRY=entry addr	entry addr: Rx-type address or register (2) - (12)
,MF=(E,ctrl addr)	<i>ctrl addr</i> : Rx-type address or register (1) - (12)

The parameters are explained under the standard form of the RACROUTE REQUEST=STAT macro with the following exceptions:

# ,RELEASE=number ,RELEASE=(number,CHECK)

specifies the RACF release level of the parameter list to be generated by this macro.

**Note:** RELEASE=1.10 is not supported on the RACROUTE REQUEST=STAT macro. Invocations of this macro must specify RELEASE=1.9.2 or lower.

To use the parameters associated with a release, you must specify the number of that release or a later release number. If you specify a parameter with an incompatible release level, the parameter is not accepted by the macro processing. An error message is issued at assembly time.

When you specify the RELEASE keyword, checking is done at assembly time. Compatibility between the list and execute forms of the RACROUTE REQUEST=STAT macro will be validated at execution time if you specify the CHECK subparameter on the execute form of the macro.

The size of the list form expansion must be large enough to accommodate all parameters defined by the RELEASE keyword on the execute form of the macro. Otherwise, when CHECK processing is requested, the execute form of the macro is not done, and a return code of X'64' is returned.

### ,MF=(E,ctrl addr)

specifies the execute form of the RACROUTE REQUEST=STAT macro, using a remote, control-program parameter list.

# **RACROUTE REQUEST=STAT (Modify Form)**

The modify form of the RACROUTE REQUEST=STAT macro is written as follows. Refer to the Standard Form of the RACROUTE REQUEST=STAT macro to determine additional parameters that are required by the time the RACROUTE service is invoked using the Execute form of the macro.

пате	name: Symbol. Begin name in column 1.
RACROUTE	One or more blanks must precede RACROUTE.
L.	One or more blanks must follow RACROUTE.
REQUEST=STAT	
,RELEASE=number ,RELEASE=(number,CHECK)	number: See Standard Form
,CLASS=class name addr	class name addr: Rx-type address or register (2) - (12)
,ENTRY=entry addr	<i>entry addr</i> : Rx-type address or register (2) - (12)
,MF=(M,ctrl addr)	<i>ctrl addr</i> : Rx-type address or register (1) - (12)

The parameters are explained under the standard form of the RACROUTE REQUEST=STAT macro, with the following exceptions:

# ,RELEASE=number

## ,RELEASE=(*number*,CHECK)

specifies the RACF release level of the parameter list to be generated by this macro.

**Note:** RELEASE=1.10 is not supported on the RACROUTE REQUEST=STAT macro. Invocations of this macro must specify RELEASE=1.9.2 or lower.

To use the parameters associated with a release, you must specify the number of that release or a later release number. If you specify a parameter with an incompatible release level, the parameter is not accepted by the macro processing. An error message is issued at assembly time.

When you specify the RELEASE keyword, checking is done at assembly time. Compatibility between the list and execute forms of the RACROUTE REQUEST=STAT macro will be validated at execution time if you specify the CHECK subparameter on the execute form of the macro.

The size of the list form expansion must be large enough to accommodate all parameters defined by the RELEASE keyword on the execute form of the macro. Otherwise, when CHECK processing is requested, the execute form of the macro is not done, and a return code of X'64' is returned.

### ,MF=(M,ctrl addr)

specifies the modify form of the RACROUTE REQUEST=STAT macro, using a remote, control-program parameter list.

# **RACROUTE REQUEST=TOKENBLD: Build a UTOKEN**

The RACROUTE REQUEST=TOKENBLD macro builds a UTOKEN. The TOKNIN keyword specifies the location of the existing token from which a modified token is to be built. Note that the modification does not change the input token; instead, the function builds a new, modified token from the parameters provided. The TOKNOUT keyword specifies the location where the new, modified token is to be built.

The following order of priority exists for building the UTOKEN:

- Keywords specified on the request take precedence over corresponding fields in the TOKNIN and STOKEN parameters.
- All fields within the token specified by the TOKNIN keyword take precedence over those specified by STOKEN.
- The fields for the submitter's ID, submitter's group, submit node, execution node, session, port of entry and its class, as obtained from the token specified by the STOKEN keyword, are last.

If you do not want certain fields overridden, do not specify keywords for those fields.

To use this service, you must specify RELEASE=1.9 or a later release number.

When RACF is installed, the caller of RACROUTE REQUEST=TOKENBLD must have at least UPDATE authority to the ICHCONN profile in the FACILITY class. For details on the ICHCONN profile, see "Authorization to Issue RACROUTE Requests" on page 12.

# **RACROUTE REQUEST=TOKENBLD (Standard Form)**

The standard form of the RACROUTE REQUEST=TOKENBLD macro is written as follows. For a description of additional keywords that you can code and additional parameters that are required on the RACROUTE request, but that are not specific to this request type, see the standard form of the RACROUTE macro.

name	name: Symbol. Begin name in column 1.
	One or more blanks must precede RACROUTE.
RACROUTE	
<u>—</u>	One or more blanks must follow RACROUTE.
REQUEST=TOKENBLD	
,RELEASE=number	number: 1.9.2 or 1.9 <b>Default:</b> RELEASE=1.6
,TOKNOUT=output token addr	output token addr: A-type address or register (2) - (12)
,EXENODE=execution node addr	execution node addr: A-type address or register (2) - (12)

,GROUP=group addr	group addr: A-type address or register (2) - (12)
,POE=port of entry addr	port of entry addr: A-type address or register (2) - (12)
,REMOTE=YES	
,REMOTE=NO	Default: REMOTE=NO
,SECLABL=seclabel addr	seclabel addr: A-type address or register (2) - (12)
,SESSION=type	Default: SESSION=TSO
,SGROUP=submitting group addr	submitting group addr: A-type address or register (2) - (12)
,SNODE=submitting node addr	submitting node addr: A-type address or register (2) - (12)
,STOKEN=stoken addr	stoken addr: A-type address or register (2) - (12)
,SUSERID=submitting userid addr	submitting userid addr: A-type address or register (2) - (12)
,TERMID=terminal addr	<i>terminal addr</i> : A-type address or register (2) - (12)
,TOKNIN=input token addr	<i>input token addr</i> : A-type address or register (2) - (12)
,TRUSTED=YES	
,TRUSTED=NO	Default: TRUSTED=NO
,USERID=userid addr	userid addr: A-type address or register (2) - (12)

,MF=S

The parameters are explained as follows:

### ,EXENODE=*execution node addr*

specifies the address of an area that contains a 1-byte length field followed by the name of the node on which the unit of work is to be executed. The node name cannot exceed eight bytes.

# ,GROUP=group addr

specifies the group of the user who has entered the system. The address points to a 1-byte length field followed by the group name. The group name cannot exceed eight bytes.

### ,POE=port of entry addr

specifies the address of the port of entry into the system. The address points to the name of the input device through which the user or job entered the system. For example, this may be the name of the terminal logged on. The port of entry is an 8-character field, left-justified and padded with blanks.

The port of entry (POE) becomes a part of the user's security token (UTOKEN). A flag in the UTOKEN uniquely identifies the RACF general-resource class to which the data in the POE field belongs.

The TERMINAL class covers the terminal used to log on to z/VM.

When both the POE and TERMID keywords are specified, the POE keyword takes precedence.

# REMOTE=YES

# REMOTE=NO

specifies whether the job came through the network. The default is REMOTE=NO.

### ,RELEASE=number

specifies the RACF release level of the parameter list to be generated by this macro.

**Note:** RELEASE=1.10 is not supported on the RACROUTE REQUEST=TOKENBLD macro. Invocations of this macro must specify RELEASE=1.9.2 or lower.

To use the parameters associated with a release, you must specify the release number of that release or a later release number. If you specify an earlier release level, the parameter is not accepted by macro processing, and an error message is issued at assembly time.

When you specify the RELEASE keyword, checking is done at assembly time.

The release specified must be 1.9 or higher.

### ,SECLABL=seclabel addr

specifies the address of an 8-byte, left-justified field, which contains the security label, padded to the right with blanks.

To use this keyword, you must also specify RELEASE=1.9 or a later release number.

An installation can use security labels to establish an association between a specific RACF security level (SECLEVEL) and a set of (zero or more) RACF security categories (CATEGORY). If it is necessary to use security labels to prevent the unauthorized movement of data from one level to another when multiple levels of data are in use on the system at the same time, see <u>z/VM: RACF Security Server</u> Security Administrator's Guide for further information.

### ,SESSION=type

specifies the session type to be associated with the request. Session types are literals. When the SESSION keyword is used in combination with the POE keyword, SESSION determines the class with which the POE keyword is connected.

The default session type is TSO. This is the only valid session type. This session type refers to any interactive session, such as z/VM logon.

### ,SGROUP=submitting group addr

specifies the address of an area that contains a 1-byte length field followed by the group ID of the user who submitted the unit of work. The group ID cannot exceed eight bytes.

### ,SNODE=submitting node addr

specifies the address of an area that contains a 1-byte length field followed by the name of the node from which the unit of work was submitted. The node name cannot exceed eight bytes.

### ,STOKEN=stoken addr

specifies the address of the submitter's UTOKEN. The first byte contains the length of the UTOKEN, and the second byte contains the version number. See the ICHRUTKN mapping, <u>"RUTKN" on page</u> 421 for the current version and release.

If you specify STOKEN, the user ID in STOKEN becomes the submitter's ID in TOKNOUT, unless you specify the submitter's ID (SUSER) keyword. In this case, that keyword becomes the submitter's ID in TOKNOUT. Likewise, if you specified GROUP in STOKEN, that becomes the submitter's group in TOKNOUT, unless you specified the submitter's group (SGROUP) keyword. The SESSION, port of entry

(POE), and port-of-entry class (POEX) fields are also used from the STOKEN. The execution node becomes the resulting submit node and execution node, unless you specify the submit node (SNODE) or execution node (EXENODE) keywords. In all cases, the specified keywords on the request override the fields of STOKEN, if one is specified.

### ,SUSERID=submitting userid addr

specifies the address of an area that contains a 1-byte length field followed by the user ID of the user who submitted the unit of work. The user ID cannot exceed eight bytes.

### ,TERMID=terminal addr

specifies the address of the identifier of the terminal through which the user is accessing the system. The address points to an 8-byte area containing the terminal identifier. The area must reside in a non-task-related storage subpool.

### ,TOKNIN=input token addr

specifies the address of the UTOKEN or RTOKEN that is to be used as a base for the output token.

### ,TOKNOUT=output token addr

specifies the address of the caller-provided area for the modified token data. The first byte of storage at the address specified must contain the token length. The second byte must contain the format version of the token. This provides for downward compatibility with all versions of the token map.

For a description of the fields that are used from STOKEN by TOKNOUT, see the STOKEN description.

# ,TRUSTED=YES

### ,TRUSTED=NO

specifies whether or not the unit of work is a member of the trusted computer base. Subsequent RACROUTE REQUEST=AUTH requests using a token with this attribute have the following effects:

- Authorization checking is bypassed (this includes bypassing the checks for security classification on users and data)
- · No statistics are updated
- No audit records are generated, except those requested using the SETROPTS LOGOPTIONS command.

### ,USERID=userid addr

specifies the identification of the operator who has entered the system. The address points to a 1-byte length field followed by the user ID. The user ID cannot exceed eight bytes.

### ,MF=S

specifies the standard form of the RACROUTE REQUEST=TOKENBLD macro instruction.

# **Return Codes and Reason Codes**

When you execute the macro, space for the RACF return code and reason code is reserved in the first two words of the RACROUTE parameter list. You can access them using the ICHSAFP mapping macro, by loading the ICHSAFP pointer with the label that you specified on the list form of the macro. When control is returned, register 15 contains the SAF return code.

### Note:

All return and reason codes are shown in hexadecimal.

#### SAF Return Code Meaning

### 00

RACROUTE REQUEST=TOKENBLD has completed successfully.

### RACF Return Code Meaning

### 08

Indicates REQUEST=TOKENBLD has completed successfully.

### Reason Code Meaning

### 10

TOKNOUT area specified was larger than expected; on return the token-length field contains the expected length.

### 14

STOKEN area specified was larger than expected.

### 20

TOKNIN area specified was larger than expected.

## 08

The requested function failed.

### RACF Return Code Meaning

## 00

An error occurred before the function could initiate.

### Reason Code Meaning

00

A recovery environment could not be established.

# Example 1

**Operation:** The following example shows how a RACROUTE REQUEST=TOKENBLD macro can be specified to replace a SECLABEL in an existing token.

RACROU		EQUEST=TOKENBLD,TOKNOUT=TOKOUT,TOKNIN=TOKIN X ECLABL=SLBL,RELEASE=1.9
токоит		OCL80 XL2'5001' /* FIRST 2 BYTES SPECIFY TOKEN VERSION */ XL78'0'
TOKIN		OCL80 XL2'5001' XL78'0'
SLBL	DC	CL8'INTERNAL'

**Note:** Additional keywords required by RACF to complete the request, such as WORKA, are specified on RACROUTE itself.

# **RACROUTE REQUEST=TOKENBLD (List Form)**

The list form of the RACROUTE REQUEST=TOKENBLD macro is written as follows. Refer to the Standard Form of the RACROUTE REQUEST=TOKENBLD macro to determine additional parameters that are required by the time the RACROUTE service is invoked using the Execute form of the macro.

name	<i>name</i> : Symbol. Begin <i>name</i> in column 1.
ð RACROUTE	One or more blanks must precede RACROUTE.
ð	One or more blanks must follow RACROUTE.

# REQUEST=TOKENBLD

,RELEASE=number	<i>number</i> : See Standard Form <b>Default:</b> RELEASE=1.6
,EXENODE=execution node addr	execution node addr: A-type address
,GROUP=group addr	group addr: A-type address
,POE=port of entry addr	port of entry addr: A-type address
,REMOTE=YES ,REMOTE=NO	Default: REMOTE=NO
,SECLABL=seclabel addr	seclabel addr: A-type address
,SESSION=type	Default: SESSION=TSO
,SGROUP=submitting group addr	submitting group addr: A-type address
,SNODE=submitting node addr	submitting node addr: A-type address
,STOKEN=stoken addr	stoken addr: A-type address
,SUSERID=submitting userid addr	submitting userid addr: A-type address
,TERMID=terminal addr	terminal addr: A-type address
,TOKNIN=input token addr	input token addr: A-type address
,TOKNOUT=output token addr	output token addr: A-type address
,TRUSTED=YES ,TRUSTED=NO	Default: TRUSTED=NO
,USERID=userid addr	userid addr: A-type address

,MF=L

The parameters are explained under the standard form of the RACROUTE REQUEST=TOKENBLD macro instruction with the following exception:

# ,MF=L

specifies the list form of the RACROUTE REQUEST=TOKENBLD macro instruction.

# **RACROUTE REQUEST=TOKENBLD (Execute Form)**

The execute form of the RACROUTE REQUEST=TOKENBLD macro is written as follows. Refer to the Standard Form of the RACROUTE REQUEST=TOKENBLD macro to determine additional parameters that are required by the time the RACROUTE service is invoked using the Execute form of the macro.

пате	name: Symbol. Begin name in column 1.
RACROUTE	One or more blanks must precede RACROUTE.
ц	One or more blanks must follow RACROUTE.
REQUEST=TOKENBLD	
,RELEASE=number ,RELEASE=(,CHECK) ,RELEASE=(number,CHECK)	<i>number</i> : See Standard Form <b>Default:</b> RELEASE=1.6
,EXENODE=execution node addr	execution node addr: Rx-type address or register (2) - (12)
,GROUP=group addr	group addr: Rx-type address or register (2) - (12)
,POE=port of entry addr	port of entry addr: Rx-type address or register (2) - (12)
,REMOTE=YES ,REMOTE=NO	
,SECLABL=seclabel addr	seclabel addr: Rx-type address or register (2) - (12)
,SESSION=type	<i>type</i> : Any valid session type

,SGROUP=submitting group addr	submitting group addr: Rx-type address or register (2) - (12)
,SNODE=submitting node addr	submitting node addr: Rx-type address or register (2) - (12)
,STOKEN=stoken addr	stoken addr: Rx-type address or register (2) - (12)
,SUSERID=submitting userid addr	submitting userid addr: Rx-type address or register (2) - (12)
,TERMID=terminal addr	<i>terminal addr</i> : Rx-type address or register (2) - (12)
,TOKNIN=input token addr	<i>input token addr</i> : Rx-type address or register (2) - (12)
,TOKNOUT=output token addr	<i>output token addr</i> : Rx-type address or register (2) - (12)
,TRUSTED=YES ,TRUSTED=NO	
,USERID=userid addr	userid addr: Rx-type address or register (2) - (12)
,MF=(E, <i>ctrl addr</i> )	<i>ctrl addr</i> : Rx-type address or register (1) or (2) - (12)

The parameters are explained under the standard form of the RACROUTE REQUEST=TOKENBLD macro instruction with the following exceptions:

### ,RELEASE=number ,RELEASE=(,CHECK) ,RELEASE=(number,CHECK)

specifies the RACF release level of the parameter list to be generated by this macro.

**Note:** RELEASE=1.10 is not supported on the RACROUTE REQUEST=TOKENBLD macro. Invocations of this macro must specify RELEASE=1.9.2 or lower.

To use the parameters associated with a release, you must specify the number of that release or a later release number. If you specify an earlier release level, the parameter is not accepted by macro processing, and an error message is issued at assembly time.

Compatibility between the list and execute forms of the RACROUTE REQUEST=TOKENBLD macro will be validated at execution time if you specify the CHECK subparameter on the execute form of the macro.

The size of the list form expansion must be large enough to accommodate all parameters defined by the RELEASE keyword on the execute form of the macro. Otherwise, when CHECK processing is requested, the execute form of the macro is not done, and a return code of X'64' is returned.

The default is RELEASE=1.6.

## ,MF=(E,ctrl addr)

specifies the execute form of the RACROUTE REQUEST=TOKENBLD macro, using a remote, controlprogram parameter list.

# **RACROUTE REQUEST=TOKENBLD (Modify Form)**

The modify form of the RACROUTE REQUEST=TOKENBLD macro is written as follows. Refer to the Standard Form of the RACROUTE REQUEST=TOKENBLD macro to determine additional parameters that are required by the time the RACROUTE service is invoked using the Execute form of the macro.

пате	name: Symbol. Begin name in column 1.
ზ RACROUTE	One or more blanks must precede RACROUTE.
δ	One or more blanks must follow RACROUTE.
REQUEST=TOKENBLD	
,RELEASE=number	number: See Standard Form
,EXENODE=execution node addr	execution node addr: Rx-type address or register (2) - (12)
,GROUP=group addr	group addr: Rx-type address or register (2) - (12)
,POE=port of entry addr	port of entry addr: Rx-type address or register (2) - (12)
,REMOTE=YES ,REMOTE=NO	
,SECLABL=seclabel addr	seclabel addr: Rx-type address or register (2) - (12)
,SESSION=type	<i>type</i> : Any valid session type
,SGROUP=submitting group addr	submitting group addr: Rx-type address or register (2) - (12)
,SNODE=submitting node addr	submitting node addr: Rx-type address or register (2) - (12)
,STOKEN=stoken addr	stoken addr: Rx-type address or register (2) - (12)

,SUSERID=submitting userid addr	submitting userid addr: Rx-type address or register (2) - (12)
,TERMID=terminal addr	<i>terminal addr</i> : Rx-type address or register (2) - (12)
,TOKNIN=input token addr	input token addr: Rx-type address or register (2) - (12)
,TOKNOUT=output token addr	<i>output token addr</i> : Rx-type address or register (2) - (12)
,TRUSTED=YES ,TRUSTED=NO	
,USERID=userid addr	userid addr: Rx-type address or register (2) - (12)
,MF=(M,ctrl addr)	<i>ctrl addr</i> : Rx-type address or register (1) or (2) - (12)

The parameters are explained under the standard form of the RACROUTE REQUEST=TOKENBLD macro instruction with the following exceptions:

### ,MF=(M,ctrl addr)

specifies the modify form of the RACROUTE REQUEST=TOKENBLD macro, using a remote, controlprogram parameter list.

# **RACROUTE REQUEST=TOKENMAP: Access Token Fields**

The RACROUTE REQUEST=TOKENMAP macro maps a token in either internal or external format. Internal format is the encoded data format returned from a RACROUTE REQUEST=VERIFYX or a RACROUTE REQUEST=TOKENXTR. External format is the user-readable format that is mapped by the ICHRUTKN macro. See <u>"RUTKN" on page 421</u>. RACROUTE REQUEST=TOKENMAP is the **only** interface used to map token data.

The primary purpose of the RACROUTE REQUEST=TOKENMAP function is to allow a caller to access individual fields within the UTOKEN. The caller needs to provide the proper length and version for the corresponding format version of a token.

To use this service, you must specify RELEASE=1.9 or a later release number.

When RACF is installed, the caller of RACROUTE REQUEST=TOKENMAP must have at least UPDATE authority to the ICHCONN profile in the FACILITY class. For more details on the ICHCONN profile, see "Authorization to Issue RACROUTE Requests" on page 12.

# **RACROUTE REQUEST=TOKENMAP (Standard Form)**

The standard form of the RACROUTE REQUEST=TOKENMAP macro is written as follows. For a description of additional keywords that you can code and additional parameters that are required on the RACROUTE request, but that are not specific to this request type, see the standard form of the RACROUTE macro.

пате

name: Symbol. Begin name in column 1.

One or more blanks must precede RACROUTE.

### RACROUTE

	One or more blanks must follow RACROUTE.
REQUEST=TOKENMAP	
,RELEASE=number	number: 1.9.2 or 1.9 <b>Default:</b> RELEASE=1.6
,TOKNIN=input token addr	input token addr: A-type address or register (2) - (12)
,TOKNOUT=output token addr	output token addr: A-type address or register (2) - (12)
,FORMOUT=INTERNAL ,FORMOUT=EXTERNAL	Default: FORMOUT=EXTERNAL

,MF=S

The parameters are explained as follows:

# ,FORMOUT=EXTERNAL

# ,FORMOUT=INTERNAL

specifies the format of the output token area.

### INTERNAL

This is the encoded data format that is returned form a RACROUTE REQUEST=VERIFYX, RACROUTE REQUEST=TOKENXTR or a RACROUTE REQUEST=TOKENBLD.

### EXTERNAL

The user-readable format is that which is mapped by the ICHRUTKN macro. See <u>"RUTKN" on page</u> 421.

### ,RELEASE=number

specifies the RACF release level of the parameter list to be generated by this macro.

**Note:** RELEASE=1.10 is not supported on the RACROUTE REQUEST=TOKENMAP macro. Invocations of this macro must specify RELEASE=1.9.2 or lower.

To use the parameters associated with a release, you must specify the number of that release or a later release number. If you specify an earlier release level, the parameter is not accepted by macro processing, and an error message is issued at assembly time.

### ,TOKNIN=input token addr

specifies the address of the UTOKEN or RTOKEN that is to be converted to internal or external format.

### ,TOKNOUT=output token address

specifies the address of the caller-provided area for the converted token data. The first byte of storage at the address specified must contain the token length. The second byte must contain the format version of the token. This provides for downward compatibility with all versions of the token map.

### ,MF=S

specifies the standard form of the RACROUTE REQUEST=TOKENMAP macro instruction.

# **Return Codes and Reason Codes**

When you execute the macro, space for the RACF return code and reason code is reserved in the first two words of the RACROUTE parameter list. You can access them using the ICHSAFP mapping macro, by loading the ICHSAFP pointer with the label that you specified on the list form of the macro. When control is returned, register 15 contains the SAF return code.

**Note:** Some RACROUTE parameter errors result in a RACF abend. On z/VM, these abends are simulated by RACF return and reason codes. For RACROUTE REQUEST=TOKENMAP, RACF return code 9C7 corresponds to a RACF abend, which is documented in <u>z/VM: RACF Security Server Messages and Codes</u>. The reason code also reflects the abend reason code.

### Note to reader:

All return and reason codes are shown in hexadecimal.

# SAF Return Code

Meaning

## 00

RACROUTE REQUEST=TOKENMAP has completed successfully.

#### RACF Return Code Meaning

### 00

Reason described by the following hexadecimal reason codes:

Reason Code Meaning

### 00

The request was successful.

### 04

TOKEN was not converted; already in requested format.

### **0C**

TOKNOUT area too large; token was successfully extracted.

### 04

RACROUTE REQUEST=TOKENMAP did not complete successfully.

# Example 1

**Operation:** The following is an example of invoking the TOKENMAP function:

```
      RACROUTE
      REQUEST=TOKENMAP,
TOKNIN=TOKIN,TOKNOUT=TOKOUT,
RELEASE=1.9,WORKA=RACWK
      X

      TOKIN
      DS
      OCL80
DC
      XL2'5001'
      /*FIRST 2 BYTES SPECIFY TOKEN VERSION */
DC

      TOKOUT
      DS
      OCL80
DC
      XL2'5001'
      /*FIRST 2 BYTES SPECIFY TOKEN VERSION */
DC
      XL78'0'

      TOKOUT
      DS
      OCL80
DC
      XL2'5001'
DC
      XL78'0'

      RACWK
      DS
      CL'512'
```

# **RACROUTE REQUEST=TOKENMAP (List Form)**

The list form of the RACROUTE REQUEST=TOKENMAP macro is written as follows. Refer to the Standard Form of the RACROUTE REQUEST=TOKENMAP macro to determine additional parameters that are required by the time the RACROUTE service is invoked using the Execute form of the macro.

### **RACROUTE REQUEST=TOKENMAP (Execute Form)**

name	<i>name</i> : Symbol. Begin <i>name</i> in column 1.
RACROUTE	One or more blanks must precede RACROUTE.
<b>_</b>	One or more blanks must follow RACROUTE.
REQUEST=TOKENMAP	
,RELEASE=number	number: See Standard Form
,FORMOUT=EXTERNAL	
,TOKNIN=input token addr	input token addr: A-type address
,TOKNOUT=output token addr	output token addr: A-type address

,MF=L

The parameters are explained under the standard form of the RACROUTE REQUEST=TOKENMAP macro with the following exception:

# ,MF=L

specifies the list form of the RACROUTE REQUEST=TOKENMAP macro instruction.

# **RACROUTE REQUEST=TOKENMAP (Execute Form)**

The execute form of the RACROUTE REQUEST=TOKENMAP macro is written as follows. Refer to the Standard Form of the RACROUTE REQUEST=TOKENMAP macro to determine additional parameters that are required by the time the RACROUTE service is invoked using the Execute form of the macro.

name	<i>name</i> : Symbol. Begin <i>name</i> in column 1.
RACROUTE	One or more blanks must precede RACROUTE.
-	One or more blanks must follow RACROUTE.

**REQUEST=TOKENMAP** 

,RELEASE=number	number: See Standard Form
,FORMOUT=INTERNAL ,FORMOUT=EXTERNAL	
,TOKNIN=input token addr	<i>input token addr</i> : Rx-type address or register (2) - (12)
,TOKNOUT=output token addr	output token addr: Rx-type address or register (2) - (12)
,MF=(E,ctrl addr)	<i>ctrl addr</i> : Rx-type address or register (1) or (2) - (12)

The parameters are explained under the standard form of the RACROUTE REQUEST=TOKENMAP macro with the following exception:

## ,MF=(E,ctrl addr)

specifies the execute form of the RACROUTE REQUEST=TOKENMAP macro instruction.

# **RACROUTE REQUEST=TOKENMAP (Modify Form)**

The modify form of the RACROUTE REQUEST=TOKENMAP macro is written as follows. Refer to the Standard Form of the RACROUTE REQUEST=TOKENMAP macro to determine additional parameters that are required by the time the RACROUTE service is invoked using the Execute form of the macro.

пате	name: Symbol. Begin name in column 1.
L RACROUTE	One or more blanks must precede RACROUTE.
	One or more blanks must follow RACROUTE.
REQUEST=TOKENMAP	
,RELEASE=number	number: See Standard Form
,FORMOUT=INTERNAL ,FORMOUT=EXTERNAL	
,TOKNIN=input token addr	input token addr: Rx-type address or register (2) - (12)

,TOKNOUT=output token addr	output token addr: Rx-type address or register (2) - (12)
,MF=(M,ctrl addr)	<i>ctrl addr</i> : Rx-type address or register (1) or (2) - (12)

The parameters are explained under the standard form of the RACROUTE macro with the following exception:

### ,MF=(M,ctrl addr)

specifies the modify form of the RACROUTE macro instruction.

# **RACROUTE REQUEST=TOKENXTR: Extract UTOKENS**

The RACROUTE REQUEST=TOKENXTR macro extracts a UTOKEN from the current address space, task or a caller-specified ACEE. Any information not available from the ACEE is returned as blanks, or is defaulted. The ICHRUTKN macro maps the UTOKEN. See "RUTKN" on page 421.

To use this service, you must specify RELEASE=1.9 or a later release number.

When RACF is installed, the caller of RACROUTE REQUEST=TOKENXTR must have at least UPDATE authority to the ICHCONN profile in the FACILITY class. For more details on the ICHCONN profile, see "Authorization to Issue RACROUTE Requests" on page 12.

# **RACROUTE REQUEST=TOKENXTR (Standard Form)**

The standard form of the RACROUTE REQUEST=TOKENXTR macro is written as follows. For a description of additional keywords that you can code and additional parameters that are required on the RACROUTE request, but that are not specific to this request type, see the standard form of the RACROUTE macro.

name	name: Symbol. Begin name in column 1.
RACROUTE	One or more blanks must precede RACROUTE.
	One or more blanks must follow RACROUTE.
REQUEST=TOKENXTR	
,RELEASE=number	number: 1.9.2 or 1.9
,TOKNOUT=output token addr	output token addr: A-type address or register (2) - (12)
,ACEE=acee addr	acee addr: A-type address or register (2) - (12)
.MF=S	

The parameters are explained as follows:

### ,ACEE=acee addr

specifies the address of the ACEE from which information is to be extracted.

The ACEE should have been created as the result of a previous RACROUTE invocation (for example, REQUEST=VERIFY,ENVIR=CREATE).

Note: If no ACEE is specified or found, a token is returned with the following information:

- The user ID is '\*'
- A default TOKEN flag is on
- An undefined user flag is on
- A flag indicating this token is created for a pre-RACF 1.9 system.

If there is a down-level ACEE, a token is returned with indication of a pre-RACF 1.9 system; certain fields may be blank or zero, such as SECLABEL, submitting user ID, and other information not available for a down-level ACEE.

### ,RELEASE=number

specifies the RACF release level of the parameter list to be generated by this macro.

**Note:** RELEASE=1.10 is not supported on the RACROUTE REQUEST=TOKENXTR macro. Invocations of this macro must specify RELEASE=1.9.2 or lower.

To use the parameters associated with a release, you must specify the release number of that release or a later release number.

When you specify the RELEASE keyword, checking is done at assembly time.

The release specified must be 1.9 or higher.

### ,TOKNOUT=return token addr

specifies the address where the requester wants TOKENXTR to return the UTOKEN that was extracted from the ACEE. The first byte of storage at the address specified must contain the number of bytes of available storage. The second byte must contain the format version of the token.

### ,MF=S

specifies the standard form of the RACROUTE REQUEST=TOKENXTR macro instruction.

# **Return Codes and Reason Codes**

When you execute the macro, space for the RACF return code and reason code is reserved in the first two words of the RACROUTE parameter list. You can access them using the ICHSAFP mapping macro by loading the ICHSAFP pointer with the label that you specified on the list form of the macro. When control is returned, register 15 contains the SAF return code.

**Note:** Some RACROUTE parameter errors result in a RACF abend. On z/VM, these abends are simulated by RACF return and reason codes. For RACROUTE REQUEST=TOKENXTR, RACF return code 9C7 corresponds to a RACF abend, which is documented in <u>z/VM: RACF Security Server Messages and Codes</u>. The reason code also reflects the abend reason code.

### Note to reader:

All return and reason codes are shown in hexadecimal.

# SAF Return Code

Meaning

00

RACROUTE REQUEST=TOKENXTR has completed successfully.

RACF Return Code Meaning

#### 00

Reason described by the following hex reason codes:

Reason Code

Meaning

00

The request was successful.

04

Invalid (down level) ACEE supplied. Information is defaulted if it could not be extracted.

08

No ACEE available. Information is defaulted if it could not be extracted.

**0C** 

TOKNOUT area length was too large.

04

RACROUTE REQUEST=TOKENXTR did not complete successfully.

# Example 1

**Operation:** This example shows how to extract information from the ACEE to determine which type of label to put on printed output data. Please refer to the example section for TOKENMAP for an example of converting the token returned by TOKENXTR into readable form.

RACROUTE	REQUEST=TOKENXTR,TOKNOUT=TOKOUT, WORKA=RACWK, RELEASE=1.9	X X
RACWK TOKOUT	DS CL512 DS 0CL80 DC XL2'5001' /*FIRST 2 BYTES SPECIFY THE TOKEN VERSION */ DC XL78'0'	

# **RACROUTE REQUEST=TOKENXTR (List Form)**

The list form of the RACROUTE REQUEST=TOKENXTR macro is written as follows. Refer to the Standard Form of the RACROUTE REQUEST=TOKENXTR macro to determine additional parameters that are required by the time the RACROUTE service is invoked using the Execute form of the macro.

пате	<i>name</i> : Symbol. Begin <i>name</i> in column 1.
RACROUTE	One or more blanks must precede RACROUTE.
	One or more blanks must follow RACROUTE.
REQUEST=TOKENXTR	
,RELEASE=number	number: See Standard Form
,ACEE=acee addr	acee addr: A-type address

,TOKNOUT=output token addr output token addr: A-type address

,MF=L

The parameters are explained under the standard form of the RACROUTE REQUEST=TOKENXTR macro with the following exception:

### ,MF=L

specifies the list form of the RACROUTE REQUEST=TOKENXTR macro instruction.

# **RACROUTE REQUEST=TOKENXTR (Execute Form)**

The execute form of the RACROUTE REQUEST=TOKENXTR macro is written as follows. Refer to the Standard Form of the RACROUTE REQUEST=TOKENXTR macro to determine additional parameters that are required by the time the RACROUTE service is invoked using the Execute form of the macro.

пате	name: Symbol. Begin name in column 1.
RACROUTE	One or more blanks must precede RACROUTE.
ц.	One or more blanks must follow RACROUTE.
REQUEST=TOKENXTR	
,RELEASE=number	number: See Standard Form
,ACEE=acee addr	acee addr: Rx-type address or register (2) - (12)
,TOKNOUT=output token addr	output token addr: Rx-type address or register (2) - (12)
,MF=(E, ctrl addr)	<i>ctrl addr</i> : Rx-type address or register (1) - (12)

The parameters are explained under the standard form of the RACROUTE REQUEST=TOKENXTR macro with the following exception:

### ,MF=(E,ctrl addr)

specifies the execute form of the RACROUTE REQUEST=TOKENXTR macro instruction.

# **RACROUTE REQUEST=TOKENXTR (Modify Form)**

The modify form of the RACROUTE REQUEST=TOKENXTR macro is written as follows. Refer to the Standard Form of the RACROUTE REQUEST=TOKENXTR macro to determine additional parameters that are required by the time the RACROUTE service is invoked using the Execute form of the macro.

пате	name: Symbol. Begin name in column 1.
RACROUTE	One or more blanks must precede RACROUTE.
	One or more blanks must follow RACROUTE.
REQUEST=TOKENXTR	
,RELEASE=number	number: See Standard Form
,ACEE=acee addr	acee addr: Rx-type address or register (2) - (12)
,TOKNOUT=output token addr	<i>output token addr</i> : Rx-type address or register (2) - (12)
,MF=M	

The parameters are explained under the standard form of the RACROUTE REQUEST=TOKENXTR macro with the following exception:

### ,MF=M

specifies the modify form of the RACROUTE REQUEST=TOKENXTR macro instruction.

# **RACROUTE REQUEST=VERIFY: Identify and Verify a RACF-Defined** User

The RACROUTE REQUEST=VERIFY macro provides RACF user identification and verification. The macro instruction identifies a user and verifies that the user is defined to RACF and has supplied at least one of the following:

- · a valid password
- a valid password phrase
- a valid MFA credential

You can protect applications by using profiles in the APPL class along with this macro to control the users able to use applications. For more information on protecting applications, see <u>z/VM: RACF Security Server</u> Security Administrator's Guide.

The following order of priority exists for replacing the fields in the existing TOKEN:

- Keywords specified on the request take precedence over corresponding fields in the TOKNIN and STOKEN parameters.
- All fields within the token specified by the TOKNIN keyword take precedence over those specified by STOKEN.
- The fields for the submitter's ID, submitter's group, submit node, execution node, session, port of entry and its class, as obtained from the token specified by the STOKEN keyword are last.

If you do not want certain fields overridden, do not specify keywords for those fields.

When RACF is installed, the caller of RACROUTE REQUEST=VERIFY must have at least UPDATE authority to the ICHCONN profile in the FACILITY class. For details on the ICHCONN profile, see <u>"Authorization to</u> Issue RACROUTE Requests" on page 12.

# **RACROUTE REQUEST=VERIFY (Standard Form)**

The standard form of the RACROUTE REQUEST=VERIFY macro is written as follows. For a description of additional keywords that you can code and additional parameters that are required on the RACROUTE request, but that are not specific to this request type, see the standard form of the RACROUTE macro.

пате	name: Symbol. Begin name in column 1.
RACROUTE	One or more blanks must precede RACROUTE.
<b>_</b>	One or more blanks must follow RACROUTE.
REQUEST=VERIFY	
,ACEE=address of fullword	address of fullword: A-type address or register (2) - (12)
,ACTINFO=account addr	account addr: A-type address or register (2) - (12)
,APPL='applname'	applname: 1- to 8-character name
,APPL=applname addr	applname addr: A-type address or register (2) - (12)
,ENCRYPT=YES	Default: ENCRYPT=YES
,ENCRYPT=NO	
,ENVIR=CREATE	Default: ENVIR=CREATE
,ENVIR=VERIFY	
,ENVIR=CHANGE	
,ENVIR=DELETE	

# **RACROUTE REQUEST=VERIFY (Standard Form)**

,EXENODE=execution node addr	execution node addr: A-type address or register (2) - (12)
,GROUP=group addr	group addr: A-type address or register (2) - (12)
,INSTLN=parm list addr	parm list addr: A-type address or register (2) - (12)
,JOBNAME=jobname addr	jobname addr: A-type address or register (2) - (12)
,LOG=ASIS ,LOG=ALL ,LOG=NONE	Default: LOG=ASIS
,LOGSTR=logstr addr	<i>logstr addr</i> : A-type address or register (2) - (12)
,NEWPASS=new password addr	new password addr: A-type address or register (2) - (12)
,NEWPHRASE=new password phrase addr	new password phrase addr: A-type address or register (2) - (12)
,PASSCHK=YES ,PASSCHK=NO ,PASSCHK=NOMFA	<b>Default:</b> PASSCHK=YES
,PASSCHK=NO	<b>Default:</b> PASSCHK=YES password addr: A-type address or register (2) - (12)
,PASSCHK=NO ,PASSCHK=NOMFA	
,PASSCHK=NO ,PASSCHK=NOMFA ,PASSWRD=password addr ,PGMNAME=programmer name	password addr: A-type address or register (2) - (12)
,PASSCHK=NO ,PASSCHK=NOMFA ,PASSWRD=password addr ,PGMNAME=programmer name addr	password addr: A-type address or register (2) - (12) programmer name addr: A-type address or register (2) - (12)
,PASSCHK=NO ,PASSCHK=NOMFA ,PASSWRD=password addr ,PGMNAME=programmer name addr ,PHRASE=password phrase addr	password addr: A-type address or register (2) - (12) programmer name addr: A-type address or register (2) - (12) password phrase addr: A-type address or register (2) - (12)
,PASSCHK=NO ,PASSCHK=NOMFA ,PASSWRD=password addr ,PGMNAME=programmer name addr ,PHRASE=password phrase addr ,POE=port of entry addr	<ul> <li>password addr: A-type address or register (2) - (12)</li> <li>programmer name addr: A-type address or register (2) - (12)</li> <li>password phrase addr: A-type address or register (2) - (12)</li> <li>port of entry addr: A-type address or register (2) - (12)</li> <li>number: 1.9.2, 1.9, 1.8.1, 1.8, 1.7, or 1.6</li> </ul>

,SECLABL=seclabel addr	seclabel addr: A-type address or register (2) - (12)
,SESSION=type	Default: SESSION=TSO
,SGROUP=submitting group addr	submitting group addr: A-type address or register (2) - (12)
,SNODE=submitting node addr	<i>submitting node addr</i> : A-type address or register (2) - (12)
,STAT=ASIS ,STAT=NO	Default: STAT=ASIS
,STOKEN=stoken addr	stoken addr: A-type address or register (2) - (12)
,SUBPOOL=subpool number	<b>Default:</b> See explanations for the SUBPOOL keyword later in this section.
,SUSERID=submitting userid addr	submitting userid addr: A-type address or register (2) - (12)
,TERMID=terminal addr	<i>terminal addr</i> : A-type address or register (2) - (12)
,TOKNIN=utoken addr	<i>utoken addr</i> : A-type address or register (2) - (12)
,TOKNOUT=utoken addr	utoken addr: A-type address or register (2) - (12)
,TRUSTED=YES ,TRUSTED=NO	Default: TRUSTED=NO
,USERID=userid addr	userid addr: A-type address or register (2) - (12)
ME=S	

,MF=S

The parameters are explained as follows:

### ,ACEE=address of fullword

specifies the address of a fullword to be used as described below.

#### For ENVIR=DELETE

specifies the address of a fullword that contains the address of the ACEE to be deleted.

#### For ENVIR=CHANGE

specifies the address of a fullword that contains the address of the ACEE to be changed.

#### For ENVIR=CREATE

specifies the address of a fullword in which the RACROUTE REQUEST=VERIFY function places the address of the ACEE created.

The ACEE is created in the RACF service machine, so the addresses in that ACEE point to data in the RACF service machine. This can result in confusion when the ACEE is returned to the invoker; therefore, if a copy of this ACEE is returned to the invoker, all addresses are replaced with zeros. Fields in the ACEE that are not addresses contain normal data.

When the invoker uses this ACEE on another invocation, (for example, REQUEST=VERIFY,ENVIR=CHANGE), the RACF service machine restores the missing addresses from a copy of the ACEE that it keeps in the machine.

If an ACEE is not specified, a copy of the ACEE is created in the RACF service machine. The ACEE is only kept for the duration of the request. When the request is complete, the ACEE is automatically deleted.

**Note:** If you omit USERID, GROUP, and PASSWRD and if you code ENVIR=CREATE or if ENVIR=CREATE is used as the default, you receive a return code of X'00' and obtain an ACEE that contains an asterisk (\*) (X'5C') in place of the USERID and group name.

#### ,ACTINFO=account addr

specifies the address of a field containing accounting information. This 144-byte area is passed to the RACINIT installation exit routine; it is not used by the RACROUTE REQUEST=VERIFY routine. The accounting field, if supplied, should have the following format:

- The first byte of the field contains the number (in binary) of accounting fields.
- The following bytes contain accounting fields, where each entry for an accounting field contains a 1-byte length field, followed by the data.

#### ,APPL='applname'

#### ,APPL=applname addr

specifies the name of the application issuing the RACROUTE REQUEST=VERIFY to verify the user's authority to access the application. This saves the application from having to do a separate RACHECK.

If an address is specified, the address must point to an 8-byte application name, left-justified and padded with blanks if necessary.

#### ,ENCRYPT=YES

#### ,ENCRYPT=NO

specifies whether RACROUTE REQUEST=VERIFY encodes the old password and the new password passed to it.

The default is YES.

#### YES

Signifies that the data specified by the PASSWRD and NEWPASS keywords are not preencoded. RACROUTE REQUEST=VERIFY encodes the data before storing it in the user profile or using it to compare against stored data.

#### NO

Signifies that the data specified by the PASSWRD and NEWPASS keywords are already encoded. RACROUTE REQUEST=VERIFY bypasses the encoding of this data before storing it in or comparing it against the user profile.

#### Notes:

1. ENCRYPT=NO does not apply to PHRASE and NEWPHRASE and will be ignored if specified.

2. If a RACF password in the RACF database is encrypted using KDFAES, then the data specified by the PASSWRD keyword must be encoded using the DES method in order to be evaluated successfully. If the KDFAES algorithm is active, then the data specified by the NEWPASS keyword must be encoded using the DES method in order to create a new password that will be evaluated correctly.

#### ,ENVIR=CREATE ,ENVIR=VERIFY ,ENVIR=CHANGE ,ENVIR=DELETE

specifies the action to be performed by the user initialization component regarding the ACEE.

The default is CREATE.

#### CREATE

The user should be verified and an ACEE created.

#### VERIFY

Only a user verification is to be made; however, it can optionally be combined with updating the user's password. The installation can do this through an SAF installation exit. If the installation does not use SAF to satisfy this request, the RACROUTE caller receives a return code of 4, with RACF return and reason codes of zero. The request is not processed by the RACF SVC.

#### CHANGE

The ACEE should be modified according to other parameters specified on RACROUTE REQUEST=VERIFY. You can change only the connect group with this option.

#### DELETE

The ACEE should be deleted. This parameter should be used only if a previous RACROUTE REQUEST=VERIFY has completed successfully.

Both copies of the ACEE, the copy in the user's storage and the copy in the RACF service machine's storage, are deleted.

**Attention:** IBM recommends issuing a RACROUTE REQUEST=VERIFY,ENVIR=DELETE to delete only an ACEE that you created. See <u>"Special Considerations for Changing or Deleting an ACEE" on page 173</u> for other options.

ENVIR=CHANGE and ENVIR=DELETE may not be specified with the parameters as identified in the following table.

Restricted Parameters	ENVIR=CHANGE	ENVIR=DELETE
APPL=	Х	Х
EXENODE=	Х	Х
GROUP=		Х
NEWPASS=	Х	Х
NEWPHRASE=	Х	Х
PASSWRD=	Х	Х
PHRASE=	Х	Х
POE=	Х	Х
REMOTE=	Х	Х
SECLABL=	Х	Х
SESSION=	Х	Х
SGROUP=	Х	Х
SNODE=	Х	Х

<b>Restricted Parameters</b>	ENVIR=CHANGE	ENVIR=DELETE
STOKEN=	X	Х
SUSERID=	X	Х
TERMID=	X	Х
TOKNIN=	X	Х
TRUSTED=	X	Х
USERID=	X	Х

#### ,EXENODE=execution node addr

specifies the address of an area that contains a 1-byte length field followed by the name of the node on which the unit of work is to be executed. The node name cannot exceed eight bytes.

#### ,GROUP=group addr

specifies the group specified by the user who has entered the system. The address points to a 1-byte length field, followed by the group name, which can be up to eight characters.

#### ,INSTLN=parm list addr

specifies the address of an area containing parameter information meaningful to the RACINIT installation exit routine. This area is passed to the installation exit when the exit routine is given control from the RACROUTE REQUEST=VERIFY routine.

The INSTLN parameter can be used by an installation having a user-verification or job-initiation application, and wanting to pass information from one installation module to the RACINIT installation exit routine.

The address must point to a 1-byte length field, followed by the parameter list. Note that the parameter list must not contain any address.

#### ,JOBNAME=jobname addr

specifies the address of the job name of a background job. The address points to an 8-byte area containing the job name (left-justified and padded with blanks if necessary). The JOBNAME parameter is used during authorization checking to verify the user's authority to submit the job. It is passed to the installation exit routine.

**On z/VM**, a background job can be used to submit a job to a batch service machine for processing.

#### ,LOG=ASIS ,LOG=ALL ,LOG=NONE

specifies when log records are to be generated.

The default is ASIS.

#### ASIS

Only those requests to create an ACEE that fail generate RACF log records.

#### ALL

A request to create an ACEE, regardless of whether it succeeds or fails, generates a RACF log record.

#### NONE

A request to create an ACEE, regardless of whether it succeeds or fails, does *not* generate a RACF log record.

#### ,LOGSTR=logstr addr

specifies the address of a 1-byte length field followed by character data to be written to the systemmanagement-facilities (SMF) data set together with any RACF audit information, if logged.

#### ,NEWPASS=new password addr

specifies the password that is to replace the user's currently defined password. The address points to a 1-byte length field, followed by the password, which can be up to eight characters.

The NEWPASS= keyword has no effect unless PASSCHK=YES is either defaulted to or explicitly specified and PASSWRD= is also specified. If the NEWPASS= keyword is specified with PASSCHK=NO, no error message is issued, but the password is not changed. A new password cannot be set when using a password phrase for authentication, nor can a new password phrase be set when using a password for authentication.

**Application considerations:** When verifying a new password, validate that it is 1-8 characters in length. If SETROPTS MIXEDCASE is not in effect, you must change the password to uppercase. Avoid performing any other checking of character content, letting the security product determine the validity of the password.

#### ,NEWPHRASE=new password phrase addr

's currently defined password phrase. The address points to a 1-byte length field, followed by the password phrase, which can be 14-100 characters (or 9-100 characters if ICHPWX11 is present and accepts the new value). If the length byte is 0, the keyword is ignored.

RACF checks the following set of basic rules for the val specifies the password phrase that is to replace the userue specified by NEWPHRASE:

- Must not contain the user ID (as sequential uppercase or sequential lowercase characters)
- Must contain at least 2 alphabetic characters (A-Z, a-z)
- Must contain at least 2 non-alphabetic characters (numerics, punctuation, or special characters)
- Must not contain more than 2 consecutive characters that are identical
- Must not contain forward slashes, nulls (X'00'), or leading or trailing blanks

If NEWPHRASE is specified without PHRASE, it will not be used. A new password phrase cannot be set when using a password for authentication, nor can a new password be set when using a password phrase for authentication.

If NEWPHRASE is specified with PASSCHK=NO, no error message will be issued, but the password phrase will not be changed.

When specifying NEWPHRASE=, you must also specify RELEASE=530 or later.

### ,PASSCHK=YES ,PASSCHK=NO ,PASSCHK=NOMFA

specifies whether the user's password, password phrase, and/or MFA credentials are to be verified.

#### YES

RACROUTE REQUEST=VERIFY verifies the user's password, password phrase, and/or MFA credentials. If the user is enabled for MFA, the PASSWRD or PHRASE is exclusively verified as an MFA credential; no other verification methods will be attempted.

There are some circumstances where verification does not occur even though PASSCHK=YES is specified. For examples of surrogate processing, see <u>z/VM: RACF Security Server Security</u> Administrator's Guide.

#### NO

The user's password, password phrase, and/or MFA credentials are not verified and statistics are not updated. And, if the logon is successful, no message is issued.

When PASSCHK=NO is specified, the request will not result in the user being revoked even if the user's statistics have not been updated within k days (where k is the inactive period defined using SETROPTS INACTIVE(k)).

#### NOMFA

Specifies that the user's password or password phrase be verified as a password or password phrase. The credentials entered are not verified for MFA, even for an MFA enabled user. The application issuing this request should check if the user is PWFALLBACK enabled and if behavior identical to LOGON FALLBACK is desired. Use of the NOMFA parameter requires that RELEASE=1.9 or later be specified.

#### ,PASSWRD=password addr

specifies the currently defined password of the user who has entered the system. The address points to a 1-byte length field, followed by the password, which can be up to eight characters.

**Application considerations:** When verifying a new password, validate that it is 1-8 characters in length. If SETROPTS MIXEDCASE is not in effect, you must change the password to uppercase. Avoid performing any other checking of character content, letting the security product determine the validity of the password.

#### ,PGMNAME=programmer name addr

specifies the address of the name of the user who has entered the system. This 20-byte area is passed to the RACINIT installation exit routine; it is not used by the RACROUTE REQUEST=VERIFY routine.

#### PHRASE=password phrase addr

specifies the currently defined password phrase of the user who has entered the system. The address points to a 1-byte length field, followed by the password phrase, which can be 9-100 characters. If the length byte is 0, the keyword is ignored.

The PASSWRD parameter will not be used if the PHRASE parameter is specified with a non-zero length.

Password phrases will not be checked in cases where a password is not checked (PASSCHK=NO specified, or SURROGAT processing).

When specifying PHRASE=, you must also specify RELEASE=530 or later.

#### ,POE=port of entry addr

specifies the address of the port of entry into the system. The address points to the name of the input device through which the user or job entered the system. For example, this could be the terminal logged onto. The port of entry is an 8-character field that is left-justified and padded with blanks.

The port of entry becomes a part of the user's security token (UTOKEN). A flag in the UTOKEN uniquely identifies the RACF general-resource class to which the data in the POE field belongs.

The TERMINAL class covers the terminal used to log onto z/VM.

When both the POE and TERMID keywords are specified, the POE keyword takes precedence. Information specified by POE= on an ENVIR=CREATE may be attached to the created ACEE and used in subsequent RACF processing. RACF does not make its own copy of this area when attaching this information to the created ACEE. This area must not be explicitly freed prior to the deletion of the ACEE. For the same reason, the area must reside in a non-task-related storage subpool so that implicit freeing of the area does not occur.

#### ,RELEASE=number

specifies the RACF release level of the parameter list to be generated by this macro.

**Note:** RELEASE=1.10 is not supported on the RACROUTE REQUEST=VERIFY macro. Invocations of this macro must specify RELEASE=1.9.2 or lower.

To use the parameters associated with a release, you must specify the release number of that release or a later release number. If you specify an earlier release level, the parameter is not accepted by macro processing, and an error message is issued at assembly time.

#### The default is RELEASE=1.6.

When you specify the RELEASE keyword, checking is done at assembly time. Executiontime validation of the compatibility between the list and execute forms of the RACROUTE REQUEST=VERIFY macro can be done by your specifying the CHECK subparameter on the execute form of the macro.

#### ,REMOTE=YES ,REMOTE=NO

specifies whether or not the job came through the network. The default is REMOTE=NO.

#### ,SECLABL=seclabel addr

specifies the address of an 8-byte, left-justified character field containing the security label, padded to the right with blanks.

To use this keyword, you must also specify RELEASE=1.9 or a later release number.

An installation may use security labels to establish an association between a specific RACF security level (SECLEVEL) and a set of (zero or more) RACF security categories (CATEGORY). If it is necessary to use security labels to prevent the unauthorized movement of data from one level to another when multiple levels of data are in use on the system at the same time, see <u>z/VM: RACF Security Server</u> Security Administrator's Guide for further information.

#### ,SESSION=type

specifies the session type to be associated with the request. Session types are literals. When the SESSION keyword is used in combination with the POE keyword, SESSION determines the class with which the POE keyword will be connected.

The default session type is TSO. This is the only valid session type. This session type refers to any interactive session, such as z/VM logon.

#### ,SGROUP=submitting group addr

specifies the address of an area that contains a 1-byte length field followed by the group ID of the user who submitted the unit of work. The group ID cannot exceed eight bytes.

#### ,SNODE=submitting node addr

specifies the address of an area that contains a 1-byte length field followed by the name of the node from which the unit of work was submitted. The node name cannot exceed eight bytes.

### ,STAT=ASIS

#### ,STAT=NO

specifies whether the statistics controlled by the options specified on the RACF SETROPTS command should be maintained or ignored for this execution of RACROUTE REQUEST=VERIFY. This parameter also controls whether a message is to be issued when the logon is successful.

#### The default is ASIS.

Note: Messages are always issued if the RACROUTE REQUEST=VERIFY processing is unsuccessful.

#### ASIS

The messages and statistics are controlled by the installation's current options on the RACF SETROPTS command.

#### NO

The statistics are not updated. And, if the logon is successful, no message is issued.

When STAT=NO is specified, the request will not result in the user being revoked even if the user's statistics have not been updated within k days (where k is the inactive period defined using SETROPTS INACTIVE(k)).

#### ,STOKEN=stoken addr

specifies the address of the submitter's UTOKEN. The first byte contains the length of the UTOKEN, and the second byte contains the format version number. See ICHRUTKN mapping, <u>"RUTKN" on page</u> 421 for the current version and release.

If you specify an STOKEN, the USERID in the STOKEN becomes the submitter's ID in the ACEE's token unless you specified the submitter's ID (SUSER) keyword. If you did, that keyword becomes the submitter's ID in the ACEE's token. Likewise, if you specified GROUP in STOKEN, that becomes the submitter's group in the ACEE's token, unless you specified the submitter's group (SGROUP) keyword. The SESSION, port-of-entry (POE), and port-of-entry class (POEX) fields are also used from the STOKEN. The execution node becomes the resulting submit node and execution node, unless you specify the submit node (SNODE) or execution-node address (EXENODE) keywords. In all cases, the specified keywords on the request override the fields of the STOKEN, if one is specified.

Also, STOKEN is used for surrogate checking, security-label dominance, or JESJOBS checking unless different submitter-checking information is supplied.

#### ,SUBPOOL=subpool number

specifies the storage subpool from which the ACEE and related storage are obtained. The value of the subpool can be literally specified or passed through a register. When using a register, the subpool number is the value of the least significant byte in the register.

#### On z/VM in the CMS Environment:

If this parameter is not specified, it defaults to zero. If you specify a subpool greater than 127, RACF substitutes subpool zero. You must adhere to the subpools supported by the CMS/OS simulation of GETMAIN. For more information, see the *z/VM: CMS Application Development Guide for Assembler*.

#### On z/VM in the GCS Environment:

If this parameter is not specified, it defaults to 243. If you specify a subpool, you must adhere to the subpools supported by GCS. For more information, see the *z/VM: Group Control System*.

#### ,SUSERID=submitting userid addr

specifies the address of an area that contains a 1-byte length field, followed by the user ID of the user who submitted the unit of work. The user ID cannot exceed eight bytes.

#### ,TERMID=terminal addr

specifies the address of the identifier for the terminal through which the user is accessing the system. The address points to an 8-byte area containing the terminal identifier. Information specified by TERMID= on an ENVIR=CREATE may be attached to the created ACEE and used in subsequent RACF processing. RACF does not make its own copy of this area when attaching this information to the created ACEE. This area must not be explicitly freed prior to the deletion of the ACEE. For the same reason, the area must reside in a non-task-related storage subpool so that implicit freeing of the area does not occur. If POE= is specified, the TERMID= area is not referred to in subsequent processing and may be freed at the user's discretion.

#### ,TOKNOUT=utoken addr

specifies an address that points to a user-provided area in which the UTOKEN will be built. The mapping of the area is a 1-byte length field, followed by a 1-byte version code, followed by a 78-byte area in which to build the UTOKEN. This token is extracted from the ACEE built by this request.

#### ,TOKNIN=utoken addr

specifies an address that points to a caller-provided area that contains an input UTOKEN. The mapping of the area is a 1-byte length field, followed by a 1-byte version code, followed by the UTOKEN itself. The TOKNIN should have been previously obtained by RACROUTE REQUEST=VERIFYX, TOKENXTR or TOKENBLD.

#### ,TRUSTED=YES

#### ,TRUSTED=NO

specifies whether the unit of work is a member of the trusted computer base. Subsequent RACROUTE REQUEST=AUTH requests using an ACEE with this attribute (or a token extracted from the ACEE) have the following effects:

- Authorization checking is bypassed (this includes bypassing the checks for security classification on users and data)
- · No statistics are updated
- No audit records are generated, except those requested using the SETROPTS LOGOPTIONS command.

#### ,USERID=userid addr

specifies the user identification of the user who has entered the system. The address points to a 1-byte length field, followed by the user ID, which can be up to eight characters.

**Application considerations:** When verifying a user ID, be sure to validate that it contains only characters that are alphabetic, numeric, # (X'7B'), @ (X'7C'), or \$ (X'5B') and is 1-8 characters in length. Additionally, you must change the user ID to uppercase.

#### ,MF=S

specifies the standard form of the RACROUTE REQUEST=VERIFY macro instruction.

### **Special Considerations for Changing or Deleting an ACEE**

IBM recommends that you delete only an ACEE that you created. Issuing a RACROUTE REQUEST=VERIFY with ENVIR=DELETE specified to delete the existing ACEE can lead to problems if you were not the one who created that environment. The issuer of the ENVIR=CREATE that built the ACEE may have saved a pointer to it and may be expecting it to still be available later in processing. Note that this is the case for the initiator's ACEE. Also, if you delete an ACEE, you may lose tables anchored off that ACEE that are needed later in RACF processing. See *z/VM: RACF Security Server Diagnosis Guide* for a overview diagrams of ACEEs and related control blocks. These diagrams can be useful when diagnosing problems.

**Note:** When you delete an ACEE that has a third-party ACEE attached, the RACINIT pre- or post-exits get control again for the third-party ACEE as well as for the original ACEE being deleted.

If you make a copy of the ACEE and update fields, avoid passing it to RACF. Many RACF services anchor tables off the ACEE and refresh these tables when required. If you update fields in a copy, the original ACEE contains invalid pointers that result in abends when the original is used or deleted. In general, it is recommended that you do not copy an ACEE.

If you need to delete or change an ACEE that you did not create, you can use one of the following methods.

- Change the values in the current ACEE:
  - 1. Issue RACROUTE REQUEST=VERIFY with ENVIR=CHANGE to change the values in the current ACEE.
- Create, anchor, and delete a third-party ACEE:
  - 1. Issue RACROUTE REQUEST=AUTH with USERID= and GROUPID=, causing RACF to create, anchor, and delete a third-party ACEE internally.

### **Return Codes and Reason Codes**

When you execute the macro, space for the RACF return code and reason code is reserved in the first two words of the RACROUTE parameter list. You can access them using the ICHSAFP mapping macro, by loading the ICHSAFP pointer with the label that you specified on the list form of the macro. When control is returned, register 15 contains the SAF return code.

**Note:** Some RACROUTE parameter errors result in a RACF abend. On z/VM, these abends are simulated by RACF return and reason codes. For RACROUTE REQUEST=VERIFY, RACF return codes 283 and 9C7 correspond to RACF abends, which are documented in <u>z/VM: RACF Security Server Command Language</u> *Reference.* The reason code also reflects the abend reason code.

#### Note to reader:

All return and reason codes are shown in hexadecimal.

### SAF Return Code

Meaning

00

RACROUTE REQUEST=VERIFY has completed successfully.

```
RACF Return Code
Meaning
```

00

Indicates a normal completion.

04

Verify token information.

Reason Code Meaning

#### 0C

Indicates a TOKNIN was specified, but its length was too large.

#### 10

Indicates an STOKEN was specified, but its length was too large.

#### 04

Requested function could not be completed. No RACF decision.

### **RACF Return Code**

### Meaning

### 00

ENVIR=VERIFY was specified without SAF installation exit processing.

#### 04

The user profile is not defined to RACF.

# 58

20

RJE or NJE operator FACILITY class profile not found.

#### 80

Requested function has failed.

RACF is not active.

#### RACF Return Code Meaning

#### 08

The password, password phrase, or MFA credential is not authorized. This return code is also returned when the MFA server is unavailable for MFA enabled users and PASSCK=NOMFA is not being used.

#### **0C**

The password or password phrase has expired.

#### 10

The new password or password phrase is not valid.

#### **Reason Code**

#### Meaning

#### 04

An insufficient number of days has passed since the last password or password phrase change.

#### 14

The user is not defined to the group.

#### 18

RACROUTE REQUEST=VERIFY was failed by the installation exit routine.

#### 1C

The user's access has been revoked.

#### 24

The user's access to the specified group has been revoked.

#### 30

The user is not authorized to the port of entry in the TERMINAL class.

#### **Reason Code**

#### Meaning

#### 00

Indicates the user is not authorized to the port of entry.

#### 04

Indicates the user is not authorized to access the system on this day, or at this time of day.

#### 08

Indicates the port of entry may not be used on this day, or at this time of day.

#### 34

The user is not authorized to use the application.

#### 38

SECLABEL checking failed.

#### **Reason Code**

### Meaning

### 04

MLACTIVE requires a SECLABEL; none was specified.

#### **0**8

Indicates the user is not authorized to the SECLABEL.

#### 0C

The system was in a multilevel secure status, and the dominance check failed.

#### 10

Neither the user's nor the submitter's SECLABELs dominate. They are disjoint.

#### 44

A default token is used as input token.

#### 48

Indicates that an unprivileged user issued a RACROUTE REQUEST=VERIFY in a tranquil state (MLQUIET).

#### 4C

NODES checking failed.

Reason Code Meaning

#### 00

Submitter's node is not allowed access to execution node.

#### 04

NJE failure: UACC of NONE for USERID type of NODES profile.

#### 08

NJE failure: UACC of NONE for GROUP type of NODES profile.

### 0C

NJE failure: UACC of NONE for SECLABEL type of NODES profile.

#### 10

NJE failure: No local submit node specified.

#### 14

NJE failure: Reverification of translated values failed.

#### 50

Indicates that a surrogate submit attempt failed.

## Reason Code

### Meaning

### 04

Indicates the SURROGAT class was inactive.

#### **0**8

Indicates the submitter is not permitted by the user's SURROGAT class profile.

#### 0C

Indicates that the submitter is not authorized to the SECLABEL under which the job is to run.

#### 54

Indicates that a JESJOBS check failed.

#### **RACROUTE REQUEST=VERIFY (List Form)**

#### 64

Indicates that the CHECK subparameter of the RELEASE keyword was specified on the execute form of the RACROUTE REQUEST=VERIFY macro; however, the list form of the macro does not have the same release parameter. Macro processing terminates.

### Example 1

Operation: Use the standard form of the macro to do the following:

- Create an ACEE for the user ID and its default group.
- Create an ACEE for the user and group and put its address in ACEEANCH.
- Verify that the user named USERNAME is a valid user.
- Verify that the password called PASSWORD is valid.

RACROUTE REQUEST=VERIFY ENVIR=CREATE,USERID=USERNAME, X PASSWRD=PASSWORD,ACEE=ACEEANCH

### Example 2

**Operation:** Use the standard form to do the following:

- Verify that the user named USERNAME is a valid user.
- Verify that the group named GROUPNAM is a valid group.
- Verify that USERNAME is defined to the group.
- Create an ACEE for the user and group and put its address in ACEEANCH.
- Specify that the user's password is not required.

```
RACROUTE REQUEST=VERIFY, ENVIR=CREATE, USERID=USERNAME, X
GROUP=GROUPNAM, ACEE=ACEEANCH, X
PASSCHK=NO
```

# **RACROUTE REQUEST=VERIFY (List Form)**

The list form of the RACROUTE REQUEST=VERIFY macro is written as follows. Refer to the Standard Form of the RACROUTE REQUEST=VERIFY macro to determine additional parameters that are required by the time the RACROUTE service is invoked using the Execute form of the macro.

пате	<i>name</i> : Symbol. Begin <i>name</i> in column 1.
RACROUTE	One or more blanks must precede RACROUTE.
	One or more blanks must follow RACROUTE.

#### **REQUEST=VERIFY**

,ACEE=acee addr	acee addr: A-type address
,ACTINFO=account addr	account addr: A-type address
,APPL='applname'	applname: 1- to 8-character name
,APPL=applname addr	<i>applname addr</i> : A-type address
,ENCRYPT=YES	Default: ENCRYPT=YES
,ENCRYPT=NO	
,ENVIR=CREATE	Default: ENVIR=CREATE
,ENVIR=VERIFY	
,ENVIR=CHANGE	
,ENVIR=DELETE	

,EXENODE=execution node addr	execution node addr: A-type address
,GROUP=group addr	group addr: A-type address
,INSTLN=parm list addr	parm list addr: A-type address
,JOBNAME=jobname addr	<i>jobname addr</i> : A-type address
,LOG=ASIS ,LOG=ALL ,LOG=NONE	<b>Default:</b> LOG=ASIS
,LOGSTR=logstr addr	<i>logstr addr</i> : A-type address
,NEWPASS=new password addr	new password addr: A-type address
,NEWPHRASE=new password phrase addr	new password phrase addr: A-type address

**Default:** PASSCHK=YES

,PASSCHK=YES

,PASSCHK=NO

,PASSCHK=NOMFA	
,PASSWRD=password addr	password addr: A-type address
,PGMNAME=programmer name addr	programmer name addr: A-type address
,PHRASE=password phrase addr	password phrase addr: A-type address
,POE=port of entry addr	port of entry addr: A-type address
,RELEASE=number	<i>number</i> : See Standard Form <b>Default:</b> RELEASE=1.6
,REMOTE=YES	
,REMOTE=NO	Default: REMOTE=NO
,SECLABL=seclabel addr	seclabel addr: A-type address
,SESSION=type	Default: SESSION=TSO
,SGROUP=submitting group addr	submitting group addr: A-type address
,SNODE=submitting node addr	submitting node addr: A-type address
,STAT=ASIS ,STAT=NO	Default: STAT=ASIS
,STOKEN=stoken addr	stoken addr: A-type address
,SUBPOOL=subpool number	<b>Default:</b> See explanation of SUBPOOL keyword in <u>"RACROUTE</u> REQUEST=EXTRACT (Standard Form)" on page 93.
,SUSERID=submitting userid addr	submitting user ID addr: A-type address
,TERMID=terminal addr	terminal addr: A-type address

,TOKNIN=utoken addr	utoken addr: A-type address
,TOKNOUT=utoken addr	utoken addr: A-type address
,USERID=userid addr	userid addr: A-type address
,TRUSTED=YES ,TRUSTED=NO ,MF=L	<b>Default:</b> TRUSTED=NO

The parameters are explained under the standard form of the RACROUTE REQUEST=VERIFY macro instruction with the following exception:

#### ,MF=L

specifies the list form of the RACROUTE REQUEST=VERIFY macro instruction.

# **RACROUTE REQUEST=VERIFY (Execute Form)**

The execute form of the RACROUTE REQUEST=VERIFY macro is written as follows. Refer to the Standard Form of the RACROUTE REQUEST=VERIFY macro to determine additional parameters that are required by the time the RACROUTE service is invoked using the Execute form of the macro.

пате	name: Symbol. Begin name in column 1.
RACROUTE	One or more blanks must precede RACROUTE.
	One or more blanks must follow RACROUTE.
REQUEST=VERIFY	
,ACEE=acee addr	acee addr: Rx-type address or register (2) - (12)
,ACTINFO=account addr	account addr: Rx-type address or register (2) - (12)
,APPL=applname addr	applname addr: Rx-type address or register (2) - (12)
,ENCRYPT=YES	

,ENCRYPT=NO

,ENVIR=CREATE

,ENVIR=VERIFY

,ENVIR=CHANGE

,ENVIR=DELETE

,EXENODE=execution node addr	execution node addr: Rx-type address or register (2) - (12)
,GROUP=group addr	group addr: Rx-type address or register (2) - (12)
,INSTLN=parm list addr	<i>parm list addr</i> : Rx-type address or register (2) - (12)
,JOBNAME=jobname addr	<i>jobname addr</i> : Rx-type address or register (2) - (12)
,LOG=ASIS ,LOG=ALL ,LOG=NONE	
,LOGSTR=logstr addr	<i>logstr addr</i> : Rx-type address or register (2) - (12)
,NEWPASS=new password addr	<i>new password addr</i> : Rx-type address or register (2) - (12)
,NEWPHRASE=new password phrase addr	<i>new password phrase addr</i> : A-type address or register (2) - (12)

,PASSCHK=YES ,PASSCHK=NO

,PASSCHK=NOMFA

,PASSWRD=*password addr* password addr: Rx-type address or register (2) - (12)

,PGMNAME=programmer name (2) - (12) addr

,PHRASE=password phrase addr password phrase addr: A-type address or register (2) - (12)

,POE=port of entry addr port of entry addr: Rx-type address or register (2) - (12) ,RELEASE=number number: See Standard Form **Default:** RELEASE=1.6 ,RELEASE=(,CHECK) ,RELEASE=(*number*,CHECK) ,REMOTE=YES ,REMOTE=NO ,SECLABL=seclabel addr seclabel addr: Rx-type address or register (2) - (12) ,SESSION=type *type*: Any valid session type ,SNODE=submitting node addr submitting node addr: Rx-type address or register (2) - (12) ,SGROUP=submitting group addr submitting group addr: Rx-type address or register (2) - (12) ,STAT=ASIS ,STAT=NO ,STOKEN=stoken addr stoken addr: Rx-type address or register (2) - (12) ,SUBPOOL=subpool number subpool number: Decimal digit 0-255 ,SUSERID=submitting userid addr submitting userid addr: Rx-type address or register (2) - (12) ,TERMID=terminal addr terminal addr: Rx-type address or register (2) - (12) utoken addr: Rx-type address or register (2) - (12) ,TOKNIN=utoken addr ,TOKNOUT=utoken addr utoken addr: Rx-type address or register (2) - (12) ,TRUSTED=YES ,TRUSTED=NO

,USERID=userid addr	<i>userid addr</i> : Rx-type address or register (2) - (12)
,MF=(E,ctrl addr)	<i>ctrl addr</i> : Rx-type address or register (1) or (2) - (12)

The parameters are explained under the standard form of the RACROUTE REQUEST=VERIFY macro instruction with the following exceptions:

#### ,MF=(E,ctrl addr)

specifies the execute form of the RACROUTE REQUEST=VERIFY macro, using a remote, controlprogram parameter list.

#### ,RELEASE=number ,RELEASE=(,CHECK) ,RELEASE=(number,CHECK)

specifies the RACF release level of the parameter list to be generated by this macro.

**Note:** RELEASE=1.10 is not supported on the RACROUTE REQUEST=VERIFY macro. Invocations of this macro must specify RELEASE=1.9.2 or lower.

To use the parameters associated with a release, you must specify the number of that release or a later release number. If you specify an earlier release level, the parameter is not accepted by macro processing, and an error message is issued at assembly time.

The default is RELEASE=1.6.

When you specify the RELEASE keyword, checking is done at assembly time. Compatibility between the list and execute forms of the RACROUTE REQUEST=VERIFY macro will be validated at execution time if you specify the CHECK subparameter on the execute form of the macro.

The size of the list form expansion must be large enough to accommodate all parameters defined by the RELEASE keyword on the execute form of the macro. Otherwise, when CHECK processing is requested, the execute form of the macro is not done, and a return code of X'64' is returned.

# **RACROUTE REQUEST=VERIFY (Modify Form)**

The modify form of the RACROUTE REQUEST=VERIFY macro is written as follows. Refer to the Standard Form of the RACROUTE REQUEST=VERIFY macro to determine additional parameters that are required by the time the RACROUTE service is invoked using the Execute form of the macro.

пате	<i>name</i> : Symbol. Begin <i>name</i> in column 1.
L RACROUTE	One or more blanks must precede RACROUTE.
	One or more blanks must follow RACROUTE.
REQUEST=VERIFY	
,ACEE=acee addr	acee addr: Rx-type address or register (2) - (12)

 ,ACTINFO=account addr
 account addr: Rx-type address or register (2) - (12)

 ,APPL=applname addr
 applname addr: Rx-type address or register (2) - (12)

 ,ENCRYPT=YES
 .

 ,ENCRYPT=NO
 .

 ,ENVIR=CREATE
 .

 ,ENVIR=VERIFY
 .

 ,ENVIR=CHANGE
 .

 ,ENVIR=DELETE
 .

 ,EXENODE=execution node addr
 execution node addr: Rx-type address or register (2) - (12)

,GROUP=group addr	group addr: Rx-type address or register (2) - (12)
,INSTLN=parm list addr	parm list addr: Rx-type address or register (2) - (12)
,JOBNAME=jobname addr	jobname addr: Rx-type address or register (2) - (12)

,LOG=ASIS ,LOG=ALL ,LOG=NONE

,LOGSTR=logstr addr	<i>logstr addr</i> : Rx-type address or register (2) - (12)
,NEWPASS=new password addr	<i>new password addr</i> : Rx-type address or register (2) - (12)
,NEWPHRASE=new password phrase addr	new password phrase addr: A-type address or register (2) - (12)

,PASSCHK=YES ,PASSCHK=NO

,PASSCHK=NOMFA

,PASSWRD=password addr	password addr: Rx-type address or register (2) - (12)
,PGMNAME=programmer name addr	programmer name addr: Rx-type address or register (2) - (12)
,PHRASE=password phrase addr	password phrase addr: A-type address or register (2) - (12)
,POE=port of entry addr	port of entry addr: Rx-type address or register (2) - (12)
,RELEASE=number	<i>number</i> : See Standard Form <b>Default:</b> RELEASE=1.6
,REMOTE=YES ,REMOTE=NO	
,SECLABL=seclabel addr	seclabel addr: Rx-type address or register (2) - (12)
,SESSION=type	<i>type</i> : Any valid session type
,SGROUP=submitting group addr	submitting group addr: Rx-type address or register (2) - (12)
,SNODE=submitting node addr	submitting node addr: Rx-type address or register (2) - (12)
,STAT=ASIS ,STAT=NO	
,STOKEN=stoken addr	stoken addr: Rx-type address or register (2) - (12)
,SUBPOOL=subpool number	subpool number: Decimal digit 0-255
,SUSERID=submitting userid addr	submitting userid addr: Rx-type address or register (2) - (12)
,TERMID=terminal addr	<i>terminal addr</i> : Rx-type address or register (2) - (12)
,TOKNIN=utoken addr	<i>utoken addr</i> : Rx-type address or register (2) - (12)

,TOKNOUT=utoken addr	<i>utoken addr</i> : Rx-type address or register (2) - (12)
,TRUSTED=YES ,TRUSTED=NO	
,USERID=userid addr	userid addr: Rx-type address or register (2) - (12)
,MF=(M,ctrl addr)	<i>ctrl addr</i> : Rx-type address or register (1) or (2) - (12)

The parameters are explained under the standard form of the RACROUTE REQUEST=VERIFY macro instruction with the following exception:

#### ,MF=(M,ctrl addr)

specifies the modify form of the RACROUTE REQUEST=VERIFY macro, using a remote, controlprogram parameter list.

# **RACROUTE REQUEST=VERIFYX: Verify User and Return a UTOKEN**

The RACROUTE REQUEST=VERIFYX macro verifies a user and builds a UTOKEN based on the information passed in the parameter list, and handles the propagation of submitter ID.

If the caller specifies an already-existing STOKEN to VERIFYX, and if the caller additionally specifies any UTOKEN keywords on the request, the UTOKEN keywords that are specified override the corresponding parameters in the STOKEN that was passed. Thus, if the caller specifies an STOKEN, the caller should not specify any additional parameters unless the caller wants to supplement STOKEN information.

The following order of priority exists for replacing the fields in the existing TOKEN:

- Keywords specified on the request take precedence over corresponding fields in the TOKNIN and STOKEN parameters.
- All fields within the token specified by the TOKNIN keyword take precedence over those specified by STOKEN.
- The fields for the submitter's ID, submitter's group, submit node, execution node, session, port of entry and its class, as obtained from the token specified by the STOKEN keyword are last.

If you do not want certain fields overridden, do not specify keywords for those fields.

To use this service, you must also specify RELEASE=1.9 or a later release number.

When RACF is installed, the caller of RACROUTE REQUEST=VERIFYX must have at least UPDATE authority to the ICHCONN profile in the FACILITY class. For details on the ICHCONN profile, see <u>"Authorization to</u> Issue RACROUTE Requests" on page 12.

# **RACROUTE REQUEST=VERIFYX (Standard Form)**

The standard form of the RACROUTE REQUEST=VERIFYX macro is written as follows. For a description of additional keywords that you can code and additional parameters that are required on the RACROUTE request, but that are not specific to this request type, see the standard form of the RACROUTE macro.

пате

name: Symbol. Begin name in column 1.

L RACROUTE	One or more blanks must precede RACROUTE.
<b>_</b>	One or more blanks must follow RACROUTE.
REQUEST=VERIFYX	
,RELEASE=number	number: 1.9.2 or 1.9
,TOKNOUT=utoken addr	<i>utoken addr</i> : A-type address or register (2) - (12)
,ACTINFO=account addr	account addr: A-type address or register (2) - (12)
,APPL='applname'	applname: 1- to 8-character name
,APPL=applname addr	applname addr: A-type address or register (2) - (12)
,ENCRYPT=YES ,ENCRYPT=NO	Default: ENCRYPT=YES
,EXENODE=execution node addr	<i>execution node addr</i> : A-type address or register (2) - (12)
,GROUP=group addr	group addr: A-type address or register (2) - (12)
,INSTLN=parm list addr	parm list addr: A-type address or register (2) - (12)
,JOBNAME=jobname addr	<i>jobname addr</i> : A-type address or register (2) - (12)
,LOG=ALL	
,LOG=ASIS ,LOG=NONE	Default: LOG=ASIS
LOG-NONE	
,LOGSTR=logstr addr	<i>logstr addr</i> : A-type address or register (2) - (12)
,NEWPASS=new password addr	new password addr: A-type address or register (2) - (12)
,NEWPHRASE=new password phrase addr	new password phrase addr: A-type address or register (2) - (12)

,PASSCHK=YES ,PASSCHK=NO ,PASSCHK=NOMFA	Default: PASSCHK=YES
,PASSWRD=password addr	password addr: A-type address or register (2) - (12)
,PGMNAME=programmer name addr	programmer name addr: A-type address or register (2) - (12)
,PHRASE=password phrase addr	password phrase addr: A-type address or register (2) - (12)
,POE=port of entry addr	port of entry addr: A-type address or register (2) - (12)
,REMOTE=YES ,REMOTE=NO	Default: REMOTE=NO
,SECLABL=seclabel addr	seclabel addr: A-type address or register (2) - (12)
,SESSION=type	Default: SESSION=TSO
,SGROUP=submitting group addr	submitting group addr: A-type address or register (2) - (12)
,SNODE=submitting node addr	submitting node addr: A-type address or register (2) - (12)
,STAT=ASIS ,STAT=NO	Default: STAT=ASIS
,STOKEN=stoken addr	stoken addr: A-type address or register (2) - (12)
,SUSERID=submitting userid addr	submitting userid addr: A-type address or register (2) - (12)
,TERMID=terminal addr	<i>terminal addr</i> : A-type address or register (2) - (12)
,TOKNIN=utoken addr	utoken addr: A-type address or register (2) - (12)
,TOKNOUT=utoken addr	<i>utoken addr</i> : A-type address or register (2) - (12)

,TRUSTED=YES ,TRUSTED=NO

Default: TRUSTED=NO

```
,USERID=userid addr
```

userid addr: A-type address or register (2) - (12)

,MF=S

The parameters are explained as follows:

#### ,ACTINFO=account addr

specifies the address of a field containing accounting information. This 144-byte area is passed to the RACINIT installation exit routine; it is not used by the RACROUTE REQUEST=VERIFY routine. The accounting field, if supplied, should have the following format:

- The first byte of the field contains the number (binary) of accounting fields.
- The following bytes contain accounting fields, where each entry for an accounting field contains a 1-byte length field, followed by the field.

#### ,APPL='applname'

#### ,APPL=applname addr

specifies the name of the application issuing the RACROUTE REQUEST=VERIFYX. If an address is specified, the address must point to an 8-byte application name, left justified and padded with blanks if necessary.

### ,ENCRYPT=YES

### ,ENCRYPT=NO

specifies whether RACROUTE REQUEST=VERIFYX encodes the old password and the new password passed to it.

The default is YES.

#### YES

Data specified by the PASSWRD and NEWPASS keywords are not pre-encoded. RACROUTE REQUEST=VERIFYX encodes the data before storing it in the user profile or using it to compare against stored data.

#### NO

Data specified by the PASSWRD and NEWPASS keywords is already encoded. RACROUTE REQUEST=VERIFYX bypasses the encoding of this data before storing it in, or comparing it against, the user profile.

#### Notes:

- 1. ENCRYPT=NO does not apply to PHRASE and NEWPHRASE and will be ignored if specified.
- 2. If a RACF password is encrypted using KDFAES, then the data that is specified by the PASSWRD= keyword must be encoded using the DES method to be evaluated successfully. If SETROPTS PASSWORD(ALGORITHM(KDFAES)) is active, then the data that is specified by the NEWPASS= keyword must be encoded using the DES method to create a new password that is correctly evaluated.

#### ,EXENODE=execution node addr

specifies the address of an area that contains a 1-byte length field followed by the name of the node on which the unit of work is to be executed. The node name cannot exceed eight bytes.

#### ,GROUP=group addr

specifies the group of the user who has entered the system. The address points to a 1-byte length field, followed by the group name, which can be up to eight characters long.

#### ,INSTLN=parm list addr

specifies the address of an area containing parameter information meaningful to the RACINIT installation exit routine. This area is passed to the installation exit when the exit routine is given control from the RACROUTE REQUEST=VERIFY routine.

The INSTLN parameter can be used by an installation having a user verification or job initiation application, and wanting to pass information from one installation module to the installation exit routine.

The address must point to a 1-byte length field, followed by the parameter list. Note that the parameter list must not contain any address.

#### ,JOBNAME=jobname addr

specifies the address of the job name of a background job. The address points to an 8-byte area containing the job name (left-justified and padded with blanks if necessary).

On z/VM, a background job may be used to submit a job to a batch service machine for processing.

**Note:** The JOBNAME parameter is used by RACF during RACROUTE REQUEST=VERIFYX authorization checking to verify the user's authority to submit the job. It is also passed to the installation RACINIT exit routine.

### ,LOG=ALL ,LOG=ASIS

#### ,LOG=NONE

specifies when log records are to be generated.

The default is LOG=ASIS.

#### ALL

Any request to create an ACEE, regardless of whether it succeeds or fails, generates a RACF log record.

#### ASIS

Only those attempts to create an ACEE that fail generate RACF log records.

#### NONE

A request to create an ACEE, regardless of whether it succeeds or fails, does *not* generate a RACF log record.

#### ,LOGSTR=logstr addr

specifies the address of a 1-byte length field followed by character data that is written to the SMF data set, together with RACF audit information.

#### ,NEWPASS=new password addr

specifies the password to replace the user's currently defined password. The address points to a 1-byte length field, followed by the password, which can be up to eight characters long.

The NEWPASS= keyword has no effect unless PASSCHK=YES is either defaulted to or explicitly specified and PASSWRD= is also specified. If the NEWPASS= keyword is specified with PASSCHK=NO, no error message is issued, but the password is not changed. A new password cannot be set when using a password phrase for authentication, nor can a new password phrase be set when using a password for authentication.

**Application considerations:** When verifying a new password, validate that it is 1-8 characters in length. If SETROPTS MIXEDCASE is not in effect, you must change the password to uppercase. Avoid performing any other checking of character content, letting the security product determine the validity of the password.

#### ,NEWPHRASE=new password phrase addr

specifies the password phrase that is to replace the user's currently defined password phrase. The address points to a 1-byte length field, followed by the password phrase, which can be 14-100 characters (or 9-100 characters if ICHPWX11 is present and accepts the new value). If the length byte is 0, the keyword is ignored.

RACF checks the following set of basic rules for the value specified by NEWPHRASE:

- Must not contain the user ID (as sequential uppercase or sequential lowercase characters)
- Must contain at least 2 alphabetic characters (A-Z, a-z)
- Must contain at least 2 non-alphabetic characters (numerics, punctuation, or special characters)
- Must not contain more than 2 consecutive characters that are identical
- Must not contain forward slashes, nulls (X'00'), or leading or trailing blanks

If NEWPHRASE is specified without PHRASE, it will not be used. A new password phrase cannot be set when using a password for authentication, nor can a new password be set when using a password phrase for authentication.

If NEWPHRASE is specified with PASSCHK=NO, no error message will be issued, but the password phrase will not be changed.

When specifying NEWPHRASE=, you must also specify RELEASE=530 or later.

### ,PASSCHK=YES ,PASSCHK=NO

#### ,PASSCHK=NOMFA

specifies whether or not the user's password, password phrase, and/or MFA credentials are to be verified.

#### YES

RACROUTE REQUEST=VERIFY verifies the user's password, password phrase, and/or MFA credentials. If the user is enabled for MFA, the PASSWRD or PHRASE is exclusively verified as an MFA credential; no other verification methods will be attempted.

#### NO

The user's password, password phrase, and/or MFA credentials are not verified and statistics are not updated. And, if the logon is successful, no message is issued.

When PASSCHK=NO is specified, the request will not result in the user being revoked even if the user's statistics have not been updated within k days (where k is the inactive period defined using SETROPTS INACTIVE(k)).

#### NOMFA

Specifies that the user's password or password phrase be verified as a password or password phrase. The credentials entered are not verified for MFA, even for an MFA enabled user. The application issuing this request should check if the user is PWFALLBACK enabled and if behavior identical to LOGON FALLBACK is desired. Use of the NOMFA parameter requires that RELEASE=1.9 or later be specified.

#### ,PASSWRD=password addr

specifies the currently defined password of the user who has entered the system. The address points to a 1-byte length field, followed by the password, which can be up to eight characters long.

**Application considerations:** When verifying a new password, validate that it is 1-8 characters in length. If SETROPTS MIXEDCASE is not in effect, you must change the password to uppercase. Avoid performing any other checking of character content, letting the security product determine the validity of the password.

#### ,PGMNAME=programmer name addr

specifies the address of the name of the user who has entered the system. This 20-byte area is passed to the RACINIT installation exit routine; it is not used by RACF.

#### PHRASE=password phrase addr

specified the currently defined password phrase of the user who has entered the system. The address points to a 1-byte length field, followed by the password phrase, which can be 9-100 characters. If the length byte is 0, the keyword is ignored.

The PASSWRD parameter will not be used if the PHRASE parameter is specified with a non-zero length.

Password phrases will not be checked in cases where a password is not checked (PASSCHK=NO specified, or SURROGAT processing).

When specifying PHRASE=, you must also specify RELEASE=530 or later.

#### ,POE=port of entry addr

specifies the address of the port of entry into the system. The address points to the name of the job entered the system. For example, this could be the name of the terminal logged onto. The port of entry is an 8-character field that is left-justified and padded with blanks.

The port of entry becomes a part of the user's security token (UTOKEN). A flag in the UTOKEN uniquely identifies the RACF general-resource class to which the data in the POE field belongs.

The TERMINAL class covers the terminal used to log onto z/VM.

When both the POE and TERMID keywords are specified, the POE keyword takes precedence.

#### ,RELEASE=number

specifies the RACF release level of the parameter list to be generated by this macro.

**Note:** RELEASE=1.10 is not supported on the RACROUTE REQUEST=VERIFYX macro. Invocations of this macro must specify RELEASE=1.9.2 or lower.

To use the parameters associated with a release, you must specify the release number of that release or a later release number. If you specify an earlier release level, the parameter is not accepted by macro processing, and an error message is issued at assembly time. When you specify the RELEASE keyword, checking is done at assembly time.

The release specified must be 1.9 or later.

### ,REMOTE=YES

#### ,REMOTE=NO

specifies whether or not the job came through the network. The default is REMOTE=NO.

#### ,SECLABL=seclabel addr

specifies the address of an 8-byte, left-justified character field containing the security label, padded to the right with blanks.

An installation may use security labels to establish an association between a specific RACF security level (SECLEVEL) and a set of (zero or more) RACF security categories (CATEGORY). If it is necessary to use security labels to prevent the unauthorized movement of data from one level to another when multiple levels of data are in use on the system at the same time, see <u>z/VM: RACF Security Server</u> Security Administrator's Guide for further information.

#### ,SESSION=type

specifies the session type to be associated with the request. Session types are literals. When the SESSION keyword is used in combination with the POE keyword, SESSION determines the class with which the POE keyword will be connected.

The default session type is TSO. This is the only valid session type. This session type refers to any interactive session, such as VM logon.

#### ,SGROUP=submitting group addr

specifies the address of an area that contains a 1-byte length field followed by the group ID of the user who submitted the unit of work. The group ID cannot exceed eight bytes.

#### ,SNODE=submitting node addr

specifies the address of an area that contains a 1-byte length field, followed by the name of the node from which the unit of work was submitted. The node name cannot exceed eight bytes.

### ,STAT=ASIS

#### ,STAT=NO

specifies that no statistics will be updated for this execution of RACROUTE REQUEST=VERIFYX, and that if logon is successful, no message will be issued.

When STAT=NO is specified, the request will not result in the user being revoked even if the user's statistics have not been updated within k days (where k is the inactive period defined using SETROPTS INACTIVE(k)).

Note:

- 1. The default (STAT=ASIS) is processed the same as STAT=NO.
- 2. Messages are always issued if the RACROUTE REQUEST=VERIFYX processing is unsuccessful.

#### ,STOKEN=stoken addr

specifies the address of the submitter's security token (UTOKEN). The first byte contains the length of the UTOKEN, and the second byte contains the format version number. See ICHRUTKN mapping, "RUTKN" on page 421 for the current version and release.

If you specify STOKEN, the user ID in STOKEN becomes the submitter's ID in TOKNOUT, unless you specified the submitter's ID (SUSER) keyword. If you did, that keyword becomes the submitter's ID in TOKNOUT. Likewise, if you specified GROUP in the STOKEN, that becomes the submitter's group in TOKNOUT, unless you specified the submitter's group (SGROUP) keyword. The SESSION, port-of-entry (POE), and port-of-entry class (POEX) fields are also used from the STOKEN. The execution node becomes the resulting submit node and execution node unless you specify the submit node (SNODE) or execution node (EXENODE) keywords. In all cases, the specified keywords on the request override the fields of the STOKEN, if one is specified.

Also, STOKEN is used unless different submitter-checking information, such as surrogate checking, security-label dominance, or JESJOBS checking is specified.

#### ,SUSERID=submitting userid addr

specifies the address of an area that contains a 1-byte length field followed by the user ID of the user who submitted the unit of work. The user ID cannot exceed eight bytes.

#### ,TERMID=terminal addr

specifies the address of the identifier for the terminal through which the user is accessing the system. The address points to an 8-byte area containing the terminal identifier. The area must reside in a storage subpool not related to any task.

#### ,TOKNIN=utoken addr

specifies an address that points to a caller-provided area that contains an input UTOKEN. The mapping of the area is a 1-byte length field, followed by a 1-byte version code, followed by the UTOKEN itself, which can be 78 bytes long. The TOKNIN should have been obtained earlier by RACROUTE REQUEST=VERIFYX, RACROUTE REQUEST=TOKENXTR, or RACROUTE REQUEST=TOKENBLD.

#### ,TOKNOUT=output token addr

specifies the address of the caller-provided area in which the UTOKEN will be built. The first byte of storage at the address specified is the token length field. The second byte must contain the format version of the token. It is followed by a 78-byte area in which to build the UTOKEN. The mapping of the area is a 1-byte length field, followed by a 1-byte version code, followed by the rest of the token information.

For a description of the fields TOKNOUT uses from STOKEN, see the STOKEN description.

### ,TRUSTED=YES

#### ,TRUSTED=NO

specifies whether the unit of work is a member of the trusted computer base. Subsequent RACROUTE REQUEST=AUTH requests using a token with this attribute have the following effects:

- Authorization checking is bypassed (this includes bypassing the checks for security classification on users and data).
- No statistics are updated.
- No audit records are generated, except those requested using the SETROPTS LOGOPTIONS command.

#### ,USERID=userid addr

specifies the identification of the user who has entered the system. The address points to a 1-byte length field, followed by the user ID, which can be up to eight characters long.

**Application considerations:** When verifying a user ID, be sure to validate that it contains only characters that are alphabetic, numeric, # (X'7B'), @ (X'7C'), or \$ (X'5B') and is 1-8 characters in length. Additionally, you must change the user ID to uppercase.

#### ,MF=S

specifies the standard form of the RACROUTE REQUEST=VERIFYX macro instruction.

### **Return Codes and Reason Codes**

When you execute the macro, space for the RACF return code and reason code is reserved in the first two words of the RACROUTE parameter list. You can access them using the ICHSAFP mapping macro, by loading the ICHSAFP pointer with the label that you specified on the list form of the macro. When control is returned, register 15 contains the SAF return code.

**Note:** Some RACROUTE parameter errors result in a RACF abend. On z/VM, these abends are simulated by RACF return and reason codes. For RACROUTE REQUEST=VERIFYX, RACF return codes 283 and 9C7 correspond to RACF abends, which are documented in *z/VM: RACF Security Server Messages and Codes*. The reason code also reflects the abend reason code.

#### Note to reader:

All return and reason codes are shown in hexadecimal.

### SAF Return Code

Meaning

#### 00

RACROUTE REQUEST=VERIFYX has completed successfully.

#### RACF Return Code Meaning

#### 00

Indicates a normal completion.

#### 3C

Request completed successfully, but a VERIFYX condition occurred in SAF.

# Reason Code

### Meaning

#### 20

TOKNOUT area specified was too large; on return, the length field contains the length used.

#### 24

STOKEN area specified was too large.

#### 30

TOKNIN area specified was too large.

#### 04

The requested function could not be performed.

#### RACF Return Code Meaning

#### 00

No security decision could be made.

#### Reason Code Meaning

#### 00

The RACF router was not loaded; the request, resource, subsystem combination could not be found in the RACF ROUTER table; no successful exit processing.

#### 20

RACF is not active.

#### 3C

RACF is not installed.

#### 58

RJE or NJE operator FACILITY class profile not found.

#### 08

The requested function failed.

#### **RACF Return Code**

#### Meaning

#### 00

Default ACEE or token-building error.

#### Reason Code Meaning

### 00

SAF failed to set up a recovery environment.

#### 04

The user profile is not defined to RACF.

#### 08

The password, password phrase, or MFA credential is not authorized. This return code is also returned when the MFA server is unavailable for MFA enabled users and PASSCK=NOMFA is not being used.

#### 0C

The password or password phrase has expired.

#### 10

The new password or password phrase is not valid.

#### Reason Code Meaning

#### 04

An insufficient number of days has passed since the last password or password phrase change.

#### 14

The user is not defined to the group.

# 18

#### 1C

The user's access has been revoked.

#### 24

The user's access to the specified group has been revoked.

RACROUTE REQUEST=VERIFYX was failed by the installation exit routine.

#### 30

The user is not authorized to the port of entry.

#### 34

The user is not authorized to use the application.

#### 38

SECLABEL checking failed.

### **Reason Code**

### Meaning

### 04

MLACTIVE requires a security label; none was specified.

#### 08

Indicates the user is not authorized to the security label.

#### 0C

The system was in multilevel secure status, and the dominance check failed.

#### 10

Neither the user's nor the submitter's security labels dominate. They are disjoint.

#### 3C

A VERIFYX error occurred in SAF.

#### **Reason Code**

### Meaning

### 04

Old password required. Message IRR009I issued.

#### 08

**0C** 

User ID required. Message IRR008I issued.

44

A default token is used as input token.

#### 48

Indicates that an unprivileged user issued a RACROUTE REQUEST=VERIFYX in a tranquil state (MLQUIET).

Propagation checking could not complete. Failed to set up a recovery environment.

#### 4C

NODES checking failed.

#### Reason Code Meaning

mear

#### 00

Submitter's node is not allowed access to execution node.

#### 04

NJE failure: UACC of NONE for USERID type of NODES profile.

#### 08

NJE failure: UACC of NONE for GROUP type of NODES profile.

#### 0C

NJE failure: UACC of NONE for SECLABEL type of NODES profile.

### 10

NJE failure: No local submit node specified.

#### 14

NJE failure: Reverification of translated values failed.

#### 50

Indicates that a surrogate submit attempt failed.

### **Reason Code**

Meaning

#### 04

Indicates the SURROGAT class was inactive.

#### 08

Indicates the submitter is not permitted by the user's SURROGAT class profile.

#### 0C

Indicates that the submitter is not authorized to the security label under which the job is to run.

### 54

Indicates that a JESJOBS check failed.

#### 64

Indicates that the CHECK subparameter of the RELEASE keyword was specified on the execute form of the RACROUTE REQUEST=VERIFYX macro; however, the list form of the macro does not have the same release parameter. Macro processing terminates.

### Example 1

**Operation:** The following example shows a RACROUTE REQUEST=VERIFYX coded for handling verification checking for a batch job that has been submitted with a USERID, GROUPID, SECLABEL, and PASSWORD. The UTOKEN area will be filled with the verified job information.

RACROU	P E G S	EQUEST=VERIFYX,SESSION=INTBATCH, X ASSWRD=PASSWORD,TOKNOUT=TOKOUT, X XENODE=EXNOD,USERID=USER, X ROUP=GROUPID,SECLABL=SLBL, X TOKEN=STOK,TRUSTED=NO, X ELEASE=1.9
PASSWORD PASSWL PASSWT	DS DS DS	FL1'5'
TOKOUT TKOLEN TKOVRS TKODATA		XL1'50' /* LENGTH - 80 DEC */ XL1'01' /* VERSION 1 */
EXNOD EXNODL EXNODT	DS DS DS	FL1'2'
USER USERL USERT	DS DS DS	FL1'6'
GROUPID GROUPIDL GROUPIDT	DS DS DS	FL1'4'
SLBL	DS	CL8'SYSLOW'
STOK	DS	CL80 /* OBTAINED BY PREVIOUS RACROUTE CALL */

**Note:** Additional keywords required by RACF to complete the request, such as WORKA, are specified on RACROUTE itself.

# **RACROUTE REQUEST=VERIFYX (List Form)**

The list form of the RACROUTE REQUEST=VERIFYX macro is written as follows. Refer to the Standard Form of the RACROUTE REQUEST=VERIFYX macro to determine additional parameters that are required by the time the RACROUTE service is invoked using the Execute form of the macro.

пате	name: Symbol. Begin name in column 1.
L RACROUTE	One or more blanks must precede RACROUTE.
	One or more blanks must follow RACROUTE.
REQUEST=VERIFYX	
,RELEASE=number	number: See Standard Form

,ACTINFO=account addr	account addr: A-type address
,APPL='applname' ,APPL=applname addr	<i>applname</i> : 1- to 8-character name <i>applname addr</i> : A-type address
,ENCRYPT=YES ,ENCRYPT=NO	Default: ENCRYPT=YES
,EXENODE=execution node addr	execution node addr: A-type address
,GROUP=group addr	group addr: A-type address
,INSTLN=parm list addr	parm list addr: A-type address
,JOBNAME=jobname addr	jobname addr: A-type address
,LOG=ASIS ,LOG=ALL	Default: LOG=ASIS
,LOGSTR=logstr addr	<i>logstr addr</i> : A-type address
,NEWPASS=new password addr	new password addr: A-type address
,NEWPHRASE=new password phrase addr	new password phrase addr: A-type address or register (2) - (12)
,PASSCHK=YES ,PASSCHK=NO ,PASSCHK=NOMFA	<b>Default:</b> PASSCHK=YES
,PASSWRD=password addr	password addr: A-type address
,PGMNAME=programmer name addr	programmer name addr: A-type address
,PHRASE=password phrase addr	password phrase addr: A-type address or register (2) - (12)
,POE=port of entry addr	port of entry addr: A-type address

,REMOTE=YES ,REMOTE=NO	Default: REMOTE=NO
,SECLABL=seclabel addr	seclabel addr: A-type address
,SESSION= <i>type</i>	Default: SESSION=TSO
,SGROUP=submitting group addr	submitting group addr: A-type address
,SNODE=submitting node addr	submitting node addr: A-type address
,STAT=ASIS ,STAT=NO	Default: STAT=ASIS
,STOKEN=stoken addr	stoken addr: A-type address
,SUSERID=submitting userid addr	submitting userid addr: A-type address
,TERMID=terminal addr	terminal addr: A-type address
,TOKNIN=utoken addr	utoken addr: A-type address
,TRUSTED=YES ,TRUSTED=NO	<b>Default:</b> TRUSTED=NO
,USERID= <i>userid addr</i> ,MF=L	userid addr: A-type address

The parameters are explained under the standard form of the RACROUTE REQUEST=VERIFYX macro instruction, with the following exception:

### ,MF=L

specifies the list form of the RACROUTE REQUEST=VERIFYX macro instruction.

# **RACROUTE REQUEST=VERIFYX (Execute Form)**

The execute form of the RACROUTE REQUEST=VERIFYX macro is written as follows. Refer to the Standard Form of the RACROUTE REQUEST=VERIFYX macro to determine additional parameters that are required by the time the RACROUTE service is invoked using the Execute form of the macro.

пате	<i>name</i> : Symbol. Begin <i>name</i> in column 1.
RACROUTE	One or more blanks must precede RACROUTE.
L	One or more blanks must follow RACROUTE.
REQUEST=VERIFYX	
,RELEASE=number ,RELEASE=(number,CHECK)	number: See Standard Form
,ACTINFO=account addr	account addr: Rx-type address or register (2) - (12)
,APPL=applname addr	applname addr: Rx-type address or register (2) - (12)
,ENCRYPT=YES ,ENCRYPT=NO	
,EXENODE=execution node addr	execution node addr: Rx-type address or register (2) - (12)
,GROUP=group addr	group addr: Rx-type address or register (2) - (12)
,INSTLN=parm list addr	parm list addr: Rx-type address or register (2) - (12)
,JOBNAME=jobname addr	<i>jobname addr</i> : Rx-type address or register (2) - (12)
,LOG=ASIS ,LOG=ALL	
,LOGSTR=logstr addr	<i>logstr addr</i> : Rx-type address or register (2) - (12)

### **RACROUTE REQUEST=VERIFYX (Execute Form)**

,NEWPASS=new password addr	new password addr: Rx-type address or register (2) - (12)
,NEWPHRASE=new password phrase addr	new password phrase addr: A-type address or register (2) - (12)
,PASSCHK=YES ,PASSCHK=NO ,PASSCHK=NOMFA	
,PASSWRD=password addr	password addr: Rx-type address or register (2) - (12)
,PGMNAME=programmer name addr	programmer name addr: Rx-type address or register (2) - (12)
,PHRASE=password phrase addr	password phrase addr: A-type address or register (2) - (12)
,POE=port of entry addr	<i>port of entry addr</i> : Rx-type address or register (2) - (12)
,REMOTE=YES ,REMOTE=NO	
,SECLABL=seclabel addr	seclabel addr: Rx-type address or register (2) - (12)
,SESSION=type	<i>type</i> : Any valid session type
,SGROUP=submitting group addr	submitting group addr: Rx-type address or register (2) - (12)
,SNODE=submitting node addr	submitting node addr: Rx-type address or register (2) - (12)
,STAT=ASIS ,STAT=NO	
,STOKEN=stoken addr	stoken addr: Rx-type address or register (2) - (12)
,SUSERID=submitting userid addr	submitting userid addr: Rx-type address or register (2) - (12)

,TERMID=terminal addr	<i>terminal addr</i> : Rx-type address or register (2) - (12)
,TOKNIN=utoken addr	utoken addr: Rx-type address or register (2) - (12)
,TOKNOUT=utoken addr	<i>utoken addr</i> : Rx-type address or register (2) - (12)
,TRUSTED=YES ,TRUSTED=NO	
,USERID=userid addr	userid addr: Rx-type address or register (2) - (12)
,MF=(E,ctrl addr)	ctrl addr: Rx-type address or register (1) or (2) - (12)

The parameters are explained under the standard form of the RACROUTE REQUEST=VERIFYX macro instruction, with the following exceptions:

#### ,MF=(E,ctrl addr)

specifies the execute form of the RACROUTE REQUEST=VERIFYX macro, using a remote, controlprogram parameter list.

#### ,RELEASE=number

#### ,RELEASE=(number,CHECK)

specifies the RACF release level of the parameter list to be generated by this macro.

**Note:** RELEASE=1.10 is not supported on the RACROUTE REQUEST=VERIFYX macro. Invocations of this macro must specify RELEASE=1.9.2 or lower.

To use the parameters associated with a release, you must specify the release number of that release or a later release number. If you specify an earlier release level, the parameter is not accepted by macro processing, and an error message is issued at assembly time.

When you specify the RELEASE keyword, checking is done at assembly time. Executiontime validation of the compatibility between the list and execute forms of the RACROUTE REQUEST=VERIFYX macro can be done by your specifying the CHECK subparameter on the execute form of the macro.

When CHECK processing is requested, if the size of the list-form expansion is not large enough to accommodate all parameters defined by the RELEASE keyword on the execute form of the macro, the execute form of the macro is not done.

The release specified must be 1.9 or higher.

# **RACROUTE REQUEST=VERIFYX (Modify Form)**

The modify form of the RACROUTE REQUEST=VERIFYX macro is written as follows. Refer to the Standard Form of the RACROUTE REQUEST=VERIFYX macro to determine additional parameters that are required by the time the RACROUTE service is invoked using the Execute form of the macro.

пате

name: Symbol. Begin name in column 1.

One or more blanks must precede RACROUTE.

#### RACROUTE

L.	One or more blanks must follow RACROUTE.
REQUEST=VERIFYX	
,RELEASE=number ,RELEASE=(number,CHECK)	number: See Standard Form
,ACTINFO=account addr	account addr: Rx-type address or register (2) - (12)
,APPL=applname addr	applname addr: Rx-type address or register (2) - (12)
,ENCRYPT=YES ,ENCRYPT=NO	
,EXENODE=execution node addr	execution node addr: Rx-type address or register (2) - (12)
,GROUP=group addr	group addr: Rx-type address or register (2) - (12)
,INSTLN=parm list addr	parm list addr: Rx-type address or register (2) - (12)
,JOBNAME=jobname addr	<i>jobname addr</i> : Rx-type address or register (2) - (12)
,LOG=ASIS ,LOG=ALL	
,LOGSTR=logstr addr	<i>logstr addr</i> : Rx-type address or register (2) - (12)
,NEWPASS=new password addr	new password addr: Rx-type address or register (2) - (12)
,NEWPHRASE=new password phrase addr	new password phrase addr: A-type address or register (2) - (12)
PASSCHK=YES	

,PASSCHK=YES ,PASSCHK=NO ,PASSCHK=NOMFA

,PASSWRD=password addr	password addr: Rx-type address or register (2) - (12)
,PGMNAME=programmer name addr	programmer name addr: Rx-type address or register (2) - (12)
,PHRASE=password phrase addr	password phrase addr: A-type address or register (2) - (12)
,POE=port of entry addr	port of entry addr: Rx-type address or register (2) - (12)
,REMOTE=YES ,REMOTE=NO	
,SECLABL=seclabel addr	seclabel addr: Rx-type address or register (2) - (12)
,SESSION=type	<i>type</i> : Any valid session type
,SGROUP=submitting group addr	submitting group addr: Rx-type address or register (2) - (12)
,SNODE=submitting node addr	<i>submitting node addr</i> : Rx-type address or register (2) - (12)
,STAT=ASIS ,STAT=NO	
,STOKEN=stoken addr	stoken addr: Rx-type address or register (2) - (12)
,SUSERID=submitting userid addr	submitting userid addr: Rx-type address or register (2) - (12)
,TERMID=terminal addr	terminal addr: Rx-type address or register (2) - (12)
,TOKNIN=utoken addr	utoken addr: Rx-type address or register (2) - (12)
,TOKNIN=utoken addr	utoken addr: Rx-type address or register (2) - (12)
,TRUSTED=YES	

,TRUSTED=NO	
,USERID=userid addr	userid addr: Rx-type address or register (2) - (12)
,MF=(M,ctrl addr)	<i>ctrl addr</i> : Rx-type address or register (1) or (2) - (12)

The parameters are explained under the standard form of the RACROUTE REQUEST=VERIFYX macro instruction, with the following exception:

#### ,MF=(M,ctrl addr)

specifies the modify form of the RACROUTE REQUEST=VERIFYX macro, using a remote, controlprogram parameter list.

# **RACSYNC** Macro (z/VM Only)

The RACSYNC macro accesses the returned RACROUTE parameter list and loads registers as if the call were synchronous.

Specify the RACSYNC macro after the asynchronous RACROUTE invocation to make it appear as though the request were synchronous.

When control is returned, registers 0, 1, and 15 are set to the RACROUTE reason code, returned data pointer, and RACROUTE return code, respectively. The values set for these items are dependent on the specific RACROUTE invocation specified. For example, on RACROUTE REQUEST=EXTRACT, register 1 may be set to the data area containing information extracted from the RACF database. (See <u>"RACROUTE</u> REQUEST=EXTRACT: Replace or Retrieve Fields" on page 92 for more details.)

The standard format is the only form available for the RACSYNC macro instruction, because it has no need to be reentrant.

The standard form of the RACSYNC macro is written as follows:

пате	name: Symbol. Begin name in column 1.
RACSYNC	One or more blanks must precede RACSYNC.
<b>ц</b>	One or more blanks must follow RACSYNC.
REQADDR=racroute request address	racroute request address: A-type address or register (2) - (12)
,REQFORM=S ,REQFORM=L	<b>Default:</b> REQFORM=S
,WAIT	Default: No Wait

The parameters are explained as follows:

#### ,REQADDR=racroute request address

specifies the address of the RACROUTE invocation.

### ,REQFORM=S

#### ,REQFORM=L

specifies the form of the RACROUTE macro that was invoked.

S

Indicates that the standard form of the macro was specified.

L

Indicates that the list form of the macro was specified.

The execute and modify forms are not indicated, because they both operate on the list form of the macro.

This parameter is optional. REQFORM=S is the default.

#### ,WAIT

specifies that a WAIT is to be issued using the ECB specified on the original RACROUTE macro invocation.

If the WAIT keyword is omitted, RACSYNC obtains addressability to the RACROUTE parameter list and loads registers 0, 1, and 15 from the RACROUTE parameter list. After the RACSYNC invocation, these registers reflect the SAF reason code, the returned data pointer, and the SAF return code, respectively.

If the WAIT keyword is specified, RACSYNC issues a wait using the ECB address that was specified in the original RACROUTE macro instruction. When the request is complete and the ECB is posted, the RACSYNC macro instruction loads the user's registers as described above.

This parameter is optional. The default for this keyword, if it is not specified, is not to wait.

**RACSYNC** Macro

# **Appendix A. Independent RACF System Macros**



**CAUTION:** The interfaces in this appendix are not recommended for use because they have not been enhanced since Release 1.8.2 and will not be enhanced in future releases. Furthermore, the RACROUTE macros described in <u>Chapter 2</u>, "RACF System Macros," on page 7, provide more function.

This appendix contains independent RACF system macros that can be used by other callers to invoke RACF or another external security product.

**Note:** If these macros are used, they can only be invoked from programs that execute within the RACF virtual machine.

As of RACF 1.9, new keywords are not supported on the independent invocation of these macros. RACF supports the new keywords only if you invoke the RACF system macros using the RACROUTE interface documented in Chapter 2, "RACF System Macros," on page 7.

Table 4 on page 207 identifies the RACROUTE macro request types that are replacements for the independent system macros described in this appendix. If you receive a return code or reason code from an independent system macro and cannot find a description of the code in this appendix, refer to the counterpart request type in RACROUTE.

Table 4. Cross-reference for RACROUTE REQUEST=type and the Independent RACF System Macros		
RACROUTE REQUEST Type	replaces	Independent RACF System Macro
REQUEST=AUTH		RACHECK
REQUEST=DEFINE		RACDEF
REQUEST=EXTRACT		RACXTRT
REQUEST=FASTAUTH		FRACHECK
REQUEST=LIST		RACLIST
REQUEST=STAT		RACSTAT
REQUEST=VERIFY		RACINIT

Table 4. Cross-reference for RACROUTE REQUEST=type and the Independent RACF System Macros

Following is a brief description of the independent RACF system macros.

- **FRACHECK:** Used to provide authorization checking when a user requests access to a RACF-protected resource, similar to RACHECK. However, FRACHECK verifies access to only those resources that have RACF profiles brought into main storage by the RACLIST macro service.
- RACDEF: Used to define, modify, or delete resource profiles for RACF.
- **RACHECK:** Used to provide authorization checking when a user requests access to a RACF-protected resource.
- RACINIT: Used to provide RACF user identification and verification.
- **RACLIST:** Used to retrieve general-resource profiles and build an in-storage list for faster authorization checking. The list is attached to the ACEE.
- **RACROUTE on z/VM:** A limited-function RACROUTE used to invoke RACF authorization checking on z/VM.
- **RACSTAT:** Used to determine whether RACF is active, and, optionally, to determine whether RACF protection is in effect for a given resource class. The RACSTAT macro can also be used to determine whether a resource-class name is defined to RACF.
- RACXTRT: Used to retrieve or update specified resource-profile fields, or to encode data.

z/VM users receive the RACF system macros as parts of the z/VM product and the RACF product.

# **FRACHECK Macro**

The FRACHECK macro is used to check a user's authorization for access to a resource. FRACHECK verifies access to those resources whose RACF profiles have been brought into main storage by the RACLIST facility. FRACHECK is a branch-entered service that does not save registers upon entry. Registers 0-5, 14, and 15 are used by the FRACHECK macro instruction and are not restored. Registers 6-13 are not altered by FRACHECK.

#### Note:

- 1. Profile names containing "RACFVARS", double asterisks, or internal asterisks should not be defined in classes that use this macro for authorization. Results are unpredictable.
- 2. SECLABEL class processing is not done for FRACHECK. It is done for RACROUTE REQUEST=FASTAUTH.

**On z/VM,** you can use the FRACHECK macro only in the RACF service machine (for example, from an installation exit). You may not use the FRACHECK macro from a user's machine.

# **FRACHECK (Standard Form)**

The standard form of the FRACHECK macro instruction is written as follows:

пате	name: Symbol. Begin name in column 1.
L FRACHECK	One or more blanks must precede FRACHECK.
	One or more blanks must follow FRACHECK.
ENTITY=entity addr	entity addr: A-type address or register (2) - (12)
,CLASS='class name' ,CLASS=class name addr	<i>class name</i> : 1- to 8-character class name <i>class name addr</i> : A-type address or register (2) - (12)
,ATTR=READ ,ATTR=UPDATE ,ATTR=CONTROL	<b>Default:</b> ATTR=READ
,ATTR=ALTER ,ATTR=reg	<i>reg</i> : Registers (2) - (12)
,ACEE=acee addr	acee addr: A-type address or register (2) - (12)
,WKAREA=area addr	area addr: A-type address or register (2) - (12)
,APPL='applname'	applname: 1- to 8-character name

,APPL=applname addr	applname addr: A-type address or register (2) - (12)
,INSTLN=parm list addr	parm list addr: A-type address or register (2) - (12)
,RELEASE=number	<i>number</i> : 1.8.1, 1.8, 1.7, or 1.6
	<b>Default:</b> RELEASE=1.6

The parameters are explained as follows:

#### ENTITY=entity addr

specifies that RACF authorization checking is to be performed for the resource whose name is pointed to by the specified address. The resource name is a 6-byte volume serial number for CLASS='DASDVOL' or CLASS='TAPEVOL'. The name must be left-justified and padded with blanks. The length of all other resource names is determined from the class-descriptor tables.

#### ,CLASS='class name'

#### ,CLASS=class name addr

specifies that RACF authorization checking is to be performed for a resource of the specified class. If an address is specified, the address must point to an 8-byte field containing the class name.

# ,ATTR=READ

# ,ATTR=UPDATE

,ATTR=CONTROL ,ATTR=ALTER

# .ATTR=reg

specifies the access authority required by the user or group accessing the resource:

#### READ

RACF user or group can open the resource only to read.

#### UPDATE

RACF user or group can open the resource to read or write.

#### CONTROL

For VSAM data sets, RACF user or group has authority equivalent to the VSAM control password. For non-VSAM data sets and other resources, RACF user or group has UPDATE authority.

#### ALTER

RACF user or group has total control over the resource.

If a register is specified, the register must contain one of the following codes in the low-order byte of the register:

X'02' READ X'04' UPDATE X'08' CONTROL X'80' ALTER.

#### ,ACEE=acee addr

specifies the address of the ACEE to be used to check authorization and to locate the in-storage profiles (RACLIST output) for the specified classes. If an ACEE is specified, it is used for authorization checking. If the specified ACEE has an in-storage profile list for the specified class, it is used to locate the resource. If an ACEE is not specified or if there is no in-storage profile list for the specified class in the ACEE, RACF uses the TASK ACEE (TCBSENV) pointer in the extended TCB. Otherwise, or if the TASK ACEE pointer is zero, RACF uses the main ACEE for the address space to obtain the list of the in-storage profiles. The main ACEE is pointed to by the ASXBSENV field of the address-space extension block.

#### ,WKAREA=area addr

specifies the address of a 16-word work area to be used by FRACHECK. It contains the following information:

Word 12 contains the reason code that RACF passes back to the FRACHECK caller in register 0. Word 13 contains the return code that FRACHECK passes back to the caller in register 15. Word 14 contains the address of the in-storage profile used to determine authorization, or zero if no profile is found.

Word 15 contains a value provided by a preprocessing installation exit, or zero if there is no preprocessing exit. This is passed back to the caller in register 1.

#### ,APPL='applname'

### ,APPL=applname addr

specifies the name of the application requesting the authorization checking. This information is not used for the authorization-checking process, but is made available to the installation exit or exits. If an address is specified, it should point to an 8-byte area containing the application name, left-justified and padded with blanks if necessary.

#### ,INSTLN=parm list addr

specifies the address of an area that contains information for the FRACHECK installation exit. This address is passed to the exit routine when the exit is given control. The INSTLN parameter is used by application or installation programs to pass information to the FRACHECK installation exit.

#### ,RELEASE=<u>1.6</u>|1.7|1.8|1.8.1

specifies the RACF release level of the parameter list to be generated by this macro.

To use the parameters associated with a release, you must specify the release number of that release or a later release number. If you specify an earlier release level, the parameter is not accepted by macro processing, and an error message is issued at assembly time. For the parameters that are valid for RELEASE=1.6 and later, see Table 5 on page 210.

When you specify the RELEASE keyword, checking is done at assembly time. Execution-time validation of the compatibility between the list and execute forms of the FRACHECK macro can be done by your specifying the CHECK subparameter on the execute form of the macro.

### Parameters for RELEASE=1.6 through 1.8.1

The RELEASE values for which a specific parameter is valid are marked with an 'X'.

Parameter	RELEASE=1.6	RELEASE=1.7	RELEASE=1.8 or 1.8.1
ACEE=	Х	Х	Х
APPL=	Х	Х	Х
ATTR=	Х	Х	Х
CLASS=	Х	Х	Х
ENTITY=	Х	Х	Х
INSTLN=	Х	Х	Х
RELEASE=	Х	Х	Х
WKAREA=	Х	Х	Х

Table 5. FRACHECK Parameters for RELEASE=1.6 through 1.8.1

# **Return Codes and Reason Codes**

For FRACHECK, if the return codes and reason codes you are receiving are not discussed in the description of this macro, refer to <u>"Return Codes and Reason Codes" on page 124</u>.

When control is returned, register 15 contains one of the following return codes, and register 0 may contain a reason code:

#### Hexadecimal Meaning

mea

00

The user or group is authorized to use the resource.

# Reason Code

### Meaning

0

The FRACHECK return code indicates whether the caller is authorized to access the resource, but the access attempt is not within the scope of the audit or global audit specification.

4

The FRACHECK return code indicates whether the caller is authorized to access the resource, but the access attempt is within the scope of the audit or global audit specification. The FRACHECK caller should log the attempt by issuing a RACHECK for the resource that the caller is attempting to access.

#### 04

The resource or class name is not defined to RACF.

#### 08

The user or group is not authorized to use the resource.

#### Reason Code Meaning

0

The FRACHECK return code indicates whether the caller is authorized to access the resource, but the access attempt is not within the scope of the audit or global audit specification.

4

The FRACHECK return code indicates whether the caller is authorized to access the resource, but the access attempt is within the scope of the audit or global audit specification. The FRACHECK caller should log the attempt by issuing a RACHECK for the resource that the caller is attempting to access.

#### 0C

RACF is not active.

10

FRACHECK installation-exit error occurred.

14

RACF is not installed or an insufficient level of RACF is installed.

### 18

Indicates the profile has a conditional access list, the port-of-entry field in the security token is blank-filled, and the port-of-entry class is active.

### 64

Indicates that the CHECK subparameter of the RELEASE keyword was specified on the execute form of the FRACHECK macro; however, the list form of the macro does not have the proper RELEASE parameter. Macro processing terminates.

# **FRACHECK (List Form)**

The list form of the FRACHECK macro instruction is written as follows:

#### FRACHECK (List Form)

пате	<i>name</i> : Symbol. Begin <i>name</i> in column 1.
L FRACHECK	One or more blanks must precede FRACHECK.
	One or more blanks must follow FRACHECK.
ENTITY=entity addr	entity addr: A-type address.
,CLASS='class name'	class name: 1- to 8-character class name
,CLASS=class name addr	class name addr: A-type address.
,ATTR=READ	Default: ATTR=READ
,ATTR=UPDATE	
,ATTR=CONTROL	
,ATTR=ALTER	
,ACEE=acee addr	acee addr: A-type address.
,WKAREA=area addr	area addr: A-type address.
,APPL='applname'	applname: 1- to 8-character name
,APPL=applname addr	applname addr: A-type address.
,INSTLN=parm list addr	parm list addr: A-type address.
,RELEASE=number	<i>number</i> : 1.8.1, 1.8, 1.7, or 1.6
	Default: RELEASE=1.6

,MF=L

The parameters are explained under the standard form of the FRACHECK macro instruction with the following exception:

,MF=L

specifies the list form of the FRACHECK macro instruction.

# **FRACHECK (Execute Form)**

The execute form of the FRACHECK macro instruction is written as follows:		
пате	name: Symbol. Begin name in column 1.	
<u>ц</u>	One or more blanks must precede FRACHECK.	
FRACHECK		
	One or more blanks must follow FRACHECK.	
ENTITY=entity addr	entity addr: Rx-type address or register (2) - (12)	
,CLASS=class name addr	class name addr: Rx-type address or register (2) - (12)	
,ATTR=reg	<i>reg</i> : Register (2) - (12)	
,ACEE=acee addr	acee addr: Rx-type address or register (2) - (12)	
,WKAREA=area addr	area addr: Rx-type address or register (2) - (12)	
,APPL=applname addr	applname addr: Rx-type address or register (2) - (12)	
,INSTLN=parm list addr	parm list addr: Rx-type address or register (2) - (12)	
,RELEASE=number	<i>number</i> : 1.8.1, 1.8, 1.7, or 1.6	
,RELEASE=(,CHECK)	Default: RELEASE=1.6	
,RELEASE=(number,CHECK)		
,MF=(E, <i>ctrl addr</i> )	<i>ctrl addr</i> : Rx-type address or register (1) - (12)	

The parameters are explained under the standard form of the FRACHECK macro instruction with the following exceptions:

#### ,MF=(E,ctrl addr)

specifies the execute form of the FRACHECK macro instruction, using a remote, control-program parameter list.

#### ,RELEASE=number ,RELEASE=(,CHECK) ,RELEASE=(number,CHECK)

specifies the RACF release level of the parameter list to be generated by the macro.

To use the parameters associated with a release, you must specify the number of that release or a later release number. If you specify an earlier release level, the parameter is not accepted by macro processing, and an error message is issued at assembly time. For the parameters that are valid for RELEASE=1.6 and later, see Table 5 on page 210.

When you specify the RELEASE keyword, checking is done at assembly time. Compatibility between the list and execute forms of the FRACHECK macro will be validated at execution time if you specify the CHECK subparameter on the execute form of the macro.

The size of the list form expansion must be large enough to accommodate all parameters defined by the RELEASE keyword on the execute form of the macro. Otherwise, when CHECK processing is requested, the execute form of the macro is not done, and a return code of X'64' is returned.

# **RACDEF: Define a Resource to RACF**

**Note: On z/VM,** you can use the RACDEF macro only in the RACF service machine (for example, from an installation exit). You cannot use the RACDEF macro from a user's machine.

The RACDEF macro is used to define, modify, or delete resource profiles for RACF. It can also be used for special cases of authorization checking. RACF uses the resulting profiles to perform RACHECK authorization checking.

A RACF user can change or add the RACDEF parameters, OWNER, LEVEL, UACC, or AUDIT by means of the RACDEF preprocessing and postprocessing exit routines.

**Note:** Only callers in 24-bit addressing mode can issue this macro. Callers executing in 31-bit addressing mode, who want to use the RACDEF function, can code the RACROUTE macro.

# **RACDEF (Standard Form)**

The standard form of the RACDEF macro is written as follows:

name	name: Symbol. Begin name in column 1.
RACDEF	One or more blanks must precede RACDEF.
	One or more blanks must follow RACDEF.
ENTITY=profile name addr	profile name addr: A-type address, or register (2) - (12)
,VOLSER=vol addr	<b>Note:</b> VOLSER is required only for CLASS='DATASET' and DSTYPE not equal to M when a discrete profile name is used.
,TYPE=DEFINE	
	new dsn addr: A-type address, or register (2) - (12)
,TYPE=ADDVOL,OLDVOL= old vol addr	old vol addr: A-type address, or register (2) - (12)
,TYPE=CHGVOL,OLDVOL= old vol addr	
,TYPE=DELETE	Default: TYPE=DEFINE
,DSTYPE=N ,DSTYPE=V ,DSTYPE=M ,DSTYPE=T	<b>Default:</b> DSTYPE=N

# **RACDEF (Standard Form)**

,INSTLN=parm list addr	parm list addr: A-type address, or register (2) - (12)
,CLASS='class name'	class name: 1- to 8-character class name
,CLASS=class name addr	<i>class name addr</i> : A-type address, or register (2) - (12) <b>Default:</b> CLASS='DATASET'
,MENTITY=entity addr	entity addr: A-type address, or register (2) - (12)
,MCLASS='class name'	class name: 1- to 8-character class name
,MCLASS=class name addr	Default: MCLASS='DATASET'
,MVOLSER=volser addr	<i>volser addr</i> : A-type address, or register (2) - (12)
,MGENER=ASIS	Default: MGENER=ASIS
,MGENER=YES	
,ACEE=acee addr	acee addr: A-type address, or register (2) - (12)
,UNIT=unit addr	unit addr: A-type address, or register (2) - (12)
,OWNER=owner id addr	owner id addr: A-type address, or register (2) - (12)
,LEVEL=number	Default: zero.
,LEVEL=reg	<i>reg</i> : Register (2) - (12)
,UACC=ALTER	
,UACC=CONTROL ,UACC=UPDATE ,UACC=READ	
,UACC=NONE	
,UACC=reg	<i>reg</i> : Register (2) - (12)
,DATA=data addr	<i>data addr</i> : A-type address or register (2) - (12)
,AUDIT=NONE	<b>Note:</b> AUDIT is valid only if TYPE=DEFINE is specified.
,AUDIT=audit value	audit value: ALL, SUCCESS, or FAILURES

Appendix A. Independent RACF System Macros 215

,AUDIT=(audit value (access level),audit value(access level),)	access level: READ, UPDATE, CONTROL, or ALTER Default: READ
,AUDIT=(reg)	<i>reg</i> : Register (2) - (12)
,RACFIND=YES	
,RACFIND=NO	
,CHKAUTH=YES	Default: CHKAUTH=NO
,CHKAUTH=NO	
,GENERIC=YES	Default: GENERIC=ASIS
,GENERIC=ASIS	
,WARNING=YES	Default: WARNING=NO
,WARNING=NO	<b>Note:</b> WARNING is valid only if TYPE=DEFINE is specified.
,RELEASE=number	number: 1.8.1, 1.8, 1.7, or 1.6 <b>Default:</b> RELEASE=1.6
,FILESEQ=reg	<i>reg</i> : Register (2) - (12)
,FILESEQ=number	number: 1-9999
,EXPDT=expir-date addr	<i>expir-date addr</i> : A-type address or register (2) - (12)
,EXPDTX=extended-expir-date addr	<i>extended-expir-date addr</i> : A-type address or register (2) - (12)
,RETPD=retn-period addr	<i>retn-period addr</i> : A-type address or register (2) - (12) <b>Default:</b> See description of parameter.
,ACCLVL=(access value addr)	access value addr: A-type address or register (2) - (12)
,ACCLVL=(access value addr,parm list addr)	parm list addr: A-type address, or register (2) - (12)
,TAPELBL=STD	Default: TAPELBL=STD
,TAPELBL=BLP	
,TAPELBL=NL	
,SECLVL=addr	addr: A-type address, or register (2) - (12)

,ERASE=YES ,ERASE=NO	Default: ERASE=NO
,NOTIFY=notify-id addr	notify-id addr: A-type address or register (2) - (12)
,ENVIR=VERIFY	Specifies that only verification is to be done. <b>Default:</b> Normal RACDEF processing.
,RESOWN=resource owner addr	A-type address, or register (2) - (12)
,STORCLA=storage class addr	A-type address, or register (2) - (12)
,MGMTCLA=management type addr	A-type address, or register (2) - (12)

The parameters are explained as follows:

#### ENTITY=profile name addr

specifies the address of the name of the discrete or generic profile that is to be defined to, modified, or deleted from RACF. The profile name is a 44-byte DASD data-set name for CLASS='DATASET' or a 6-byte volume-serial name for CLASS='DASDVOL' or CLASS='TAPEVOL'. The lengths of all other profile names are determined by the class-descriptor table. The name must be left-justified in the field and padded with blanks.

#### ,VOLSER=vol addr

specifies the address of the volume-serial number:

- For TYPE=ADDVOL, of the new volume to be added to the definition of the data set.
- For TYPE=ADDVOL and CLASS='TAPEVOL', of the new volume being added to the tape-volume set identified by ENTITY.
- For TYPE=DEFINE and CLASS='DATASET', of the catalog (for a VSAM data set), or of the volume on which the data set resides (for a non-VSAM data set).

The volume serial number is optional if DSTYPE=M is specified; it is ignored if the profile name is generic.

The field pointed to by the specified address contains the volume serial number (padded to the right with blanks, if necessary, to make six characters).

**On z/VM,** data sets may exist on OS or DOS minidisks or on tape volumes, but the z/VM operating system does not use RACROUTE to provide security for these data sets.

#### ,TYPE=DEFINE

,TYPE=DEFINE,NEWNAME=*new dsn addr* ,TYPE=ADDVOL,OLDVOL=*old vol addr* ,TYPE=CHGVOL,OLDVOL=*old vol addr* ,TYPE=DELETE

specifies the type of action to be taken:

• TYPE=DEFINE. The definition of the resource is added to the RACF data set, and the current user is established as the owner of the defined entity.

• TYPE=DEFINE,NEWNAME=. If NEWNAME is specified, the address points to a 44-byte field containing the new name for the resource that is to be renamed.

NEWNAME is valid with CLASS= DATASET, FILE, or DIRECTRY. NEWNAME is not valid with DSTYPE=T.

- TYPE=ADDVOL. The new volume is added to the definition of the specified resource. For the DATASET class, the OLDVOL address specifies a previous volume of a multivolume data set. For the TAPEVOL class, the ENTITY address specifies a previous volume of a tape volume set. This parameter applies only to discrete profiles.
- TYPE=CHGVOL. The volume serial number in the definition of the specified resource is changed from the old volume serial number identified in OLDVOL to the new volume serial number identified in the VOLSER parameter. This parameter applies only to discrete profiles. TYPE=CHGVOL is not valid with DSTYPE=T.
- TYPE=DELETE. The definition of the resource is removed from the RACF data set. (For a multivolume data set or a tape volume set, only the specified volume is removed from the definition.)

If DSTYPE=T is specified, the data sets must be deleted in the reverse order they were created. For example, if file1 has dataset1, files2 has dataset2, and file3 has dataset3, you must do the RACDEF TYPE=DELETE,DSTYPE=T for file3, file2, and file1, in that order.

#### Note:

- If SETROPTS ADDCREATOR is in effect when a new DATASET or general resource profile is defined, the profile creator's user ID is placed on the profile access list with ALTER authority.
- If SETROPTS NOADDCREATOR is in effect when a new generic profile is defined, the profile creator's user ID is not placed on the profile's access list. If you use profile modeling when defining a generic profile, RACF copies the access list exactly. If the creator's user ID appeared in the model's access list, the same authority is copied to the new profile.
- If SETROPTS NOADDCREATOR is in effect when a new discrete DATASET or TAPEVOL profile is defined, the profile creator's user ID is placed on the profile's access list with ALTER authority. If you use profile modeling when defining one these profiles, if the creator's user ID appeared in the model's access list, the authority is created in the new profile with ALTER authority.
- If SETROPTS NOADDCREATOR is in effect when any other new discrete profile is defined, the profiles creator's user ID is not placed on the access list. If you use profile modeling when defining one of these profiles, RACF copies the access list exactly. If the creator's user ID appeared in the model's access list, the same authority is copied to the new profile.

#### ,DSTYPE=N ,DSTYPE=V ,DSTYPE=M ,DSTYPE=T

specifies the type of data set associated with the request:

- N for non-VSAM
- V for VSAM
- M for model profile
- T for tape.

If DSTYPE=T is specified and tape data-set protection is not active, the processing is the same as for RACDEF CLASS='TAPEVOL'. Specify DSTYPE only for CLASS='DATASET'.

#### ,INSTLN=parm list addr

specifies the address of an area that is to contain parameter information meaningful to the RACDEF installation exit routines. This information is passed to the installation exit routines when they are given control from the RACDEF routine.

The INSTLN parameter can be used by an application program acting as a resource manager that needs to pass information to the RACDEF installation exit routines.

#### ,CLASS='class name'

#### ,CLASS=class name addr

specifies that a profile is to be defined, modified, or deleted in the specified class. If an address is specified, the address must point to a 1-byte length field followed by the class name (for example, DATASET or TAPEVOL). The class name should be no longer than eight characters.

#### ,MENTITY=entity addr

specifies the address of the name of the discrete or generic profile that is to be used as a model in defining the ENTITY profile. The profile can belong to any class, as specified by the MCLASS parameter, and can be either a discrete or a generic profile. MENTITY can be specified with TYPE=DEFINE but not with TYPE=DEFINE,NEWNAME=*new dsn addr*. The name is contained in a 44-byte field pointed to by the specified address. The name is left-justified in the field and padded with blanks.

#### ,MCLASS='class name'

#### ,MCLASS=class name addr

specifies the class to which the profile defined by MENTITY= belongs. If an address is specified, the address must point to a 1-byte length field followed by the class name. The class name should be no longer than eight characters. The default is MCLASS='DATASET'.

#### ,MVOLSER=volser addr

specifies the address of the volume serial number of the volume associated with the profile in the MENTITY operand. The field pointed to by the specified address contains the volume serial number, padded to the right with blanks if necessary to make six characters.

If you specify MENTITY and CLASS='DATASET', you must specify MVOLSER with the name of the volume serial number or with blanks.

If you specify it with blanks, the discrete MENTITY data-set profile name must be unique, meaning it has no duplicates on the database. In this case, RACF determines the correct MVOLSER.

**On z/VM,** data sets may exist on OS or DOS minidisks or on tape volumes, but the z/VM operating system does not use RACROUTE to provide security for these data sets.

# ,MGENER=ASIS

#### ,MGENER=YES

specifies whether the profile name defined by MENTITY is to be treated as a generic name.

- If MGENER=ASIS is specified, the profile name is considered a generic only if it contains a generic character: an asterisk (\*) or a percent sign (%).
- If MGENER=YES is specified, the profile name is considered a generic, even if it does not contain a generic character: an asterisk (\*) or a percent sign (%).

MGENER is ignored if the GENCMD option on the RACF SETROPTS command is not specified for the class. (See *z/VM: RACF Security Server Command Language Reference*.)

#### ,ACEE=acee addr

specifies the address of the ACEE to be used during RACDEF processing.

The ACEE should have been created as the result of a previous RACINIT invocation.

#### ,UNIT=unit addr

specifies the address of a field containing unit information. If a unit address is specified, the unit information in the data-set profile is replaced by the unit information pointed to by this unit address. The unit address must point to a field containing a 1-byte length field (whose value can range from 4 through 8) followed by the actual unit information. If the value in the length field is 4, the unit information is assumed to contain a copy of the information in the UCBTYP field of the UCB. Otherwise the unit information is assumed to be in the generic form (for example, 3330-1).

UNIT is valid if TYPE=CHGVOL or TYPE=DEFINE is specified. It is ignored for generic names.

**On z/VM,** data sets may exist on OS or DOS minidisks or on tape volumes, but the z/VM operating system does not use RACROUTE to provide security for these data sets.

#### .OWNER =owner id addr

specifies the address of a field containing the profile owner's ID. OWNER is valid if TYPE=DEFINE is specified. The owner's ID must be a valid (RACF-defined) user ID or group name. The address must point to an 8-byte field containing the owner's name, left-justified and padded with blanks.

#### ,LEVEL=number

#### ,LEVEL=reg

specifies a level value for the profile. LEVEL is valid only if TYPE=DEFINE is specified. The level number must be a valid decimal number in the range 0 to 99. If a register is specified, its low-order byte must contain the binary representation of the number.

Note: RACF does not check the validity of this number if it has been added or modified by the RACDEF preprocessing or postprocessing exit routines.

```
.UACC=ALTER
,UACC=CONTROL
,UACC=UPDATE
,UACC=READ
,UACC=NONE
```

,UACC=reg

specifies a universal-access authority for the profile. UACC is valid only if TYPE=DEFINE is specified. UACC must contain a valid access authority (ALTER, CONTROL, UPDATE, READ, or NONE).

If a register is specified, the low-order byte must contain one of the following valid access authorities:

X'80' ALTER X'40' CONTROL X'20' UPDATE X'10' READ X'01' NONE

**Note:** RACF does not check the validity of the universal-access authority if it has been added or modified by the RACDEF preprocessing or postprocessing exit routine.

#### ,DATA=data addr

specifies the address of a field that contains up to 255 characters of installation-defined data to be placed in the profile. DATA is valid only if TYPE=DEFINE is specified. The data address must point to a field containing a 1-byte length field (whose value can range from 0 to 255) followed by the actual installation-defined data.

#### .AUDIT=NONE

### ,AUDIT=audit value

,AUDIT=(audit value(access level),audit value(access level),...)

#### ,AUDIT=(reg)

specifies the types of accesses and the access levels that are to be logged to the SMF data set. AUDIT is valid only if TYPE=DEFINE is specified.

For audit value, specify one of the following: ALL, SUCCESS, or FAILURES. You may, optionally, specify an access level (access authority) following each audit value.

Access Levels:

- READ: The default access level value, logs access attempts at any level.
- UPDATE: Logs access attempts at the UPDATE, CONTROL, and ALTER levels.
- CONTROL: Logs access attempts at the CONTROL and ALTER levels.
- ALTER: Logs access attempts at the ALTER level only.

**Note:** For more information about specific audit values and access levels, see *z/VM*: *RACF Security* Server Command Language Reference.

RACF resolves combinations of conflicting specifications by using the most encompassing specification. Thus, in the case of the following:

ALL(UPDATE), FAILURES(READ)

RACF assumes SUCCESS(UPDATE), FAILURES(READ).

For compatibility with previous releases, register notation can also be specified as AUDIT=reg if the register is not given the symbolic name ALL, SUCCESS, or FAILURES.

Logging is controlled separately for SUCCESS and FAILURES, and can also be suppressed or requested using the RACHECK postprocessing installation exit routine.

If a register is specified, its low-order byte must contain one of the following valid audit values:

#### Bit

0

1

```
Meaning
```

ALL

SUCCESS

2

FAILURES

3

NONE

4-5

Qualifier for SUCCESS

#### 6-7

**Qualifier for FAILURES** 

The qualifier codes are as follows:

#### 00

READ

#### 01

UPDATE

10

CONTROL

#### 11

ALTER

Only one of bits 0 through 3 can be on. If ALL is specified, the two qualifier fields can be used to request different logging levels for successful and unsuccessful events.

#### .RACFIND=YES ,RACFIND=NO

specifies whether a discrete profile is involved in RACDEF processing. When TYPE=DEFINE is specified, RACFIND=YES means that a discrete profile is to be created. When TYPE=DELETE, DEFINE with NEWNAME, CHGVOL, or ADDVOL is specified, RACFIND=YES means that a discrete profile already exists.

RACFIND=NO means (when TYPE=DEFINE) that no discrete profile is to be created, but some authorization checking is required. For other types of action, no discrete profile should exist.

# ,CHKAUTH=YES

#### ,CHKAUTH=NO

specifies whether or not RACF verifies that the user is authorized to perform the operation.

CHKAUTH=YES is valid when either TYPE=DEFINE,NEWNAME= or TYPE=DELETE is specified.

For DSTYPE=T, specifies that RACF verifies that the user is authorized to define a data set (TYPE=DEFINE), delete a data set (TYPE=DELETE), or add a volume (TYPE=ADDVOL).

#### ,RELEASE=<u>1.6</u>|1.7|1.8|1.8.1

specifies the RACF release level of the parameter list to be generated by this macro.

To use the parameters associated with a release, you must specify the release number of that release or a later release number. If you specify an earlier release level, the parameter is not accepted by macro processing, and an error message is issued at assembly time. For the parameters that are valid for RELEASE=1.6 and later, see Table 6 on page 224.

The default is RELEASE=1.6.

When you specify the RELEASE keyword, checking is done at assembly time. Execution-time validation of the compatibility between the list and execute forms of the RACDEF macro can be done by your specifying the CHECK subparameter on the execute form of the macro.

#### ,FILESEQ=number

#### ,FILESEQ=reg

specifies the file sequence number of a tape data set on a tape-volume or within a tape-volume set. The number must be in the range 1 through 9999. If a register is specified, it must contain the file-sequence number in the low-order halfword. If CLASS='DATASET' and DSTYPE=T are not specified, FILESEQ is ignored.

**On z/VM,** the z/VM operating system does not use RACDEF to provide security for tape volumes; however, you may have a tape-management product installed on z/VM that does use RACDEF.

# ,EXPDT=*expir-date addr*

#### ,RETPD=retn-period addr

#### ,EXPDTX=extended expir-date addr

specifies the address containing information about the data set's expiration date or RACF security retention period.

EXPDT=*expir-date addr* specifies the address of a 3-byte field containing the data set's expiration date. The date is given in packed decimal form as YYDDDF, where YY is the year and DDD is the day number. The year must be in the range 01 through 99, and the day number must be in the range 1 through 366. F allows the date to remain a positive integer when converted from packed decimal to hexadecimal. All fields are right-justified.

EXPDTX=*extended expir-date addr* specifies the address of a 4-byte field that contains the address of the data set's expiration date. The date is given in packed decimal form as CCYYDDDF, where CC is the century change greater than 19, YY is the year, and DDD is the day number. The year must be in the range 01 through 99. The day must be in the range 1 through 366. All fields are right-justified. When you want to represent 19 for the century, you must specify CC as 00; when you want to represent 20 for the century, you must specify CC as 01. F allows the date to remain a positive integer when converted from packed decimal to hexadecimal. To use this parameter, you must also specify RELEASE=1.8.

RETPD=*retn-period addr* specifies the address of a two-byte binary field containing the number of days after which RACF protection for the data set expires. The value specified must be in the range 1 through 65533. To indicate that there is no expiration date, specify 65534.

If you do not specify any of these parameters, a default RACF security retention period is obtained from the RETPD keyword specified on an earlier RACF SETROPTS command.

These parameters are valid only if CLASS='DATASET' and DSTYPE=T.

**On z/VM,** the z/VM operating system does not use RACDEF to provide security for tape volumes; however, you may have a tape-management product installed on z/VM that does use RACDEF.

#### ,ACCLVL=(access value addr)

#### ,ACCLVL=(access value addr,parm list addr)

specifies the tape-label access-level information for the z/OS tape-label functions. The address must point to a field containing a 1-byte length field (with a value that can range from 0 through 8) followed by an 8-character string that is passed to the RACDEF installation exit routines. The parameter-list

address points to a parameter list containing additional information to be passed to the RACDEF installation exit routines.

RACF does not check or modify this information.

#### TAPELBL=STD|BLP|NL

specifies the type of tape label processing to be done:

- STD: IBM or ANSI standard labels
- BLP: Bypass label processing
- NL: Unlabeled tapes.

For TAPELBL=BLP, the user must have the requested authority to the profile ICHBLP in the generalresource class FACILITY. For TAPELBL=NL or BLP, the user is not allowed to protect volumes with volume serial numbers in the format Lnnnnn.

The TAPELBL parameter is passed to the RACDEF installation exits.

This parameter is primarily intended for use by data-management routines to indicate the label type from the LABEL keyword on the JCL statement.

This parameter is valid only for CLASS='DATASET' and DSTYPE=T, or CLASS='TAPEVOL'.

**On z/VM,** the z/VM operating system does not use RACDEF to provide security for tape volumes; however, you may have a tape-management product installed on z/VM that does use RACDEF.

#### ,SECLVL=addr

specifies the address of a list of installation-defined security-level identifiers. Each identifier is a halfword, containing a value that corresponds to an installation-defined security-level name.

The identifiers must be in the range 1 through 254. Only one identifier may be passed in the list.

The list must start with a fullword containing the number of entries in the list (currently, only 0 or 1).

# ,ERASE=YES

#### ,ERASE=NO

specifies whether the DASD data set, or the released space, is to be erased when it is deleted or part of its space is to be released for reuse.

- If ERASE=YES is specified, the data set is erased when it is deleted, or released for reuse.
- If ERASE=NO is specified, the data set is not be erased, deleted, or released.

Note: This parameter may be overridden by the RACF SETROPTS ERASE command.

The default is ERASE=NO.

Specify ERASE only for CLASS=DATASET.

**On z/VM,** data sets may exist on OS or DOS minidisks or on tape volumes, but the z/VM operating system does not use RACROUTE to provide security for these data sets.

#### ,NOTIFY=notify-id addr

specifies the address of an 8-byte area containing the user ID of the RACF-defined user who is to be notified when an unauthorized attempt to access the resource protected by this profile is detected.

# ,GENERIC=YES

#### ,GENERIC=ASIS

specifies whether the resource name is treated as a generic profile name. If GENERIC is specified with CLASS=DEFINE, NEWNAME, GENERIC applies to both the old and new names. GENERIC is ignored if the GENCMD option on the RACF SETROPTS command is not specified for the class. (See <u>z/VM: RACF</u> Security Server Command Language Reference.)

This keyword is designed primarily for use by RACF commands.

• If GENERIC=YES is specified, the resource name is considered a generic profile name, even if it does not contain a generic character: an asterisk (\*) or a percent sign (%).

• If GENERIC=ASIS is specified, the resource name is considered a generic only if it contains a generic character: an asterisk (\*) or a percent sign (%).

### ,WARNING=YES

#### ,WARNING=NO

WARNING is valid only if TYPE=DEFINE is specified. If WARNING=YES is specified, access is granted to the resource and the event is logged as a warning if either the SUCCESS or FAILURES logging is requested.

#### ,ENVIR=VERIFY

specifies that no profile is to be created, but that the user's authority to define or rename the resource or profile is to be checked, along with any other authorization processing that is necessary.

If you specify ENVIR, you must also specify RELEASE=1.8.1 or a later release number.

Note: If you do not specify ENVIR=VERIFY, normal RACDEF processing occurs.

#### ,RESOWN=resource owner address

specifies the address of a field containing the resource owner's ID. If you specify RESOWN, you must also specify TYPE=DEFINE and the current RELEASE parameter. The resource owner's ID must be either a valid (RACF-defined) user ID or group name, or \*NONE\*. If the resource owner's ID is specified as \*NONE\*, RACF performs third-party RACHECK, using USERID=\*NONE\*. The address must point to a 2-byte field followed by the resource owner's name.

#### ,MGMTCLA=management class address

specifies the address of a management class to which the resource owner must have authority. The address must point to an 8-byte field that contains a management-class name preceded by a halfword length. If you specify MGMTCLA, you must also specify TYPE=DEFINE, RESOWN, and RELEASE=1.8.1 or a later release number.

When MGMTCLA is specified, RACDEF processing invokes RACHECK processing to verify that the RESOWNER is authorized to the management class.

#### ,STORCLA=storage class address

specifies the address of the storage class to which the resource owner must have authority. The address must point to a 2-byte field followed by the storage class name. If you specify STORCLA, you must also specify TYPE=DEFINE, RESOWN, and RELEASE=1.8.1 or a later release number.

When specified, RACDEF processing invokes RACHECK processing to verify that the RESOWNER is authorized to the storage class.

### Parameters for RELEASE=1.6 through 1.8.1

The RELEASE values for which a parameter is valid are marked with an 'X'.

Parameter	RELEASE=1.6	RELEASE=1.7	<b>RELEASE=1.8</b> or 1.8.1
ACEE=	Х	Х	Х
ACCLVL=		Х	Х
AUDIT=	Х	Х	Х
CHKAUTH=	Х	Х	Х
CLASS=	Х	Х	Х
DATA=	Х	Х	Х
DSTYPE=N, V, or M	Х	Х	Х
DSTYPE=T		Х	Х
ENTITY=	Х	Х	Х

Table 6. RACDEF Parameters for RELEASE= 1.6 through 1.8.1

Parameter	RELEASE=1.6	RELEASE=1.7	<b>RELEASE=1.8</b> or 1.8.1
ENVIR=			Х
ERASE=		Х	Х
EXPDT=		Х	Х
EXPDTX=			Х
FILESEQ=		Х	Х
GENERIC=	Х	Х	Х
INSTLN=	Х	Х	Х
LEVEL=	Х	Х	Х
MCLASS=		Х	Х
MENTITY=	Х	Х	Х
MGENER=		Х	Х
MGMTCLA=			Х
MVOLSER=	Х	Х	Х
NOTIFY=		Х	Х
OWNER=	Х	Х	Х
RACFIND=	Х	Х	Х
RELEASE=	Х	Х	Х
RESOWN=			Х
RETPD=		Х	Х
SECLVL=		Х	Х
STORCLA=			Х
TAPELBL=		Х	Х
TYPE=	Х	Х	Х
UACC=	Х	Х	Х
UNIT=	Х	Х	Х
VOLSER=	Х	Х	Х
WARNING=	Х	Х	Х

Table 6. RACDEF Parameters for RELEASE= 1.6 through 1.8.1 (continued)

### **Return Codes and Reason Codes**

If the return codes and reason codes you are receiving are not discussed in this macro, refer to the return codes and reason codes described with RACROUTE REQUEST=DEFINE in <u>"Return Codes and Reason</u> Codes" on page 70 for RACROUTE REQUEST=DEFINE (Standard Form).

When control is returned, register 15 contains one of the following return codes, and register 0 may contain a reason code.

Hexadecimal Code Meaning

#### 00

RACDEF has completed successfully. Register 0 contains one of the following reason codes:

#### 00

Indicates a normal completion.

#### 04

Indicates RACFIND=NO was specified and no generic profile applying to the data set was found.

#### 04

RACDEF has completed processing. Register 0 contains one of the following reason codes:

#### 00

Indicates the following:

-

For TYPE=DEFINE, the resource name was previously defined.

For TYPE=DEFINE,NEWNAME, the new resource name was previously defined.

For TYPE=DELETE, the resource name was not previously defined.

#### 04

Indicates for TYPE=DEFINE that the data-set name was previously defined on a different volume and that the option disallowing duplicate data sets was specified at IPL.

#### 08

RACDEF has completed processing. Register 0 contains one of the following reason codes:

#### 00

Indicates the following:

For TYPE=DEFINE, the check for authority to allocate a data set or create a profile with the specified name has been failed.

•

For TYPE=DELETE or TYPE=DEFINE,NEWNAME if CHKAUTH=YES is specified, the authorization check has been failed.

For TYPE=ADDVOL,OLDVOL (or for TYPE=CHGVOL,OLDVOL) the old value was not defined.

#### 04

Indicates for TYPE=DEFINE that no profile was found to protect the data set and that the RACF protect-all option is in effect.

#### 08

Indicates TYPE=DEFINE (or TYPE=ADDVOL,OLDVOL or TYPE=CHGVOL,OLDVOL) and DSTYPE=T were specified, and the user is not authorized to define a data set on the specified volume.

#### 0C

Indicates TYPE=DEFINE and DSTYPE=T were specified, and the user is not authorized to define a data set with the specified name.

#### 10

Indicates DSTYPE=T or CLASS=TAPEVOL was specified, and the user is not authorized to specify LABEL=(,BLP).

#### 20

Indicates the data-set owner is not authorized to use the specified DFP storage class.

#### 24

Indicates the data-set owner is not authorized to use the specified DFP management class.

#### **0C**

For TYPE=DEFINE,NEWNAME, the old data-set name was not defined; or if the generation-data-group (GDG) modeling function is active, an attempt was made to rename a GDG name to a name that

requires the creation of a new profile; or if generic profile checking is active, the old data-set name was protected by a generic profile and there is no generic profile that will protect the new data-set name. This last case refers only to an attempt to rename an existing profile, which cannot be found.

10

For TYPE=DEFINE with MENTITY, the model resource was not defined.

64

Indicates that the CHECK subparameter of the RELEASE keyword was specified on the execute form of the RACDEF macro; however, the list form of the macro does not have the proper RELEASE parameter. Macro processing terminates.

### Example 1

**Operation:** Invoke RACF to define a discrete profile for a non-VSAM data-set residing on the volume pointed to by register 8. Register 7 points to the data set name. All successful requests for update authority to the data set are to be audited, as well as all unsuccessful ones.

RACDEF ENTITY=(R7),VOLSER=(R8),CLASS='DATASET', AUDIT=(SUCCESS(UPDATE),FAILURES), RACFIND=YES

### **Example 2**

**Operation:** Use the standard form of the RACDEF macro to define a discrete data-set profile for a non-VSAM DASD data set. The data set for which you are creating a profile is a non-VSAM DASD data set named DSNAME. It resides on a volume ID named VOLID. You want to create a discrete profile by specifying the RACFIND keyword. In addition, you want to notify the user called USERNAME of any access attempts that have been rejected because they exceed the UACC of READ that you are allowing.

RACDEF ENTITY=DSNAME,VOLSER=VOLID,CLASS='DATASET',UACC=READ, X RACFIND=YES,NOTIFY=USERNAME,RELEASE=1.7

### **Example 3**

**Operation:** Use the standard form of the macro to check the authority of a user to define a discrete data-set profile for a non-VSAM DASD data set, but do not actually build the profile. The name of the data set is DSNAME.

RACDEF ENTITY=DSNAME,VOLSER=VOLID,CLASS='DATASET',RACFIND=NO

### **Example 4**

**Operation:** Use the standard form of the macro to define a generic data-set profile named PROFNAME. Use the discrete profile named MDELPROF whose volser is in MDELVOL as a model for the new profile. Notify the user named USERNAME of any access attempts that have been rejected because they exceed the UACC of READ which you are allowing.

```
RACDEF ENTITY=PROFNAME,CLASS='DATASET',GENERIC=YES,MENTITY=MDELPROF, X
MVOLSER=MDELVOL,UACC=READ,NOTIFY=USERNAME,RELEASE=1.7
```

## **Example 5**

**Operation:** Use the standard form of the macro to define a tape-volume profile for a volume whose ID is VOLID. Allow a universal-access level of READ.

RACDEF ENTITY=VOLID,CLASS='TAPEVOL',UACC=READ

## **Example 6**

**Operation:** Use the standard form of the macro to delete a discrete data-set profile named DSNAME, located on the volume named VOLID.

RACDEF TYPE=DELETE, ENTITY=DSNAME, VOLSER=VOLID, CLASS='DATASET'

# **RACDEF (List Form)**

The list form of the RACDEF macro is written as follows:

пате	name: Symbol. Begin name in column 1.
RACDEF	One or more blanks must precede RACDEF.
ц.	One or more blanks must follow RACDEF.
ENTITY=profile name addr	<b>Note:</b> ENTITY must be specified on either the list or the execute form of the macro.
,VOLSER=vol addr	<b>Note:</b> VOLSER is required (on either LIST or EXECUTE) only for CLASS='DATASET' and DSTYPE not equal to M when a discrete profile name is used.
,TYPE=DEFINE	
,TYPE=DEFINE,NEWNAME= new dsn addr	<i>new dsn addr</i> : A-type address
,TYPE=ADDVOL,OLDVOL= old vol addr	old vol addr: A-type address
,TYPE=CHGVOL,OLDVOL= old vol addr	
,TYPE=DELETE	Default: TYPE=DEFINE

,DSTYPE=N ,DSTYPE=V ,DSTYPE=M ,DSTYPE=T

,INSTLN=parm list addr *parm list addr*: A-type address ,CLASS='class name' class name: 1- to 8-character class name. ,CLASS=class name addr Default: CLASS='DATASET' ,MENTITY=*entity* addr entity addr: A-type address ,MCLASS='class name' class name: 1- to 8-character class name **Default:** MCLASS='DATASET' ,MCLASS=class name addr ,MVOLSER=volser addr *volser addr*: A-type address **Default:** MGENER=ASIS ,MGENER=ASIS ,MGENER=YES ,ACEE=acee addr acee addr: A-type address ,UNIT=unit addr unit addr: A-type address ,OWNER=owner id addr owner id addr: A-type address ,LEVEL=number Default: Zero. .UACC=ALTER ,UACC=CONTROL ,UACC=UPDATE ,UACC=READ ,UACC=NONE ,DATA=data addr data addr: A-type address ,AUDIT=NONE ,AUDIT=audit value audit value: ALL, SUCCESS, or FAILURES ,AUDIT=(audit value (access Default: READ level),audit value(access level))

Default: DSTYPE=N

,RACFIND=YES ,RACFIND=NO

,CHKAUTH=YES ,CHKAUTH=NO	Default: CHKAUTH=NO
,GENERIC=YES ,GENERIC=ASIS	Default: GENERIC=ASIS
,WARNING=YES	Default: WARNING=NO
,WARNING=NO	<b>Note:</b> Warning is valid only if TYPE=DEFINE is specified.
,RELEASE=number	Default: RELEASE=1.6
,FILESEQ=number	number: 1-9999
,EXPDT=expir-date addr	<i>expir-date addr</i> : A-type address
,RETPD=retn-period addr	retn-period addr: A-type address
,EXPDTX=ex-expir-date addr	extended expir-date addr: A-type address
,ENVIR=VERIFY	Default: Normal RACDEF processing.
,RESOWN=resource owner addr	resource owner addr: A-type address
,STORCLA=storage class addr	storage class addr: A-type address
,MGMTCLA=management type	<b>Default:</b> See description of parameter.
,ACCLVL=(access value addr)	
,ACCLVL=(access value addr,parm list addr)	parm list addr: A-type address
,TAPELBL=STD	Default: TAPELBL=STD
,TAPELBL=BLP ,TAPELBL=NL	
,	
,SECLVL=addr	addr: A-type address

,ERASE=YES

**Default:** ERASE=NO

,ERASE=NO

,NOTIFY=notify-id addr notify-id addr: A-type address

,MF=L

The parameters are explained under the standard form of the RACDEF macro instruction with the following exception:

#### ,MF=L

specifies the list form of the RACDEF macro instruction.

# **RACDEF (Execute Form)**

The execute form of the RACDEF macro is written as follows:

пате	<i>name</i> : Symbol. Begin <i>name</i> in column 1.
L RACDEF	One or more blanks must precede RACDEF.
<u>ц</u>	One or more blanks must follow RACDEF.
ENTITY=profile name addr	<b>Note:</b> ENTITY must be specified on either the list or the execute form of the macro.
,VOLSER=vol addr	<b>Note:</b> VOLSER is required only for CLASS='DATASET' and DSTYPE not equal to M when a discrete profile name is used.
,TYPE=DEFINE	
,TYPE=DEFINE,NEWNAME= new dsn addr	<i>new dsn addr</i> : Rx-type address or register (2) - (12)
,TYPE=ADDVOL,OLDVOL= old vol addr ,TYPE=CHGVOL,OLDVOL= old vol addr ,TYPE=DELETE	<i>old vol addr</i> : Rx-type address or register (2) - (12)

,DSTYPE=N ,DSTYPE=V ,DSTYPE=M ,DSTYPE=T

,INSTLN=parm list addr	parm list addr: Rx-type address or register (2) - (12)
,CLASS=class name addr	class name addr: Rx-type address or register (2) - (12)
,MENTITY=entity addr	entity addr: Rx-type address or register (2) - (12)
,MCLASS=class name addr	class name addr: Rx-type address or register (2) - (12)
,MVOLSER=volser addr	<i>volser addr</i> : Rx-type address or register (2) - (12)
,MGENER=ASIS ,MGENER=YES	
,ACEE=acee addr	acee addr: Rx-type address or register (2) - (12)
,UNIT=unit addr	<i>unit addr</i> : Rx-type address or register (2) - (12)
,OWNER=owner id addr	owner id addr: Rx-type address or register (2) - (12)
,LEVEL=number	
,LEVEL=reg	<i>reg</i> : Register (2) - (12)
,UACC=ALTER ,UACC=CONTROL ,UACC=UPDATE ,UACC=READ ,UACC=NONE	
,UACC=reg	<i>reg</i> : Register (2) - (12)
,DATA=data addr	<i>data addr</i> : Rx-type address or register (2) - (12)
,AUDIT=NONE ,AUDIT=audit value	audit value: ALL, SUCCESS, or FAILURES

,AUDIT=(audit value (access level),audit value(access level)) ,AUDIT=(reg)	access level: READ, UPDATE, CONTROL, or ALTER reg: Register (2) - (12)
,RACFIND=YES ,RACFIND=NO	
,CHKAUTH=YES ,CHKAUTH=NO	
,GENERIC=YES ,GENERIC=ASIS	
,WARNING=YES	
,WARNING=NO	<b>Note:</b> Warning is valid only if TYPE=DEFINE is specified.
,RELEASE= <i>number</i> ,RELEASE=(,CHECK) ,RELEASE=( <i>number</i> ,CHECK)	<i>number</i> : 1.8.1, 1.8, 1.7, or 1.6 <b>Default:</b> RELEASE=1.6
,FILESEQ=reg ,FILESEQ=number	reg: Register (2) - (12) number: 1-9999
,EXPDT=expir-date addr ,RETPD=retn-period addr ,EXPDTX=extended-expir-date addr	<i>expir-date addr</i> : Rx-type address or register (2) - (12) <i>retn-period addr</i> : Rx-type address or register (2) - (12) <i>extended expir-date addr</i> : Rx-type address or register (2) - (12)
,ENVIR=VERIFY	Specifies that only verification is to be done.
,RESOWN=resource owner addr	resource owner addr: Rx-type address or register (2) - (12)
,STORCLA=storage class addr	storage class addr: Rx-type address or register (2) - (12)
,MGMTCLA=management class addr	management class addr: Rx-type address or register (2) - (12)
,ACCLVL=(access value addr)	access value addr: Rx-type address or register (2) - (12).

Appendix A. Independent RACF System Macros 233

#### RACHECK

,ACCLVL=(access value addr,parm parm list addr: Rx-type address or register (2) - (12) list addr)

,TAPELBL=STD ,TAPELBL=BLP ,TAPELBL=NL	
,SECLVL=addr	<i>addr</i> : Rx-type address or register (2) - (12)
,ERASE=YES ,ERASE=NO	
,NOTIFY=notify-id addr	notify-id addr: Rx-type address or register (2) - (12)
,MF=(E,ctrl addr)	<i>ctrl addr</i> : Rx-type address or register (1) or (2) - (12)

The parameters are explained under the standard form of the RACDEF macro instruction with the following exceptions:

#### ,MF=(E,ctrl addr)

specifies the execute form of the RACDEF macro, using a remote, control-program parameter list.

### ,RELEASE=number ,RELEASE=(,CHECK) ,RELEASE=(number,CHECK)

specifies the RACF release level of the parameter list to be generated by this macro.

To use the parameters associated with a release, you must specify the release number of that release or a later release number. If you specify an earlier release level, the parameter is not accepted by macro processing, and an error message is issued at assembly time. For the parameters that are valid for RELEASE=1.6 and later, see Table 6 on page 224.

The default is RELEASE=1.6.

When you specify the RELEASE keyword, checking is done at assembly time. Compatibility between the list and execute forms of the RACDEF macro will be validated at execution time if you specify the CHECK subparameter on the execute form of the macro.

The size of the list form expansion must be large enough to accommodate all parameters defined by the RELEASE keyword on the execute form of the macro. Otherwise, when CHECK processing is requested, the execute form of the macro is not done, and a return code of X'64' is returned.

# **RACHECK: Check RACF Authorization**

The RACHECK macro is used to provide authorization checking when a user requests access to a RACFprotected resource.

#### Note:

1. Only callers in 24-bit addressing mode can issue this macro. Callers executing in 31-bit addressing mode who want to use the RACHECK function can code the RACROUTE macro.

2. **On z/VM**, you can use the RACHECK macro only in the RACF service machine (for example, from an installation exit). You cannot use the RACHECK macro from a user's machine.

# **RACHECK (Standard Form)**

The standard form of the RACHECK macro is written as follows:

пате	name: Symbol. Begin name in column 1.
L RACHECK	One or more blanks must precede RACHECK.
<b>_</b>	One or more blanks must follow RACHECK.
PROFILE=profile addr	<i>profile addr</i> : A-type address or register (2) - (12)
ENTITY=(resource name addr)	<i>resource name addr</i> : A-type address or register (2) - (12).
ENTITY=(resource name addr,CSA)	
ENTITY=(resource name addr,PRIVATE)	
ENTITY=(resource name addr,NONE)	
,VOLSER=vol addr	<b>Note:</b> VOLSER is required only for CLASS='DATASET' and DSTYPE not equal to M when a discrete profile name is used and only when ENTITY is also coded.
,CLASS='class name'	class name: 1- to 8-character class name
,CLASS=class name addr	class name addr: A-type address or register (2) - (12)
,RELEASE=number	Default: RELEASE=1.6
,ATTR=READ	<i>reg</i> : Register (2) - (12)
,ATTR=UPDATE	Default: ATTR=READ
,ATTR=CONTROL ,ATTR=ALTER ,ATTR <i>=reg</i>	

,DSTYPE=N ,DSTYPE=V ,DSTYPE=M ,DSTYPE=T	<b>Default:</b> DSTYPE=N
,INSTLN=parm list addr	parm list addr: A-type address or register (2) - (12).
,LOG=ASIS ,LOG=NOFAIL ,LOG=NONE ,LOG=NOSTAT	Default: LOG=ASIS
,OLDVOL=old vol addr	old vol addr: A-type address or register (2) - (12).
,APPL='applname'	applname: 1- to 8-character name
,APPL=applname addr	A-type address or register (2) - (12).
,ACEE=acee addr	acee addr: A-type address or register (2) - (12).
,ACCLVL=(access value addr)	access value addr: A-type address or register (2) - (12).
,ACCLVL=(access value addr,parm list addr)	parm list addr: A-type address or register (2) - (12).
,RACFIND=YES ,RACFIND=NO	
,GENERIC=YES ,GENERIC=ASIS	Default: GENERIC=ASIS
,FILESEQ=reg	<i>reg</i> : Register (2) - (12).
,FILESEQ=number	number: 1-9999
,TAPELBL=STD ,TAPELBL=BLP ,TAPELBL=NL	<b>Default:</b> TAPELBL=STD

**Default:** STATUS=NONE

,STATUS=NONE ,STATUS=ERASE

,USERID='userid'	userid: 1- to 8-character user ID
,USERID=userid addr	<i>userid αddr</i> : A-type address or register (2) - (12)
,GROUPID='groupid'	groupid: 1- to 8-character group ID
,GROUPID=groupid addr	groupid addr: A-type address or register (2) - (12)

The parameters are explained as follows:

#### ,PROFILE=profile addr ,ENTITY=( resource name addr) ,ENTITY=( resource name addr, CSA) ,ENTITY=(resource name addr,PRIVATE)

#### ,ENTITY=(resource name addr,NONE)

PROFILE=*profile addr* specifies that RACF authorization checking is to be performed for the resource whose profile is pointed to by the specified address. This profile must be supplied by ENTITY=(*xxx*,CSA). A profile supplied by RACLIST is not acceptable.

For the ENTITY keyword, the resource name is a 44-byte DASD data-set name for CLASS='DATASET', or a 6-byte volume serial number for CLASS='DASDVOL' or CLASS='TAPEVOL'. The length of all other resource names is determined from the class-descriptor tables.

- ENTITY=(*resource name addr*) specifies that RACF authorization checking is to be performed for the resource whose name is pointed to by the specified address. The name must be left-justified in the field and padded with blanks.
- ENTITY=(*resource name addr*,CSA) specifies that RACF authorization checking is to be performed for the indicated resource, and that a copy of the profile is to be maintained in main storage. The storage acquired for the profile is obtained from the common storage area (CSA), and is fetch-protected, key 0 storage. The issuer of RACHECK must free this storage when the profile is no longer needed. (The profile subpool number and length are part of the profile data returned.) If CSA is specified and the return code produced by the RACHECK macro instruction is 00 or 08, the address of the profile is returned in register 1.

By establishing and maintaining a resource profile, the resource manager can reduce the I/O required to perform RACF authorization checks on frequently accessed resources.

- ENTITY=(*resource name addr*, PRIVATE) PRIVATE specifies the same as CSA except that RACHECK returns the profile in the user's private area rather than in common storage, and the name field contains the name of the returned profile instead of the name of the resource that was specified on the ENTITY keyword. The issuer of RACHECK must free this storage when the profile is no longer needed. (The profile subpool number and length are returned as well as the profile data.)
- ENTITY=(*resource name addr*,NONE) specifies the same as ENTITY=resource name address. However, no profile is returned.

#### ,VOLSER=vol addr

specifies the volume serial number, as follows:

- For VSAM DASD data sets, this is the volume serial number of the catalog controlling the data set.
- For non-VSAM DASD data sets and tape data sets, this is the volume serial number of the volume on which the data set resides.

The volume serial number is optional if DSTYPE=M is specified; it is ignored if the profile name is generic.

The field pointed to by the specified address contains the volume serial number, padded to the right with blanks if necessary to make six characters. VOLSER= is only valid and must be supplied with CLASS='DATASET', (unless DSTYPE=M is specified) and if ENTITY is also coded.

**On z/VM,** data sets may exist on OS or DOS minidisks or on tape volumes, but the z/VM operating system does not use RACROUTE to provide security for these data sets.

#### ,CLASS='class name'

#### ,CLASS=class name addr

specifies that RACF authorization checking is to be performed for a resource of the specified class. If an address is specified, the address must point to a 1-byte field indicating the length of the class name, followed by the class name.

#### ,RELEASE=<u>1.6</u>|1.7|1.8|1.8.1|1.8.2

specifies the RACF release level of the parameter list to be generated by this macro.

To use the parameters associated with a release, you must specify the release number of that release or a later release number. If you specify an earlier release level, the parameter is not accepted by macro processing, and an error message is issued at assembly time. For instance, to use the STATUS parameter, you must be using RACF 1.7 or later on your system and specify RELEASE=1.7 or later. For the parameters that are valid for RELEASE=1.6 and later, see Table 8 on page 242.

The default is RELEASE=1.6.

When you specify the RELEASE keyword, checking is done at assembly time.

#### ,ATTR=READ ,ATTR=UPDATE ,ATTR=CONTROL ,ATTR=ALTER ,ATTR=reg

specifies the access authority of the user or group permitted access to the resource for which RACF authorization checking is to be performed:

READ: RACF user or group can open the resource only to read.

UPDATE: RACF user or group can open the resource to write or read.

CONTROL: For VSAM data sets, RACF user or group has authority equivalent to the VSAM control password. For non-VSAM data sets and other resources, RACF user or group has UPDATE authority. ALTER: RACF user or group has total control over the resource.

If a register is specified, the register must contain one of the following codes in the low-order byte of the register:

X'02' READ X'04' UPDATE X'08' CONTROL X'80' ALTER.

#### ,DSTYPE=N ,DSTYPE=V ,DSTYPE=M ,DSTYPE=T

specifies the type of data set associated with the request:

- N for non-VSAM
- V for VSAM
- M for model profile
- T for tape.

If DSTYPE=T is specified and tape data-set protection is not active, the processing is the same as for RACHECK CLASS='TAPEVOL'.

DSTYPE should be specified only for CLASS='DATASET'.

**On z/VM,** data sets may exist on OS or DOS minidisks or on tape volumes, but the z/VM operating system does not use RACROUTE to provide security for these data sets.

#### ,INSTLN=parm list addr

specifies the address of an area that is to contain parameter information meaningful to the RACHECK installation exit routine. This information is passed to the installation exit routine when it is given control by RACHECK.

The INSTLN parameter can be used by an application program acting as a resource manager that needs to pass information to the RACHECK installation exit routine.

#### ,LOG=ASIS ,LOG=NOFAIL ,LOG=NONE ,LOG=NOSTAT

specifies the types of access attempts to be recorded in the SMF data file:

ASIS: RACF records the event in the manner specified in the profile that protects the resource. NOFAIL: If the authorization check fails, the attempt is not recorded. If the authorization check succeeds, the attempt is recorded as in ASIS.

NONE: The attempt is not to be recorded.

NOSTAT: The attempt is not to be recorded. No logging is to occur, and no resource statistics are to be updated (including messages and SMF records).

#### ,OLDVOL=old vol addr

specifies a volume serial:

- For CLASS='DATASET', within the same multivolume data set specified by VOLSER=.
- For CLASS='TAPEVOL', within the same tape volume specified by ENTITY=.

RACF authorization checking verifies that the OLDVOL specified is part of the same multivolume data set or tape-volume set.

The specified address points to the field that contains the volume serial number, padded to the right with blanks if necessary to make six characters.

**On z/VM,** data sets may exist on OS or DOS minidisks or on tape volumes, but the z/VM operating system does not use RACROUTE to provide security for these data sets.

#### ,APPL='applname'

#### ,APPL=applname addr

specifies the name of the application requesting authorization checking. The *applname* is not used for the authorization-checking process but is made available to the installation exit routine or routines called by the RACHECK routine. If the address is specified, the address must point to an 8-byte field containing the application name, left-justified and padded with blanks.

#### ,ACEE=acee addr

specifies the address of the ACEE to be used during RACHECK processing. If no ACEE is specified, RACF uses the TASK ACEE pointer (TCBSENV) in the extended TCB. If the TASK ACEE pointer is zero, RACF uses the main ACEE for the address space. The main ACEE is pointed to by the ASXBSENV field of the address-space extension block.

The ACEE used should have been created as the result of a previous RACINIT invocation.

#### ,ACCLVL=(access value addr)

#### ,ACCLVL=(access value addr,parm list addr)

specifies the tape-label access-level information for the z/OS tape-label functions. The access value pointed to by the specified address is a 1-byte length field, containing the value (0-8) of the length of the following data, followed by an 8-character string that is passed to the RACHECK installation exit routines. The optional parameter list pointed to by the specified address contains additional information to be passed to the RACHECK installation exit routines. RACF does not inspect or modify this information.

#### ,RACFIND=YES

#### ,RACFIND=NO

indicates whether or not the resource is protected by a discrete profile. The RACF processing and the possible return codes are given in Table 7 on page 240.

Note: In all cases, a return code of X'OC' is also possible if the OLDVOL specified was not part of the multivolume data set defined by VOLSER, or it was not part of the same tape volume defined by ENTITY.

#### .GENERIC=YES .GENERIC=ASIS

specifies whether the resource name is to be treated as a generic profile name. If GENERIC is specified with CLASS=DEFINE, NEWNAME, then GENERIC applies to both the old and new names. GENERIC is ignored if the GENCMD option on the RACF SETROPTS command is not specified for the class. (See z/VM: RACF Security Server Command Language Reference.)

This keyword is designed primarily for use by RACF commands.

- If GENERIC=YES is specified, the resource name is considered a generic profile name, even if it does not contain either of the generic characters: an asterisk (\*) or a percent sign (%).
- If GENERIC=ASIS is specified, the resource name is considered a generic only if it contains either of the generic characters: an asterisk (\*) or a percent sign (%).

Table 7. Types of Profile Checking Performed by RACHECK			
Operand Generic Profile Checking Inactive		Generic Profile Checking Active	
RACFIND=YES	Look for discrete profile; if found, exit with return code 00 or 08. If no discrete profile is found, exit with return code 08.	Look for discrete profile; if found, exit with return code 00 or 08. Look for generic profile; if found, exit with return code 00 or 08. Exit with return code 08 if neither a discrete nor a generic profile is found.	
RACFIND=NO	No checking. Exit with return code 04.	Look for generic profile; if found, exit with return code 00 or 08. If not found, exit with return code 04.	
RACFIND not specified	Look for discrete profile; if found, exit with return code 00 or 08. If no discrete profile is found, exit with return code 04.	Look for discrete profile; if found, exit with return code 00 or 08. Look for generic profile; if found, exit with return code 00 or 08. Exit with return code 04 if neither a discrete nor a generic profile is found.	

#### ,FILESEQ=number

#### ,FILESEQ=reg

specifies the file-sequence number of a tape data set on a tape volume or within a tape-volume set. The value must be in the range 1 through 9999. If a register is specified, it must contain the file sequence number in the low-order halfword. If CLASS='DATASET' and DSTYPE=T are not specified, FILESEQ is ignored.

**On z/VM**, the z/VM operating system does not use RACDEF to provide security for tape volumes; however, you may have a tape-management product installed on z/VM that does use RACDEF.

#### ,TAPELBL=STD|BLP|NL

specifies the type of tape-label processing to be done:

- STD: IBM or ANSI standard labels
- BLP: Bypass label processing
- NL: Unlabelled tapes.

For TAPELBL=BLP, the user must have the requested authority to the profile ICHBLP in the generalresource class FACILITY. For TAPELBL=NL or BLP, the user is not allowed to protect volumes with volume serial numbers in the format "Lnnnnn".

This parameter is primarily intended for use by data-management routines to indicate the label type from the LABEL keyword on the JCL statement.

This parameter is valid only for CLASS='DATASET' and DSTYPE=T, or CLASS='TAPEVOL'.

**On z/VM,** the z/VM operating system does not use RACDEF to provide security for tape volumes; however, you may have a tape-management product installed on z/VM that does use RACDEF.

#### ,STATUS=<u>NONE</u>|ERASE

specifies whether or not RACHECK is to return the erase status of the given data set. This parameter is valid only for CLASS='DATASET' and a DSTYPE value other than T.

#### ,USERID='user ID'

#### ,USERID=user ID addr

specifies the user ID that RACF uses to perform third-party RACHECK. This is an 8-character field that is left-justified and padded to the right with blanks.

If USERID is specified when the caller invokes RACHECK, RACF verifies that user's authority to the given entity; RACF disregards the user ID associated with the ACEE of the caller.

For third-party RACHECK, RACF performs the following steps:

- 1. Checks to see whether the USERID keyword is \*NONE\* and GROUPID is not specified. If so, then RACF creates a default user (null) ACEE, which it uses to perform the RACHECK.
- 2. If not, checks to see whether an additional (third-party) ACEE already exists, chained off the current caller's ACEE or the ACEE specified in the ACEE= keyword.
- 3. If so, checks to see whether the user ID in that ACEE matches the one specified on the USERID keyword. If so, RACHECK uses the existing ACEE and avoids RACINIT processing.
- 4. If USERID is specified and RACHECK does not find an additional (third-party) ACEE, or the user ID in the ACEE does not match the user ID specified on the USERID keyword, then RACHECK creates a third-party ACEE based on the USERID keyword.
- 5. If the GROUPID keyword is specified in addition to the USERID keyword, and a third-party ACEE already exists, the group ID of the existing third-party ACEE must also match the group ID specified on the GROUPID keyword. If the GROUPID keywords do not match, RACHECK creates a third-party ACEE based on the USERID keyword.

**Note:** If the calling program does not specify the GROUPID keyword, the internal RACINIT function uses the default group associated with the specified user ID.

**Note:** If the user ID is \*NONE\* and a GROUPID has not been specified, then a default user (null) ACEE is created and used to satisfy RACHECK processing.

#### ,GROUPID='groupid'

#### ,GROUPID=groupid addr

specifies the group ID that RACF uses to perform third-party RACHECK.

If the calling program wants a third-party RACHECK performed on the group ID rather than the user ID, the USERID keyword must be specified as \*NONE\*. When the caller invokes third-party RACHECK, RACF verifies the authority of the group ID to the requested resource; RACF disregards the group ID associated with the ACEE of the caller. For third-party RACHECK, RACF performs the following steps:

- Checks to see whether an additional (third-party) ACEE already exists, chained off the caller's ACEE, or the ACEE specified in the ACEE= keyword.
- If so, checks to see whether the group ID matches that specified on the GROUPID keyword. If so, RACHECK uses that ACEE and avoids RACINIT processing.
- If GROUPID is specified and RACHECK does not find an additional (third-party) ACEE, or the group ID in the ACEE does not match the group ID specified on the GROUPID keyword, RACHECK creates a third-party ACEE based on the GROUPID keyword.

#### Parameters for RELEASE=1.6 through 1.8.2

The RELEASE values for which a specific parameter is valid are marked with an X.

D			
Parameter	RELEASE=1.6	RELEASE=1.7	RELEASE=1.8, 1.8.1, or 1.8.2
ACEE=	Х	Х	X
ACCLVL=	Х	Х	Х
APPL=	Х	Х	Х
ATTR=	Х	Х	Х
CLASS=	Х	Х	Х
DSTYPE=N, V, or M	Х	Х	Х
DSTYPE=T		Х	Х
ENTITY=	Х	Х	Х
FILESEQ=		Х	Х
GENERIC=	Х	Х	Х
GROUPID=			Х
INSTLN=	Х	Х	Х
LOG=	Х	Х	Х
OLDVOL=	Х	Х	Х
OWNER=	Х	Х	Х
PROFILE=	Х	Х	Х
RACFIND=	Х	Х	Х
RELEASE=	Х	Х	Х
STATUS=		Х	Х
TAPELBL=		Х	Х
USERID=			Х
VOLSER=	Х	Х	Х

Table 8. RACHECK Parameters for RELEASE=1.6 through 1.8.2

#### **Return Codes and Reason Codes**

If the return codes and reason codes you are receiving are not discussed in this macro, refer to the return codes and reason codes described with RACROUTE REQUEST=AUTH on page <u>"RACROUTE</u> REQUEST=AUTH (Standard Form)" on page 35.

When control is returned, register 15 contains one of the following return codes, and register 0 may contain a reason code.

#### Hexadecimal Code Meaning

#### 00

The user is authorized by RACF to obtain use of a RACF-protected resource. Register 0 contains one of the following reason codes:

00

Indicates a normal completion.

04

Indicates STATUS=ERASE was specified and the data set is to be erased when scratched.

Otherwise, indicates that the warning status of the resource was requested by the RACHECK issuer setting bit 10 at offset 12 decimal in the RACHECK parameter list and the resource is in warning mode.

#### 10

When CLASS=TAPEVOL, indicates the TAPEVOL profile contains a TVTOC.

20

When CLASS=TAPEVOL, indicates that the TAPEVOL profile can contain a TVTOC, but currently does not (for a scratch pool volume).

#### 24

When CLASS=TAPEVOL, indicates that the TAPEVOL profile does not contain a TVTOC.

#### 04

The specified resource is not protected by RACF. Register 0 contains the following reason code:

#### 00

Indicates a normal completion.

#### **0**8

The user is **not** authorized by RACF to obtain use of the specified RACF-protected resource. Register 0 contains the following reason code:

#### 00

Indicates a normal completion.

#### 04

Indicates STATUS=ERASE was specified and the data set is to be erased when scratched.

#### 08

Indicates DSTYPE=T or CLASS='TAPEVOL' was specified and the user is not authorized to use the specified volume.

#### **0C**

Indicates the user is not authorized to use the data set.

#### 10

Indicates DSTYPE=T or CLASS='TAPEVOL' was specified and the user is not authorized to specify LABEL=(,BLP).

#### **0C**

The OLDVOL specified was not part of the multivolume data set defined by VOLSER, or it was not part of the same tape volume defined by ENTITY.

#### 10

RACINIT issued by third-party RACHECK failed. Register 0 contains the RACINIT return code.

#### 64

Indicates that the CHECK subparameter of the RELEASE keyword was specified on the execute form of the RACHECK macro; however, the list form of the macro does not have the proper RELEASE parameter. Macro processing terminates.

#### Example 1

**Operation:** Perform RACF authorization checking using the standard form, for a non-VSAM data set residing on the volume pointed to by register 8. Register 7 points to the data-set name, and the RACF user is requesting the highest level of control over the data set. The "RACF-indicated" bit in the data set's DSCB is on. Logging and statistics updates are **not** to be done.

RACHECK ENTITY=((R7)),VOLSER=(R8),CLASS='DATASET', ATTR=ALTER,RACFIND=YES,LOG=NOSTAT Х

#### **Example 2**

**Operation:** Perform RACF authorization checking using the standard form, for a non-VSAM data set controlled by the catalog pointed to by register 8. Register 7 points to the data-set name, and the RACF user is requesting the highest level of control over the data set. The "RACF-indicated" bit in the data set's DSCB is on.

```
RACHECK ENTITY=((R7)),VOLSER=(R8),CLASS='DATASET', X
ATTR=ALTER,RACFIND=YES
```

#### **Example 3**

**Operation:** Perform RACF authorization checking using the standard form, for a VSAM data set residing on the volume pointed to by register 8. Register 7 points to the data-set name, and the RACF user is requesting the data set for Read only. Register 4 points to an area containing additional parameter information.

Х

Х

```
RACHECK ENTITY=((R7)),VOLSER=(R8),CLASS='DATASET',
DSTYPE=V,INSTLN=(R4)
```

#### Example 4

**Operation:** Using the standard form, perform RACF authorization checking for a tape volume for Read access only. The tape volume is pointed to by register 8 and the volume's access level is in register 5.

```
RACHECK ENTITY=((R8)),CLASS='TAPEVOL',ATTR=READ, X
ACCLVL=((R5))
```

#### **Example 5**

**Operation:** Using the standard form, perform third party RACF authorization checking for a data set for Read access only for a user. Register 7 points to the data-set name, and register 8 points to the volume on which the data set resides.

```
RACHECK ENTITY=((R7)),VOLSER=(R8),CLASS='DATASET',
ATTR=READ,USERID='SOMEUSER'
```

#### Example 6

**Operation:** Using the standard form, perform third-party RACF authorization checking for a data set for Read access only for a group. Register 7 points to the data-set name, and register 8 points to the volume on which the data set resides.

```
RACHECK ENTITY=((R7)),VOLSER=(R8), CLASS='DATASET',ATTR=READ X
USERID='*NONE*',GROUPID='ANYGROUP'
```

#### **Example 7**

**Operation:** Using the standard form, perform third-party RACF authorization checking for a data set for a user connected to a group. Register 7 points to the data-set name, and register 8 points to the volume on which the data set resides.

```
RACHECK ENTITY=((R7)),VOLSER=(R8),CLASS='DATASET',ATTR=READ X
USERID='SOMEUSER',GROUPID='ANYGROUP'!
```

#### Example 8

**Operation:** Using the standard form, perform third-party RACF authorization checking for a data set (with Read-only access). Register 7 points to the data-set name, and register 8 points to the volume on which the data set resides. A is an 8-byte declared field padded with zeros.

Х

```
RACHECK ENTITY=((R7)), VOLSER=(R8),CLASS='DATASET',
ATTR=READ,USERID=A
```

## **RACHECK (List Form)**

The list form of the RACHECK macro is written as follows:

пате	name: Symbol. Begin name in column 1.
RACHECK	One or more blanks must precede RACHECK.
	One or more blanks must follow RACHECK.
ENTITY=(resource name addr,NONE)	<b>Note:</b> PROFILE or ENTITY is required on either the list or the execute form of the macro.
,VOLSER=vol addr	<b>Note:</b> VOLSER is required on either the list or the execute form of the macro, but only for CLASS='DATASET' and DSTYPE not equal to M when a discrete profile name is used. If required, VOLSER must be specified on either the list or the execute form of the macro.
,CLASS='class name'	class name: 1- to 8-character name
,CLASS=class name addr	<i>class name addr</i> : A-type address
,RELEASE=number	Default: RELEASE=1.6
,ATTR=READ ,ATTR=UPDATE ,ATTR=CONTROL ,ATTR=ALTER	<b>Default:</b> ,ATTR=READ
,DSTYPE=N ,DSTYPE=V	<b>Default:</b> DSTYPE=N

,DSTYPE=M ,DSTYPE=T

,INSTLN=parm list addr parm list addr: A-type address.

Default: LOG=ASIS

,LOG=ASIS ,LOG=NOFAIL

,LOG=NONE

,OLDVOL=old vol addr old vol addr: A-type address.

,APPL='applname'applname: 1- to 8-character name,APPL=applname addrapplname addr: A-type address.

,ACEE=acee addr acee addr: A-type address.

,ACCLVL=(access value addr)	access value addr: A-type address
,ACCLVL=(access value addr,parm list addr)	parm list addr: A-type address

,RACFIND=YES ,RACFIND=NO

,GENERIC=YES ,GENERIC=ASIS	<b>Default:</b> GENERIC=ASIS
,FILESEQ=number	number: 1-9999
,TAPELBL=STD ,TAPELBL=BLP ,TAPELBL=NL	<b>Default:</b> TAPELBL=STD
,STATUS=NONE ,STATUS=ERASE	Default: STATUS=NONE
,USERID='userid'	userid: 1- to 8- character user ID
,USERID=userid addr	userid addr: A-type address

ID

groupid addr: A-type address

,MF=L

The parameters are explained under the standard form of the RACHECK macro with the following exception:

#### ,MF=L

specifies the list form of the RACHECK macro instruction.

## **RACHECK (Execute Form)**

The execute form of the RACHECK macro is written as follows:

name	name: Symbol. Begin name in column 1.
L RACHECK	One or more blanks must precede RACHECK.
_	One or more blanks must follow RACHECK.
PROFILE=profile addr	profile addr: Rx-type address or register (2) - (12).
ENTITY=(resource name addr,NONE)	<b>Note:</b> PROFILE or ENTITY is required on either the list or the execute form of the macro.
,VOLSER=vol addr	<b>Note:</b> VOLSER is required on either the list or the execute form of the macro, but only for CLASS='DATASET' and DSTYPE not equal to M when a discrete profile name is used. If required, VOLSER must be specified on either the list or the execute form of the macro.
,CLASS=class name addr	<i>class name addr</i> : Rx-type address or register (2) - (12).
,RELEASE=number	<i>number</i> : 1.8.2, 1.8.1, 1.8, 1.7, or 1.6
,RELEASE=(,CHECK)	Default: RELEASE=1.6
,RELEASE=(number,CHECK)	

,ATTR=READ

,ATTR=UPDATE ,ATTR=CONTROL ,ATTR=ALTER ,ATTR=*reg* 

reg: Register (2) - (12)

,DSTYPE=N ,DSTYPE=V ,DSTYPE=M ,DSTYPE=T

,INSTLN=parm list addr	<i>parm list addr</i> : Rx-type address or register (2) - (12).
,LOG=ASIS ,LOG=NOFAIL ,LOG=NONE ,LOG=NOSTAT	
,OLDVOL=old vol addr	old vol addr: Rx-type address or register (2) - (12).
	applname addr: Rx-type address or register (2) - (12).
,ACEE=acee addr	acee addr: Rx-type address or register (2) - (12).
,ACCLVL=(access value addr)	access value addr: Rx-type address or register (2) - (12).
,ACCLVL=(access value addr)	Rx-type address or register (2) - (12)
,RACFIND=YES	
,RACFIND=NO	
,GENERIC=YES	
,GENERIC=ASIS	
,FILESEQ=reg	<i>reg</i> : Register (2) - (12)
,FILESEQ=number	number: 1-9999
,TAPELBL=STD	
,TAPELBL=BLP	
,TAPELBL=NL	

#### ,STATUS=ERASE

,USERID=userid addr	<i>userid addr</i> : Rx-type address or register (2) - (12).
,GROUPID=groupid addr	groupid addr: Rx-type address or register (2) - (12).
,MF=(E,ctrl addr)	<i>ctrl addr</i> : Rx-type address or register (1) or (2) - (12).

The parameters are explained under the standard form of the RACHECK macro with the following exceptions:

#### ,MF=(E,ctrl addr)

specifies the execute form of the RACHECK macro instruction.

#### ,RELEASE=(*number*,CHECK) ,RELEASE=<u>1.6</u>|1.7|1.8|1.8.1|1.8.2 ,RELEASE=(,CHECK)

specifies the RACF release level of the parameter list to be generated by this macro.

To use the parameters associated with a release, you must specify the number of that release or a later release number. If you specify an earlier release level, the parameter is not accepted by macro processing, and an error message is issued at assembly time. For the parameters that are valid for RELEASE=1.6 and later, see Table 8 on page 242.

The default is RELEASE=1.6.

When you specify the RELEASE keyword, checking is done at assembly time. Compatibility between the list and execute forms of the RACHECK macro will be validated at execution time if you specify the CHECK subparameter on the execute form of the macro.

The size of the list form expansion must be large enough to accommodate all parameters defined by the RELEASE keyword on the execute form of the macro. Otherwise, when CHECK processing is requested, the execute form of the macro is not done, and a return code of X'64' is returned.

## **RACINIT: Identify a RACF-Defined User**

The RACINIT macro is used to provide RACF user identification and verification. The macro instruction identifies a user and verifies that the user is defined to RACF and has supplied a valid password.

On z/VM, you can use the RACINIT macro only in the RACF service machine (for example, from an installation exit). You cannot use the RACINIT macro from a user's machine.

## **RACINIT (Standard Form)**

The standard form of the RACINIT macro is written as follows:

пате

name: Symbol. Begin name in column 1.

One or more blanks must precede RACINIT.

RACINIT

	One or more blanks must follow RACINIT.
USERID=user ID addr	user ID addr: A-type address or register (2) - (12).
,PASSWRD=password addr	password addr: A-type address or register (2) - (12).
,NEWPASS=new password addr	new password addr: A-type address or register (2) - (12).
,GROUP=group addr	Default: zero.
,PGMNAME=programmer name addr	programmer name addr: A-type address or register (2) - (12).
,ACTINFO=account addr	account addr: A-type address or register (2) - (12).
,TERMID=terminal addr	<i>terminal addr</i> : A-type address or register (2) - (12).
,JOBNAME=jobname addr	<i>jobname addr</i> : A-type address or register (2) - (12).
,ENVIR=CREATE	Default: ENVIR=CREATE
,ENVIR=CHANGE ,ENVIR=DELETE	<ul> <li>Note:</li> <li>1. ENVIR=CHANGE may not be specified with USERID=, PASSWRD=, NEWPASS=, ACTINFO=, PGMNAME=, or TERMID= parameters.</li> <li>2. ENVIR=DELETE may not be specified with APPL=, USERID=, PASSWRD=, NEWPASS=, GROUP=, ACTINFO=, PGMNAME=, or TERMID= parameters.</li> </ul>
,INSTLN=parm list addr	parm list addr: A-type address or register (2) - (12).
,APPL='applname'	applname: 1- to 8-character name
,APPL=applname addr	applname addr: A-type address or register (2) - (12).
,ACEE=acee addr	acee addr: A-type address or register (2) - (12).

,SUBPOOL=subpool number	subpool number: Decimal digit 0-255.
,PASSCHK=YES ,PASSCHK=NO	Default: PASSCHK=YES
,ENCRYPT=YES ,ENCRYPT=NO	<b>Default:</b> ENCRYPT=YES
,RELEASE=number	<b>Default:</b> RELEASE=1.6
,STAT=ASIS ,STAT=NO	Default: STAT=ASIS
,LOG=ASIS ,LOG=ALL	Default: LOG=ASIS

The parameters are explained as follows:

#### USERID=user ID addr

specifies the user identification of the user who has entered the system. The address points to a 1-byte length field, followed by the user ID, which can be up to 8 characters in length.

**Application considerations:** When verifying a user ID, be sure to validate that it contains only characters that are alphabetic, numeric, # (X'7B'), @ (X'7C'), or \$ (X'5B') and is 1-8 characters in length. Additionally, you must change the user ID to uppercase.

#### ,PASSWRD=password addr

specifies the currently defined password of the user who has entered the system. The address points to a 1-byte length field, followed by the password, which can be up to eight characters in length.

**Application considerations:** When verifying a new password, validate that it is 1-8 characters in length. If SETROPTS MIXEDCASE is not in effect, you must change the password to uppercase. Avoid performing any other checking of character content, letting the security product determine the validity of the password.

#### ,NEWPASS=new password addr

specifies the password that is to replace the user's currently defined password. The address points to a 1-byte length field, followed by the password, which can be up to eight characters in length.

**Application considerations:** When verifying a new password, validate that it is 1-8 characters in length. If SETROPTS MIXEDCASE is not in effect, you must change the password to uppercase. Avoid performing any other checking of character content, letting the security product determine the validity of the password.

#### ,GROUP=group addr

specifies the group specified by the user who has entered the system. The address points to a 1-byte length field, followed by the group name, which can be up to eight characters in length.

#### ,PGMNAME=programmer name addr

specifies the address of the name of the user who has entered the system. This 20-byte area is passed to the RACINIT installation exit routine; it is not used by the RACINIT routine.

#### ,ACTINFO=account addr

specifies the address of a field containing accounting information. This 144-byte area is passed to the RACINIT installation exit routine; it is not used by the RACINIT routine. The accounting field, if supplied, should have the following format:

- The first byte of field contains the number (binary) of accounting fields.
- The following bytes contain accounting fields, where each entry for an accounting field contains a 1-byte length field, followed by the field.

#### ,TERMID=terminal addr

specifies the address of the identifier for the terminal through which the user is accessing the system. The address points to an 8-byte area containing the terminal identifier. Information specified by TERMID= on an ENVIR=CREATE may be attached to the created ACEE and used in subsequent RACF processing. RACF does not make its own copy of this area when attaching this information to the created ACEE. This area must not be explicitly freed prior to the deletion of the ACEE. For the same reason, the area must reside in a non-task-related storage subpool so that implicit freeing of the area does not occur.

#### ,JOBNAME=jobname addr

specifies the address of the job name of a background job. The address points to an 8-byte area containing the job name (left-justified and padded with blanks if necessary). The JOBNAME parameter is used by RACINIT during authorization checking to verify the user's authority to submit the job. It is passed to the installation exit routine.

On z/VM, a background job may be used to submit a job to a batch service machine for processing.

#### ,ENVIR=CREATE ,ENVIR=CHANGE ,ENVIR=DELETE

specifies the action to be performed by the user-initialization component regarding the ACEE:

- CREATE: The user should be verified and an ACEE created.
- CHANGE: The ACEE should be modified according to other parameters specified on RACINIT. You can change only the connect group with this option.
- DELETE: The ACEE should be deleted. This parameter should be used only if a previous RACINIT has completed successfully.



**Attention:** IBM recommends issuing a RACINIT, ENVIR=DELETE to delete only an ACEE that you created. See <u>"Special Considerations for Changing or Deleting an ACEE" on page 255</u> for alternative options.

#### ,INSTLN=parm list addr

specifies the address of an area containing parameter information meaningful to the RACINIT installation exit routine. This area is passed to the installation exit when the exit routine is given control from the RACINIT routine.

The INSTLN parameter can be used by an installation having a user verification or job initiation application, and wanting to pass information from one installation module to the RACINIT installation exit routine.

#### ,APPL='applname'

#### ,APPL=applname addr

specifies the name of the application issuing the RACINIT. If an address is specified, the address must point to an 8-byte application name, left-justified and padded with blanks if necessary.

#### ,ACEE=acee addr

specifies the address of the ACEE.

For ENVIR=DELETE: specifies the address of a fullword that contains the address of the ACEE to be deleted. If ACEE= is not specified, and the TCBSENV field for the task using the RACINIT is nonzero, the ACEE pointed to by the TCBSENV is deleted, and TCBSENV is set to zero. If the TCBSENV and ASXBSENV fields both point to the same ACEE, ASXBSENV is also set to zero. If no ACEE address is passed, and TCBSENV is zero, the ACEE pointed to by ASXBSENV is deleted, and ASXBSENV is set to zero.

For ENVIR=CHANGE: specifies the address of a fullword that contains the address of the ACEE to be changed. If ACEE= is not specified, and the TCBSENV field for the task using the RACINIT is nonzero, the ACEE pointed to by the TCBSENV is changed. If TCBSENV is 0, the ACEE pointed to by ASXBSENV is changed.

For ENVIR=CREATE: specifies the address of a fullword into which the RACINIT function places the address of the ACEE created. If an ACEE is not specified, the address of the newly created ACEE is stored in the TCBSENV field of the task control block. If the ASXBSENV field is set to binary zeros, the new ACEE address is also stored in the ASXBSENV field of the ASXBSENV field is nonzero, it is not modified. The TCBSENV field is set unconditionally.

**Note:** If you omit USERID, GROUP, and PASSWRD and if you code ENVIR=CREATE or if ENVIR=CREATE is used as the default, you receive a return code of X'00' and obtain an ACEE that contains an \* (X'5C') in place of the user ID and group name.

#### ,SUBPOOL=subpool number

specifies the storage subpool from which the ACEE and related storage are obtained. The value of subpool can be literally specified or passed through a register. When literally specified, the valid values are 0 through 255. When you use a register, the subpool number is the value of the least significant byte in the register.

#### ,PASSCHK=YES

#### ,PASSCHK=NO

specifies whether the user's password is to be verified. PASSCHK=YES specifies that RACINIT verifies the user's password. PASSCHK=NO specifies that the user's password is not verified.

#### ,ENCRYPT=YES .ENCRYPT=NO

specifies whether or not RACINIT encodes the old password and the new password.

YES signifies that the data specified by the PASSWRD and NEWPASS keywords are not preencoded. RACINIT encodes the data before storing it in the user profile or using it to compare against stored data. ENCRYPT=YES is the default for this keyword.

NO signifies that the data specified by the PASSWRD and NEWPASS keywords are already encoded. RACINIT bypasses the encoding of this data before storing it in or comparing it against the user profile.

**Note:** If a RACF password is encrypted using KDFAES, then the data that is specified by the PASSWRD= keyword must be encoded using the DES method to be evaluated successfully. If SETROPTS PASSWORD(ALGORITHM(KDFAES)) is active, then the data that is specified by the NEWPASS= keyword must be encoded using the DES method to create a new password that is correctly evaluated.

#### ,RELEASE=<u>1.6</u>|1.7|1.8|1.8.1

specifies the RACF release level of the parameter list to be generated by this macro.

To use the parameters associated with a release, you must specify the release number of that release or a later release number. If you specify an earlier release level, the parameter is not accepted by macro processing, and an error message is issued at assembly time. For the parameters that are valid for RELEASE=1.6 and later, see Table 9 on page 254.

The default is RELEASE=1.6.

When you specify the RELEASE keyword, checking is done at assembly time.

#### ,STAT=ASIS|NO

specifies whether the statistics controlled by the installation's options on the RACF SETROPTS command are to be maintained or ignored for this execution of RACINIT. This parameter also controls whether a message is to be issued when the logon is successful.

Note: Messages are always issued if the RACINIT processing is unsuccessful.

If STAT=ASIS is specified or taken by default, the messages and statistics are controlled by the installation's current options on the RACF SETROPTS command.

If STAT=NO is specified, the statistics are not updated. And if the logon is successful, no message is issued.

The default is STAT=ASIS.

#### ,LOG=ASIS|ALL

specifies when log records are to be generated.

If LOG=ASIS is specified or defaulted to, only those attempts to create an ACEE that fails generate RACF log records.

If LOG=ALL is specified, any request to create an ACEE, regardless of whether it succeeds or fails, generates a RACF log record. The default is LOG=ASIS.

#### Parameters for RELEASE=1.6 through 1.8.1

The RELEASE values for which a specific parameter is valid are marked with an X.

Table 9. RACINIT Parameters for RELEASE=1.6 through 1.8.1

Parameter	RELEASE=1.6	RELEASE=1.7	RELEASE=1.8 or 1.8.1
ACEE=	Х	Х	Х
ACCTINFO=	Х	Х	Х
APPL=	Х	Х	Х
ENCRYPT=	Х	Х	Х
ENVIR=	Х	Х	Х
GROUP=	Х	Х	Х
INSTLN=	Х	Х	Х
JOBNAME=	Х	Х	Х
LOG=		Х	Х
NEWPASS=	Х	Х	Х
PASSCHK=	Х	Х	Х
PASSWRD=	Х	Х	Х
PGMNAME=	Х	Х	Х
RELEASE=	Х	Х	Х
STAT=		Х	Х
SUBPOOL=	Х	Х	Х
TERMID=	Х	Х	Х

Parameter	RELEASE=1.6	RELEASE=1.7	RELEASE=1.8 or 1.8.1
USERID=	Х	X	X

#### **Special Considerations for Changing or Deleting an ACEE**

IBM recommends that you delete only an ACEE that you created. Issuing a RACINIT with ENVIR=DELETE specified to delete the existing ACEE can lead to problems if you are not the one who created that environment. The issuer of the ENVIR=CREATE that built the ACEE may have saved a pointer to it and may be expecting it to be available later in processing. Note that this is the case for the initiator's ACEE. Also, if you delete an ACEE, you may lose tables anchored off that ACEE that are needed later in RACF processing. See *z/VM: RACF Security Server Diagnosis Guide* for overview diagrams of ACEEs and related control blocks that can be useful when diagnosing problems.

**Note:** When you delete an ACEE that has a third-party ACEE attached, the RACINIT pre- or post-exits get control again for the third-party ACEE as well as for the original ACEE being deleted.

If you make a copy of the ACEE and update fields, avoid passing it to RACHECK or RACDEF. These services anchor tables off the ACEE and refresh these tables when required. If you update fields in a copy, the original ACEE then contains invalid pointers that result in abends when the original is used or deleted.

If you need to delete or change an ACEE that you did not create, you can use one of the following methods.

#### • Change the values in the current ACEE:

Issue RACINIT with ENVIR=CHANGE to change the values in the current ACEE.

• Create, anchor, and delete a third-party ACEE:

Issue RACHECK with USERID= and GROUPID= causing RACF to create, anchor, and delete a thirdparty ACEE internally.

#### **Return Codes and Reason Codes**

If the return codes and reason codes you are receiving are not discussed in this macro, refer to the return codes and reason codes described with RACROUTE REQUEST=VERIFY.

When control is returned, register 15 contains one of the following return codes, and register 0 may contain a reason code.

#### Hexadecimal Code

Meaning

00

RACINIT has completed successfully.

#### 04

The user profile is not defined to RACF.

08

The password is not authorized.

**0C** 

The password has expired.

#### 10

The new password is invalid.

14

The user is not defined to the group.

#### 18

RACINIT was failed by the installation exit routine.

#### 1C

The user's access has been revoked.

#### 20

RACF is not active.

#### 24

The user's access to the specified group has been revoked.

#### 30

The user is not authorized to use the terminal. Register 0 contains one of the following reason codes:

#### 00

Indicates a normal completion.

04

Indicates the user is not authorized to access the system on this day, or at this time of day.

08

Indicates the terminal may not be used on this day, or at this time of day.

#### 34

The user is not authorized to use the application.

#### 64

Indicates that the CHECK subparameter of the RELEASE keyword was specified on the execute form of the RACINIT macro; however, the list form of the macro does not have the proper RELEASE parameter. Macro processing terminates.

#### Example 1

Operation: Use the standard form of the macro to do the following:

- Create an ACEE for the user ID and its default group.
- Verify that the user named USERNAME is a valid user.
- Verify that the password called PASSWORD is valid.

RACINIT ENVIR=CREATE, USERID=USERNAME, PASSWRD=PASSWORD

#### **Example 2**

**Operation:** Use the standard form to do the following:

- Verify that the user named USERNAME is a valid user.
- Verify that the group named GROUPNAM is a valid group.
- Verify that USERNAME is defined to the group.
- Create an ACEE for the user and group and put its address in ACEEANCH.
- Specify that the user's password is not required.

```
RACINIT ENVIR=CREATE, USERID=USERNAME, GROUP=GROUPNAM, ACEE=ACEEANCH, X PASSCHK=NO
```

#### Example 3

**Operation:** Use the standard form of the macro to delete the ACEE of the current task or address space, or both.

RACINIT ENVIR=DELETE

## **RACINIT (List Form)**

The list form of the RACINIT macro is written as follows:			
пате	name: Symbol. Begin name in column 1.		
L RACINIT	One or more blanks must precede RACINIT.		
<b></b>	One or more blanks must follow RACINIT.		
USERID=user ID addr	user ID addr: A-type address.		
,PASSWRD=password addr	password addr: A-type address.		
,NEWPASS=new password addr	new password addr: A-type address.		
,GROUP=group addr	group addr: A-type address.		
,PGMNAME=programmer name addr	programmer name addr: A-type address.		
,ACTINFO=account addr	account addr: A-type address.		
,TERMID=terminal addr	terminal addr: A-type address.		
,JOBNAME=jobname addr	jobname addr: A-type address.		
,ENVIR=CREATE	Default: ENVIR=CREATE		

,ENVIR=CHANGE ,ENVIR=DELETE	<ol> <li>Note:</li> <li>1. ENVIR=CHANGE may not be specified with USERID=, PASSWRD=, NEWPASS=, ACTINFO=, PGMNAME=, or TERMID= parameters.</li> <li>2. ENVIR=DELETE may not be specified with APPL=, USERID=, PASSWRD=, NEWPASS=, GROUP=, ACTINFO=, PGMNAME=, or TERMID= parameters.</li> </ol>
,INSTLN=parm list addr	<i>parm list addr</i> : A-type address.
,APPL='applname' ,APPL=applname addr	<i>applname</i> : 1- to 8-character name <i>applname addr</i> : A-type address.
,ACEE=acee addr	acee addr: A-type address.
,SUBPOOL=subpool number	subpool number: Decimal digit 0-255.
,PASSCHK=YES ,PASSCHK=NO	Default: PASSCHK=YES
,ENCRYPT=YES ,ENCRYPT=NO	Default: ENCRYPT=YES
,RELEASE=number	Default: RELEASE=1.6
,STAT=ASIS ,STAT=NO	Default: STAT=ASIS
,LOG=ASIS ,LOG=ALL	Default: LOG=ASIS

,MF=L

The parameters are explained under the standard form of the RACINIT macro instruction with the following exception:

#### ,MF=L

specifies the list form of the RACINIT macro instruction.

## **RACINIT (Execute Form)**

The execute form of the RACINIT macro is written as follows:			
пате	<i>name</i> : Symbol. Begin <i>name</i> in column 1.		
L RACINIT	One or more blanks must precede RACINIT.		
	One or more blanks must follow RACINIT.		
USERID=user ID addr	<i>user ID addr</i> : Rx-type address or register (2) - (12).		
,PASSWRD=password addr	password addr: Rx-type address or register (2) - (12).		
,NEWPASS=new password addr	new password addr: Rx-type address or register (2) - (12).		
,GROUP=group addr	group addr: Rx-type address or register (2) - (12).		
,PGMNAME=programmer name addr	programmer name addr: Rx-type address or register (2) - (12).		
,ACTINFO=account addr	account addr: Rx-type address or register (2) - (12).		
,TERMID=terminal addr	<i>terminal addr</i> : Rx-type address or register (2) - (12).		
,JOBNAME=jobname addr	<i>jobname addr</i> : Rx-type address or register (2) - (12).		
,ENVIR=CREATE			
,ENVIR=CHANGE ,ENVIR=DELETE	<ol> <li>Note:</li> <li>1. ENVIR=CHANGE may not be specified with USERID=, PASSWRD=, NEWPASS=, ACTINFO=, PGMNAME=, or TERMID= parameters.</li> <li>2. ENVIR=DELETE may not be specified with APPL=, USERID=, PASSWRD=, NEWPASS=, GROUP=, ACTINFO=, PGMNAME=, or TERMID= parameters.</li> </ol>		
,INSTLN=parm list addr	parm list addr: Rx-type address or register (2) - (12).		

,APPL=appIname addr	applname addr: Rx-type address or register (2) - (12).	
,ACEE=acee addr	acee addr: Rx-type address or register (2) - (12).	
,SUBPOOL=subpool number	subpool number: Decimal digit 0-255.	
,PASSCHK=YES ,PASSCHK=NO		
,ENCRYPT=YES ,ENCRYPT=NO		
,RELEASE=number	number: See Standard Form	
,RELEASE=(,CHECK)	Default: RELEASE=1.6	
,RELEASE=(number,CHECK)		
,STAT=ASIS ,STAT=NO		
,LOG=ASIS ,LOG=ALL		
,MF=(E,ctrl addr)	<i>ctrl addr</i> : Rx-type address or register (1) or (2) - (12).	
The parameters are explained under the standard form of the RACINIT macro instruction with the following exceptions:		

#### ,MF=(E,ctrl addr)

specifies the execute form of the RACINIT macro, using a remote, control-program parameter list.

#### ,RELEASE=<u>1.6</u>|1.7|1.8|1.8.1 ,RELEASE=(,CHECK)

#### ,RELEASE=(number,CHECK)

specifies the RACF release level of the parameter list to be generated by this macro.

To use the parameters associated with a release, you must specify the release number of that release or a later release number. If you specify an earlier release level, the parameter is not accepted by macro processing, and an error message is issued at assembly time. If you specify a parameter with an incompatible release level, the parameter will not be accepted by macro processing. An error message is issued at assembly time. For the parameters that are valid for RELEASE=1.6 and later, see Table 9 on page 254. The default is RELEASE=1.6.

When you specify the RELEASE keyword, checking is done at assembly time. Compatibility between the list and execute forms of the RACINIT macro will be validated at execution time if you specify the CHECK subparameter on the execute form of the macro.

The size of the list form expansion must be large enough to accommodate all parameters defined by the RELEASE keyword on the execute form of the macro. Otherwise, when CHECK processing is requested, the execute form of the macro is not done, and a return code of X'64' is returned.

## **RACLIST: Build In-Storage Profiles**

RACLIST is used to build in-storage profiles for RACF-defined resources. RACLIST processes only those resources described by class descriptors. The primary advantage of using the RACLIST macro is to use the resource-grouping function and to improve resource-authorization-checking performance.

You can use the RACLIST macro only in the RACF service machine (for example, from an installation exit). You cannot use the RACLIST macro from a user's machine.

#### Note:

- 1. Only callers in 24-bit addressing mode can issue this macro. Callers executing in 31-bit addressing mode who want to use the RACLIST function can code the RACROUTE macro.
- 2. You can use the RACLIST macro only in the RACF service machine (for example, from an installation exit). You cannot use the RACLIST macro from a user's machine.

## **RACLIST (Standard Form)**

The standard form of the RACLIST macro is written as follows: пате name: Symbol. Begin name in column 1. One or more blanks must precede RACLIST. RACLIST One or more blanks must follow RACLIST. CLASS='class name' class name: 1-to 8-character class name CLASS=class name addr class name addr: A-type address or register (2) - (12) *list addr*: A-type address or register (2) - (12) ,LIST=list addr acee addr: A-type address or register (2) - (12). ,ACEE=acee addr ,INSTLN=parm list addr *parm list addr*: A-type address or register (2) - (12). ,APPL='applname' applname: 1- to 8-character name ,APPL=applname addr applname addr: A-type address or register (2) - (12).

#### **Default:** ENVIR=CREATE

,ENVIR=CREATE ,ENVIR=DELETE

,OWNER=YES

,OWNER=NO

Default: OWNER=NO

,RELEASE=number

*number*: 1.8.1, 1.8, 1.7, or 1.6 **Default:** RELEASE=1.6

The parameters are explained as follows:

#### CLASS='class name'

#### CLASS=class name addr

specifies that RACLIST is to build an in-storage profile for the resources of the specified class. If an address is specified, the address must point to an 8-byte field containing the class name, left-justified and padded with blanks if necessary. The class name must be defined by a class descriptor; if not, the class is not considered to be defined.

#### ,LIST=addr

specifies the address of a list of resource names for which RACLIST is to build the in-storage profiles. The list consists of a 2-byte field containing the number of the names in the list, followed by one or more variable-length names. Each name consists of a 1-byte length field, which is the length of the name, followed by the name. A zero in the 2-byte field causes the operand to be omitted. If LIST= is omitted, in-storage profiles are built for all the profiles defined to RACF in the given class as well as each member for a resource grouping associated with the specified class.

**Note:** This operand can be specified only with ENVIR=CREATE. If ENVIR=DELETE is specified, the RACLIST macro issues a return code of 18.

#### ,ACEE=acee addr

specifies the address of the ACEE. The ACEE points to the in-storage profiles. If an ACEE is not specified, RACF uses the TASK ACEE pointer in the extended TCB called the TCBSENV. Otherwise, or if the TASK ACEE pointer is zero, RACF uses the main ACEE to obtain the list of the in-storage profiles. The main ACEE is pointed to by the ASXBSENV field of the address-space extension block. If an ACEE is not specified and there is no main ACEE, the in-storage profiles are not constructed.

#### ,INSTLN=parm list addr

specifies the address of an area that contains parameter information for the RACLIST installation exit. The address is passed to the installation exit when the RACLIST routine gives control to the exit. An application or an installation program can use the INSTLN parameter to pass information to the RACLIST installation exit.

#### ,APPL='applname'

#### ,APPL=applname addr

specifies the name of the application requesting the authorization checking. This information is not used for the authorization-checking process but is made available to the installation exit or exits. If an address is specified, it should point to an 8-byte area containing the application name, left justified and padded with blanks if necessary.

#### ,ENVIR=CREATE ,ENVIR=DELETE

specifies the action to be performed by the RACLIST macro.

CREATE: In-storage profiles for the specified class are to be built. The RACLIST function issues a return code of 18, if an in-storage list currently exists for the specified class.

DELETE: The in-storage profiles for the specified class are to be freed. If class is not specified, the in-storage profiles for all classes are freed.

**Note:** It is the responsibility of the user issuing the RACLIST macro to assure that no multitasking that results in the issuing of a RACHECK, FRACHECK, RACINIT, or RACLIST macro occurs at the same time that the RACLIST occurs.

#### ,OWNER=YES

#### ,OWNER=NO

specifies that the resource owner is to be placed in the profile access list with the ALTER authority. If the OWNER= operand is omitted, the default is NO.

#### ,RELEASE=<u>1.6</u>|1.7|1.8|1.8.1

specifies the RACF release level of the parameter list to be generated by this macro.

To use the parameters associated with a release, you must specify the number of that release or a later release number. If you specify an earlier release level, the parameter is not accepted by macro processing, and an error message is issued at assembly time.

For the parameters that are valid for RELEASE=1.6 and later, see Table 10 on page 263.

#### Parameters for RELEASE=1.6 through 1.8.1

The RELEASE values for which a specific parameter is valid are marked with an X.

Parameter	RELEASE=1.6	RELEASE=1.7	RELEASE=1.8 or 1.8.1
ACEE=	Х	Х	Х
APPL=	Х	Х	Х
CLASS=	Х	X	Х
ENVIR=	Х	Х	Х
INSTLN=	Х	Х	Х
LIST=	Х	X	Х
OWNER=	Х	Х	Х
RELEASE=	Х	Х	Х

Table 10. RACLIST Parameters for RELEASE=1.6 through 1.8.1

#### **Return Codes and Reason Codes**

If the return codes and reason codes you are receiving are not discussed in this macro, refer to <u>"Return</u> Codes and Reason Codes" on page 131.

When control is returned, register 15 contains one of the following return codes, and register 0 may contain a reason code.

#### Hexadecimal Code

Meaning

#### 00

RACLIST function completed successfully.

0

Delete request successful. Create request successful and profiles were listed.

4

Create request successful but no profiles were listed.

#### 04

Unable to perform the requested function. Register 0 contains additional codes as follows:

0

Unable to establish an ESTAE environment.

1

The function code (the third byte of the parameter list) does not represent a valid function. 01 represents the RACF manager; 02 represents the RACLIST macro.

#### 08

The specified class is not defined to RACF.

0C

An error was encountered during RACLIST processing.

10

RACF or the resource class is not active, or both.

#### 14

RACLIST installation exit error occurred.

#### 18

Parameter-list error.

1C

RACF is not installed, or an insufficient level of RACF is installed.

64

Indicates that the CHECK subparameter of the RELEASE keyword was specified on the execute form of the RACLIST macro; however, the list form of the macro does not have the proper RELEASE parameter. Macro processing terminates.

**Note:** If the resource class specified by the CLASS= operand is inactive, RACLIST does not build the in-storage profiles and a code of OC is returned. If the resource-group class is not active, RACLIST builds an in-storage profile but only from the individual resource profiles; resource-group profiles are ignored.

#### Example 1

**Operation:** Use the standard form of the macro to build in-storage profiles for all the profiles in the DASDVOL class and chain them off the ACEE whose address is pointed to by ACEEADDR.

RACLIST CLASS='DASDVOL', ACEE=ACEEADDR, ENVIR=CREATE

#### Example 2

**Operation:** Use the standard form of the macro to build in-storage profiles for all the profiles whose names are in a list named PROFLIST and DASDVOL class. Chain them from the task ACEE or address space ACEE.

```
RACLIST CLASS='DASDVOL',LIST=PROFLIST,ENVIR=CREATE
PROFLIST
          DS
                0CL35
PROFNUM
           DC
                XL2'0005'
PR0F1
           DC
                AL1(6),CL6'DASD01'
                AL1(6),CL6'DASD02'
           DC
PR0F2
                AL1(5),CL5'DASDA'
AL1(5),CL5'DASDB'
PR0F3
           DC
PR0F4
           DC
                AL1(6), CL6'MYDASD'
PR0F5
           DC
```

#### Example 3

**Operation:** Use the standard form of the macro to delete the in-storage profiles for the DASDVOL class.

RACLIST CLASS=DASDVOL,ENVIR=DELETE

## **RACLIST (List Form)**

The list form of the RACLIST macro is written as follows:			
пате	name: Symbol. Begin name in column 1.		
RACLIST	One or more blanks must precede RACLIST.		
<b>ц</b>	One or more blanks must follow RACLIST.		
CLASS='class name'	class name: 1- to 8-character class name		
CLASS=class name addr	class name addr: A-type address		
,LIST=list addr	<i>list addr</i> : A-type address		
,ACEE=acee addr	acee addr: A-type address.		
,INSTLN=parm list addr	parm list addr: A-type address.		
,APPL='applname'	applname: 1- to 8-character name		
,APPL=applname addr	applname addr: A-type address		
,ENVIR=CREATE			
,ENVIR=DELETE	Default: ENVIR=CREATE		
,OWNER=YES ,OWNER=NO	Default: OWNER=NO		
,			
,RELEASE=number	<i>number</i> : 1.8.1, 1.8, 1.7, or 1.6 <b>Default:</b> RELEASE=1.6		

,MF=L

The parameters are explained under the standard form of the RACLIST macro with the following exception:

#### ,MF=L

specifies the list form of the RACLIST macro instruction.

## **RACLIST (Execute Form)**

The execute form of the RACLIST macro is written as follows:		
пате	name: Symbol. Begin name in column 1.	
L. RACLIST	One or more blanks must precede RACLIST.	
L	One or more blanks must follow RACLIST.	
CLASS=class name addr	<i>class name addr</i> : Rx-type address or register (2) - (12).	
,LIST=list addr	<i>list addr</i> : Rx-type address or register (2) - (12).	
,1101-1151 4441		
,ACEE=acee addr	acee addr: Rx-type address or register (2) - (12).	
,INSTLN=parm list addr	parm list addr: Rx-type address or register (2) - (12).	
,insten-parities addi		
,APPL=appIname addr	applname addr: Rx-type address or register (2) - (12).	
,ENVIR=CREATE ,ENVIR=DELETE		
,OWNER=YES ,OWNER=NO		
, et ment me		

,RELEASE=numbernumber: See Standard Form,RELEASE=(,CHECK)Default: RELEASE=1.6,RELEASE=(number,CHECK)

,MF=(E,,*ctrl addr*)

ctrl addr: Rx-type address or register (2) - (12).

The parameters are explained under the standard form of the RACLIST macro with the following exceptions:

#### ,MF=(E,ctrl addr)

specifies the execute form of the RACLIST macro instruction, using a remote, control-program parameter list.

#### ,RELEASE=*number* ,RELEASE=(.CHECK)

#### ,RELEASE=(number,CHECK)

specifies the RACF release level of the parameter list to be generated by this macro.

To use the parameters associated with a release, you must specify the number of that release or a later release number. If you specify an earlier release level, the parameter is not accepted by macro processing, and an error is issued at assembly time. For the parameters that are valid for RELEASE=1.6 and later, see Table 10 on page 263.

The default is RELEASE=1.6. When you specify the RELEASE keyword, checking is done at assembly time. Compatibility between the list and execute forms of the RACLIST macro will be validated at execution time if you specify the CHECK subparameter on the execute form of the macro.

The size of the list form expansion must be large enough to accommodate all parameters defined by the RELEASE keyword on the execute form of the macro. Otherwise, when CHECK processing is requested, the execute form of the macro is not done, and a return code of X'64' is returned.

# Limited Function RACROUTE on z/VM (RACROUTE REQUEST=AUTH with RELEASE=1.8.2 specified)

#### Note:

The limited-function RACROUTE macro for z/VM described in this section is only invoked when RELEASE=1.8.2 is specified on a RACROUTE invocation. To use the full-function RACROUTE macro on z/VM, you must specify RELEASE=1.9 or later. To use the full-function RACROUTE, see <u>"RACROUTE:</u> Router Interface" on page 8. Even with the RACF 1.9 (or later) product installed, RELEASE=1.8.2 can still be specified to invoke limited-function RACROUTE.

With Release 1.8.2 on z/VM, you can use the RACROUTE macro instruction, REQUEST=AUTH, which allows a virtual machine to invoke authorization checking on RACF-defined general resources. The other request types supported on z/OS RACROUTE are not supported on z/VM RACROUTE when RELEASE=1.8.2 is specified.

RACROUTE on z/VM supports both standard authorization checking and third-party authorization checking. Third-party RACROUTE REQUEST=AUTH allows you to do authorization checking on behalf of another user. See "Example 1" on page 270.

To perform a standard RACROUTE REQUEST=AUTH, an invoker needs only a CP privilege class of G; however, to invoke the RACROUTE to perform a third-party RACROUTE REQUEST=AUTH, an invoker must have a CP Privilege Class of A, B, C, D, E, or F. For instance, a resource manager such as a tape-management system could employ the third-party RACROUTE REQUEST=AUTH to determine whether a specific user is authorized to the RACF-protected resources that the tape-management system controls. However, for that manager to issue a third-party RACROUTE REQUEST=AUTH, it must run in a privileged machine.

**Note:** In addition to the CP privilege class requirements described, the caller of limited-function RACROUTE must have a least READ authority to the ICHCONN profile in the FACILITY class.

To indicate whether the invoker or the user ID passed by the invoker has the authority to access a resource, the RACF service machine issues a a RACROUTE REQUEST=AUTH and sends the return code to the invoker.

RACROUTE only processes requests in the general-resource classes; for example, VMMDISK, VMCMD, FACILITY, and TAPEVOL. The maximum entity name length is 39. RACROUTE does not process requests in the DATASET class.

**Note:** Various RACF functions invoked by RACROUTE require that you specify the CLASS parameter, and that the specified CLASS be active. With few exceptions, for the IBM-supplied portion of the table, the class specified on the CLASS parameter **must** be active for the RACROUTE macro to invoke RACF. In the case of the installation-supplied portion of the table, there are no exceptions; the class specified on the CLASS parameter **must** be active for the RACROUTE macro to invoke RACF.

## **RACROUTE on z/VM (Standard Form)**

пате	name: Symbol. Begin name in column 1.
L RACROUTE	One or more blanks must precede RACROUTE.
<u>ц</u>	One or more blanks must follow RACROUTE.
REQUEST=AUTH	REQUEST is a required keyword for z/VM expansion.
,WORKA=work area addr	work area addr: A-type address or register (2) - (12).
RELATED=value	value: Any valid macro keyword specified
,USERID=ʻuserid' ,USERID=userid addr	<i>userid</i> : 1- to 8-character user ID <i>userid addr</i> : A-type address or register (2) - (12)
,MF=S	Generates the standard form of the macro
,ENTITY=(resource name addr)	resource name addr: A-type address or register (2) - (12)
,ATTR=READ ,ATTR=UPDATE ,ATTR=CONTROL ,ATTR=ALTER	Default: READ
,ATTR=register	Register (2) - (12)
,CLASS='class name'	class name: 1- to 8-character class name

,CLASS=class name addr class name address: A-type address or register (2) - (12)

,RELEASE=number 1.8.2 allows z/VM expansion.

The parameters are explained as follows:

#### **REQUEST=AUTH**

specifies that an authorization request is to be performed.

#### ,WORKA=work area addr

specifies the address of a 64-byte work area used by the macro to build the diagnosis parameter list. The storage where the RACROUTE macro builds the parameter list must be:

- Not Read-protected
- Doubleword-aligned
- Contained within a page.

#### ,RELATED=value

specifies information used to self-document macro instructions by relating functions or services to corresponding functions or services. The format and contents of the information specified is at the discretion of the user, and can be any valid coding value.

#### ,USERID='userid'

#### ,USERID=userid addr

specifies the user ID that RACF uses to perform third-party authorization checks. If USERID is specified when the caller invokes RACROUTE on z/VM, RACF performs authorization checking on the ACEE of the USERID. If USERID is not specified, RACF performs authorization checking on the ACEE of the issuer of RACROUTE.

#### ,MF=S

specifies the standard form of the macro.

#### ,ENTITY=(resource name addr)

specifies that RACF authorization checking is to be performed for the resource whose name is pointed to by the specified address. The resource name is a 6-byte volume serial number for CLASS='DASDVOL' or CLASS='TAPEVOL'. The length of all other resource names is determined from the class-descriptor tables. The name must be left-justified and padded with blanks. The actual resource-name length is determined by the class-descriptor table.

#### ,ATTR=

#### ,ATTR=reg

specifies the access authority of the user or group permitted access to the resource for which RACF authorization checking is to be performed:

#### READ

RACF user or group can open the resource only to read.

#### UPDATE

RACF user or group can open the resource to write or read.

#### CONTROL

For VSAM data sets, RACF user or group has authority equivalent to the VSAM control password. For non-VSAM data sets and other resources, RACF user or group has UPDATE authority.

#### ALTER

RACF user or group has total control over the resource.

If a register is specified, the register must contain one of the following codes in the low-order byte of the register:

X'02' READ X'04' UPDATE X'08' CONTROL X'80' ALTER.

#### ,CLASS='class name'

#### ,CLASS=class name addr

specifies that RACF authorization checking is to be performed for a resource of the specified class. If an address is specified, the address must point to a 1-byte field indicating the length of the class name, followed by the class name.

#### ,RELEASE=1.8.2

specifies the release number. To use the limited-function RACROUTE in the z/VM environment, you must specify Release=1.8.2. To use the full-function RACROUTE macro on z/VM, specify RELEASE=1.9 or later. To use the full-function RACROUTE, see "RACROUTE: Router Interface" on page 8.

#### **Return Codes and Reason Codes**

When you receive control back after the execution of the RACROUTE macro, register 15 contains the return code (such as 0, 4, 8) from RACROUTE. In addition, the first two words of the RACROUTE parameter list contain the RACF return code and reason code, respectively. You can map the parameter list using the ICHSAFP macro, based on the address of your MF=L form of RACROUTE.

When control is returned, register 15 contains one of the following return codes. These same codes will also be in the return code field (SAFPRRET) in the RACROUTE parameter list.

#### **Hexadecimal Code**

Meaning

#### 00

The authorization request is allowed.

#### 04

The authorization request is deferred.

#### **0**8

The authorization request has failed or RACF is not available.

#### **0C**

The parameter list length is incorrect.

#### 282

The ATTR or class name is incorrect.

**Note:** The RACROUTE support in the z/VM environment does not return the RACF reason code. Therefore, both the reason code field in the RACROUTE parameter list and register 0 are set to zero when control is returned.

#### Example 1

**Operation:** A CP-privileged resource manager invokes the RACROUTE (REQUEST=AUTH) as a third-party RACHECK to determine whether z/VM user SUE is RACF-authorized to access another user's (TOM's) 191 minidisk.

RACROUTE	REQUEST=AUTH,CLASS=C RELEASE=1.8.2,MF=S,W USERID=VMUSER	LASSNL,ENTITY=ENTITYNA, ORKA=WORK,ATTR=READ,	X X
•			
•			
ENTITYNA	DC CL39'TOM.191'	* Entity	
CLASSNL	DC XL1'07'	* Class name length	
CLASSN	DC CL8'VMMDISK'	* Class name	
VMUSER	DC CL8'SUE'	* Requesting z/VM user ID	
VHOSEN	DS OD	* Ensure double word alignm	ont
WORK	DS CL64	* Storage for macro expansi	on

## **RACROUTE on z/VM (List Form)**

CRUUTE ON Z/VM (LIST FORM)		
On the LIST form of the macro invocation, do not specify registration of the keywords. The LIST form is written as follows:		
name	<i>name</i> : Symbol. Begin <i>name</i> in column 1.	
RACROUTE	One or more blanks must precede RACROUTE.	
	One or more blanks must follow RACROUTE.	
REQUEST=AUTH	REQUEST is a required keyword for z/VM expansion.	
,WORKA=work area addr	work area addr: A-type address	
,RELATED=value	<i>value</i> : Any valid macro keyword specified	
,USERID=userid addr	userid addr: A-type address	
,MF=L	Generates the list form of the macro	
,ENTITY=(resource name address)	resource name addr: A-type address	
,ATTR=READ	Default: READ	
,ATTR=UPDATE ,ATTR=CONTROL ,ATTR=ALTER		
,CLASS='class name'	class name: 1- to 8-character class name	
,CLASS=class name addr	class name addr: A-type address	
,RELEASE=number	1.8.2 allows z/VM expansion.	

The parameters are explained under the standard form of the RACROUTE macro with the following exception:

### ,MF=L

specifies the list form of the RACROUTE macro instruction.

## **RACROUTE on z/VM (Execute Form)**

The execute form of the RACROUTE macro updates the list form of the macro, builds the diagnose RACROUTE parameter list in the work area, and issues the diagnose to invoke RACF services. It is written as follows:

name	<i>name</i> : Symbol. Begin <i>name</i> in column 1.
RACROUTE	One or more blanks must precede RACROUTE.
L.	One or more blanks must follow RACROUTE.
REQUEST=AUTH	REQUEST is a required keyword for z/VM expansion.
,WORKA=work area addr	work area addr: Rx-type address or register (2) - (12).
,RELATED=value	value: Any valid macro keyword specified
,USERID=userid addr	userid addr: Rx-type address or register (2) - (12)
,MF=(E,ctrl addr)	<i>addr</i> : Rx-type address or register (2) - (12)
,ENTITY=(resource name addr)	resource name addr: Rx-type address or register (2) - (12)
,ATTR=READ ,ATTR=UPDATE ,ATTR=CONTROL ,ATTR=ALTER	
,ATTR=reg	<i>reg</i> : Register (2) - (12)
,CLASS=class name addr	class name address: Rx-type address or register (2) - (12)
,RELEASE=number	1.8.2 allows z/VM expansion.

The parameters are explained under the standard form of the RACROUTE macro with the following exception:

#### ,MF=(E,ctrl addr)

specifies the execute form of the RACROUTE macro instruction.

# **RACROUTE: SAF Router Interface**

The RACROUTE macro is used to invoke the system-authorization-facility (SAF) router. Depending on how your installation has written the SAF router exit and on whether RACF is present, the SAF router directs control to the RACF router. If RACF is active, the RACF router invokes RACF.

**Note:** Various RACF functions invoked by RACROUTE require that you specify the CLASS parameter, and that the specified CLASS be active. With few exceptions, for the IBM-supplied portion of the table, the class specified on the CLASS parameter **must** be active for the RACF router to invoke RACF. In the case of the installation-supplied portion of the table, there are no exceptions; the class specified on the CLASS parameter **must** be active for the RACF.

You can use RACROUTE to access the functions that are provided by the following RACF macros: RACDEF, RACINIT, RACXTRT, RACLIST, RACHECK, and FRACHECK. In coding the RACROUTE macro to access a particular RACF macro function, you must also use the necessary parameters from that macro on the RACROUTE macro instruction. For example, if you code RACROUTE to access the RACHECK function, you must code REQUEST=AUTH as well as any other required and optional parameters you need from the RACHECK macro. RACROUTE validates that only the parameters applicable to the RACHECK macro have been coded.

## Note:

- 1. For RACF Version 1 Release 6 and earlier, all parameters and parameter lists must reside below 16MB.
- 2. For RACF Version 1 Release 7 and later: If a caller is executing in 24-bit addressing mode, all parameters and parameter lists are assumed to reside below 16MB. If a caller, however, is executing in 31-bit addressing mode and is calling RACF using the RACROUTE macro instruction, RACF will assumes that all parameters and parameter lists may reside above 16MB (that is, that all parameter addresses are true 31-bit addresses).

All parameter lists generated by the RACROUTE macro are in a format that allows compiled code to be moved above 16MB without recompilation.

This 31-bit support is available only when RACF is called using RACROUTE, FRACHECK, or RACSTAT. Any caller that uses RACINIT, RACDEF, RACLIST or RACHECK must be in 24-bit addressing mode only. RACF does not support those callers in 31-bit mode.

3. **On z/VM**, the RACROUTE macro described in this section can only be invoked from within the RACF service machine (for example, from an installation exit).

# **RACSTAT: RACF Status**

The RACSTAT macro is used to determine whether RACF is active, and, optionally, determine whether RACF protection is in effect for a given resource class. The RACSTAT macro can also be used to determine whether a resource-class name is defined to RACF.

RACSTAT is a branch-entered service that uses standard linkage conventions.

**On z/VM,** you can use the RACSTAT macro only in the RACF service machine (for example, from an installation exit). You cannot use the RACSTAT macro from a user's machine.

**Note:** For RACF release 1.6 and prior releases, only callers in 24-bit addressing mode can issue this macro.

# **RACSTAT (Standard Form)**

The standard form of the RACSTAT macro is written as follows:

пате

name: Symbol. Begin name in column 1.

One or more blanks must precede RACSTAT.

### RACSTAT

One or more blanks must follow RACSTAT.

,CLASS='class name' ,CLASS=class name addr	<i>class name</i> : 1- to 8-character class name <i>class name addr</i> : A-type address or register (2) - (12)
,ENTRY=entry addr	entry addr: A-type address or register (2) - (12)
,RELEASE=number	number: 1.8.1, 1.8, 1.7, or 1.6 <b>Default:</b> RELEASE=1.6

The parameters are explained as follows:

#### ,CLASS='class name'

#### ,CLASS=class name addr

specifies the class name for which RACF authorization checking is performed. The name can be explicitly defined on the macro by enclosing the name in quotes. If specified, the address must point to an 8-byte field containing the class name, left-justified and padded with blanks if necessary. If CLASS= is omitted, the status of RACF is returned.

The class name specified must be a general resource defined to RACF in the class-descriptor table. For information on the IBM-supplied classes, see "IBM-Supplied Class Descriptor Table Entries" in *z/VM: RACF Security Server Macros and Interfaces*.

**Note:** The classes DATASET, USER, and GROUP are not in the class-descriptor table.

### ,ENTRY=entry addr

specifies the address of a 4-byte area that is set to the address of the specified class in the classdescriptor table. This operand is ignored when the CLASS= operand is omitted.

### ,RELEASE=number

specifies the RACF release level of the parameter list to be generated by this macro.

Certain parameters can be specified only with particular releases. If you specify a parameter with an incompatible release level, the parameter is not accepted by the macro processing. An error message is issued at assembly time. For the parameters that are valid for RELEASE=1.6 and later, see <u>Table 11</u> on page 274. When you specify the RELEASE keyword, checking is done at assembly time.

The default is RELEASE=1.6.

## Parameters for RELEASE=1.6 through 1.8.1

The RELEASE values for which a specific parameter is valid are marked with an 'X'.

Table 11. RACSTAT Parameters for RELEASE=1.6 through 1.8.1

Parameter	RELEASE=1.6	RELEASE=1.7	RELEASE=1.8 or 1.8.1
CLASS=	Х	Х	Х
ENTRY=	Х	Х	Х

Table 11. RACSTAT Parameters	for RELEASE=1.6 through 1.8.1 (continued)

Parameter	RELEASE=1.6	RELEASE=1.7	RELEASE=1.8 or 1.8.1
RELEASE=	Х	Х	X

## **Return Codes**

If the return codes and reason codes you are receiving are not discussed in this macro, refer to <u>"Return</u> Codes and Reason Codes" on page 140.

When control is returned, register 15 contains one of the following return codes:

#### Hexadecimal Code Meaning

mean

## 00

RACF is active and, if CLASS= was specified, the class is active.

04

RACF is active; the class is inactive.

## 08

RACF is active; the class is not defined to RACF.

**0C** 

RACF is inactive and, if CLASS= was specified, the class is active.

10

RACF is inactive; the class is inactive.

## 14

RACF is inactive; the class is not defined to RACF.

18

RACF is not installed or an insufficient level of RACF is installed.

64

Indicates that the CHECK subparameter of the RELEASE keyword was specified on the execute form of the RACSTAT macro; however, the list form of the macro does not have the proper RELEASE parameter. Macro processing terminates.

**Note:** The class-descriptor entry for the specified class is returned to the caller (in the 4-byte area addressed by the entry address), for return codes 00, 04, 0C, and 10.

## Example 1

**Operation:** Determine whether the DASDVOL class is active and retrieve the address of its class descriptor. A fullword, CDADDR, contains the class-descriptor address.

RACSTAT CLASS='DASDVOL', ENTRY=CDADDR

# **RACSTAT (List Form)**

The list form of the RACSTAT macro instruction is written as follows:

пате

\_\_\_\_

name: Symbol. Begin name in column 1.

One or more blanks must precede RACSTAT.

RACSTAT

,CLASS='class name'	class name: 1- to 8-character class name
,CLASS=class name addr	class name addr: A-type address.
,ENTRY=entry addr	entry addr: A-type address.
,RELEASE=number	number: 1.8.1, 1.8, 1.7, or 1.6 Default: RELEASE=1.6

MF=L

The parameters are explained under the standard form of the RACSTAT macro with the following exception:

One or more blanks must follow RACSTAT.

### MF=L

specifies the list form of the RACSTAT macro.

# **RACSTAT (Execute Form)**

The execute form of the RACSTAT macro is written as follows:			
пате	name: Symbol. Begin name in column 1.		
RACSTAT	One or more blanks must precede RACSTAT.		
L.	One or more blanks must follow RACSTAT.		
,CLASS=class name addr	class name addr: Rx-type address or register (2) - (12).		
,ENTRY=entry addr	entry addr: Rx-type address or register (2) - (12).		
,RELEASE=number	number: 1.8.1, 1.8, 1.7, 1.6		
,RELEASE=(,CHECK)	Default: RELEASE=1.6		
,RELEASE=(number,CHECK)			
MF=(E, <i>ctrl addr</i> )	<i>ctrl addr</i> : Rx-type address or register (1) - (12).		

The parameters are explained under the standard form of the RACSTAT macro with the following exceptions:

## MF=(E,ctrl addr)

specifies the execute form of the RACSTAT macro, using a remote, control-program parameter list.

## ,RELEASE=number ,RELEASE=(,CHECK) ,RELEASE=(number,CHECK)

specifies the RACF release level of the parameter list to be generated by this macro.

Certain parameters can be specified only with particular releases. If you specify a parameter with an incompatible release level, the parameter is not accepted by the macro processing. An error message is issued at assembly time. For the parameters that are valid for RELEASE=1.6 and later, see <u>Table 11</u> on page 274. When you specify the RELEASE keyword, checking is done at assembly time.

Compatibility between the list and execute forms of the RACSTAT macro will be validated at execution time if you specify the CHECK subparameter on the execute form of the macro.

The size of the list form expansion must be large enough to accommodate all parameters defined by the RELEASE keyword on the execute form of the macro. Otherwise, when CHECK processing is requested, the execute form of the macro is not done, and a return code of X'64' is returned.

The default is RELEASE=1.6.

# **RACXTRT Macro**

**Note: On z/VM,** you can use the RACXTRT macro only in the RACF service machine (for example, from an installation exit). You cannot use the RACXTRT macro from a user's machine.

The RACXTRT macro is used to retrieve or replace certain specified fields from a RACF profile or to encode certain clear-text (readable) data.

### Note:

- 1. Encoding, replacement, and extraction are mutually exclusive.
- 2. Only callers in 24-bit addressing mode can issue this macro. Callers executing in 31-bit addressing mode who want to use the RACXTRT function can code the RACROUTE macro.

The following RACXTRT functions are programming interfaces:

- Retrieving or updating fields in any other product segment in the user, group and resource profiles.
- Retrieving or updating the following installation-reserved fields:
  - USERDATA
  - USRCNT
  - USRDATA
  - USRFLG
  - USRNM
- Retrieving the current or a specified user's default group or password.

The following RACXTRT function is part of the programming interface but is **not** recommended for use because no additional enhancements will be made to this macro.

• Retrieving or updating fields in the base segment of a user, resource, or group profile.

The standard form of the RACXTRT macro is written as follows:

пате	<i>name</i> : Symbol. Begin <i>name</i> in column 1.

One or more blanks must precede RACXTRT.

RACXTRT

One or more blanks must follow RACXTRT.

## TYPE=EXTRACT TYPE=EXTRACTN TYPE=REPLACE TYPE=ENCRYPT

,ENTITY=profile name addr	profile name addr: A-type address, or register (2) - (12)
,RELEASE=number	number: 1.6, 1.7, 1.8, or 1.8.1 <b>Default:</b> RELEASE=1.6
,ACEE=acee-address	acee: A-type address, or register (2) - (12)
,VOLSER=volser-address	<i>vol address</i> : A-type address, or register (2) - (12)
,GENERIC=ASIS ,GENERIC=YES	Default: ASIS
,FLDACC=YES ,FLDACC=NO	Default: NO
If TYPE=EXTRACT or EXTRACTN is specified:	
,SUBPOOL=subpool number	subpool number: Decimal digit, 0-255 <b>Default:</b> SUBPOOL=229
,DERIVE='YES'	See explanation of keyword. <b>Default:</b> Normal processing
,CLASS='class name' ,CLASS=class name addr	<i>class name</i> : 1- to 8-character class name <i>class name addr</i> : A-type address or register (2) - (12) <b>Default:</b> 'USER'
,SEGMENT='segment name' ,SEGMENT=segment name addr	segment name: 1- to 8-character name segment name addr: A-type address or register (2) - (12)

,FIELDS=field addr	field addr: A-type address or register (2) - (12)
If TYPE=REPLACE is specified:	
,CLASS='class name'	class name: 1- to 8-character class name
,CLASS=class name addr	<i>class name addr</i> : A-type address or Register (2) - (12) <b>Default</b> : 'USER'
,SEGMENT='segment name'	segment name: 1- to 8-character name
,SEGMENT=segment name addr	segment name addr: A-type address or register (2) - (12)
,FIELDS <i>=field</i> addr	field addr: A-type address or register (2) - (12)
,SEGDATA=segment data addr	segment data addr: A-type address or register (2) - (12)
If TYPE=ENCRYPT is specified:	
,ENCRYPT=(data address,DES)	data address: A-type address or register (2) - (12)
,ENCRYPT=(data address,HASH) ,ENCRYPT=(data address,INST)	

**Note:** If TYPE=ENCRYPT is specified, the only other allowable parameters are ENTITY, RELEASE, ENCRYPT, with ENCRYPT being required.

The parameters are explained as follows:

### TYPE=EXTRACT

specifies the function to be performed by the extract function routine.

With Release 1.8 and later, RACXTRT can provide additional function: it can extract information from any field in any profile. See <u>Appendix B</u>, "RACF Database Templates," on page 293 for a definition of the type and name of each field in each profile. If you specify EXTRACT, the macro extracts information from the profile determined by the ENTITY and CLASS keywords. Specifically, RACF extracts the fields specified in the FIELDS keyword from the segment specified by the SEGMENT keyword. If you do not specify ENTITY, RACF retrieves the desired information from the current user's profile.

To use TYPE=EXTRACT to extract field information from a profile, you must specify Release=1.8 or later.

Note: If you specify TYPE=EXTRACT, do not specify ENCRYPT.

Upon return, register 1 contains the address of a result area that begins with a fullword containing the area's subpool number and length. It is your responsibility to issue a FREEMAIN to release the area after you are through using it.

The fields in the result area are in the order below:

Offset (Dec)	Data	Length (Dec)
0	Subpool of area	1
1	Length of area	3
4	Offset to start of optional field to contain segment data	2
6	Flag	1
7	Reserved	17
24	Specified or current user's user ID, if CLASS=USER	8
32	Specified user's default connect group or current user's current connect group, if CLASS=USER	8

In general, RACF returns field data in the order it was specified, with a 4-byte length field preceding each profile field. For example, if you are extracting a single field, you receive a 4-byte length field that contains the length of the field that follows. If the requested field is a variable length field, there is no additional length byte.

```
+ 4 bytes (length of data) | data |
```

If you are extracting a combination field (representing one or more fields), you receive:

- A 4-byte length field that contains the combined length of all the fields that follow
- A combination field made up of 4-byte length fields followed by their respective individual data fields.

```
Total length of combination field |
4 bytes (length of data1) | data1 |
4 bytes (length of data2) | data2 |
```

If you are extracting a single field within a repeat group, you receive:

- A 4-byte length field that contains the combined length of all the fields that follow.
- A 4-byte length field that indicates the length of the specified field in the first occurrence of the repeat group. This is followed by a 4-byte length field that indicates the length of the specified field in the second occurrence of the repeat group. The pattern repeats until all the occurrences of the repeat group are accounted for.

++   Total length of all the following fields   ++
4 bytes (length of data1)   data1   < Field from first occurence of
4 bytes (length of data2)   data2   < Field from next occurence of
++ repeat group

If you are extracting a combination field (representing one or more fields) within a repeat group, you receive:

- A 4-byte length field that contains the combined length of all the fields that follow.
- A combination field consisting of a 4-byte length field indicating the length of the individual data field that follows it, followed by the next 4-byte length field indicating the length of the next individual data

field. The pattern repeats until all the individual fields that make up the combination field are accounted for. At the next occurrence of the repeat group the pattern begins again.

Specifying the name of a repeat-group count field retrieves only the 4-byte length followed by the 4-byte repeat group count.

When a field to be extracted is empty, the following results:

- For fixed-length fields, RACF returns the default as specified by the template definitions. The default for flag fields is X'00'. The default for fixed-length fields in the base segment of the profile in binary ones. The default for fixed-length fields in other segments is binary zeros.
- For variable-length fields, RACF returns a length of zero and no data.

If CLASS=USER, when you specify EXTRACT, the macro extracts the user ID, connect group and, optionally, the encoded password from the user profile.

#### **TYPE=EXTRACTN**

specifies the function to be performed by the EXTRACT function routine.

Note: If you specify TYPE=EXTRACTN, do not specify ENCRYPT=.

Upon return, register 1 contains the address of a result area that begins with a fullword containing the area's subpool number and length. To see the format of the result area, see the explanation of TYPE=EXTRACT, above. At offset 6 in the result area, there is a flag. If the flag has a X'80', the name returned is generic.

If you specify EXTRACTN, the macro extracts information from the profile that follows the profile determined by the ENTITY and CLASS keywords. From that next profile, RACF extracts the fields specified in the FIELDS keyword from the segment specified by the SEGMENT keyword. In addition, RACF returns the name of the profile from which it extracted the data.

### **TYPE=REPLACE**

specifies the function to be performed by the EXTRACT function routine.

Note: If you specify TYPE=REPLACE, do not specify ENCRYPT=.

Use of the REPLACE option to update a profile requires a thorough knowledge of the interrelationships of fields within a profile and of the potential relationships between profiles. For instance, if you use RACXTRT to update a password, you should also update the password change date and password-history information.

If you specify TYPE=REPLACE, RACF takes the information in the fields specified in the FIELDS parameter and pointed to by SEGDATA, and places that information in the designated SEGMENT. (The SEGMENT is within the profile determined by the ENTITY and CLASS keywords.) If you specify TYPE=REPLACE, you must specify FIELDS, SEGDATA=, and RELEASE=1.8 or later. If you want to replace a segment other than the base segment, you must specify the SEGMENT keyword with the segment you want. If you do not specify SEGMENT, the segment defaults to the base segment.

With 1.8 and later, if you want to create a TSO segment, you can do so by specifying the RACXTRT macro in the following way:

TYPE=REPLACE SEGMENT=TS0

#### ,SUBPOOL=subpool number

specifies the storage subpool from which the extract-function routine obtains an area needed for the extraction. If this parameter is not specified, it defaults to 229.

**Note:** Care should be taken in selecting a subpool. Selecting a fetch-protected subpool or subpool 0 may result in programs being unable to access or free retrieved data.

#### ,DERIVE=YES

specifies that the desired field will be obtained from the DFP segment of the appropriate profile. To specify DERIVE, you must also specify RELEASE=1.8.1.

DERIVE requests are limited to the DFP segment of the data-set and user profiles. The following is an explanation of the DERIVE processing for both DATASET and USER requests.

• DATASET

Specifying the DERIVE=YES keyword with CLASS=DATASET and FIELDS=RESOWNER causes RACF to perform additional processing, other than simply extracting the data-set resource owner from the data-set profile.

DFP uses this retrieved information for authority checking when allocating a new data set.

To process the request, RACF first attempts to extract the RESOWNER field from the DATASET profile specified by the ENTITY keyword. If the profile exists and the RESOWNER field contains data, RACF checks to see whether that data is the user ID of a USER or GROUP currently defined to RACF. If so, RACF returns that user ID along with a reason code that indicates whether the user ID is that of a USER or GROUP.

If RACF does not find a profile that matches the data-set name specified by the ENTITY keyword, RACF attempts to locate the generic data-set profile that protects that data-set name.

If it finds the generic profile, and the RESOWNER field contains data, RACF checks to see whether that data is the user ID of a USER or GROUP currently defined to RACF. If so, RACF returns that user ID along with a reason code that indicates whether the user ID is that of a USER or GROUP.

If RACF does not find a generic profile or the retrieved data is neither a USER nor a GROUP, RACF returns the high-level qualifier from the name specified on the ENTITY keyword, along with a reason code that indicates whether that high-level qualifier matches a defined USER or GROUP, or neither.

You specify a DERIVE request for RESOWNER as follows:

```
RACROUTE REQUEST=EXTRACT,TYPE=EXTRACT,
ENTITY=DSNAME,
VOLSER=MYDASD,
CLASS='DATASET',
FIELDS=RESFLDS,
SEGMENT='DFP',
DERIVE=YES,
RELEASE=1.8.1
.....
DSNAME DC CL44'USER1.DATASET'
MYDASD DC CL6'DASD1'
RESFLDS DC A(1)
DC CL8'RESOWNER'
```

Note: You must specify all the keywords in the example, for the DERIVE request to work.

User

The purpose of specifying the DERIVE=YES keyword with CLASS=USER is to obtain the desired DFP-field information (STORCLAS or MGMTCLAS) from the profile of the user. If the user's profile does not contain the desired DFP fields, RACF goes to the user's default group and attempts to obtain the information for the remaining fields from the GROUP profile (the remaining fields being those that do not contain information in the USER profile).

You specify a DERIVE request for information from a USER profile as follows:

```
RACROUTE REQUEST=EXTRACT, TYPE=EXTRACT,
ENTITY=USER01,
CLASS='USER',
```

FIELDS=STRFLDS, SEGMENT='DFP', DERIVE=YES, RELEASE=1.8.1 .....USER01 DC CL8'USER01' STRFLDS DC A(1) DC CL8'STORCLAS'

RACF processes the DERIVE keyword only if it is specified with the DATASET or USER class. In addition, for DERIVE processing to occur, SEGMENT=DFP and RELEASE=1.8.1 must also be specified.

### ,FIELDS=address

Specifies the address of a variable-length list. The first field is a 4-byte field that contains the number of profile-field names in the list that follows. Each profile-field name is 8 bytes long, left-justified, and padded to the right with blanks. The allowable field names for each type of profile are in the template listings in *z/VM: RACF Security Server System Programmer's Guide*. To see how to specify the FIELDS keyword, see the TYPE=REPLACE example that follows.

- If you specify Release=1.6 or later, or allow the keyword to default, the following options exist:
  - The only acceptable value of the count field is 1.
  - The only acceptable field name is PASSWORD. Use this parameter when you want to extract the user's encoded password in addition to the user ID and connect group. RACF returns the encoded password in the result area at an offset from the start of the area specified by the halfword at offset 4. (See the result area under TYPE=EXTRACT.)
- If you specify Release=1.8 or later, the following options exist:
  - The count field can contain numbers from 1 through 255.
  - The field names can be any of the field names in the the template listings.

If you specify TYPE=EXTRACT or EXTRACTN, RACF retrieves the contents of the named fields from the RACF profile indicated by the CLASS= and ENTITY= parameters, and returns the contents in the result area. (See result area explained under the EXTRACT keyword.)

With Release 1.8, you can specify TYPE=REPLACE. RACF replaces or creates the indicated fields in the profile specified on the CLASS and ENTITY keywords with the data pointed to by the SEGDATA keyword.

#### Note:

- 1. Do not replace a repeat group count field. Doing so causes unpredictable results.
- 2. You cannot replace an entire repeat group, a single occurrence of a repeat group, or a single existing field in a repeat group. If you attempt to do so, RACF adds the data to the existing repeat group or groups.

The only things you can do is retrieve all occurrences of specified fields within a repeat group or add a new occurrence of a repeat group.

3. If you add occurrences of a repeat group, RACF places those additions at the beginning (front) of the repeat group.

The following example of TYPE=REPLACE replaces fields in the base segment. It shows one way to code the macro and the declarations necessary to make the macro work.

RACXTRT TYPE=REPLACE, CLASS='USER', ENTITY=USERID, FIELDS=FLDLIST, SEGDATA=SEGDLIST, SEGMENT=BASE USERID DC CL8,'BILL' FLDLIST DC A(3) DC CL8'AUTHOR' DC CL8'DFLTGRP'

SEGDLIST	DC DC	CL8'NAME' AL4(6),CL6'JSMITH' AL4(8),CL8'SECURITY' AL4(11),CL11'BILL THOMAS'
BASE	DC	CL8'BASE'

When the replacement action takes place, the following occurs:

- JSMITH is placed in the AUTHOR field in the profile.
- SECURITY is placed in the DFLTGRP field in the profile.
- BILL THOMAS is placed in the NAME field in the profile.

The following example of TYPE=EXTRACT retrieves the universal access from a fully qualified generic data-set profile. The information is retrieved in a work area created in SUBPOOL 1.

```
RACXTRT TYPE=EXTRACT,
CLASS='DATASET',
ENTITY=DSN,
FIELDS=FLDS,
GENERIC=YES,
SUBPOOL=1
RELEASE=1.8,
SEGMENT='TSO'
DSN DC CL44'SYS1.LINKLIB'
FLDS DC A(1)
DC CL8 'UACC'
```

#### **TYPE=ENCRYPT**

specifies the function to be performed by the extract-function routine.

If TYPE=ENCRYPT is specified, the operation performed is data encoding. The ENCRYPT keyword specifies the data to be encoded and the encoding method used. The first eight bytes of the area pointed to by the ENTITY operand are used by the data encryption standard (DES) encoding routine. If ENTITY is not specified, the user ID from the current ACEE is used instead. If TYPE=ENCRYPT is specified, no work area is returned.

#### ,ENCRYPT=(data address,DES) ,ENCRYPT=(data address,HASH) ,ENCRYPT=(data address,INST)

specifies the data to be authenticated, and a method of authentication. The address points to a 1-byte length field followed by 1 to 255 bytes of clear-text data to be used as the user-authentication key. The second subparameter specifies the authentication method: the RACF data encryption standard algorithm, the RACF hashing algorithm, or whatever scheme the installation uses (INST value). Upon return to the macro issuer, the first subparameter contains the address of an area that contains a 1-byte length followed by the encoded version of the data. Neither the address itself nor the length is changed.

**Note:** When the DES algorithm is used, RACF actually encrypts the data pointed to by the ENTITY profile or by the user ID, using the data as the encryption key. Data is one-way encrypted, that is, no facility is provided to recover the data in readable form. If HASH is specified, the RACF hashing algorithm is used and data is masked instead of encrypted.

#### ,ENTITY=resource name address

specifies the address of an area containing the resource name. The resource name is a 44-byte DASD data-set name for CLASS='DATASET', an 8-byte area containing the user ID for CLASS='USER', an 8-byte area containing the group ID for CLASS='GROUP', or a 17-byte area for CLASS='CONNECT'. The length of all other resource names is determined from the class-descriptor table. The name must be left-justified in the field and padded with blanks. For CLASS='USER', the user ID from the current ACEE or the ACEE specified for ACEE= will be used if ENTITY= is not specified.

#### ,RELEASE=<u>1.6</u>|1.7|1.8|1.8.1

specifies the RACF release level of the parameter list to be generated by this macro.

To use the parameters associated with a release, you must specify the release number of that release or a later release number. If you specify an earlier release level, the parameter is not accepted by macro processing, and an error message is issued at assembly time. For the parameters that are valid for RELEASE=1.6 and later, see Table 12 on page 286.

The default is RELEASE=1.6.

When you specify the RELEASE keyword, checking is done at assembly time. Execution-time validation of the compatibility between the list and execute forms of the RACXTRT macro can be done by specifying the CHECK subparameter on the execute form of the macro.

## ,ACEE=acee address

specifies an alternate ACEE for RACF to use rather than the current ACEE. For example, if the ENTITY parameter has not been specified, RACF refers to the ACEE during extract processing of user data. If you want to use the ACEE parameter, you must specify RELEASE=1.8 or later.

#### ,VOLSER=vol-address (valid only with ,CLASS='DATASET')

specifies the volume serial as follows:

- For VSAM DASD data sets and tape data sets, specifies the volume serial number of the catalog controlling the data set.
- For non-VSAM DASD data sets and tape data sets, specifies the volume serial number of the volume on which the data set resides.

The field pointed to by the *vol-address* variable contains the volume serial number. If necessary, you must pad it to the right with blanks so it contain six characters.

If you specify VOLSER, you must specify RELEASE=1.8 or later.

#### ,GENERIC=ASIS|YES

When CLASS is DATASET, specifies whether RACF is to treat the entity name as a generic profile name.

- If you specify GENERIC=YES, RACF considers the entity name a generic profile name, even if it does not contain any of the generic characters (an asterisk or a percent sign).
- If you specify GENERIC=ASIS, RACF considers the entity name a generic only if it contains one or both of the generic characters.

If you specify GENERIC, you must specify RELEASE=1.8 or later.

#### ,FLDACC=NO|YES

specifies whether field-level access checking should be performed. If you specify FLDACC=YES, the RACF database manager checks to see that the user running your program has the authority to extract or modify the fields that are specified in the RACXTRT macro.

#### Note:

- 1. For field-level access checking to occur, you must specify RELEASE=1.8 or later when you code the macro. In addition, before the program executes, the security administrator must activate the FIELD class. If you code FLDACC=YES and the field class is not active, the request fails with a return code 8 reason code 4.
- In addition, the security administrator must issue the RDEFINE and PERMIT commands to designate those users who will have the authority to access the fields designated in the RACXTRT macro.
- 3. If you specify FLDACC=NO or omit the parameter, the manager ignores field-level access checking.

### ,CLASS='class name'

#### ,CLASS=class name addr

specifies the class the entity is in. The class name can be USER, GROUP, CONNECT, DATASET, or any general-resource class defined in the class-descriptor table. If you specify CLASS, you must specify RELEASE=1.8 or later.

#### ,SEGMENT='segment name'

#### ,SEGMENT=segment name address

specifies the RACF profile segment that RACF is to update or from which it is to extract data. If you specify SEGMENT, you must also specify the CLASS and FIELDS keywords, and RELEASE=1.8 or a

later release number. If you allow the SEGMENT parameter to default, RACF assumes that you want to extract information from the base segment.

#### ,SEGDATA=segment data addr

specifies the address of a list of data items to be placed in the fields named by the FIELDS= parameter. You use the SEGDATA parameter when you specify TYPE=REPLACE. If you specify SEGDATA, you must also specify CLASS, FIELDS, and RELEASE=1.8 or a later release number. The stored data is paired in the following format:

- A 4-byte length field that contains the length of the data field that follows
- A data field of variable length.

Each length field is followed immediately by a data field until you reach the end of the replacement data. The count field, which is pointed to by the first field in the FIELDS parameter, contains the total number of length-data pairs.

## Parameters for RELEASE=1.6 through 1.8.1

The RELEASE values for which a specific parameter is valid are marked with an 'X'.

Parameter	RELEASE=1.6	RELEASE=1.7	RELEASE=1.8 or 1.8.1	
ACEE=		X		
CLASS=			Х	
DERIVE=YES			Х	
ENCRYPT=	Х	Х	Х	
ENTITY=	Х	Х	Х	
EXTRACT=	Х	Х	Х	
EXTRACTN=			Х	
FLDACC=			Х	
FIELDS=	Х	Х	Х	
GENERIC=			Х	
RELEASE= X		Х	Х	
REPLACE=			Х	
SEGDATA=			Х	
SEGMENT=			Х	
SUBPOOL=	Х	Х	Х	
TYPE=	Х	Х	Х	
VOLSER=			Х	

Table 12. RACXTRT Parameters for RELEASE=1.6 through 1.8.1

## **Return Codes and Reason Codes**

If the return codes and reason codes you are receiving are not discussed in this macro, refer to <u>"Return</u> Codes and Reason Codes" on page 106.

When control is returned, register 15 contains one of the following return codes, and register 0 may contain a reason code.

Hexadecimal Code Meaning

## 00

The extraction or encoding completed successfully.

## Reason Code -

For Derive Requests

0

Some of the values are derived from the USER profile, and some may be derived from the GROUP profile.

4

High-level qualifier returned as RESOWNER. It matched a valid USER.

8

DFP data returned from an EXTRACT request from USER profile was actually from the user's default connect group.

0C

High-level qualifier returned as RESOWNER. It matched a valid GROUP.

24

RESOWNER field matched a valid USER.

28

RESOWNER field matched a valid GROUP.

2C

At least one, but not all, of the fields requested failed to be retrieved because of field level access checking.

04

An ESTAE environment was not able to be established, or if register 0 contains a reason code of 1, neither EXTRACT nor ENCRYPT was specified for TYPE=.

**0**8

For TYPE=EXTRACT, TYPE=EXTRACTN, or TYPE=REPLACE the profile could not be found. The hexadecimal reason codes are:

0

No profile found.

4

Field-level access checking failed. The field class may not be active.

8

Segment not found.

14

Neither the RESOWNER field nor the high-level qualifier matched a valid USER or GROUP.

С

RACF is inactive.

10

The extract operation failed. Register 0 contains the RACF-manager return code that represents the cause of termination. This return code is not used for the encoding function. The manager return code and reason codes are returned in the low-order and high-order halfwords of register 0.

14

For TYPE=ENCRYPT or TYPE=EXTRACT of user-class data, ENTITY was specified and no ACEE exists, or the ACEE was not for a defined user.

0

No ACEE exists.

4

ACEERACF bit is off.

18

A parameter-list error was encountered. The hexadecimal reason codes are:

#### 4

For TYPE=REPLACE request, FIELDS= was not specified.

## 8

Invalid type specified.

## С

Invalid number of fields.

## 10

Invalid class name specified.

## 14

Invalid version in parameter list.

## 18

Invalid subpool specified.

## 1C

Invalid parameter length.

## 20

For TYPE=REPLACE request, SEGDATA= was not specified.

## 24

Invalid entity name specified.

## 2C

For TYPE=ENCRYPT request, no user-authentication key was specified.

## 30

Invalid encoding method.

## 34

ENTITY= was not specified with TYPE=REPLACE, TYPE=EXTRACTN, or TYPE=EXTRACT with class other than USER.

## 38

Multiple profiles; no volume specified.

## 3C

Profile found wrong volume serial number specified.

## 48

Invalid entity-name length with the ENTITY keyword:

- The specified length is one of the following:
  - Greater than 44 if CLASS=DATASET
  - Greater than 8 if CLASS=USER or GROUP
  - Greater than 17 if CLASS=CONNECT
  - Greater than the maximum for the specified class as defined in the class-descriptor table.
- For TYPE=ENCRYPT request, the specified length is not zero or eight.

## 50

The entity name contains a blank at the beginning or in the middle of the name.

## 64

Indicates that the CHECK subparameter of the RELEASE keyword was specified on the execute form of the RACXTRT macro; however, the list form of the macro does not have the proper RELEASE parameter. It also indicates that the TYPE parameters specified on the list and execute forms may not be the same TYPE. Macro processing terminates.

# **RACXTRT (List Form)**

The list form of the RACXTRT macro is written as follows:

пате

name: Symbol. Begin name in column 1.

L RACXTRT	One or more blanks must precede RACXTRT.
	One or more blanks must follow RACXTRT.
TYPE=EXTRACT TYPE=EXTRACTN TYPE=REPLACE TYPE=ENCRYPT	
,ENTITY=resource name addr	resource name addr: A-type address
,RELEASE=number	<i>number</i> : 1.8.1, 1.8, 1.7, or 1.6 <b>Default:</b> RELEASE=1.6
,ACEE=acee-address	acee: A-type address
,VOLSER=volser-address	<i>vol address</i> : A-type address
,GENERIC=ASIS ,GENERIC=YES	Default: ASIS
,FLDACC=YES	
,FLDACC=NO	Default: NO
,MF=L	
If TYPE=EXTRACT or EXTRACTN is specified:	
,SUBPOOL=subpool number	Default: SUBPOOL=229
,DERIVE= <i>YES</i>	See explanation of keyword. <b>Default:</b> Normal processing
,CLASS='class name'	class name: 1- to 8-character class name
,CLASS=class name addr	class name addr: A-type address <b>Default</b> : CLASS='USER'
,SEGMENT='segment name'	segment name: 1- to 8-character name
,SEGMENT=segment name addr	segment name addr: A-type address

,FIELDS=field addr	field addr: A-type address
If TYPE=REPLACE is specified:	
,CLASS='class name', ,CLASS=class name addr	<i>class name</i> : 1- to 8-character class name <i>class name addr</i> : Rx-type address or Register (2) - (12) <b>Default:</b> CLASS='USER'
,SEGMENT='segment name' ,SEGMENT=segment name addr	segment name: 1- to 8-character name segment name addr: A-type address
,FIELDS=field addr	field addr: A-type address
,SEGDATA=segment data addr	segment data addr: A-type address
If TYPE=ENCRYPT is specified:	
,ENCRYPT=(data address,DES) ,ENCRYPT=(data address,HASH) ,ENCRYPT=(data address,INST)	<i>data address</i> : A-type address

The parameters are explained under the standard form of the RACXTRT macro with the following exception:

## ,MF=L

specifies the list form of the RACXTRT macro.

# **RACXTRT (Execute Form)**

The execute form of the RACXTRT macro is written as follows:			
пате	name: Symbol. Begin name in column 1.		
L. RACXTRT	One or more blanks must precede RACXTRT.		
<u>ц</u>	One or more blanks must follow RACXTRT.		
TYPE=EXTRACT TYPE=ENCRYPT			
,ENTITY=resource name addr	resource name addr: Rx-type address or register (2)-(12)		
,RELEASE= <i>number</i> ,RELEASE=(,CHECK)	<i>number</i> : 1.8.1, 1.8, 1.7, or 1.6 <b>Default:</b> RELEASE=1.6		

,RELEASE=(number,CHECK)	
,ACEE=acee-address	acee: Rx-type address or register (2) - (12)
,VOLSER=volser-address	<i>vol address</i> : Rx-type address or register (2) - (12)
,GENERIC=ASIS ,GENERIC=YES	
,FLDACC=YES ,FLDACC=NO	
,MF=(E,ctrl addr)	ctrl addr: Rx-type address, register (1) or register (2) - (12)
If TYPE=EXTRACT or EXTRACTN is specified:	
,SUBPOOL=subpool number	subpool number: Decimal digit 0-255
,DERIVE= <i>YES</i>	See explanation of keyword.
,CLASS=class name addr	class name addr: Rx-type address or register (2) - (12)
,SEGMENT=segment name addr	segment name addr: Rx-type address or register (2) - (12)
,FIELDS <i>=field addr</i>	field addr: Rx-type address or register (2) - (12)
If TYPE=REPLACE is specified:	
,CLASS=class name addr	class name addr: Rx-type address or Register (2) - (12)
,SEGMENT=segment name addr	segment name addr: Rx-type address or register (2) - (12)
,FIELDS <i>=field addr</i>	field addr: Rx-type address or register (2) - (12)
,SEGDATA=segment data addr	segment data addr: Rx-type address or register (2) - (12)
If TYPE=ENCRYPT is specified:	
,ENCRYPT=(data address,DES) ,ENCRYPT=(data address,HASH) ,ENCRYPT=(data address,INST)	data address: Rx-type address or register (2) - (12)

The parameters are explained under the standard form of the RACXTRT macro with the following exceptions:

## ,RELEASE=number ,RELEASE=(,CHECK) ,RELEASE=(number,CHECK)

specifies the RACF release level of the parameter list to be generated by this macro.

Certain parameters can be specified only with particular releases. If you specify a parameter with an incompatible release level, the parameter is not accepted by the macro processing. An error message is issued at assembly time. For the parameters that are valid for RELEASE=1.6 and later, see "Parameters for RELEASE=1.6 through 1.8.1" on page 286.

When you specify the RELEASE keyword, checking is done at assembly time. Compatibility between the list and execute forms of the RACXTRT macro will be validated at execution time if you specify the CHECK subparameter on the execute form of the macro.

The size of the list form expansion must be large enough to accommodate all parameters defined by the RELEASE keyword on the execute form of the macro. Otherwise, when CHECK processing is requested, the execute form of the macro is not done, and a return code of X'64' is returned.

The default is RELEASE=1.6.

### ,MF=(E,ctrl addr)

specifies the execute form of the RACXTRT macro, using a remote, control-program parameter list.

# **Appendix B. RACF Database Templates**

**Note:** These templates include fields from z/OS V1R8. Not all of these segments and fields can be created by RACF on z/VM.

Included in this appendix are the following templates:

- 1. GROUP
- 2. USER
- 3. CONNECT
- 4. DATA SET
- 5. GENERAL
- 6. RESERVED

## Attention

Do not modify the RACF database templates (CSECT IRRTEMP2). Such modification is not supported by IBM and might result in damage to your RACF database or other unpredictable results.

**Note:** The first field in a segment of a template cannot be retrieved or updated. This field has a Field ID of 001 and is usually described in the **'Field Being Described'** column as 'Start of Segment Fields'.

## Format of Field Definitions (RACF Database)

The restructured RACF database templates contain a 31-byte definition for each field in the profile.

Note: The field reference number (Field ID) is now part of the templates.

Each field definition contains information about the field in the following format:

Field   Name   (Character   Data)
--

Field Name		Character data
Field ID		Reference Number
Flag 1 field		The bits have the following meanings when they are turned on:
	Bit 0:	The field is a member of a repeat group.
	Bit 1:	The definition describes a combination field.
	Bit 2:	The field is a flag byte.
	Bit 3:	The field contains the count of members in the repeat group following this field.
	Bit 4:	The definition describes a combination field continued in next entry.
	Bit 5:	The field is masked.
	Bit 6:	The field is sorted.
	Bit 7:	The field is a statistical field. A value is always stored for this field, even when it is equal to the defined null value for the field.

Field Name		Character data
Field ID		Reference Number
Flag 1 field		The bits have the following meanings when they are turned on:
Flag 2		The bits have the following meanings when they are turned on:
	Bit 0:	Changes to this field affect security and cause ACEEs to be purged from VLF.
	Bit 1:	The field is padded on the left with binary zeros when values less than the field length are retrieved.
	Bit 2:	This field represents a 3-byte date field.
	Bit 3:	This field is an Application Identity Mapping alias name.
	Bit 4:	This field is not to be unloaded by the Database Unload utility (IRRDBU00).
	Bit 5:	The alias name in this field is EBCDIC.
	Bit 6-7:	Reserved for IBM use.
Field Length		Field length on return from ICHEINTY or RACROUTE REQUEST=EXTRACT (0 is variable length).
Default Value		Field default. If the field is not present in the profile, this byte is propagated throughout the returned field as the default value.
Туре		Data type of each field. In this column, character is represented as 'Char', integer is represented as 'Int', and binary is represented as 'Bin'. 'Date' and 'Time' are also possible data types.
		The type of a combination field that represents a single field is the same as that single field. There is no "type" associated with a combination field which represents multiple fields.

## **Repeat Groups on the RACF Database**

A repeat group consists of one or more sequential fields within a profile that are able to be repeated within that profile. A field that belongs to a repeat group is only defined once in the template, but can be repeated as many times as necessary within the actual profile. A count field precedes the repeat group in the profile indicating how many of these groups follow.

# **Field Length**

If a field in a profile has a fixed length, a value (less than 255) in the field definition within the template specifies its actual length. If a field in a profile has a variable length, the value in the field definition is 0. In both cases, the actual field length is contained in the physical data mapped by the field definition.

# **Data field types**

RACF stores information in the RACF database in many different formats. This section identifies the major data types that RACF stores. Exceptions and additional detail can be found in the description of each specific field within the templates.

## Date fields

The format of the 3-byte date fields is yydddF, which represents a packed decimal number in which y represents year, d represents day, and F represents the sign. Examples of RACF date values are X'98111C' and X'94099D'.

The format of the 4-byte date fields should be *yyyymmdd*, which represents a packed decimal number in which *y* represents year, *m* represents month, and *d* represents day. Examples of RACF date values are X'19980421' and X'19940409'.

RACF might use any of the following values for null dates: X'FFFFFF', X'00000D', X'00000C', and X'000000' for 3-byte addresses, and X'FFFFFFF', X'000000D', X'000000C', and X'0000000' for 4-byte addresses. However, you should always set null dates to either X'00000F' for 3-byte addresses and X'000000F' for 4-byte addresses.

### **Time fields**

The format for the 4-byte time fields are *hhmmsstc* where *h* represents hours, *m* represents minutes, *s* represents seconds, *t* represents tenths of seconds, and *c* represents hundredths of seconds. There is no sign byte.

## **Integer fields**

Integers are stored as unsigned binary values. These values can be 1, 2, or 4 bytes in length.

## **Character fields**

Character fields are padded with blanks to the right.

## **Combination Fields on the RACF Database**

The database templates also contain definitions called *combination fields*.

Combination fields do not describe a field of a profile. They contain the field numbers that identify the respective field definitions. You can use the combination field to access multiple fields with one ICHEACTN or RACROUTE REQUEST=EXTRACT macro.

In addition, you can use the combination field to provide aliases for individual fields.

The format of a combination field definition is different from a non-combination definition. Its format is as follows:

Field Name	Character data.
Field ID	Reference number.
Flag 1	The hex representation of the flag bits for this field. For combination fields, bit 1 is on. For a continuation of combination fields, bit 4 is also on.
Flag 2	The hex representation of the flag bits for this field. For combination fields, all bits are off.
Combination IDs	If nonzero, combination IDs represent the position of a non- combination field within the template segment. Up to 5 numbers are allowed.
Comments	Comment field.

## **Determining Space Requirements for the Profiles**

The formula for calculating the space required for each segment (Base RACF information, TSO, DFP, and so on) of each profile in the restructured RACF database is as follows:

P = 20 + L + F1 + F4 + R

Where:

Р	=	The number of bytes required for a profile segment
L	=	The number of bytes in the profile name

F1	=	The sum of the lengths of all fields that contain data and have a length of 1 to 127 bytes, plus 2 bytes for every field counted.
		For example, if a segment contains 3 non-null fields of length 8, $F1 = (3 * 8) + (3 * 2) = 24 + 6 = 30$ .
F4	=	The sum of the lengths of all fields that contain data and have a length of 128 to 2**31 bytes, plus 5 bytes for every field counted.
		For example, if a segment contains a non-null field 150 bytes long and a non-null field 255 bytes long, F4 = 150 + 255 + (2 * 5) = 150 + 255 + 10 = 415
R	=	The sum of the lengths of all repeat groups. If a repeat group has no occurrences, then it has a length of 0 bytes. If a repeat group has 1 or more occurrences, then the length of each repeat group is calculated as follows:
		9 + N + G1 + G4

Ν	=	The number of occurrences of the group
G1	=	The sum of the lengths of all fields in the group, which have a length of 1 to 127 bytes, plus 1 byte for every field counted. If a field has a length of zero, it will still take up 1 byte in the profile.
G4	=	The sum of the lengths of all fields in the group, which have a length of 128 to 2**31 bytes, plus 4 bytes for every field counted.

For example, consider a group with two occurrences. Each occurrence contains an 8-byte field and a variable length field. In the first occurrence, the variable length field is 30 bytes and in second occurrence, it is 200 bytes. The length of the group is:

9 + 2 + G1 + G4

G1 is (8 + 1) + (30 + 1) from the first occurrence and (8 + 1) from the second, for a total of 49 bytes. G4 is (200 + 4) from the second occurrence, or 204 bytes. So, the length of the group is 9 + 2 + 49 + 204, or 264 bytes.

**Note:** For each repeat group the sum of G1 and G4 may not exceed 65535 bytes. For example, this would translate into a maximum of 8191 group connections per user. As another example, this would translate into a maximum of 5957 users connected to a group.

When calculating F1 and F4, remember that statistical fields (Flag1/bit 7 on, in the template definition) are always stored in a profile segment, even when the field contains a null value. For example, REVOKECT

will always add 3 bytes to the length of a USER profile Base segment, regardless of whether it contains a zero value or some other value. Other fields will only exist in the segment, if a specific value has been added for that field.

**Note:** The RACF database space required for a segment is a multiple of the 256-byte slots required to contain the segment. For example, if a USER profile Base segment contains 188 bytes of data, it will still require 256 bytes of space in the RACF database.

# Group template for the RACF database

ACSCNT	FLDNAME	
FIELD	FLDVALUE	
FLDCNT	INITCNT	
FLDFLAG		

**Note:** Application developers should not depend on being able to use RACROUTE REQUEST=EXTRACT for the BASE segment fields on any security product other than RACF. These products are expected to support only such segments as DFP and TSO.

The contents of the group template are as follows:

Template							Field being described
Field name (character data)	Field ID	Flag 1	Flag 2	Field length decimal	Default value	Туре	
The following	is the BASE	segment	t of the GR	OUP template.			
GROUP	001	00	00	0000000	00		
ENTYPE	002	00	00	0000001	01	Int	The number (1) corresponding to group profiles.
VERSION	003	00	00	0000001	01	Int	The version field from the profile. Always X'01'.
SUPGROUP	004	00	80	80000008	FF	Char	The superior group to this group.
AUTHDATE	005	00	20	0000003	FF	Date	The date the group was created.
AUTHOR	006	00	80	80000008	FF	Char	The owner (user ID or group name) of the group.
INITCNT	007	00	00	0000002	FF		Reserved for IBM's use.
UACC	008	20	00	00000001	00	Bin	The universal group authority. (The authority of a user to the group if the user is not connected to the group.)
							Bit Meaning when set O JOIN authority 1 CONNECT authority 2 CREATE authority 3 USE authority 4–7 Reserved for IBM's use Note: This field has a value of X'00', except for the IBM-defined group VSAMDSET, where the
							value is X'20'.
NOTRMUAC	009	20	00	00000001	00	Bin	If bit 0 is on, the user must be specifically authorized (by the PERMIT command) to use the terminal. If off, RACF uses the terminal's UACC.
INSTDATA	010	00	00	0000000	00	Char	Installation data.
MODELNAM	011	00	00	0000000	00	Char	Data set model profile name. The profile name begins with the second qualifier; the high-level qualifier is not stored.
FLDCNT	012	10	00	0000004	00		Reserved for IBM's use.

Field being c	described
---------------	-----------

•							5
Field name (character data)	Field ID	Flag 1	Flag 2	Field length decimal	Default value	Туре	
FLDNAME	013	80	00	80000008	00		Reserved for IBM's use.
FLDVALUE	014	80	00	0000000	00		Reserved for IBM's use.
FLDFLAG	015	A0	00	0000001	00		Reserved for IBM's use.
SUBGRPCT	016	10	00	00000004	00	Int	The number of subgroups of the group.
SUBGRPNM	017	80	80	0000008	00	Char	A list of the subgroup names.
ACLCNT	018	10	00	00000004	00	Int	The number of users connected to the group.
USERID	019	80	00	0000008	00	Char	The user ID of each user connected to the group.
USERACS	020	A0	00	0000001	00	Bin	The group authority of each user connected to the group.
							Bit Meaning when set
							<b>0</b> JOIN authority
							1 CONNECT authority
							2 CREATE authority
							<b>3</b> USE authority
							4–7 Reserved for IBM's use
ACSCNT	021	80	00	0000002	00		Reserved for IBM's use.
USRCNT	022	10	00	00000004	00	Int	Reserved for installation's use. See Note 1.
USRNM	023	80	00	0000008	00		Reserved for installation's use. See Note 1.
USRDATA	024	80	00	0000000	00		Reserved for installation's use. See Note 1.
USRFLG	025	A0	00	0000001	00		Reserved for installation's use. See Note 1.
UNVFLG	026	20	00	00000001	00	Bin	Identifies the group as having (bit 0 is on) or not having the UNIVERSAL attribute.

**Note 1:** Intended usage for these fields is to allow the installation to store additional data in this profile. USRNM should have a field name to use as a key to identify each unique occurrence of a row in the repeat group. USRDATA and USRFLG hold the data associated with that name. For more information, see "Example 5: Updating the installation fields" in "Examples of ICHEINTY, ICHETEST, and ICHEACTN Macro Usage" in Appendix B of *z/VM: RACF Security Server Macros and Interfaces*.

Field name	Field ID	Flag 1	Flag 2	Com	Combination field IDs		Туре					
The following are the COMBINATION fields.												
DEFDATE	000	40	00	005	000	000	000	000	Char	Alias for AUTHDATE		
CREADATE	000	40	00	005	000	000	000	000	Char	Alias for AUTHDATE		
OWNER	000	40	00	006	000	000	000	000	Char	Alias for AUTHOR		
FIELD	000	40	00	013	014	015	000	000		FLDNAME, FLDVALUE, and FLDFLAG		
ACL	000	40	00	019	020	021	000	000		USERID, USERACS, and ACSCNT		
USERDATA	000	40	00	023	024	025	000	000		USERNM, USERDATA, and USERFLG		

Field Being Described	
-----------------------	--

Field Name (Character	Field ID	Flord 4		Field Length Decimal	Default Value	Turne	
Data)		Flag 1	Flag 2		value	Туре	
The following							
DFP	001	00	00	0000000	00		Start of segment
DATAAPPL	002	00	00	0000000	00	Char	Data Application
DATACLAS	003	00	00	00000000	00	Char	Data Class
MGMTCLAS	004	00	00	0000000	00	Char	Management Class
STORCLAS	005	00	00	00000000	00	Char	Storage Class
The following	is the OMV	S Segmen	t of the GF	ROUP Template.			
OMVS	001	00	00	0000000	00		Start of segment
GID	002	00	10	00000004	FF	Int	GID
The following	is the OVM	Segment	of the GRO	OUP Template.			
OVM	001	00	00	0000000	00		Start of segment
GID	002	00	00	00000004	FF	Int	GID
The following	is the TME	Segment	of the GRC	OUP Template.			
TME	001	00	00	0000000	00		Start of segment fields
ROLEN	002	10	00	00000004	00	Int	Count of roles
ROLES	003	80	00	0000000	00	Char	Role names

## User Template for the Restructured Database

NOT programming interface information									
CATEGORY	FLDVALUE	OLDPWDX	PHRCNT						
CONGRPCT	MAGSTRIP	OLDPHREX	PPHENV						
CONGRPNM	NUMCTGY	OPWDX	PREVKEY						
CURKEY	OLDPHR	OPWDXCT	PREVKEYV						
CURKEYV	OLDPHRES	OPWDXGEN	PWDCNT						
ENCTYPE	OLDPHRNM	PASSWORD	PWDENV						
FIELD	OLDPHRX	PHRASE	PWDGEN						
FLDCNT	OLDPHRNX	PHRASEX	PWDX						
FLDFLAG	OLDPWD	PHRCNTX	SALT						
FLDNAME	OLDPWDNM	PHRGEN							

The user template describes the fields of the user profiles in a RACF database.

#### End of NOT programming interface information

### Notes:

- 1. Application developers should not depend on being able to use RACROUTE REQUEST=EXTRACT for the BASE segment fields on any security product other than RACF. These products are expected to support only such segments as DFP and TSO.
- 2. PASSWORD and PHRASE are not programming interface fields when KDFAES is the active encryption algorithm.

The contents of the user template (base segment) are as follows:

Template							Field being described				
Field name (character data)	Field ID	Flag 1	Flag 2	Field length decimal	Default value	Туре					
The following is the BASE segment of the USER template.											
USER	001	00	00	0000000	00						
ENTYPE	002	00	00	0000001	02	Int	The number (2) corresponding to user profiles.				
VERSION	003	00	00	0000001	01	Int	The version field from the profile. Always X'01'.				
AUTHDATE	004	00	20	0000003	FF	Date	The date the user was defined to RACF.				
AUTHOR	005	00	00	0000008	FF	Char	The owner (user ID or group name) of the user profile.				
FLAG1	006	20	80	0000001	00	Bin	Identifies the user as having (bit 0 is on) or not having the ADSP attribute.				
FLAG2	007	20	80	0000001	00	Bin	Identifies the user as having (bit 0 is on) or not having the SPECIAL attribute.				
FLAG3	008	20	80	0000001	00	Bin	Identifies the user as having (bit 0 is on) or not having the OPERATIONS attribute.				
FLAG4	009	20	80	0000001	00	Bin	Identifies the user as having (bit 0 is on) or not having the REVOKE attribute.				
FLAG5	010	20	80	0000001	00	Bin	Identifies the user as having (bit 0 is on) or not having the GRPACC attribute.				

Template							Field being described
Field name (character data)	Field ID	Flag 1	Flag 2	Field length decimal	Default value	Туре	
PASSINT	011	00	80	0000001	FF	Int	The interval in days (represented by a number between 1 and 254) that the user's password is in effect. If it is X'FF', the user's password never expires. See the description of the SETR PASSWORD(INTERVAL)) processing instructions in <i>z/VM: RACF Security Server Command Language Reference</i> for more details.
PASSWORD	012	04	80	0000008	FF	Char	The password associated with the user. For masking, the masked password is stored. For DES or KDFAES, the encrypted user ID is stored. If the installation provides its own password authentication, data returned by the ICHDEX01 exit is stored.
PASSDATE	013	00	20	0000003	FF	Date	The date the password was last changed.
PGMRNAME	014	00	00	0000020	FF	Char	The name of the user.
DFLTGRP	015	00	00	0000008	FF	Char	The default group associated with the user. A value of X'FF' indicates that no group was specified.
LJTIME	016	01	00	0000004	FF	Time	The time that the user last entered the system by using RACROUTE REQUEST=VERIFY.
LJDATE	017	01	20	0000003	FF	Date	The date that the user last entered the system by using RACROUTE REQUEST=VERIFY.
INSTDATA	018	00	80	0000000	00	Char	Installation data.
UAUDIT	019	20	80	0000001	00	Bin	Identifies whether all RACROUTE REQUEST=AUTH, RACROUTE REQUEST=DEFINE, (and, if the caller requests logging, RACROUTE REQUEST=FASTAUTH) macros issued for the user and all RACF commands (except SEARCH, LISTDSD, LISTGRP, LISTUSER, and RLIST) issued by the user will be logged. If bit 0 is on, they are logged. If bit 0 is off, logging might still occur for other reasons, as identified in <u>z/VM: RACF Security Server Auditor's Guide</u> .
FLAG6	020	20	80	0000001	00	Bin	Identifies the user as having (bit 0 is on) or not having the AUDITOR attribute.
FLAG7	021	20	80	00000001	00	Bin	If bit 1 is on, this is a protected user ID, which cannot enter the system by any means requiring a password, password phrase, or MFA.
							If bit 2 is on, this user can enter the system with a password phrase.
FLAG8	022	20	80	0000001	00	Bin	If bit 0 is on, an operator identification card (OID card) is required when logging on to the system. If bit 1 is on, the user must authenticate with MFA unless a LOGON FALLBACK is permitted. If bit 2 is on, the user is permitted to use LOGON FALLBACK to authenticate with other factors such as password or password phrase
MAGSTRIP	023	04	00	0000000	00	Bin	The operator identification associated with the user from the masked or encrypted OID card data required to authenticate this user, as supplied by a supported 327x (such as 3270 and 3278) OID card reader.
PWDGEN	024	00	00	0000001	FF	Int	Current password generation number.
PWDCNT	025	10	00	00000004	00	Int	Number of old passwords present.
OLDPWDNM	026	80	00	0000001	00	Int	Generation number of previous password.

Temptate							ricka being debenbeu
Field name (character data)	Field ID	Flag 1	Flag 2	Field length decimal	Default value	Туре	
OLDPWD	027	84	00	0000008	FF	Char	Previous password. This is an encrypted password value.
REVOKECT	028	01	80	0000001	FF	Int	Count of unsuccessful password attempts.
							<b>Note:</b> You can use ALTER when setting this field, but you cannot use ALTERI.
MODELNAM	029	00	80	0000000	00	Char	Data set model profile name. The profile name begins with the second qualifier; the high-level qualifier is not stored.
SECLEVEL	030	00	80	0000001	FF	Int	The number that corresponds to the user's security level. For more information on security levels, see <u>z/OS: Security Server RACF Security</u> <u>Administrator's Guide</u> .
NUMCTGY	031	10	80	00000004	00	Int	Number of security categories.
CATEGORY	032	80	80	0000002	00	Int	A number that corresponds to the security categories to which the user has access.
REVOKEDT	033	00	20	0000000	00	Date	The date the user will be revoked. This field either has length 0, or contains a 3-byte revoke date.
RESUMEDT	034	00	20	0000000	00	Date	The date the user will be resumed. This field either has length 0, or contains a 3-byte resume date.
LOGDAYS	035	20	00	0000001	00	Bin	The days of the week the user cannot log on (Bit 0 of this field equals Sunday, bit 1 equals Monday, and so on).
LOGTIME	036	00	80	0000000	00	Time	The time of the day the user can log on. If present (length of variable field not equal to 0), it is specified as 6 bytes formatted as two 3-byte packed decimal fields, 0ssssC0eeeeC, where ssss represents the start time (hhmm) from the ALUWHEN(TIMES()) specification and eeee represents the end time. For hhmm, hh represents hours, and mm represents minutes.
FLDCNT	037	10	00	0000004	00		Reserved for IBM's use.
FLDNAME	038	80	00	80000008	00		Reserved for IBM's use.
FLDVALUE	039	80	00	0000000	00		Reserved for IBM's use.
FLDFLAG	040	A0	00	0000001	00		Reserved for IBM's use.
CLCNT	041	10	80	0000004	00	Int	The number of classes in which the user is allowed to define profiles.
CLNAME	042	80	80	0000008	00	Char	A class in which the user is allowed to define profiles. (The user has the CLAUTH attribute.) The user can also define profiles in any other classes with POSIT values matching these classes.
CONGRPCT	043	10	80	00000004	00	Int	The number of groups that the user is connected to.
CONGRPNM	044	80	80	0000008	00	Char	A group that the user is connected to.

Field name (character data)	Field ID	Flag 1	Flag 2	Field length decimal	Default value	Туре	
USRCNT USRNM USRDATA USRFLG	045 046 047 048	10 80 80 A0	00 80 80 80	00000004 00000008 00000000 00000001	00 00 00 00	Int	Reserved for installation's use. <b>Note:</b> Intended usage: For installation to store additional data in this profile. USRNM should have a field name to use as a key to identify each unique occurrence of a row in the repeat group. USRDATA and USRFLG hold the data associated with that name. For more information, see "Example 5: Updating the installation fields" in "Examples of ICHEINTY, ICHETEST, and ICHEACTN Macro Usage" in Appendix B of <u>z/VM: RACF Security</u> <u>Server Macros and Interfaces</u> .
SECLABEL	049	00	80	80000008	00	Char	Security label.
CGGRPCT	050	10	80	0000004	00	Int	Number of Connect Group entries. Information from the following CGxxx fields is also available through the logical connect profiles (ICHEINTY with CLASS=CONNECT) in the database. See <u>"Connect Template for the Restructured</u> Database" on page 315 for more details.
CGGRPNM	051	82	80	80000008	00	Char	Connect Group Entry Name.
CGAUTHDA	052	80	A0	0000003	FF	Date	Date the user was connected.
CGAUTHOR	053	80	80	80000008	FF	Char	Owner of connect occurrence.
CGLJTIME	054	81	00	0000004	FF	Time	Time of RACROUTE REQUEST=VERIFY.
CGLJDATE	055	81	20	0000003	FF	Date	Date of RACROUTE REQUEST=VERIFY.
CGUACC	056	A0	80	0000001	00	Bin	Default universal access.
CGINITCT	057	81	00	0000002	FF	Int	Number of RACROUTE REQUEST=VERIFY requests that were successfully processed where the value specified in the CGRPNM field was the current connect group.
CGFLAG1	058	A0	80	0000001	00	Bin	If bit 0 is on, the user has the ADSP attribute in that group.
CGFLAG2	059	A0	80	0000001	00	Bin	If bit 0 is on, the user has the SPECIAL attribute in that group.
CGFLAG3	060	A0	80	0000001	00	Bin	If bit 0 is on, the user has the OPERATIONS attribute in that group.
CGFLAG4	061	A0	80	0000001	00	Bin	If bit 0 is on, the user has the REVOKE attribute in that group.
CGFLAG5	062	A0	80	0000001	00	Bin	If bit 0 is on, the user has the GRPACC attribute in that group.
CGNOTUAC	063	AO	80	0000001	00	Bin	If bit 0 is on, the user must be specifically authorized (by the PERMIT command) to use a terminal. If off, RACF uses the terminal's UACC.
CGGRPAUD	064	A0	80	0000001	00	Bin	If bit 0 is on, the user has the GROUP AUDITOR attribute in that group.
CGREVKDT	065	80	20	0000000	00	Date	The date the user will be revoked. This field either has length 0, or contains a 3-byte revoke date.
CGRESMDT	066	80	20	0000000	00	Date	The date the user will be resumed. This field either has length 0, or contains a 3-byte resume date.
TUCNT	067	10	00	00000002	00	Int	Number of user ID associations.

							5
Field name (character data)	Field ID	Flag 1	Flag 2	Field length decimal	Default value	Туре	
TUKEY	068	80	00	00000016	00	Char	Associated node and user ID.
							Byte Meaning when set
							0-7
							The associated node name. 8–15
							The associated user ID.
TUDATA	069	80	00	0000000			Associated user ID association data
							Byte Meaning when set
							<b>0</b> Version number of the TUDATA entry.
						Bin	1
							Bitstring
							<b>0</b> Specifies the user as having (bit is on) or not having (bit is off) a peer user ID association.
							1
							Specifies the user as being (bit is on) the manager of a managed user ID association.
							2
							Specifies the user as being (bit is on) managed by a managed user ID association.
							3
							An association request for this user is pending (bit is on) on a remote RRSF node.
							4
							An association request for this user is pending (bit is on) on the local RRSF node.
							5
							Specifies that password synchronization is in effect (bit is on) for this peer-user ID association.
							6
							Specifies that the association request for this user was rejected (bit is on).
							7 Reserved for IBM's use.
							<b>2–20</b> Reserved for IBM's use.
						Date	2–24
							The date the user ID association was defined. ( <i>yyyymmdd</i> )
						Time	<b>25–32</b> The time the user ID association was defined.
							For the format of the time, see the TIME macro as documented in <u>z/OS</u> <u>MVS Programming: Assembler Services</u> <u>Reference, Volume 2 (IARR2V-XCTLX)</u> .

Field name (character data)	Field ID	Flag 1	Flag 2	Field length decimal	Default value	Туре	
						Char	<b>32–36</b> The date the user ID association was approved or refused. ( <i>yyyymmdd</i> )
						Int	<b>37–44</b> The time the user ID association was approved or refused.
							For the format of the time, see the TIME macro as documented in <u>z/OS</u> <u>MVS Programming: Assembler Services</u> <u>Reference, Volume 2 (IARR2V-XCTLX)</u> .
							<b>45–56</b> Reserved for IBM's use.
						Char	<b>57–64</b> The user ID that created the entry.
CERTCT	070	10	00	0000004	00		Number of certificate names.
CERTNAME	071	80	00	0000000	00		Name of certificate. Names correspond to profiles in the DIGTCERT class for the user.
CERTLABL	072	80	00	00000000	00		Label associated with the certificate.
CERTSJDN	073	80	00	00000000	00		Subject's distinguished name.
CERTPUBK	074	80	00	0000000	00		Public key associated with the certificate.
CERTRSV3	075	80	00	0000000	00		Reserved for IBM's use.
FLAG9	076	20	80	0000001	00		Restricted Access = BIT0.
NMAPCT	077	10	00	00000004	00		Number of DIGTNMAP Mapping Profiles that specify this user ID.
NMAPLABL	078	80	00	00000000	00		Label associated with this mapping.
NMAPNAME	079	80	00	0000000	00		Name of mapping profile. The names correspond to profiles in the DIGTNMAP class.
NMAPRSV1	080	80	00	00000000	00		Reserved for IBM's use.
NMAPRSV2	081	80	00	0000000	00		Reserved for IBM's use.
NMAPRSV3	082	80	00	0000000	00		Reserved for IBM's use.
NMAPRSV4	083	80	00	00000000	00		Reserved for IBM's use.
NMAPRSV5	084	80	00	00000000	00		Reserved for IBM's use.
PWDENV	085	00	08	00000000	00	Bin	Internal form of enveloped RACF password.
PASSASIS	086	20	80	0000001	00	Bin	Identifies the user as having (bit 0 is on) or not having used a mixed case password.
PHRASE	087	04	80	00000000	FF	Bin	The password phrase associated with this user.
PHRDATE	088	00	A0	0000003	FF	Bin	The date the password phrase was last changed.
PHRGEN	089	00	00	0000001	FF	Int	Current password phrase generation number.
PHRCNT	090	10	00	0000004	00	Int	Number of old password phrases.
OLDPHRNM	091	80	00	0000001	00	Int	Generation number of password phrase.
OLDPHR	092	84	00	80000008	FF	Bin	Previous password phrase, truncated to 8 bytes.
CERTSEQN	093	00	00	00000004	00	Int	Sequence number that is incremented whenever a certificate for the user is added, deleted, or altered.
PPHENV	094	00	00	00000000	00	Bin	Internal form of enveloped RACF password phrase

Field name

Field name (character data)	Field ID	Flag 1	Flag 2	Field length decimal	Default value	Туре
DMAPCT	095	10	00	00000004	00	
DMAPLABL	096	80	00	0000000	00	
DMAPNAME	097	80	00	0000000	00	
DMAPRSV1	098	80	00	0000000	00	
DHAINSVI	090	00	00	00000000	00	
DMAPRSV2	099	80	00	0000000	00	
PWDX	100	04	80	0000000	00	Bin
OPWDXCT	101	10	00	00000004	00	Int
OPWDXGEN	102	80	00	0000001	FF	Int
OPWDX	103	84	00	00000000	00	Char
PHRASEX	104	04	00	0000000	00	Bin
PHRCNTX	105	10	00	00000004	00	Int
OLDPHRNX	106	80	00	00000001	FF	Int
OLDPHRX	107	84	00	0000000	00	Char

#### Field being described

Number of IDIDMAP Mapping Profiles that specify this user ID.
Label associated with this mapping.
Name of mapping profile. The names correspond to profiles in the IDIDMAP class.
Reserved for IBM's use.
Reserved for IBM's use.
Password extension
Password history extension: count of entries
Password history extension: generation number
Password history extension: password value
Password phrase extension
Password phrase history extension: count of entries
Password phrase history extension: generation number
Password phrase history extension: phrase value

## Field ID Flag 1 Flag 2 Following are the COMBINATION fields of the USER template

**Combination field IDs** 

Туре

DEFDATE	000	40	00	00 4	00 0	00 0	00 0	00 0
CREADATE	000	40	00	00 4	00 0	00 0	00 0	00 0
OWNER	000	40	00	00 5	00 0	00 0	00 0	00 0
PASSDATA	000	40	00	01 2	01 3	00 0	00 0	00 0
NAME	000	40	00	01 4	00 0	00 0	00 0	00 0
OLDPSWDS	000	40	00	02 6	02 7	00 0	00 0	00 0
LOGINFO	000	40	00	03 5	03 6	00 0	00 0	00 0
FIELD	000	40	00	03 8	03 9	04 0	00 0	00 0
USERDATA	000	40	00	04 6	04 7	04 8	00 0	00 0
CGDEFDAT	000	40	00	05 2	00 0	00 0	00 0	00 0
CGCREADT	000	40	00	05 2	00 0	00 0	00 0	00 0
CGOWNER	000	40	00	05 3	00 0	00 0	00 0	00 0
TUENTRY	000	40	00	06 8	06 9	00 0	00 0	00 0
CERTLIST	000	40	00	07 1	07 2	00 0	00 0	00 0

Combination.

Fields.

Field name	Field ID	Flag 1	Flag 2	<b>Combination field IDs</b>		Туре			
CERTLST2	000	40	00	07 1	07 2	07 3	07 4	00 0	
CERTLST3	000	40	00	07 1	07 2	07 3	00 0	00 0	
CERTSIGL	000	40	00	07 1	07 3	07 4	00 0	00 0	
OLDPHRES	000	40	00	09 1	09 2	00 0	00 0	00 0	
DMAPLST1	000	40	00	09 6	09 7	00 0	00 0	00 0	
OLDPWDX	000	40	00	10 2	10 3	00 0	00 0	00 0	
OLDPHREX	000	40	00	10 6	10 7	00 0	00 0	00 0	

	Field name (character data)	Field ID	Flag 1	Flag 2	Field length decimal	Default value	Туре	
	Following is the DFP segment of the USER template							
	DFP	001	00	00	0000000	00		Start of segment fields
	DATAAPPL	002	00	00	0000000	00	Char	Data Application; maximum length=8
	DATACLAS	003	00	00	0000000	00	Char	Data Class; maximum length=8
	MGMTCLAS	004	00	00	0000000	00	Char	Management Class; maximum length=8
	STORCLAS	005	00	00	0000000	00	Char	Storage Class; maximum length=8
Following is the TSO segment of the USER template								
	TSO	001	00	00	0000000	00		Start of segment fields
	TACCNT	002	00	00	0000000	00	Char	Default account numbers; maximum length=40
	TCOMMAND	003	00	00	0000000	00	Char	Default command at logon; maximum length=80
	TDEST	004	00	00	0000000	00	Char	Destination identifier; maximum length=8
	THCLASS	005	00	00	0000000	00	Char	Default hold class; maximum length=1
	TJCLASS	006	00	00	0000000	00	Char	Default job class
	TLPROC	007	00	00	0000000	00	Char	Default logon procedure; maximum length=8
	TLSIZE	008	00	00	00000004	00	Int	Logon size
	TMCLASS	009	00	00	0000000	00	Char	Default message class; maximum length=1
	TMSIZE	010	00	00	00000004	00	Int	Maximum region size
	TOPTION	011	20	00	0000001	00	Bin	Default for mail notices and OIDcard
	TPERFORM	012	00	00	00000004	00	Int	Performance group
	TRBA	013	00	00	0000003	00	Bin	RBA of user's broadcast area
	TSCLASS	014	00	00	0000000	00	Char	Default sysout class
	TUDATA	015	00	00	0000002	00	Bin	2 bytes of hex user data
	TUNIT	016	00	00	0000000	00	Char	Default unit name; maximum length=8
	TUPT	017	00	00	0000000	00	Bin	Data from UPT control block
	TSOSLABL	018	00	00	00000000	00	Char	Default logon SECLABEL; maximum length=8
	TCONS	019	00	00	0000000	00	Char	Consoles support
	Following is the	CICS <sup>®</sup> seg	ment of t	he USER te	emplate			
	CICS	001	00	00	0000000	00		Start of segment fields

Combination for distributed identity.

entry.

Field being described

Alias for extended password history entry.

Alias for extended password phrase history

	Field name (character data)	Field ID	Flag 1	Flag 2	Field length decimal	Default value	Туре				
	OPIDENT	002	00	00	0000003	00	Char	Operator identification; 1 to 3 bytes in length			
	OPCLASSN	003	10	00	00000004	00	Int	Count of operator class values			
	OPCLASS	004	80	00	0000001	00	Int	Operator class			
	OPPRTY	005	00	40	0000002	00	Int	Operator priority			
	XRFSOFF	006	20	00	0000001	00	Bin	<ul> <li>XRF Re-signon option:</li> <li>Bit 0 on = FORCE</li> <li>Bit 0 off = NOFOROF</li> </ul>			
								Bit 0 off = NOFORCE			
	TIMEOUT	007	00	40	0000002	00	Bin	Terminal time-out value			
								Two 1-byte binary fields:			
								<ol> <li>Note:</li> <li>1. first one = hours (0-99)</li> <li>2. second one = minutes (0-59)</li> <li>3. special case: hours=0, minutes=60 treated the same as hours=1, minutes=0</li> </ol>			
	RSLKEYN	008	10	00	00000004	00	Int	Count of resource security level (RSL) key values			
	RSLKEY	009	80	00	00000002	00	Int	RSL key value			
	TSLKEYN	010	10	00	00000004	00	Int	Count of transaction security level (TSL) key values			
	TSLKEY	011	80	00	0000002	00	Int	TSL key value			
Following is the LANGUAGE segment of the USER template											
	LANGUAGE	001	00	00	00000000	00		Start of segment fields			
	USERNL1	002	00	80	0000003	00	Char	User's primary language			
	USERNL2	003	00	80	0000003	00	Char	User's secondary language			
	Following is the	OPERPAR	M segme	nt of the U	SER template						
	OPERPARM	001	00	00	0000000	00		Start of segment fields			
	OPERSTOR	002	00	00	0000002	00	Bin	STORAGE keyword			
	OPERAUTH	003	00	00	0000002	00	Bin	AUTH keyword: • X'8000' = MASTER • X'4000' = ALL			
								<ul> <li>X'2000' = SYS</li> <li>X'10000' = IO</li> <li>X'0800' = CONS</li> <li>X'0400' = INFO</li> </ul>			
	OPERMFRM	004	00	00	0000002	00	Bin	MFORM keyword: • Bit 0 indicates T • Bit 1 indicates S • Bit 2 indicates J • Bit 3 indicates M • Bit 4 indicates X			

remptate							l leta bellig described
Field name (character data)	Field ID	Flag 1	Flag 2	Field length decimal	Default value	Туре	
OPERLEVL	005	00	00	0000002	00	Bin	LEVEL keyword:
							Bit 0 indicates R
							• Bit 1 indicates I
							• Bit 2 indicates CE
							• Bit 3 indicates E
							Bit 4 indicates IN
							Bit 5 indicates NB
							Bit 6 indicates ALL
							Bit 6 is mutually exclusive with all other bits except Bit 5.
OPERMON	006	00	00	0000002	00	Bin	MONITOR keyword:
							Bit 0 indicates JOBNAMES
							Bit 1 indicates JOBNAMEST
							Bit 2 indicates SESS
							Bit 3 indicates SESST
							Bit 4 indicates STATUS
							Bits 0 and 1 are mutually-exclusive, as are bits 2 and 3.
OPERROUT	007	00	00	0000000	00	Bin	ROUTCODE keyword; 16-bit length bitstring in which each bit indicates a particular ROUTCODE.
OPERLOGC	008	00	00	0000001	00	Bin	LOGCMDRESP keyword.
							Value Meaning when set
							X'80'
							Indicates SYSTEM was specified. X'40'
							Indicates NO was specified.
OPERMGID	009	00	00	00000001	00	Bin	MIGID keyword.
							Value
							Meaning when set
							X'80' Indicates YES was specified.
							X'40'
							Indicates NO was specified.
OPERDOM	010	00	00	0000001	00	Bin	DOM keyword.
							Value Meaning when set
							X'80' Indicates NORMAL was specified.
							X'40' Indicates ALL was specified.
							X'20' Indicates NONE was specified.
OPERKEY	011	00	00	0000000	00	Bin	KEY keyword; maximum length=8
OPERCMDS	012	00	00	00000000	00	Bin	CMDSYS keyword; maximum length=8 (or '*')

	remptate							Field being described				
	Field name (character data)	Field ID	Flag 1	Flag 2	Field length decimal	Default value	Туре					
	OPERUD	013	00	00	0000001	00	Bin	UD keyword.				
								Value Meaning when set				
								X'80'				
								Indicates YES was specified.				
								X'40' Indicates NO was specified.				
	OPERMCNT	014	10	00	00000004	00	Bin	Count of MSCOPE systems				
	OPERMSCP	015	80	00	80000008	00	Bin	MSCOPE systems				
	OPERALTG	016	00	00	00000000	00	Bin	ALTGRP keyword				
								Value Meaning when set				
								X'80' Indicates YES was specified.				
								X'40' Indicates NO was specified.				
	OPERAUTO	017	00	00	0000001	00	Bin	AUTO keyword; X'80' indicates YES; X'40' indicates NO.				
	OPERHC	018	00	00	0000001	00	BIN	HC Keyword; X'80' indicates YES; X'40' indicates NO.				
	OPERINT	019	00	00	0000001	00	BIN	INTIDS Keyword; X'80' indicates YES; X'40' indicates NO.				
	OPERUNKN	020	00	00	0000001	00	BIN	UNKNIDS Keyword; X'80' indicates YES; X'40' indicates NO.				
Following is the WORK ATTRIBUTES segment of the USER template												
	WORKATTR	001	00	80	0000000	00		Start of segment fields				
	WANAME	002	00	80	0000000	00	Char	User name for SYSOUT; maximum length=60				
	WABLDG	003	00	80	00000000	00	Char	Building for delivery; maximum length=60				
	WADEPT	004	00	80	0000000	00	Char	Department for delivery; maximum length=60				
	WAROOM	005	00	80	0000000	00	Char	Room for delivery; maximum length=60				
	WAADDR1	006	00	80	00000000	00	Char	SYSOUT address line 1; maximum length=60				
	WAADDR2	007	00	80	00000000	00	Char	SYSOUT address line 2; maximum length=60				
	WAADDR3	008	00	80	00000000	00	Char	SYSOUT address line 3; maximum length=60				
	WAADDR4	009	00	80	00000000	00	Char	SYSOUT address line 4; maximum length=60				
	WAACCNT	010	00	80	00000000	00	Char	Account number; maximum length=255				
	Following is the	e OMVS seg	gment of t	he USER te	emplate							
	OMVS	001	00	00	00000000	00		Start of segment fields				
	UID	002	00	10	00000004	FF	Int	UID				
	HOME	004	00	00	0000000	00	Char	HOME Path; maximum length=1023				
	PROGRAM	005	00	00	0000000	00	Char	Initial Program; maximum length=1023				
	CPUTIME	006	00	00	00000004	FF	Int	CPUTIMEMAX				
	ASSIZE	007	00	00	00000004	FF	Int	ASSIZEMAX				
	FILEPROC	008	00	00	00000004	FF	Int	FILEPROCMAX				
	PROCUSER	009	00	00	00000004	FF	Int	PROCUSERMAX				
	THREADS	010	00	00	0000004	FF	Int	THREADSMAX				

### Template Field name

(character data)

MMAPAREA

MEMLIMIT

Field ID Flag 1

00

00

011

012

#### Field length Default Flag 2 decimal value Туре 00 0000004 FF Int MMAPAREAMAX 00000000 00 0 Char MEMLIMIT; maximum length = 9

SHMEMMAX	013	00	00	00000000	0	Char	SHMEMMAX; maximum length = 9
Following is th	ne NETVIE	N segmer	t of the US	ER template			
NETVIEW	001	00	00	00000000	00		Start of segment fields
IC	002	00	00	0000000	00	Char	The command or command list to be processed by NetView® for this operator when the operator logs on to Netview; maximum length=255.
CONSNAME	003	00	00	00000000	00	Char	The default MCS console identifier; maximum length=8.
CTL	004	20	00	00000001	00	Bin	CTL keyword – Specifies whether a security check is performed for this NetView operator when they try to use a span or try to do a cross- domain logon.
							Value Meaning when set
							X'00' Indicates CTL was not specified or CTL(SPECIFIC) was specified.
							X'80' Indicates CTL(GLOBAL) was specified.
							X'40'
							Indicates CTL(GENERAL) was specified.
MSGRECVR	005	20	00	00000001	00	Bin	MSGRECVR keyword
							Value Meaning when set
							X'00'
							Indicates the operator can receive unsolicited messages that are not routed to a specific NetView operator.
							X'80'
							Indicates the operator cannot receive unsolicited messages that are not routed to a specific NetView operator.
OPCLASSN	006	10	00	00000004	00	Int	Count of operator class values.
OPCLASS	007	80	40	00000002	00	Int	Specifies a NetView scope class for which the operator has authority. This is a 2-byte repeating field. Each member can have fixed-binary values from 1 to 2040.
DOMAINSN	008	10	00	00000004	00	Int	The number of domains the NetView operator controls.
DOMAINS	009	80	00	0000000	00	Char	Specifies the identifier of NetView programs in another NetView domain for which this

operator has authority. This is a variable length (5-character maximum) repeating field.

remptate							Field being described						
Field name (character data)	Field ID	Flag 1	Flag 2	Field length decimal	Default value	Туре							
NGMFADMN	010	20	00	00000001	00	Bin	NGMFADMN keyword						
							Value Meaning when set						
							X'00' The NetView operator does not have administrator authority to the NetView Graphic Monitor Facility (NGMF).						
							X'80' The NetView operator has administrator authority to the NetView graphic monitor facility (NGMF).						
NGMFVSPN	011	00	00	0000000	00		NetView Graphic Monitor Facility view span options; maximum length=8						
Following is the DCE segment of the USER template													
DCE	001	00	00	00000000	00		Start of segment fields						
UUID	002	00	00	0000036	FF	Char	User's DCE principal's UUID; exactly 36 characters, in the format <i>nnnnnnnnnnnnnnnnnnnnnnnnnnnnnnnnnnnn</i>						
DCENAME	003	00	00	0000000	00	Char	User's DCE principal name; maximum length=1023						
HOMECELL	004	00	00	0000000	00	Char	Home cell for this DCE user; maximum length=1023, and it must start with either // or /.:/						
HOMEUUID	005	00	00	0000036	FF	Char	Home cell UUID; exactly 36 characters, in the format <i>nnnnnnn-nnnn-nnnn-nnnn- nnnnnnnnnn</i> where <i>n</i> is any hexadecimal digit.						
DCEFLAGS	006	20	00	0000001	00	Bin	User flags						
DPASSWDS	007	00	00	0000000	00	Char	Current DCE password						
DCEENCRY	008	00	00	00000071	00	Bin	PW mask/encrypt key						
Following is t	the OVM seg	ment of tl	he USER te	emplate									
OVM	001	00	00	00000000	00		Start of segment fields						
UID	002	00	00	00000004	FF	Int	OVM - UID						
HOME	003	00	00	00000000	00	Char	Home path; maximum length=1023						
PROGRAM	004	00	00	00000000	00	Char	Initial program; maximum length=1023						
FSROOT	005	00	00	00000000	00	Char	File system root; maximum length=1023						
Following is t	the LNOTES	segment	of the USE	R template									
LNOTES	001	00	00	00000000	00		Start of segment fields						
SNAME	002	00	14	00000000	00	Char	User's short name; maximum length=64						
Following is t	the NDS seg	ment of th	ne USER te	emplate									
NDS	001	00	00	00000000	00		Start of segment fields						
UNAME	002	00	14	00000000	00	Char	User's user name; maximum length=246						
Following is t	the KERB se	gment of	the USER t	template									
KERB	001	00	00	00000000	00		Start of segment fields						
KERBNAME	002	00	00	00000000	00	Char	Kerberos principal name						
MINTKTLF	003	00	00	0000000	00	Char	Reserved for IBM's use.						
MAXTKTLF	004	00	00	00000000	00	Char	Maximum ticket life						

•							5
Field name (character data)	Field ID	Flag 1	Flag 2	Field length decimal	Default value	Туре	
DEFTKTLF	005	00	00	00000000	00	Char	Reserved for IBM's use.
SALT	006	00	00	00000000	00	Char	Current key salt
ENCTYPE	007	00	00	00000000	00	Char	Encryption type
CURKEYV	008	00	00	0000000	00	Char	Current key version
CURKEY	009	00	00	0000000	00	Char	Current DES key
PREVKEYV	010	00	00	0000000	00	Char	Previous key version
PREVKEY	011	00	00	0000000	00	Char	Previous DES key
ENCRYPT	012	00	00	00000004	55	Bin	Encryption types for SETROPTS KERBLVL(1)
Following is the	e PROXY se	egment of	the USER	template			
PROXY	001	00	00	0000000	00		Start of segment fields
LDAPHOST	002	00	00	00000000	00	Char	LDAP server URL; maximum length: 1023
BINDDN	003	00	00	0000000	00	Char	Bind distinguished name; maximum length: 1023
BINDPW	004	00	08	0000000	00	Char	Bind password; maximum length: 128
BINDPWKY	005	00	08	00000071	00	Char	Bind password mask or encrypt key
Following is the	e EIM segm	nent of the	e USER ten	nplate			
EIM	001	00	00	00000000	00	Char	Start of segment fields
LDAPPROF	1	00	00	00000000	00	Char	LDAPBIND profile name

# **Connect Template for the Restructured Database**

The connect template is included to maintain compatibility with previous releases. You can continue to code macros to manipulate CONNECT data. This template is provided to show what fields continue to be supported. Information that was formerly stored in CONNECT profiles was moved to the USER profile. The information is in the CGGRPCT repeat group, and the fields are prefixed by "CG".

	NOT programming interface information	٦
REVOKEDT RESUMEDT		
	End of NOT programming interface information	

**Note:** Application developers should not depend on being able to use RACROUTE REQUEST=EXTRACT for the BASE segment fields on any security product other than RACF. These products are expected to support only such segments as DFP and TSO.

Field being described

The contents of the connect template are as follows:

#### Template

•							5
Field name (character data)	Field ID	Flag 1	Flag 2	Field length decimal	Default value	Туре	
CONNECT	001	00	00	0000000			
ENTYPE	002	00	00	00000001		Int	The number (3) corresponding to connect profiles.
VERSION	003	00	00	0000001		Int	The version field from the profile. Always X'01'.
AUTHDATE	004	00	A0	0000003		Date	The date the user was connected to the group.
AUTHOR	005	00	80	80000008		Char	The owner (user ID) of the connect entry.
LJTIME	006	01	00	00000004		Time	The time that RACROUTE REQUEST=VERIFY was last issued for this user and group.
LJDATE	007	01	20	0000003		Date	The date that RACROUTE REQUEST=VERIFY was last issued for this user and group.
UACC	008	20	80	00000001		Bin	The default universal access authority assigned to the user for this group.
							Bit
							Meaning when set
							0 ALTER access
							1
							CONTROL access
							UPDATE access
							3 READ access
							4
							EXECUTE access
							5–6 Reserved for IBM's use

**EXECUTE** access The number of RACROUTE REQUEST=VERIFY INITCNT 0000002 009 01 00 Int macro instructions issued for this user and group. FLAG1 010 20 80 0000001 Bin Identifies the user as having (bit 0 is on) or not having the ADSP attribute.

7

Field name													
(character data)	Field ID	Flag 1	Flag 2		eld len cimal		De val	fault lue	Туре				
FLAG2	011	20	80	0000001					Bin	Identifies the user as having (bit 0 is on) or not having the group-SPECIAL attribute.			
FLAG3	012	20	80	00	00000	)1			Bin	Identifies the user as having (bit 0 is on) or not having the group-OPERATIONS attribute.			
FLAG4	013	20	80	00	00000	01			Bin	Identifies the user as having (bit 0 is on) or not having the REVOKE attribute.			
FLAG5	014	20	80	00	00000	01			Bin	Identifies the user as having (bit 0 is on) or not having the GRPACC attribute.			
NOTRMUAC	015	20	80	0000001					Bin	Identifies whether the user must be authorized by the PERMIT command with at least READ authority to access a terminal. (If not, RACF uses the terminal's universal access authority.) If bit 0 is on, the user must be specifically authorized to use the terminal.			
GRPAUDIT	016	20	80	00	00000	)1			Bin	Identifies the user as having (bit 0 is on) or not having the group-AUDITOR attribute.			
REVOKEDT	017	00	20	00	00000	00			Date	The date the user will be revoked. This field either has length 0, or contains a 3-byte revoke date.			
RESUMEDT	018	00	20	00	00000	00			Date	The date the user will be resumed. This field either has length 0, or contains a 3-byte resume date.			
Field name	Field ID	Flag 1	Flag 2	Con	nbinat	ion fi	eld II	Ds	Туре				
The following are the COMBINATION fields.													
DEFDATE	000	40	00	00 4	00 0	00 0	00 0	00 0	Char	Combination.			
CREADATE	000	40	00	00 4	00 0	00 0	00 0	00 0	Char	Fields.			
OWNER	000	40	00	00 5	00 0	00 0	00 0	00 0	Char				

# Data Set Template for the Restructured Database

	NOT programming interface information
ACL2VAR	
AUDITQF	
AUDITQS	
CATEGORY	
FIELD	
FLDCNT	
FLDFLAG	
FLDNAME	
FLDVALUE	
NUMCTGY	
	End of NOT programming interface information

The data set template describes the fields of the data set profiles in a RACF database.

**Note:** Application developers should not depend on being able to use RACROUTE REQUEST=EXTRACT for the BASE segment fields on any security product other than RACF. These products are expected to support only such segments as DFP and TSO.

The contents of the data set template are as follows:

Template							Field being described
Field name (character data)	Field ID	Flag 1	Flag 2	Field length decimal	Default value	Туре	
DATASET	001	00	00	0000000	00		
ENTYPE	002	00	00	00000001	04	Int	The number (4) corresponding to data set profiles.
VERSION	003	00	00	0000001	01	Int	The version field from the profile. Always X'01'.
CREADATE	004	00	20	0000003	FF	Date	The date the data set was initially defined to RACF; 3-byte date.
AUTHOR	005	00	00	0000008	FF	Char	The owner of the data set.
LREFDAT	006	01	20	0000003	FF	Date	The date the data set was last referenced; 3- byte date.
LCHGDAT	007	01	20	0000003	FF	Date	The date the data set was last updated; 3-byte date.
ACSALTR	008	01	00	0000002	FF	Int	The number of times the data set was accessed with ALTER authority.
ACSCNTL	009	01	00	0000002	FF	Int	The number of times the data set was accessed with CONTROL authority.
ACSUPDT	010	01	00	0000002	FF	Int	The number of times the data set was accessed with UPDATE authority.
ACSREAD	011	01	00	0000002	FF	Int	The number of times the data set was accessed with READ authority.

remptate							r lett being described
Field name (character data)	Field ID	Flag 1	Flag 2	Field length decimal	Default value	Туре	
UNIVACS	012	20	00	0000001	00	Bin	The universal access authority for the data set.
							Bit Meaning when set
							<b>0</b> ALTER access
							1 CONTROL access
							2 UPDATE access
							3 READ access
							4 EXECUTE access
							5-6 Reserved for IBM's use
							7 EXECUTE access
FLAG1	013	20	00	0000001	00	Bin	Identifies whether the data set is a group data set. If bit 0 is on, the data set is a group data set.
AUDIT	014	20	00	0000001	00	Bin	Audit Flags. <b>Bit</b>
							Meaning when set
							O Audit all accesses
							1 Audit successful accesses
							2 Audit accesses that fail
							3 No auditing
							4–7 Reserved for IBM's use
GROUPNM	015	00	00	0000008	FF	Char	The current connect group of the user who created this data set.
DSTYPE	016	20	00	0000001	00	Bin	Identifies the data set as a VSAM, non-VSAM (or generic), MODEL or TAPE data set.
							Bit
							Meaning when set O
							VSAM data set (non-VSAM if this bit is set to 0)
							1 MODEL profile
							2 Type = TAPE when set on
							3-7 Reserved for IBM's use
LEVEL	017	00	00	0000001	FF	Int	Data set level.
DEVTYP	018	00	00	00000004	FF	Bin	The type of device on which the data set resides; only for non-model, discrete data sets.
DEVTYPX	019	00	00	0000008	FF	Char	The EBCDIC name of the device type on which the data set resides; only for non-model, discrete data sets.

remptate							i lota bollig accorbed
Field name (character data)	Field ID	Flag 1	Flag 2	Field length decimal	Default value	Туре	
GAUDIT	020	20	00	00000001	00	Bin	Global audit flags. (Audit options specified by a user with the AUDITOR or group-AUDITOR attribute.)
							Bit
							Meaning when set
							<b>0</b> Audit all accesses
							1 Audit successful accesses
							<b>2</b> Audit accesses that fail
							<b>3</b> No auditing
							<b>4–7</b>
							Reserved for IBM's use
INSTDATA	021	00	00	0000000	00	Char	Installation data; maximum length=255.
GAUDITQF	025	00	00	0000001	FF	Bin	Global audit FAILURES qualifier.
							The AUDITQS, AUDITQF, GAUDITQS, and GAUDITQF fields have the following format:
							Value Meaning when set
							X'00' Log access at READ level
							X'01' Log access at UPDATE level
							X'02'
							Log access at CONTROL level
							X'03' Log access at ALTER level
AUDITQS	022	00	00	0000001	FF	Bin	Audit SUCCESS qualifier.
AUDITQF	023	00	00	0000001	FF	Bin	Audit FAILURES qualifier.
GAUDITQS	024	00	00	0000001	FF	Bin	Global audit SUCCESS qualifier.
WARNING	026	20	00	00000001	00	Bin	Identifies the data set as having (bit 7 is on) or not having the WARNING attribute.
SECLEVEL	027	00	00	0000001	FF	Int	Data set security level.
NUMCTGY	028	10	00	00000004	00	Int	The number of categories.
CATEGORY	029	80	00	00000002	00	Bin	A list of numbers corresponding to the categories to which this data set belongs.
NOTIFY	030	00	00	00000000	00	Char	User to be notified when access violations occur against a data set protected by this profile.
RETPD	031	00	00	0000000	00	Int	The number of days protection is provided for the data set. If used, the field will be a two-byte binary number.
ACL2CNT	032	10	00	00000004	00	Int	The number of program and user combinations currently authorized to access the data set.
PROGRAM	033	80	00	0000008	00	Char	The name of a program currently authorized to access the data set, or a 1-byte flag followed by 7 bytes reserved for IBM's use.
USER2ACS	034	80	00	80000008	00	Char	User ID or group.
PROGACS	035	80	00	0000001	00	Bin	The access authority of the program and user combinations.

Field name (character data)	Field ID	Flag 1	L Flag	g 2	Field len decimal	gth	Default value	Туре		
PACSCNT	036	80	00		0000000	2	00	Int		Access count.
ACL2VAR	037	80	00		0000000	0	00	Char		Additional conditional data, 9-byte length, in which the the 1st byte tells what kind of access is allowed and the remaining 8 bytes contain the data.
FLDCNT	038	10	00		0000000	4	00			Reserved for IBM's use.
FLDNAME	039	80	00		0000000	8	00			Reserved for IBM's use.
FLDVALUE	040	80	00		0000000	0	00			Reserved for IBM's use.
FLDFLAG	041	A0	00		0000000	1	00			Reserved for IBM's use.
VOLCNT	042	10	00		0000000	4	00	Int		The number of volumes containing the data set.
VOLSER	043	80	00		0000000	6	00	Char		A list of the serial numbers of the volumes containing the data set.
ACLCNT	044	10	00		0000000	4	00	Int		The number of users and groups currently authorized to access the data set.
USERID	045	80	00		0000000	8	00	Char		The user ID or group name of each user or group authorized to access the data set.
USERACS	046	A0	00		0000000	1	00	Bin		The access authority that each user or group has for the data set.
										Bit Maaring when eat
										Meaning when set 0
										ALTER access
										1 CONTROL access
										2 UPDATE access
										3 READ access
										4
										EXECUTE access
										5–6 Reserved for IBM's use
										7
										NONE access
ACSCNT	047	80	00		0000000	2	00	Int		The number of times the data set was accessed by each user or group.
USRCNT	048	10	00		0000000		00	Int		Reserved for installation's use.
USRNM USRDATA	049 050	80 80	00 00		0000000		00 00			Reserved for installation's use. Reserved for installation's use.
USRFLG	051	A0	00		0000000		00			Reserved for installation's use.
SECLABEL	052	00	00		0000000	8	00	Char		Security label.
Field name	Field ID	Flag 1	Flag 2	Com	ibination f	ïeld I	Ds		Туре	
Following are	the COMB	INATION	l fields o	of the	Data Set 1	Temp	late			
DEFDATE	000	40	00	004	000	000	000	000	Char	Combination.
AUTHDATE	000	40	00	004	000	000	000	000	Char	Fields.
OWNER	000	40	00	005	000	000	000	000	Char	
UACC	000	40	00	012	000	000	000	000		

	Field							
Field name	ID	Flag 1	Flag 2	Combi	nation f	ield IDs		
ACL2	000	40	00	033	034	035	036	037
ACL2A3	000	40	00	033	034	035	037	000
ACL2A2	000	40	00	033	034	035	036	000
ACL2A1	000	40	00	033	034	035	000	000
FIELD	000	40	00	039	040	041	000	000
VOLUME	000	40	00	043	000	000	000	000
ACL	000	40	00	045	046	047	000	000
ACL1	000	40	00	045	046	000	000	000
USERDATA	000	40	00	049	050	051	000	000

#### Field being described

Field being described

Туре

Field name (character data)	Field ID	Flag 1	Flag 2	Field length decimal	Default value	Туре						
Following is the DFP segment of the Data Set Template												
DFP	001	00	00	0000000	00		Start of segment fields					
RESOWNER	002	00	00	80000008	FF	Char	Resource owner; must represent a user ID or group name					

#### Template

ld name aracter ta)	Field ID	Flag 1	Flag 2	Field length decimal	Default value	Туре							
Following is the TME segment of the Data Set Template													
TME	001	00	00	0000000	00		Start of segment fields						
ROLEN	002	10	00	0000004	00	Int	Count of role-access specifications						
ROLES	003	80	00	00000000	00	Char	Role-access specifications						

# **General Template for the Restructured Database**

	NOT programming	interface information	
ACL2RSVD AUDITQF AUDITQS CATEGORY CURKEY CURKEYV	ENCTYPE FIELD FLDCNT FLDFLAG FLDNAME FLDVALUE	GAUDITQF GAUDITQS MEMCNT MEMLIST NUMCTGY PREVKEY	PREVKEYV RACLDSP RACLHDR SALT SSKEY

The general template describes the fields of general resource profiles in a RACF database.

#### End of NOT programming interface information

**Note:** Application developers should not depend on being able to use RACROUTE REQUEST=EXTRACT for the BASE segment fields on any security product other than RACF. These products are expected to support only such segments as DFP and TSO.

The contents of the general template are as follows:

Template							Field being described
Field name (character data)	Field ID	Flag 1	Flag 2	Field length decimal	Default value	Туре	
The following	is the BASE	segment	of the GE	NERAL template			
GENERAL	001	00	00	0000000	00		
ENTYPE	002	00	00	00000001	05	Int	The number (5) corresponding to profiles for resources defined in the class descriptor table.
VERSION	003	00	00	0000001	01	Int	The version field from the profile. Always X'01'.
CLASTYPE	004	00	00	00000001	FF	Int	The class to which the resource belongs (from the ID=class-number operand of the ICHERCDE macro).
DEFDATE	005	00	20	0000003	FF	Date	The date the resource was defined to RACF.
OWNER	006	00	00	80000008	FF	Char	The owner of the resource.
LREFDAT	007	01	20	0000003	FF	Date	The date the resource was last referenced.
LCHGDAT	008	01	20	0000003	FF	Date	The date the resource was last updated.
ACSALTR	009	01	00	00000002	FF	Int	The number of times the resource was accessed with ALTER authority.
ACSCNTL	010	01	00	00000002	FF	Int	The number of times the resource was accessed with CONTROL authority.
ACSUPDT	011	01	00	00000002	FF	Int	The number of times the resource was accessed with UPDATE authority.
ACSREAD	012	01	00	0000002	FF	Int	The number of times the resource was accessed with READ authority.

Field name (character data)	Field ID	Flag 1	Flag 2	Field length decimal	Default value	Туре	
UACC	013	20	80	0000001	00	Bin	The universal access authority for the resource.
							Bit
							Meaning when set
							0 ALTER access
							1
							CONTROL access
							2 UPDATE access
							3
							READ access
							4 EXECUTE access
							5-6
							Reserved for IBM's use
							7 NONE access.
	014	20	00	0000001	00	Dia	
AUDIT	014	20	00	0000001	00	Bin	Audit flags. <b>Bit</b>
							Meaning when set
							<b>0</b> Audit all accesses
							1
							Audit successful accesses
							2 Audit accesses that fail
							3
							No auditing
							4-7 Reserved for IBM's use
	01 5	20	00	0000001	00	Test	
	015	20	00	00000001	00	Int	Resource level.
GAUDIT	016	20	00	0000001	00	Bin	Global audit flags. <b>Bit</b>
							Meaning when set
							Audit all accesses
							Audit successful accesses
							2 Audit accesses that fail
							3
							No auditing
							4–7 Reserved for IBM's use
	04 1	00	00	00000000	00	Oh a	
INSTDATA	017	00	00	0000000	00	Char	Installation data; maximum length=255.

remptate							Field being described
Field name (character data)	Field ID	Flag 1	Flag 2	Field length decimal	Default value	Туре	
GAUDITQF	021	00	00	0000001	FF	Bin	Global audit FAILURES qualifier.
							The AUDITQS, AUDITQF, GAUDITQS, and GAUDITQF fields have the following format:
							Value Meaning X'00' Log access at READ authority X'01'
							Log access at UPDATE authority X'02'
							Log access at CONTROL authority <b>X'03'</b> Log access at ALTER authority
AUDITQS	018	00	00	0000001	FF	Bin	Audit SUCCESS qualifier. (Audit options specified by a user with the AUDITOR or group-AUDITOR attribute.)
							Bit
							Meaning when set
							O Audit all accesses
							1
							Audit successful accesses
							2
							Audit accesses that fail
							3 No auditing
							4–7
							Reserved for IBM's use
AUDITQF	019	00	00	00000001	FF	Bin	Audit FAILURES qualifier. (Audit options specified by a user with the AUDITOR or group-AUDITOR attribute.)
							Bit
							Meaning when set
							<b>0</b> Audit all accesses
							1
							Audit successful accesses
							2
							Audit accesses that fail
							3 No auditing
							<b>4–7</b>
							Reserved for IBM's use

Field name (character							
data)	Field ID	Flag 1	Flag 2	Field length decimal	Default value	Туре	
GAUDITQS	020	00	00	0000001	FF	Bin	Global audit SUCCESS qualifier. (Audit options specified by a user with the AUDITOR or group-AUDITOR attribute.)
							Bit
							Meaning when set
							0 Audit all accesses
							1 Audit successful accesses
							2 Audit accesses that fail
							<b>3</b> No auditing
							4–7 Reserved for IBM's use
WARNING	022	20	00	0000001	00	Bin	Identifies the data set as having (bit 7 is on) or not having the WARNING attribute.
RESFLG	023	20	00	0000001	00	Bin	Resource profile flags:
							Bit Meaning when set
							<b>0</b> TAPEVOL can only contain one data set.
							<b>1</b> TAPEVOL profile is automatic.
							2 Maintain TVTOC for TAPEVOL.
							<b>3–7</b> Reserved for IBM's use
TVTOCCNT	024	10	00	00000004	00	Int	The number of TVTOC entries.
TVTOCSEQ	025	80	00	00000002	00	Int	The file sequence number of tape data set.
TVTOCCRD	026	80	20	0000003	00	Date	The date the data set was created.
TVTOCIND	027	A0	00	00000001	00	Bin	Data set profiles flag (RACF indicator bit):
							Bit Meaning when set
							<b>1</b> Discrete data set profile exists
							2–7 Reserved for IBM's use
TVTOCDSN	028	80	00	00000000	00	Char	The RACF internal name.
TVTOCVOL	029	80	00	0000000	00	Char	This field is a list of the volumes on which the tape data set resides.
TVTOCRDS	030	80	00	0000000	00	Char	The name used when creating the tape data set; maximum length=255.
NOTIFY	031	00	00	0000000	00	Char	The user to be notified when access violations occur against resource protected by this profile.
LOGDAYS	032	20	00	0000001	00	Bin	The days of the week the TERMINAL cannot be used. (Bit 0 equals Sunday, bit 1 equals Monday, and so on).
LOGTIME	033	00	00	00000000	00	Time	The time of the day the TERMINAL can be used.
LOGZONE	034	00	00	00000000	00	Bin	The time zone in which the terminal is located.
NUMCTGY	035	10	00	00000004	00	Int	Number of categories.

ACSCNT

USRCNT

USRNM

USRDATA

SECLABEL

ACL2CNT

ACL2NAME

ACL2UID

ACL2ACC

USRFLG

A0

Bin

Access authority.

Field name (character data)	Field ID	Flag 1	Flag 2	Field length decimal	Default value	Туре
CATEGORY	036	80	00	0000002	00	Int
SECLEVEL	037	00	00	0000001	FF	Int
FLDCNT	038	10	00	00000004	00	Int
FLDNAME	039	80	00	0000008	00	
FLDVALUE	040	80	00	00000000	00	
FLDFLAG	041	A0	00	0000001	00	
APPLDATA	042	00	00	00000000	00	Char
MEMCNT	043	10	80	00000004	00	Int
MEMLST	044	80	80	00000000	00	Bin
VOLCNT	045	10	00	0000004	00	Int
VOLSER	046	80	00	0000006	00	Char
ACLCNT	047	10	80	00000004	00	Int
USERID	048	80	80	0000008	00	Char
USERACS	049	A0	80	0000001	00	Bin

Туре	
Int	List of categories.
Int	Resource security level.
Int	Reserved for IBM's use.
	Reserved for IBM's use.
	Reserved for IBM's use.
	Reserved for IBM's use.
Char	Application data.
Int	The number of members.
Bin	The resource group member. For SECLABEL class, a 4-byte SMF ID.
Int	Number of volumes in tape volume set.
Char	Volume serials of volumes in tape volume set.
Int	The number of users and groups currently authorized to access the resource.
Char	The user ID or group name of each user or group authorized to access the resource.
Bin	The access authority that each user or group has for the resource.
	Bit Meaning when set
	0 ALTER access
	1 CONTROL access
	2 UPDATE access
	3 READ access 4
	EXECUTE access
	Reserved for IBM's use
	7 NONE access
	<b>Note:</b> Each of the above access authority fields
	have mutually-exclusive bits with the exception of EXECUTE+NONE.
Int	The number of times the resource was accessed by each user or group.
Int	Reserved for installation's use. Reserved for installation's use. Reserved for installation's use. Reserved for installation's use.
Char	Security label.
Int	Number of entries in conditional access list.
Bin	1 indicator byte; 7 bytes reserved for IBM's use.
Char	User ID or group.
Din	

ACL2

ACL2A3

FLTRLST1

FLTRLST2

CERTRING

CERTRNG2

**CERTRNG3** 

#### Field being described

•										0
Field name (character data)	Field ID	) Flag :	1 Flag		Field len decimal	gth	Default value	Туре		
ACL2ACNT	060	80	00		0000000	)2	00	Int		Access count.
ACL2RSVD	061	80	00		0000000	00	00	Bin		Conditional data. Reserved for IBM's use.
RACLHDR	062	00	00		0000002	20	00	Bin		RACGLIST header.
RACLDSP	063	00	00		0000000	00	00	Bin		RACGLIST dataspace information.
FILTERCT	064	10	00		0000000	)4	00			Number of names that Hash to this DIGTNMAP Profile.
FLTRLABL	065	80	00		0000000	00	00			Label associated with this DIGTNMAP Mapping (matches NMAPLABL for user named by FLTRUSER or user irrmulti.)
FLTRSTAT	066	A0	00		0000000	)1	00			Trust status – bit 0 on for trusted.
FLTRUSER	067	80	00		0000000	00	00			User ID or criteria profile name.
FLTRNAME	068	80	00		0000000	00	00			Unhashed issuer's name filter used to create this profile name, (max of 255), followed by a separator, (X'4A'), and the unhashed subject's name filter used to create this profile name, (max of 255).
FLTRSVD1	069	80	00		0000000	00	00			Reserved for IBM's use.
FLTRSVD2	070	80	00		0000000	00	00			Reserved for IBM's use.
FLTRSVD3	071	80	00		0000000	00	00			Reserved for IBM's use.
FLTRSVD4	072	80	00		0000000	00	00			Reserved for IBM's use.
FLTRSVD5	073	80	00		0000000	00	00			Reserved for IBM's use.
RACDHDR	074	00	08		0000000	00	00	Bin		CACHECLS header.
Field name	Field ID	Flag 1	Flag 2	Com	bination	field I	Ds		Туре	
Following is t	he COMBII	NATION	segment	of the	e GENER/	AL tem	nplate.			
CREADATE	000	40	00	005	000	000	000	000		Combination.
AUTHDATE	000	40	00	005	000	000	000	000		Fields.
AUTHOR	000	40	00	006	000	000	000	000		
TVTOC	000	48	00	025	026	027	028	029		
	000	40	00	030	000	000	000	000		
LOGINFO	000	40	00	032	033	034	000	000		
FIELD	000	40	00	039	040	041	000	000		
ACL	000	40	00	048	049	050	000	000		
ACL1	000	40	00	048	049	000	000	000		
USERDATA	000	40	00	052	053	054	000	000		
	000	40	00	0.0.0	050	050	0(0	0/1		Constitution of access list

Conditional access list Conditional access list Combo field for FILTER Combo field for FILTER

Digital Certificate Data.

Template							Field b
Field name (character data)	Field ID	Flag 1	Flag 2	Field length decimal	Default value	Туре	
Following is t	he SESSION	l segmen	t of the GE	NERAL templat	e.		
SESSION	001	00	00	00000000	00		Start o
SESSKEY	002	00	00	00000000	00	Bin	Sessio
SLSFLAGS	003	20	00	00000001	00	Bin	Sessio
							Bit
							М
							0 Sl
							1–7
							Re
KEYDATE	004	00	00	00000004	00	Date	Last da the for and c= on this Progra
KEYINTVL	005	00	00	0000002	00	Int	Numbe
SLSFAIL	006	00	00	00000002	00	Int	Curren
MAXFAIL	007	00	00	00000002	00	Int	Numbe
SENTCNT	008	10	00	00000004	00	Int	Numbe
SENTITY	009	80	00	0000035	00	Char	Entity
SENTFLCT	010	80	00	0000002	00	Int	Numbe
CONVSEC	011	20	00	0000001	00	Bin	Conver
							Value M
							<b>X'40'</b> Co
							X'50'
							Pe
							<b>X'60'</b> Us
							X'70'
							Us
							ېو <b>X'80'</b>
							Se
Following is t	he DLFDATA	segment	t of the GE	NERAL templat	e.		
DLFDATA	001	00	00	00000000	00		Start o
RETAIN	002	20	00	0000001	00	Bin	Retain
JOBNMCNT	003	10	00	00000004	00	Int	Count
JOBNAMES	004	80	00	00000000	00	Char	Jobnar
Following is t	he SSIGNO	N segmen	t of the GE	ENERAL templat	te.		
SSIGNON	001	00	00	00000000	00		Start o
SSKEY	002	00	00	00000000	00	Bin	Secure
Following is t	he STDATA :	segment	of the GEN	ERAL template			
STDATA	001	00	00	00000000	00		Start o
STUSER	002	00	00	80000008	40	Char	User II
STGROUP	003	00	00	0000008	40	Char	Group

Start of segment fields
Session key; maximum length = 8
Session flag byte
Bit Meaning when set
0
SLSLOCK—This profile is locked out
1-7 Reserved for IBM's use
Last date session key was changed. It is in the format <i>OcyyddF</i> where <i>c</i> =0 for 1900–1999 and <i>c</i> =1 for 2000–2099. For more information on this MVS-returned format, see <i>z/OS MVS</i> <i>Programming: Assembler Services Guide</i> .
Number of days before session key expires
Current number of invalid attempts
Number of invalid attempts before lockout
Number of session entities in list
Entity name
Number of failed attempts for this entity
Conversation security.
Value Meaning
X'40' Conversation security X'50'
Persistent verification
X'60' User ID and password already verified
X'70'
User ID and password already verified plus persistent verification
X'80' Security none
Start of segment fields
Retain flag byte
Count of jobnames
Jobnames; maximum length=8
Start of segment fields
Secured signon key
Start of segment fields
User ID or =MEMBER
Group name or =MEMBER

Field name (character data)	Field ID	Flag 1	Flag 2	Field length decimal	Default value	Туре			
FLAGTRUS	004	20	00	0000001	00	Bin	Trusted flag, X'80' = trusted		
FLAGPRIV	005	20	00	0000001	00	Bin	Privileged flag, X'80' = privileged		
FLAGTRAC	006	20	00	0000001	00	Bin	Trace usage flag X'80' = issue IRR8I2I		
Following is the SVFMR segment of the GENERAL template.									
SVFMR	001	00	00	0000000	00		Start of segment fields		
SCRIPTN	002	00	00	80000008	00	Char	Script name		
PARMN	003	00	00	80000008	00	Char	Parameter name		
Following is the CERTDATA segment of the GENERAL template.									
CERTDATA	001	00	00	0000000	00		Start of segment fields		
CERT	002	00	00	00000000	00	Bin	Digital Certificate		
CERTPRVK	003	00	00	0000000	00	Bin	Private key or key label		
RINGCT	004	10	00	00000004	00	Int	Number of key rings associated with this certificate		
RINGNAME	005	80	00	0000000	00	Char	Profile name of a ring with which this certificate is associated		
CERTSTRT	006	00	00	0000000	00		Date and time from which the certificate is valid. This is an 8-byte TOD format field.		
CERTEND	007	00	00	0000000	00		Date and time after which the certificate is not valid. This is an 8-byte TOD format field.		
							The CERTCT repeat group identifies the certificates that are associated with a key ring. It is used <b>only</b> with DIGTRING profiles.		
CERTCT	008	10	00	00000004	00	Int	The number of certificates associated with this key ring		
CERTNAME	009	80	00	00000000	00	Char	The profile name of the certificate		
CERTUSAG	010	80	00	00000004	00	Bin	Certificate usage in ring:		
							• X'00000000' – PERSONAL		
							• X'00000001' – SITE		
							• X'0000002' – CERTAUTH		
CERTDFLT	011	80	00	0000001	00	Bin	Verifies if it is the default certificate:		
							• X'00' – Not the default		
							• X'80' – The default		
CERTSJDN	012	80	00	0000000	00	Bin	The subject name of the entity to whom the certificate is issued. This field is a BER-encoded format of the subject's distinguished name as contained in the certificate		
CERTLABL	013	80	00	0000000	00	Char	Label associated with the certificate		
CERTRSV1	014	80	00	0000000	00		Reserved for IBM's use.		
CERTRSV2	015	80	00	00000000	00		Reserved for IBM's use.		
CERTRSV3	016	80	00	0000000	00		Reserved for IBM's use.		
CERTRSV4	017	80	00	00000000	00		Reserved for IBM's use.		
CERTRSV5	018	80	00	0000000	00		Reserved for IBM's use.		
CERTRSV6	019	80	00	00000000	00		Reserved for IBM's use.		
CERTRSV7	020	80	00	00000000	00		Reserved for IBM's use.		
CERTRSV8	021	80	00	00000000	00		Reserved for IBM's use.		

•							5
Field name (character data)	Field ID	Flag 1	Flag 2	Field length decimal	Default value	Туре	
CERTRSV9	022	80	00	0000000	00		Reserved for IBM's use.
CERTRSVA	023	80	00	0000000	00		Reserved for IBM's use.
CERTRSVB	024	80	00	0000000	00		Reserved for IBM's use.
CERTRSVC	025	80	00	0000000	00		Reserved for IBM's use.
CERTRSVD	026	80	00	0000000	00		Reserved for IBM's use.
CERTRSVE	027	80	00	0000000	00		Reserved for IBM's use.
CERTRSVF	028	80	00	0000000	00		Reserved for IBM's use.
CERTRSVG	029	80	00	0000000	00		Reserved for IBM's use.
CERTRSVH	030	80	00	0000000	00		Reserved for IBM's use.
CERTRSVI	031	80	00	0000000	00		Reserved for IBM's use.
CERTRSVJ	032	80	00	0000000	00		Reserved for IBM's use.
CERTRSVK	033	80	00	0000000	00		Reserved for IBM's use.
CERTPRVT	034	00	00	00000004	00	Bin	Associated key type:
							<ul> <li>X'00000000' – No associated key,</li> </ul>
							• X'00000001' – PKCS DER-encoded,
							• X'00000002'> – ICSF token label,
							• X'0000003' – PCICC label,
							<ul> <li>X'00000004' – DSA,</li> <li>&gt;X'00000005' – ICSF public token label</li> </ul>
CERTPRVS	035	00	00	00000004	00	Int	Private key size in bits
CERTLSER	036	00	00	00000004	00	Bin	The low order 8 bytes of the last certificate that
CENTESEN	000	00	00	0000000	00	Din	was signed with this key. This field is used with DIGTCERT profiles only
RINGSEQN	037	00	00	0000004	00	Int	Ring change count
Following is the	e TME segn	nent of th	e GENERA	L template.			
TME	001	00	00	0000000	00		Start of segment fields
PARENT	002	00	00	0000000	00	Char	Parent name
CHILDN	003	10	00	0000004	00	Int	Count of children
CHILDREN	004	80	00	0000000	00	Char	Child names
RESN	005	10	00	00000004	00	Int	Count of resource-access specifications
RESOURCE	006	80	00	00000000	00		Resource-access specifications
GROUPN	007	10	00	00000004	00	Int	Count of groups
GROUPS	008	80	00	80000008	00		Group names
ROLEN	009	10	00	00000004	00	Int	Count of role-access specifications
ROLES	010	80	00	00000000	00	Char	Role-access specifications
Following is the	e KERB seg	gment of t	he GENER	AL template			
KERB	001	00	00	00000000	00		Start of segment fields
KERBNAME	002	00	00	00000000	00	Char	Kerberos realm name
MINTKTLF	003	00	00	00000000	00	Char	Minimum ticket life
MAXTKTLF	004	00	00	00000000	00	Char	Maximum ticket life
DEFTKTLF	005	00	00	00000000	00	Char	Default ticket life
SALT	006	00	00	00000000	00	Char	Current key salt

Field name (character				Field length	Default						
data)	Field ID	Flag 1	Flag 2	decimal	value	Туре					
ENCTYPE	007	00	00	0000000	00	Char	Encryption type				
CURKEYV	800	00	00	00000000	00	Char	Current key version				
CURKEY	009	00	00	00000000	00	Char	Current DES key				
PREVKEYV	010	00	00	00000000	00	Char	Previous key version				
PREVKEY	011	00	00	00000000	00	Char	Previous DES key				
ENCRYPT	012	00	00	00000004	55	Char	Encryption types for SETROPTS KERBLVL(1)				
Following is the PROXY segment of the GENERAL template											
PROXY	001	00	00	00000000	00		Start of segment fields				
LDAPHOST	002	00	00	0000000	00	Char	LDAP server URL; maximum length: 1023				
BINDDN	003	00	00	00000000	00	Char	Bind distinguished name; maximum length: 1023				
BINDPW	004	00	08	00000000	00	Char	Bind password; maximum length: 128				
BINDPWKY	005	00	08	00000071	00	Char	Bind password mask or encrypt key				
Following is the EIM segment of the GENERAL template											
EIM	001	00	00	00000000	00		Start of segment fields				
DOMAINDN	002	00	00	0000000	00	Char	EIM Domain Distinguished Names				
OPTIONS	003	00	00	00000004	55	Char	EIM Options				
LOCALREG	004	00	00	0000000	00	Char	Local Registry Name				
KERBREG	005	00	00	0000000	00	Char	Kerberos Registry Name				
X509REG	006	00	00	0000000	00	Char	X509 Registry Name				
Following is th	e ALIAS se	egment of	the GENE	RAL template							
ALIAS	001	00	00	0000000	00		Start of segment fields				
IPLOOK	002	00	10	0000016	00	Bin	IP lookup value				
Following is th	e CDTINFC	) segment	of the GE	NERAL template	9						
CDTINFO	001	00	00	0	0		Start of segment fields				
CDTPOSIT	002	00	00	4	FF	Int	POSIT number for class				
CDTMAXLN	003	00	00	1	8	Int	Maximum length of profile names				
CDTMAXLX	004	00	00	4	FF	Int	Maximum resource or profile name length when using ENTITYX				
CDTDFTRC	005	00	00	1	4	Int	Default return code				
CDTKEYQL	006	00	00	4	0	Int	Number of key qualifiers				
CDTGROUP	007	00	00	8	0	Char	Resource grouping class name				
CDTMEMBR	008	00	00	8	0	Char	Member class name				

Temptate							
Field name (character data)	Field ID	Flag 1	Flag 2	Field length decimal	Default value	Туре	
CDTFIRST	009	00	00	1	X'C0'	Bin	Character restriction for first character of profile name
							Value Meaning
							X'80' Alphabetic
							<b>X'40'</b> National
							X'20' Numeric
							<b>X'10'</b> Special
CDTOTHER	010	00	00	1	X'C0'	Bin	Character restriction for characters of the profile name other than the first character
							Value Meaning
							X'80' Alphabetic
							<b>X'40'</b> National
							X'20' Numeric
							<b>X'10'</b> Special
CDTOPER	011	00	00	1	X'00'	Bin	Operations attribute considered Value
							Meaning X'80'
CDTUACC	010	00	00	1	X'01'	Dia	RACF considers OPERATIONS attribute
CDTUACC	012	00	00	1	XUI	Bin	Default UACC Value
							Meaning X'80' ALTER
							X'40' CONTROL
							X'20' UPDATE
							<b>X'10'</b> READ
							X'08' EXECUTE
							X'04' UACC from ACEE
							<b>X'01'</b> NONE

remptate							Field being described
Field nam (character data)	r	Flag 1	Flag 2	Field length decimal	Default value	Туре	
CDTRACL	013	00	00	1	X'00'	Bin	SETROPTS RACLIST
				_			Value Meaning
							X'00' RACLIST disallowed
							X'80' RACLIST allowed
							X'40' RACLIST required
CDGENL	014	00	00	1	X'00'	Bin	SETROPTS GENLIST
							Value Meaning
							X'80' GENLIST allowed
CDTPRFAL	. 015	00	00	1	X'80'	Bin	Profiles allowed
							Value Meaning
							X'80' Profiles are allowed
CDTSLREQ	016	00	00	1	X'00'	Bin	Security labels required
							Value Meaning
							X'80' Security labels are required
CDTMAC	017	00	00	1	X'80'	Bin	Mandatory access checking (MAC) processing
							Value Meaning
							X'80' Normal mandatory access checks
							X'40' Reverse mandatory access checks
							X'20' Equal mandatory access checks
CDTSIGL	018	00	00	1	X'00'	Bin	ENF Signal
							Value Meaning
							X'80' ENF signal to be sent
CDTCASE	019	00	00	1	X'00'	Bin	Case of profile names
							Value Meaning
							<b>X'00'</b> Upper case
							X'80' ASIS – preserve case
CDTGEN	020	00	00	1	X'80'	Bin	SETROPTS GENERIC
							Value Meaning
							X'80' GENERIC allowed

Field name (character data)	Field ID	Flag 1	Flag 2	Field length decimal	Default value	Туре							
Following is th	Following is the ICTX segment of the GENERAL template												
ICTX	001	00	00	0000000	00		Start of segment fields						
USEMAP	002	00	00	0000001	80	Bin	Application supplied mapping						
							Value Meaning X'80' Use the mapping						
DOMAP	003	00	00	00000001	00	Bin	Identity cache mapping Value Meaning						
							X'80' Do the mapping						
MAPREQ	004	00	00	00000001	00	Bin	Value Meaning X'80'						
							Mapping is required						
MAPTIMEO	005	00	00	0000002	00	Int	Mapping timeout adjustment						

# **Reserved Templates for the Restructured Database**

Five unused templates are defined for future use. The installation must leave this space reserved and not use it.

The contents of the reserved template are as follows:

Template			Field being described				
Field name (character data)	Field ID	Flag 1	Flag 2	Field length decimal	Default value	Туре	
RSVTMP03	001	00	00	0000000	00		
ENTYPE	002	00	00	00000001	00		The number corresponding to the type of profile being described.
VERSION	003	00	00	0000001	00		Template version number.

# Appendix C. RACROUTE Interface to an External Security Manager Product (Non-RACF) on z/VM

The following section contains guidance information for programmers who are implementing a non-RACF external security manager product.

If RACF is not present in the system, an installation can use an external (non-RACF) security product to provide system-security functions. An external security product on z/VM must supply the following items to provide RACROUTE functions equivalent to RACF:

- RPIUCMS module, to initialize the CMS environment in which RACROUTE requests will be issued
- RPIATGCS module, to initialize the GCS environment in which RACROUTE requests will be issued (and an RPIGCS LOADLIB, which holds this module)
- RACROUTE support code, to process the RACROUTE requests.

Details follow on the requirements for providing these functions.

# **Providing RPIUCMS Module**

On z/VM, before issuing RACROUTE requests, a virtual machine must establish an environment in which the requests can be processed. To establish this environment in CMS, the virtual machine executes the RPIUCMS module as shown:

RPIUCMS INIT

When all RACROUTE requests are complete, the CMS virtual machine executes the RPIUCMS module as shown:

RPIUCMS TERM

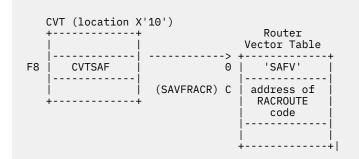
Upon entry to RPIUCMS, register 1 points to a tokenized CMS parameter list. For more information, see *Application Development Guide*.

For the CMS environment the external security product must provide, at a minimum, the following functions in module RPIUCMS:

- For the RPIUCMS INIT function:
  - RPIUCMS must place the entry-point address of the RACROUTE support code in a field within the CMS nucleus of the service machine, as follows:
    - 1. Read the contents of the fullword at displacement 16 (X'10') in virtual storage. That fullword contains the address of a control block known as CVTSECT, or the communications vector table (CVT).
    - 2. Get four fullwords of storage for a router vector table. (The router vector table will contain the pointer to your RACROUTE support code.)
    - 3. Add 248 (X'F8') to the address of the CVT. The fullword at that address within the CVT, named CVTSAF, contains zeros. Replace those zeros with the address of the four fullwords of storage you acquired for the router vector table.
    - 4. Add 12 (X'OC') to the address of the router vector table. At this final address, store the entry point address of the RACROUTE support code. This entry point gets control when a RACROUTE request is made.
  - RPIUCMS should do whatever processing is necessary to initialize the remainder of your RACROUTE support code.

 If initialization of the RACROUTE support code is successful, RPIUCMS should return a zero return code.

The following diagram illustrates the above steps: Establishing a CMS Environment with the RPIUCMS Module



When a RACROUTE request is issued and this environment has not been set up, the CVTSAF field is zero, and the RACROUTE macro ends with return code 4.

- For the RPIUCMS TERM function:
  - RPIUCMS should set the CVTSAF field to zero.
  - RPIUCMS should free the router vector table.
  - RPIUCMS should do whatever cleanup processing the external security manager needs.

# **Providing RPIATGCS Module and RPIGCS LOADLIB**

**On z/VM,** before issuing RACROUTE requests, a virtual machine must establish an environment in order for the requests to be processed. Each GCS virtual machine must have access to supervisor state and authorized GCS functions. To establish a RACROUTE environment in GCS, each authorized member of the GCS group who will be issuing RACROUTE requests must do the following:

1. Enter the GCS command

GLOBAL LOADLIB RPIGCS

2. Enter the GCS command

LOADCMD RPIUGCS RPIATGCS

This command identifies the load module RPIATGCS and assigns it a command name of RPIUGCS.

3. Enter the command

RPIUGCS INIT

When all RACROUTE requests are complete, the GCS virtual machine executes the RPIUGCS command, as shown:

RPIUGCS TERM

Upon entry to RPIATGCS, register 0 and register 1 point to input parameter lists that are set up by the GCS command LOADCMD. For more information, see the description of the LOADCMD in the *z/VM: Group Control System*.

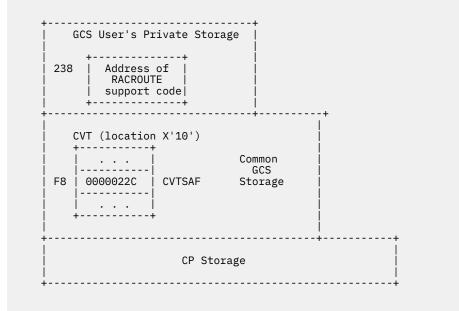
The external security product must provide, at a minimum, the following functions in module RPIATGCS:

- For the RPIUGCS INIT function:
  - RPIUGCS must place the entry-point address of the RACROUTE support code in a field within the GCS nucleus of the service machine, in the following way:

- 1. In common GCS storage, look at the contents of the fullword at displacement 16 (X'10') in virtual storage. That fullword contains the address of a control block known as CVTSECT, or CVT (communications vector table).
- 2. Add 248 (X'F8') to the address of the CVT. The fullword at that address within the CVT, named CVTSAF, contains zeros. Replace those zeros with the following address: 0000022C.
- 3. Add 12 (X'0C') to the address stored at CVTSAF (X'0000022C'). At this final address (X'00000238') in the GCS virtual machine, store the entry-point address of the RACROUTE support code. This entry point gets control when a RACROUTE request is made.
- RPIUGCS should do whatever processing is necessary to initialize the remainder of the RACROUTE support code.
- If initialization of the RACROUTE support code is successful, the RPIUGCS INIT function should return a zero return code.

The following diagram illustrates the steps listed above:

Establishing a RACROUTE Environment in GCS



If a RACROUTE request is issued and this environment has not been set up, the CVTSAF field is zero, and the RACROUTE macro ends with return code 4.

- For the RPIUGCS TERM function:
  - RPIUGCS should set the CVTSAF field in common GCS storage to zero.
  - RPIUGCS should set the address at X'238' in the GCS virtual machine to zero.
  - RPIUGCS should do whatever cleanup processing the external security manager needs.

# **Providing RACROUTE Support Code**

When the RACROUTE macro expansion is executed, control is passed (through BALR) to the RACROUTE support code.

The following general requirements apply for the RACROUTE support code:

#### Authorization:

Supervisor state or problem state, in any PSW key

#### Amode:

24-bit or 31-bit (same as caller of RACROUTE request)

#### Linkage Conventions:

OS standard

# Registers

Meaning

## 0

Undefined

1

Address of SAFP

### 2–12

Undefined

#### 13

Save-area address

14

Return address

### 15

Entry-point address

# Entry

On entry to the RACROUTE support code, register 1 contains the address of the RACROUTE parameter list (mapped by macro ICHSAFP). The field SAFPRACP in the RACROUTE parameter list contains the offset from the base address of ICHSAFP to the request-specific portion of the parameter list. The format of the request-specific portions varies, depending on the REQUEST= parameter coded on the RACROUTE invocation. The following table shows which request-specific parameter list is assigned to each REQUEST= keyword:

Table 13. RACROUTE Macro Key	words and Their Request-Specific Pa	rameter Lists
RACROUTE REQUEST Type	Request-Specific Parameter List	Location in the Book
REQUEST=AUDIT	AUL	"AUL" on page 362
REQUEST=AUTH	ACHKL	"ACHKL" on page 356
REQUEST=DEFINE	RDDFL	"RDDFL" on page 397
REQUEST=DIRAUTH	DAUT	"DAUT" on page 367
REQUEST=EXTRACT	RXTL	"RXTL" on page 425
REQUEST=FASTAUTH	FAST	"FAST" on page 368
REQUEST=LIST	RLST	"RLST" on page 412
REQUEST=STAT	STAT	"STAT" on page 441
REQUEST=TOKENBLD	RIPL	"RIPL" on page 404
REQUEST=TOKENMAP	TSRV	"TSRV" on page 442
REQUEST=TOKENXTR	TSRV	"TSRV" on page 442
REQUEST=VERIFY	RIPL	"RIPL" on page 404
REQUEST=VERIFYX	RIPL	"RIPL" on page 404

See Appendix F, "Data Areas for RACROUTE," on page 347 for details of the format of these parameter lists.

# Exit

After exit from the RACROUTE support code:

• Register 15 and field SAFPSFRC in the RACROUTE parameter list (ICHSAFP) must contain one of the following return codes:

Hex	(Decimal)	Meaning
0	(0)	The requested function completed successfully.
4	(4)	The requested function was not processed.
8	(8)	The requested function was processed, and failed.

Table 14 Return Codes	for Register 15 and the SAFPSFRC Field in the RACROUTE Parameter List	

• Register 0 and the field SAFPSFRS in the RACROUTE parameter list (ICHSAFP) MAY contain a reason code.

• The RACROUTE parameter list (ICHSAFP) contains the function return code in field SAFPRRET and the function reason code in field SAFPRREA for the requested function. These request-specific return and reason codes are found throughout this book.

• If the ECB1= or ECB2= keyword is specified on a RACROUTE invocation, the RACROUTE support code is expected to post the ECBs when the request is complete.

• Register 1 and the field SAFPRETD in the RACROUTE parameter list (ICHSAFP) may contain the address of a data area returned by the RACROUTE invocation. See each specific RACROUTE request type for details.

342 z/VM: 7.3 Security Server RACROUTE Macro Reference

# **Appendix D. Requesting Security Services**

The following section contains guidance information for application programmers requesting the services of the security product.

Application writers who need to use the services of a security product should try to write their programs in a way that is compatible with RACF. In turn, the developer of a security product other than RACF should provide function that is compatible with RACF. In this way, application programs should function with RACF or with some other external security product.

Since the functions of RACF are enhanced in new releases, an application may require a specific minimum level of RACF support in order to work correctly. If this is true, you should document this minimum level so that users of your application who have RACF installed will know what level they need. Also, other security-product implementers will then know what level of function they must provide to work correctly with your application. And users of other security products will know what level they need to install to run your application.

Your application should use RACROUTE rather than the older macros RACHECK, RACDEF, RACLIST, RACXTRT, RACINIT, FRACHECK, and RACSTAT. Note that on z/VM, the older macros can only be used within the RACF service machine itself, and not from another virtual machine.

Some programming interfaces to the security product may not be supported by all RACF-compatible security products. For example, the ICHEINTY interface (described in *z/VM: RACF Security Server Macros and Interfaces*) is an interface that is only supported by RACF. If you want your application to work for users of RACF and of other security products, you should not make use of interfaces that are RACF-specific. The RACF-specific interfaces documented in this book are:

- The ACEEFCGP pointer to the list-of-groups table in the ACEE control block.
- The RACROUTE REQUEST=EXTRACT,TYPE=EXTRACT or TYPE=REPLACE functions that specify FIELDS= with a segment name (specified or implied) of BASE. You should not assume that any security product except RACF supports the extraction or replacement of named field information in the base segment of a profile.

The other security products, however, should support extraction or replacement of data in the other segments, such as DFP and TSO, if they are to be compatible with RACF. They should also support all the other functions of RACROUTE REQUEST=EXTRACT, for RACF compatibility.

As long as you avoid the RACF-specific interfaces, your program should work with any RACF-compatible security product. If you receive a SAF return code of 4 (in SAFPSFRC) with a return code and reason code of 0 in SAFPRRET and SAFPRREA, this indicates that there is no security product, or the product does not support the request you are making. As an application designer, you are then free to make your own decision to continue with your processing, or to terminate processing.

# Appendix E. Sample RACROUTE Program for Shared User IDs

This appendix contains a sample RACROUTE program for shared user IDs.

This excerpt from a sample (non-reentrant) assembler program issues Diagnose 26C subcode 4 to determine the surrogate user for the shared user ID DIRMAINT. If a surrogate user ID exists, RACF creates an ACEE for DIRMAINT containing information about the surrogate user ID. This ACEE is supplied in a subsequent RACROUTE REQUEST=AUTH to determine if DIRMAINT has READ access to USER1's 191 disk.

RACROUTE	CSECT				
	STM	R14,R12,12(R13)	****	SPACE	
	BALR	R12,0	*	*	
	ST	*,R12 R13,SAVE+4	* STANDARD * ENTRY	*	
	LA	R15,SAVE	* LIN		
	ST LR	R15,8(0,R13) R13,R15	* ********	*********	
				SPACE	
******* * Issue	****** DIAGNO	**************************************	**************************************	.************************************	*** T.*
	*****	*****	*****		
	LA LA		(subcode) (addr of input)		
	LA	R3, BYUSER RX	+1 (addr of output)		
	DC LTR		ecute the DIAGNOSE ins +1 = return code	struction	
	BNZ	EXIT no	n-zero, no BYUSER retu		
	CLC BE		d user LOGON BY to hin BYUSER	isell?	
	MVC	RACSHRN, BYUSER Mo	ve BY user ID to RACRO	)UTE area	
* *******	*****	****	****	*****	***
* Issue	RACROU	TE REQUEST=VERIFY	to create an ACEE for	DIRMAINT	*
			ID determined from th		
				SPACE	
	RACRO	UTE REQUEST=VERIFY RELEASE=1.9.2,	1		X X
		WORKA=RACWORKA,			Х
		USERID=SHAREDL, SUSERID=RACSHRL,			X X
		PASSCHK=N0,			Х
		ACEE=ACEEADR, ENVIR=CREATE,			X X
		MF=S		00405	
				SPACE	
			****		***
			determine if DIRMAINT l audit records create		*
* contai	n both.	DIRMAINT and the	user ID that is currer		*
		DIRMAINT.	****	*****	* ***
	L		> acee pointer		
*				SPACE	
	RACRO	UTE REQUEST=AUTH,		CINCL	Х
		CLASS=CLASDISK, ACEE=(R6),			X X
		ENTITYX=DISKNAME,			Х
		ATTR=READ, WORKA=RACWORKA,			X X
		RELEASE=1.9.2,			X
		MF=S		SPACE	
*				CINCL	
EXIT *	DS	ОH	RETURN TO CALLER		
	L	R13,SAVE+4	*****	*****	

	L LM BR	R14,12(R13) R0,R12,20(R13) R14	* STANDARD EXIT LINKAGE * * * *******************************
* Variabl	Le dec:	larations follow	EJECT  ***********************************
* RACWORKA		CL512	Racroute work area
ĈLASDISK *	DC	AL1(7),CL8'VMM	DISK' VMMDISK class
DISKNAME BUFLEN ACTLEN PROFNAME	DC DS	0H H'22' H CL22'USER1.191	Resource being checked Maximum buffer length Actual buffer length ' PROFILE NAME
^ SHAREDU BYUSER *	DS DC DC	0D CL8'DIRMAINT' CL8' '	Align to doubleword boundary Input for Diagnose 26C Output for Diagnose 26C
RACSHRL RACSHRN *	DC DC	XL1'08' CL8' '	LENGTH OF SURROGATE USER FOR RACROUTE User ID name for RACROUTE
SHAREDL SHAREDN SAVE R0 R1 R2 R3 R4 R5 R6 R7 R8 R9 R10 R11 R12 R13 R14 R15	DC DC EQU EQU EQU EQU EQU EQU EQU EQU EQU EQU	XL1'08' CL8'DIRMAINT' 18F'0' 0 1 2 3 4 5 6 7 7 8 9 10 11 12 13 14 15	Length of SHARED user ID for RACROUTE User ID name for RACROUTE REGISTER SAVE AREA

# **Appendix F. Data Areas for RACROUTE**

This section contains graphic presentations of data areas used by RACF and application programs. This information includes data areas that are intended to be used as programming interface and information about data areas that are not intended to be used as programming interfaces.

Product-sensitive programming interfaces allow the customer installation to perform tasks such as diagnosing, modifying, monitoring, repairing, tailoring, or tuning of RACF. Use of such interfaces creates dependencies on the detailed design or implementation of the IBM software product. Product-sensitive programming interfaces should be used only for these specialized purposes. Because of their dependencies on detailed design and implementation, it is to be expected that programs written to such interfaces may need to be changed in order to run with new product releases or versions, or as a result of service.

Unless otherwise specified, for data areas classified as programming interfaces, the <u>MACRO ID</u> in the header is part of the programming interface. <u>ALL</u> other header information is included for diagnostic purposes <u>ONLY</u>.

A *data area name* that is designated as part of the programming interface differentiation is one of the following:

- Macro ID
- DSECT name
- Commonly-used name

Before including the *data area name* in a program, refer to the data area header for the applicable **Macro ID** 

When an entire data area is classified as a programming interface, "RESERVED FOR USER" or "RESERVED FOR INSTALLATION" fields are part of the interface; all other <u>"RESERVED ..."</u> fields are <u>NOT</u> part of the interface.

If only certain fields in a data area are intended or not intended for use as a programming interface, the specific field name(s) are differentiated within this appendix.

For a field that is part of the programming interface, the only information that is part of the interface for writing programs is:

- Field name
- Data type
- Field length
- Description (purpose or allowed values)

### ACEE

The following fields:

NOT programming interface information

ACEEAMP ACEEMDLS ACEECGRP ACEECLCP ACEEGATA ACEEPADS ACEE3PTY

### ACEEOCOX ACEEPTDS

Er	nd of NOT programming interface information
Common Name:	Accessor Environment Element (ACEE)
Macro ID:	IHAACEE
DSECT Name:	ACEE
Owning Component:	Resource Access Control Facility (SC1BN)
Eye-Catcher ID:	ACEE Offset: 0 Length: 4
Subpool and Key:	Subpool 255 and key 0, or subpool specified by issuer of RACROUTE REQUEST=VERIFY (may reside above 16M)
Size:	168 bytes. Does not include any data pointed to by ACEE.
Created by:	SAF (MVS <sup>™</sup> ) or RACF <sup>*</sup> depending on the parameters specified on RACROUTE REQUEST=VERIFY
Pointed to by:	ASXBSENV or TCBSENV (MVS only), or a field supplied by issuer of RACROUTE REQUEST=VERIFY. (ACEEs pointed to by ASXBSENV or TCBSENV always reside below 16M).
Serialization:	None

1

This mapping macro maps the ACEE. This control block represents the authorities of a single accessor in the address space.

#### Note:

 If you use ACEEIEP, it must point to an area of storage you obtained by using a GETMAIN. RACF will free this area when it frees the ACEE. For RACF to do this, the first word of the area must contain both the subpool and the length of the area. (The subpool appears in the high order byte, and the length appears in the next three bytes.)

If you do not conform to this requirement in your usage of ACEEIEP, you must supply a RACINIT exit to free the area and set the ACEEIEP field to zero when a caller issues a RACINIT DELETE. In certain situations, however, your exit will not be called during RACF error recovery, and unpredictable results may occur. Therefore, IBM strongly recommends that you adhere to the specified requirements.

Following are some examples of nonconforming use of ACEEIEP.

- a. ACEEIEP contains data, rather than a pointer.
- b. ACEEIEP contains a pointer, however the first word of the area pointed to by ACEEIEP does not contain the subpool and length information for the area.
- c. ACEEIEP contains a pointer, and the first word of the area pointed to contains the subpool and length information for a data area that points to additional area obtained using GETMAIN.

**Note:** This situation would not necessarily cause an abend, but would result in a failure to FREE the acquired data area.

In addition, if your usage of ACEEIEP does not conform to the specified requirements, or if your data area contains any pointers to other data areas, you will have to provide an ACEE compression/expansion exit. See <u>z/VM: RACF Security Server System</u> *Programmer's Guide* for additional details.

2. Within an IMS address space, ACEEAPTR is reserved for use by IMS when bringing up IMS or signing on to IMS.

Offsets
---------

Dec	Hex	Туре	Len	Name (Dim)	Description
0	(0)	STRUCTURE	168	ACEE	ACCESSOR ENVIRONMENT ELEMENT
0	(0)	CHARACTER	4	ACEEACEE	ACRONYM IN EBCDIC -ACEE-
4	(4)	ADDRESS	4	ACEECORE	ACEE SUBPOOL AND LENGTH
4	(4)	ADDRESS	1	ACEESP	ACEE SUBPOOL NUMBER
5	(5)	ADDRESS	3	ACEELEN	LENGTH OF ACEE
8	(8)	UNSIGNED	1	ACEEVRSN	VERSION = 1.
9	(9)	CHARACTER	3	*	RESERVED

Offsets					
Dec	Hex	Туре	Len	Name (Dim)	Description
12	(C)	ADDRESS	4	ACEEIEP	RESERVED FOR INSTALLATION. IF USED, IT MUST POINT TO A ONE BYTE SUBPOOL FOLLOWED BY A THREE BYTE LENGTH.
16	(10)	ADDRESS	4	ACEEINST	ADDRESS OF INSTALLATION SUPPLIED USER DATA - FROM USER ENTRY
20	(14)	CHARACTER	9	ACEEUSER	USERID INFORMATION
20	(14)	ADDRESS	1	ACEEUSRL	USERID LENGTH
21	(15)	CHARACTER	8	ACEEUSRI	USERID OR , IF NOT SUPPLIED AT RACINIT
29	(1D)	CHARACTER	9	ACEEGRP	GROUP NAME INFORMATION
29	(1D)	ADDRESS	1	ACEEGRPL	GROUP NAME LENGTH
30	(1E)	CHARACTER	8	ACEEGRPN	CONNECT GROUP NAME
38	(26)	BITSTRING	1	ACEEFLG1	USER FLAGS
		1		ACEESPEC	1 - SPECIAL ATTRIBUTE
		.1		ACEEADSP	1 - AUTOMATIC DATA SECURITY PROTECTION
		1		ACEEOPER	1 - OPERATIONS ATTRIBUTE
		1		ACEEAUDT	1 - AUDITOR ATTRIBUTE
		1		ACEELOGU	1 - USER IS TO HAVE MOST RACF FUNCTIONS LOGGED
		1		ACEEROA	1 - Read-only auditor attribute
		1.		ACEEPRIV	1 - USER IS A STARTED PROCEDURE WITH THE PRIVILEGED ATTRIBUTE
		1		ACEERACF	1 - RACF DEFINED USER
39	(27)	BITSTRING	1	ACEEFLG2	DEFAULT UNIVERSAL ACCESS
		1		ACEEALTR	1 - ALTER AUTHORITY TO RESOURCE
		.1		ACEECNTL	1 - CONTROL AUTHORITY TO RESOURCE
		1		ACEEUPDT	1 - UPDATE AUTHORITY TO RESOURCE
		1		ACEEREAD	1 - READ AUTHORITY TO RESOURCE

Dec	Hex	Туре	Len	Name (Dim)	Description
		1		*	RESERVED FOR COMPATIBILITY
		1		*	RESERVED
		1.		*	RESERVED
		1		ACEENONE	1 - NO AUTHORITY TO RESOURCE
40	(28)	BITSTRING	1	ACEEFLG3	MISCELLANEOUS FLAGS
		1		ACEEGRPA	ACCESS LIST OF GROUP DS TO CONTAIN 0 - USERID 1 - GROUP NAME AND USERID
		.1		*	RESERVED
		1		*	RESERVED
		1		*	RESERVED
		1		*	RESERVED
		1		*	RESERVED
		1.		*	RESERVED
		1		*	RESERVED
41	(29)	CHARACTER	3	ACEEDATE	DATE OF RACINIT
44	(2C)	CHARACTER	8	ACEEPROC	NAME OF STARTED PROC OR BLANKS IF NOT STARTED PROC
52	(34)	ADDRESS	4	ACEETRMP	ADDRESS OF TERMINAL RELATED INFORMATION. ZERO FOR NON- TERMINAL USERS
56	(38)	BITSTRING	2	ACEEFLG4	MISCELLANEOUS FLAGS 2
		1		*	RESERVED
		.1		*	RESERVED
		1		ACEEUATH	1 - USER IS AUTHORIZED TO DEFINE OTHER USERS

JIIJUU					
Dec	Hex	Туре	Len	Name (Dim)	Description
		1		*	RESERVED
		1		ACEEDASD	1 - USER IS AUTHORIZED TO PROTECT DASD VOLUMES
		1		ACEETAPE	1 - USER IS AUTHORIZED TO PROTECT TAPE VOLUMES
		1.		ACEETERM	1 - USER IS AUTHORIZED TO PROTECT TERMINALS
56	(38)	BITSTRING	1	*	RESERVED
58	(3A)	ADDRESS	1	ACEEAPLV	APPLICATION LEVEL NUMBER
59	(3B)	ADDRESS	1	ACEETRLV	TERMINAL LEVEL NUMBER
60	(3C)	ADDRESS	4	ACEETRDA	ADDRESS OF INSTALLATION SUPPLIED DATA FROM TERMINAL ENTRY
64	(40)	CHARACTER	8	ACEETRID	TERMINAL ID
72	(48)	ADDRESS	4	ACEEAMP	ADDRESS FIRST ANCHORED MODEL
76	(4C)	BITSTRING	4	ACEECLTH	USER CLASS AUTHORIZATIONS - THESE BIT POSITIONS ARE MAPPED BY THE CLASS DESCRIPTOR ENTRIES ANCHORED OFF THE RACF CVT
80	(50)	ADDRESS	4	ACEECLCP	ANCHOR FOR INSTORAGE PROFILE TREES BUILT BY THE RACLIST FUNCTION
84	(54)	ADDRESS	4	ACEEAPTR	ADDRESS FIELD RESERVED FOR APPLICATION USAGE
88	(58)	CHARACTER	8	ACEEAPLN	NAME OF APPLICATION TO WHICH USER IS CONNECTED OR BLANKS IF NO APPLICATION SPECIFIED
96	(60)	ADDRESS	4	ACEEAPDA	ADDRESS INSTALLATION SUPPLIED DATA FROM APPLICATION ENTRY
100	(64)	ADDRESS	4	ACEEUNAM	ADDRESS OF USER NAME STRING. ZERO, IF NO NAME PRESENT. IF PRESENT, THE FIRST BYTE IS A LENGTH FIELD FOLLOWED BY THE NAME STRING.

Offsets					
Dec	Нех	Туре	Len	Name (Dim)	Description
104	(68)	ADDRESS	4	ACEEMDLS	ADDRESS OF THE DATA SET MODEL NAME ARRAY. ZERO, IF ARRAY NOT OBTAINED BY RACINT.
108	(6C)	ADDRESS	4	ACEECGRP	ADDRESS OF TABLE CONTAINING THE LIST OF GROUPS THIS USERID IS A MEMBER OF.
112	(70)	ADDRESS	4	ACEEGATA	ADDRESS OF THE GENERIC ANCHOR TABLE
116	(74)	ADDRESS	4	ACEEFCGP	ADDRESS OF TABLE CONTAINING THE LIST OF GROUPS THIS USERID IS A MEMBER OF, BUILT BY RACINIT, USED BY FRACHECK, IT IS NOT AUTOMATICALLY REFRESHED
120	(78)	ADDRESS	4	ACEEDSLP	ADDRESS OF THE LIST OF CATEGORIES TO WHICH THIS USER IS ALLOWED ACCESS
124	(7C)	ADDRESS	4	ACEEDAT4	4 BYTE DATE FIELD IN THE FORM OF ccyydddF WHERE cc DENOTES THE CENTURY X'00' FOR 1900 AND X'01' FOR 2000.
128	(80)	ADDRESS	4	ACEEPADS	ADDRESS OF THE LIST OF DATA SETS ACCESSED BY CONTROLLED PROGRAMS EXECUTED BY THIS USER
132	(84)	UNSIGNED	1	ACEESLVL	MAXIMUM SECURITY LEVEL ACCESSED BY THIS USER
133	(85)	BITSTRING	1	ACEEFLG5	MISCELLANEOUS FLAGS
		1		ACEEMODE	1 - ACEE MODE IS IN 31-BIT MODE
		.1		ACEED4OK	1 - ACEEDAT4 CONTAINS DATA
					0 - ACEEDAT4 NOT USED
		11 1111		*	RESERVED
134	(86)	CHARACTER	1	ACEEFLG6	MISCELLANEOUS FLAGS
		1		ACEEMFAE	1 - USER IS MFA ENABLED
		.1		ACEEMFAF	1 - USER IS MFA FALLBACK ENABLED

Offsets			
Dec	Нех Туре	Len Name (Dim)	Description
	1	ACEEMFAA	1 - USER AUTHENTICATED WITH MFA
136	(88) ADDRESS	4 ACEE3PTY	ADDRESS OF ACEE CREATED BY THIRD PARTY RACHECK SVC PROCESSING
140	(8C) ADDRESS	4 ACEEPLCL	POINTER TO EXTENDED CLASS AUTHORIZATION MASK, OR 0
144	(90) CHARACTER	8 ACEESUID	SURROGATE USERID (AUDIT)
152	(98) ADDRESS	4 ACEEOCOX	POINTER TO OCO EXTENSION
156	(9C) ADDRESS	4 ACEEPTDS	POINTER TO FIRST TDS TABLE
160	(A0) CHARACTER	4 *	RESERVE THESE 4 BYTES SO ACEE WILL HAVE THE LENGTH OF THE MULTITLE OF 8.
164	(A4) ADDRESS	4 ACEETOKP	POINTER TO ACEETOKN

### Constants

Description of constants.

Len	Туре	Value	Name	Description	
1	DECIMAL	1	ACEEVR01	ACEE VERSION NUMBER = 1.	
1	DECIMAL	2	ACEEVR02	ACEE VERSION NUMBER = 2.	
1	DECIMAL	2	ACEECURV	ACEE CURRENT VERSION NUMBER	

Name	Hex Offset	Hex Value	Level
ACEE	0		1
ACEEACEE	0		2
ACEEADSP	26	40	3
ACEEALTR	27	80	3
ACEEAMP	48		2
ACEEAPDA	60		2

Name	Hex Offset	Hex Value	Level
ACEEAPLN	58		2
ACEEAPLV	3A		2
ACEEAPTR	54		2
ACEEAUDT	26	10	3
ACEECGRP	6C		2
ACEECLCP	50		2
ACEECLTH	4C		2
ACEECNTL	27	40	3
ACEECORE	4		2
ACEEDASD	38	08	3
ACEEDATE	29		2
ACEEDAT4	7C		2
ACEEDSLP	78		2
ACEED4OK	85	40' '3	
ACEEFCGP	74		2
ACEEFLG1	26		2
ACEEFLG2	27		2
ACEEFLG3	28		2
ACEEFLG4	38		2
ACEEFLG5	85		2
ACEEGATA	70		2
ACEEGRP	1D		2
ACEEGRPA	28	80	3
ACEEGRPL	1D		3
ACEEGRPN	1E		3
ACEEIEP	С		2
ACEEINST	10		2
ACEELEN	5		3
ACEELOGU	26	08	3
ACEEMDLS	68		2
ACEEMODE	85	80	3
ACEENONE	27	01	3
ACEEOCOX	98		2
ACEEOPER	26	20	3
ACEEPADS	80		2
ACEEPLCL	8C		2

Name	Hex Offset	Hex Value	Level
ACEEPRIV	26	02	3
ACEEPROC	2C		2
ACEEPTDS	9C		2
ACEERACF	26	01	3
ACEEREAD	27	10	3
ACEESLVL	84		2
ACEESP	4		3
ACEESPEC	26	80	3
ACEESUID	90		2
ACEETAPE	38	04	3
ACEETERM	38	02	3
ACEETOKP	A4		2
ACEETRDA	3C		2
ACEETRID	40		2
ACEETRLV	3B		2
ACEETRMP	34		2
ACEEUATH	38	20	3
ACEEUNAM	64		2
ACEEUPDT	27	20	3
ACEEUSER	14		2
ACEEUSRI	15		3
ACEEUSRL	14		3
ACEEVRSN	8		2
ACEE3PTY	88		2

# ACHKL

Common Name:	Request-specific portion of the RACROUTE REQUEST=AUTH parameter list
Macro ID:	ICHACHKL
DSECT Name:	ACHKLIST
Owning Component:	Resource Access Control Facility (SC1BN)
Eye-Catcher ID:	None
Storage Attributes:	Subpool: Caller-determined Key: Caller-determined Residency: Caller- determined
Size:	Varies with RELEASE= parameter specified
Created by:	RACROUTE REQUEST=AUTH macro
Pointed to by:	Address of SAFP plus offset in SAFPRACP

#### Serialization:

### Function:

### None

Maps the request-specific portion of the parameter list passed to the RACROUTE REQUEST=AUTH routine.

Offset	ts					
Dec	: H	ex	Туре	Len	Name (Dim)	Description
C	) (	(0)	STRUCTURE	32	ACHKLIST	RACHECK PARAMETER LIST
C	) (	(0)	ADDRESS	4	ACHKINSW	ADDRESS INSTALLATION DATA
C	) (	(0)	UNSIGNED	1	ACHKLENG	LENGTH OF PARAMETER LIST
1	L (	(1)	ADDRESS	3	ACHKINST	ADDRESS INSTALLATION DATA
Z	1 (	(4)	SIGNED	4	ACHKENTW	ENTITY ADDRESS WORD
Z	1 (	(4)	UNSIGNED	1	ACHKFLG1	FIRST FLAGS BYTE
			1		ACHKRFI	RACFIND PARAMETER GIVEN
			.1		ACHKRFIY	RACFIND=YES
			1		ACHKENX	ENTITYX IS SPECIFIED
			1		ACHKDSTV	DSTYPE=V
			1		ACHK31IN	31-BIT-ADDRESS LIST INDICATOR
			11.		ACHKLOGS	LOG=NOSTAT (BOTH ON)
			1		ACHKLOGF	LOG=NOFAIL
			1.		ACHKLOGN	LOG=NONE
			1		ACHKCSA	ENTITY=(ADDR,CSA)
5	5 (	(5)	ADDRESS	3	ACHKENT	ENTITY NAME ADDRESS
8	3 (	(8)	SIGNED	4	ACHKCLNW	CLASS NAME ADDRESS WORD
8	3 (	(8)	UNSIGNED	1	ACHKFLG2	SECOND FLAGS BYTE
			1		ACHKTALT	ATTR=ALTER
			.111		*	RESERVED
			1		ACHKTCTL	ATTR=CONTROL

Unsets					
Dec	Нех	Туре	Len	Name (Dim)	Description
		1		ACHKTUPD	ATTR=UPDATE
		1.		ACHKTRD	ATTR=READ
		1		*	RESERVED
9	(9)	ADDRESS	3	ACHKCLN	CLASS NAME ADDRESS
12	(C)	SIGNED	4	ACHKVOLW	VOLSER ADDRESS WORD
12	(C)	UNSIGNED	1	ACHKFLG3	THIRD FLAGS BYTE
		1		ACHKTAPE	DSTYPE=T
		.1		ACHKMDEL	DSTYPE=M
		1		ACHKPRF	PROFILE ADDR GIVEN
		1		*	RESERVED
		1		ACHKVOL	VOLSER PARM SPECIFIED
		1		ACHKGEN	GENERIC=YES
		1.		ACHKPRI	PRIVATE=YES
		1		*	RESERVED
13	(D)	ADDRESS	3	ACHKVOLS	VOLSER ADDRESS
16	(10)	ADDRESS	4	ACHKOVOL	OLD VOLSER ADDRESS
20	(14)	ADDRESS	4	ACHKAPPL	APPL NAME ADDRESS
24	(18)	ADDRESS	4	ACHKACEE	ACEE ADDRESS
28	(1C)	ADDRESS	4	ACHKOWNR	OWNER ADDRESS.
32	(20)	CHARACTER		ACHKEND	END OF V1.4 LIST
Offsets					
Dec	Hex	Туре	Len	Name (Dim)	Description
32	(20)	STRUCTURE	16	ACHK31	31-BIT-ADDRESS SAF EXTENSION
32	(20)	ADDRESS	4	ACHKIN31	31-BIT INSTALLATION DATA ADDRESS

Dec	Нех Туре	Len Name (Dim)	Description
36	(24) ADDRESS	4 ACHKEN	TX ENTITYX NAME ADDRESS
36	(24) ADDRESS	4 ACHKEN	31 ENTITY NAME/RESOURCE PROFILE ADDRESS
40	(28) ADDRESS	4 ACHKCL3	CLASS NAME ADDRESS
44	(2C) ADDRESS	4 ACHKVS3	VOLSER ADDRESS
48	(30) CHARACTER	ACHK31	EN END OF SAF EXTENSION

### Offsets

Dec	Нех Туре	Len	Name (Dim)	Description
16	(10) STRUCTURE	8	ACHK15	RACF 1.5 EXTENSION
16	(10) ADDRESS	4	ACHKACC1	ACCLVL ADDRESS (1ST PART)
20	(14) ADDRESS	4	ACHKACC2	ACCLVL ADDRESS (2ND PART)
24	(18) CHARACTER		ACHK15EN	END OF V1.5 EXTENSION

Dec	Hex	Туре	Len	Name (Dim)	Description
8	(8)	STRUCTURE	4	ACHK17	RACF 1.7 EXTENSION
8	(8)	UNSIGNED	2	ACHKFSEQ	FILE SEQUENCE NO
10	(A)	UNSIGNED	1	ACHKFLGT	TAPE FLAG BYTE
		11		ACHKTLBL	TAPELBL SPECIFIED B'00'=STD B'10'=BLP B'01'=NL
		11 1111		*	RESERVED

11 (B)	(B) UNSIGNED	1 ACHKFLG4	FOURTH FLAG BYTE
	1	ACHKEOS	STATUS=ERASE SPECIFIED
	.1	ACHKEVD	STATUS=EVERDOM SPECIFIED
	1	ACHKWRON	STATUS=WRITEONLY SPECIFIED
	1	ACHKACCS	STATUS=ACCESS SPECIFIED
	1111	*	RESERVED
12	(C) CHARACTER	ACHK17EN	END OF RACF 1.7 EXTENSION

Dec	Нех Туре	Len	Name (Dim)	Description
4	(4) STRUCTURE	8	ACHK18	RACF 1.8 EXTENSION
4	(4) ADDRESS	4	ACHKUSID	USERID POINTER
8	(8) ADDRESS	4	ACHKGPID	GROUPID POINTER
12	(C) CHARACTER		ACHK18EN	END OF 1.8 EXTENSION

### Offsets

Dec	Нех Туре	Len	Name (Dim)	Description
8	(8) STRUCTURE	4	ACHK18X	RACF 1.8X EXT
8	(8) ADDRESS	4	ACHKDDPR	DDNAME POINTER
12	(C) CHARACTER		ACHK8XEN	END OF 1.8X EXT

### Offsets

Dec	Hex	Туре	Len	Name (Dim)	Description
4	(4)	STRUCTURE	20	ACHK19	RACF 1.9 EXTENSION
4	(4)	ADDRESS	4	*	RESERVED
8	(8)	ADDRESS	4	ACHKUTOK	UTOKEN POINTER
12	(C)	ADDRESS	4	ACHKRTOK	RTOKEN POINTER
16	(10)	ADDRESS	4	ACHKLSTR	LOGSTR POINTER
20	(14)	ADDRESS	4	ACHKRCVR	RECVR POINTER
24	(18)	CHARACTER		ACHK19EN	END OF 1.9 EXTENSION

Name	Hex Offset	Hex Value	Level
ACHKACCS	В	10	3
ACHKACC1	10		2
ACHKACC2	14		2
ACHKACEE	18		2
ACHKAPPL	14		2
ACHKCLN	9		3
ACHKCLNW	8		2
ACHKCL31	28		2
ACHKCSA	4	01	4

Name	Hex Offset	Hex Value	Level
ACHKDDPR	8		2
ACHKDSTV	4	10	4
ACHKEND	20		2
ACHKENT	5		3
ACHKENTW	4		2
ACHKENTX	24		2
ACHKENX	4	20	4
ACHKEN31	24		3
ACHKEOS	В	80	3
ACHKEVD	В	40	3
ACHKFLGT	А		2
ACHKFLG1	4		3
ACHKFLG2	8		3
ACHKFLG3	С		3
ACHKFLG4	В		2
ACHKFSEQ	8		2
ACHKGEN	С	04	4
ACHKGPID	8		2
ACHKINST	1		3
ACHKINSW	0		2
ACHKIN31	20		2
ACHKLENG	0		3
ACHKLIST	0		1
ACHKLOGF	4	04	5
ACHKLOGN	4	02	5
ACHKLOGS	4	04	4
ACHKLSTR	10		2
ACHKMDEL	С	40	4
ACHKOVOL	10		2
ACHKOWNR	1C		2
ACHKPRF	С	20	4
ACHKPRI	С	02	4
ACHKRCVR	14		2
ACHKRFI	4	80	4
ACHKRFIY	4	40	4
ACHKRTOK	С		2

Name	Hex Offset	Hex Value	Level
ACHKTALT	8	80	4
ACHKTAPE	С	80	4
ACHKTCTL	8	08	4
ACHKTLBL	А	80	3
ACHKTRD	8	02	4
ACHKTUPD	8	04	4
ACHKUSID	4		2
ACHKUTOK	8		2
ACHKVOL	С	08	4
ACHKVOLS	D		3
ACHKVOLW	С		2
ACHKVS31	2C		2
ACHKWRON	В	20	3
ACHK15	10		1
ACHK15EN	18		2
ACHK17	8		1
ACHK17EN	С		2
ACHK18	4		1
ACHK18EN	С		2
ACHK18X	8		1
ACHK19	4		1
ACHK19EN	18		2
ACHK31	20		1
ACHK31EN	30		2
ACHK31IN	4	08	4
ACHK8XEN	С		2

# AUL

Common Name:	Request-specific portion of the RACROUTE REQUEST=AUDIT parameter list
Macro ID:	ICHPAUL
DSECT Name:	AUDLIST
Owning Component:	Resource Access Control Facility (SC1BN)
Eye-Catcher ID:	None
Storage Attributes:	Subpool: Determined by caller Key: Determined by caller Residency: Determined by caller
Size:	36 bytes

Created by:	RACROUTE REQUEST=AUDIT macro
Pointed to by:	Address of SAFP plus offset at SAFPRACP
Serialization:	None
Function:	Maps the request-specific portion of the parameter list passed to the RACROUTE REQUEST=AUDIT routine.

Dec	Hex	Туре	Len	Name (Dim)	Description
0	(0)	STRUCTURE	48	AUDLIST	RACAUDIT parameter list
0	(0)	UNSIGNED	2	AUDVERS	Parameter list version
2	(2)	UNSIGNED	2	AUDLEN	Parameter list length
4	(4)	ADDRESS	4	AUDEVENT	Address of event name
8	(8)	UNSIGNED	2	AUDEQUAL	Event code qualifier
10	(A)	UNSIGNED	2	*	Reserved
12	(C)	ADDRESS	4	AUDCLASS	Address of class name
16	(10)	ADDRESS	4	AUDENTYX	Address of entity name
20	(14)	ADDRESS	4	AUDACEE	Address of ACEE
24	(18)	ADDRESS	4	AUDLOGST	Address of LOGSTR data
28	(1C)	UNSIGNED	1	AUDRESUL	Result byte
29	(1D)	UNSIGNED	3	*	Reserved
32	(20)	ADDRESS	4	* (4)	Reserved

Hex Offset	Hex Value	Level
14		2
С		2
10		2
8		2
4		2
2		2
0		1
18		2
1C		2
0		2
	Offset 14 C 10 8 4 2 0 18 1C	Offset         Value           14         -           C         -           10         -           8         -           4         -           2         -           0         -           18         -           1C         -

#### NOT programming interface information Field CGRPGPAT When addressed via ACEECGRP, the CGRP data area is not intended for customer use as programming interface information. End of NOT programming interface information Common Name: **Connect Group Name Table Definition** ICHPCGRP Macro ID: DSECT Name: CGRP, CGRPENTD Resource Access Control Facility (SC1BN) Owning Component: Eye-Catcher ID: CGRP Offset: 0 Length: 4 Subpool and Key: 255 and key 0, or subpool specified by issuer of RACROUTE REQUEST=VERIFY (may reside above 16M) Variable, Fixed 32 bytes + 24 bytes per connect group Size: Created by: Various RACF functions Pointed to by: ACEECGRP or ACEEFCGP field of the ACEE data area Serialization: NONE WHEN POINTED TO BY ACEEFCGP Function: This table contains the names of the groups that the ACEEUSRI userid is a member of.

Dec	Hex	Туре	Len	Name (Dim)	Description
0	(0)	STRUCTURE	*	CGRP	CONNECT GROUP NAME TABLE.
0	(0)	CHARACTER	32	CGRPHADR	CGRP header
0	(0)	CHARACTER	4	CGRPID	TABLE ID.
4	(4)	CHARACTER	4	CGRPCORE	CGRP SUBPOOL AND LENGTH.
4	(4)	UNSIGNED	1	CGRPSP	SUBPOOL NUMBER.
5	(5)	ADDRESS	3	CGRPLEN	LENGTH OF CGRP.
8	(8)	SIGNED	2	CGRPNUM	MAXIMUM ENTRIES IN TABLE.
10	(A)	UNSIGNED	1	CGRPVRSN	VERSION = 1.
11	(B)	CHARACTER	1	*	RESERVED.
12	(C)	SIGNED	4	CGRPSYNC	SYNCHRONIZE VALUE.
16	(10)	ADDRESS	4	CGRPGPAT	ADDRESS OF GROUP AUTHORITIES TABLE, OR ZERO IF NO SUCH TABLE EXISTS
20	(14)	CHARACTER	12	*	RESERVED

Offsets					
Dec	Hex	Туре	Len	Name (Dim)	Description
32	(20)	CHARACTER	24	CGRPENT (*)	GROUP NAME ENTRY.
32	(20)	CHARACTER	8	CGRPNAME	GROUP NAME.
40	(28)	BITSTRING	1	CGRPIND	INDICATORS FOR THIS ENTRY
		1		CGRPCHK	ALWAYS ZERO, WAS REVOKE INDICATOR
		.1		CGRPREFR	ON IF GROUP AUTHORITY TABLE MUST BE REFRESHED FOR THIS CONNECT GROUP
		1		CGRPCOMP	ON IF GROUP ENTERED INTO GROUP AUTHORITY TABLE AND NO LATER AUTHORITY CHANGES WERE MADE OR THE GROUP DID NOT NEED TO BE ENTERED INTO THE TABLE
		1		CGRPPROP	ON IF THIS GROUP IS OWNED BY ITS SUPERIOR GROUP. INDICATES THE GROUP IS PART OF THE SUBGROUP TREE FOR PROPAGATION OF GROUP AUTHORITIES
		1111		*	RESERVED
41	(29)	BITSTRING	1	CGRPAUTH	GROUP AUTHORITY INDICATORS
		1		CGRPSPEC	ON IF GROUP-SPECIAL AUTHORITY
		.1		*	RESERVED
		1		CGRPOPER	ON IF GROUP-OPERATIONS AUTHORITY
		1		CGRPAUDT	ON IF GROUP-AUDITOR AUTHORITY
		1111		*	RESERVED
42	(2A)	SIGNED	2	CGRPGPNM	NUMBER OF ENTRIES IN GROUP AUTHORITY TABLE RELATED TO THIS CONNECT GROUP
44	(2C)	SIGNED	4	CGRPGPTE	ADDRESS OF FIRST GROUP AUTHORITY TABLE ENTRY RELATED TO THIS CONNECT GROUP

GROUP

Dec	Нех Туре		Name (Dim)	Description
48	(30) SIGNED	2	CGRPSUPG	INDEX IN CGRPENT OF ENTRY FOR SUPERIOR GROUP OF THIS ENTRY, TO WHICH THE USER IS CONNECTED
50	(32) CHARACTER	6	*	RESERVED.
56	(38) CHARACTER		*	END OF ENTRY.

### Constants

Len	Туре	Value	Name	Description
4	CHARACTER	CGRP	CGRPTID	TABLE ID.

Name	Hex Offset	Hex Value	Level
CGRP	0		1
CGRPAUDT	29	10	4
CGRPAUTH	29		3
CGRPCHK	28	80	4
CGRPCOMP	28	20	4
CGRPCORE	4		3
CGRPENT	20		2
CGRPGPAT	10		3
CGRPGPNM	2A		3
CGRPGPTE	2C		3
CGRPHADR	0		2
CGRPID	0		3
CGRPIND	28		3
CGRPLEN	5		4
CGRPNAME	20		3
CGRPNUM	8		3
CGRPOPER	29	20	4
CGRPPROP	28	10	4
CGRPREFR	28	40	4
CGRPSP	4		4
CGRPSPEC	29	80	4

Name	Hex Offset	Hex Value	Level
CGRPSUPG	30		3
CGRPSYNC	С		3
CGRPVRSN	А		3

# DAUT

Common Name:	Request-specific portion of the RACROUTE REQUEST=DIRAUTH parameter list
Macro ID:	None
DSECT Name:	None
Owning Component:	Resource Access Control Facility (SC1BN)
Eye-Catcher ID:	None
Storage Attributes:	Subpool: Determined by caller Key: Determined by caller Residency: Determined by caller
Size:	Variable
Created by:	RACROUTE REQUEST=DIRAUTH macro
Pointed to by:	Address of SAFP plus offset in SAFPRACP
Serialization:	None
Function:	Maps the request-specific portion of the parameter list passed to the RACROUTE REQUEST=DIRAUTH routine.

### Offsets

Dec	Hex	Туре	Len	Name (Dim)	Description
0	(0)	STRUCTURE	8	DAUTPARM	DIRAUTH parameters
0	(0)	BITSTRING	1	DAUTLOGP	Auditing option flags
		1		DAUTASIS	1 = ASIS
		.1		DAUTNFAI	1 = NOFAIL
		11 1111		*	Reserved
1	(1)	CHARACTER	3	*	Reserved
4	(4)	ADDRESS	4	DAUTRTOK	Message RTOKEN address

Name	Hex Offset	Hex Value	Level
DAUTASIS	0	80	3
DAUTLOGP/entry	0		2
DAUTNFAI	0	40	3

Name	Hex Offset	Hex Value	Level
DAUTPARM	0		1
DAUTRTOK	4		2

# FAST

Common Name:	Request-specific portion of the RACROUTE REQUEST=FASTAUTH parameter list
Macro ID:	None
DSECT Name:	None
Owning Component:	Resource Access Control Facility (SC1BN)
Eye-Catcher ID:	None
Storage Attributes:	Subpool: Determined by caller Key: Determined by caller Residency: Determined by caller
Size:	Variable
Created by:	RACROUTE REQUEST=FASTAUTH macro
Pointed to by:	Address of SAFP plus offset in SAFPRACP
Serialization:	None
Function:	Maps the request-specific portion of the parameter list passed to the RACROUTE REQUEST=FASTAUTH routine.

Dec	Hex	Туре	Len	Name (Dim)	Description
0	(0)	STRUCTURE	28	FASTPARM	FASTAUTH parameters
0	(0)	BITSTRING	1	FASTATTR	ATTR= Flags
		1		FASTALTR	1 = ALTER requested
		.111		*	Reserved
		1		FASTCNTL	1 = CONTROL requested
		1		FASTUPDT	1 = UPDATE requested
		1.		FASTREAD	1 = READ requested
		1		*	Reserved
1	(1)	CHARACTER	3	*	Reserved
4	(4)	ADDRESS	4	FASTENTP	Address of entity name
8	(8)	ADDRESS	4	FASTCLAS	Address of class name
12	(C)	ADDRESS	4	FASTACEE	Address of ACEE to use
16	(10)	ADDRESS	4	FASTAPPL	Address of application name
20	(14)	ADDRESS	4	FASTWKA	Address of 16 word workarea

Offsets Dec	Нех Туре	Len Name (Dim)	Description
24	(18) ADDRESS	4 FASTINST	Address of installation exit data field

### **Cross Reference**

Name	Hex Offset	Hex Value	Level
FASTACEE	С		2
FASTALTR	0	80	3
FASTAPPL	10		2
FASTATTR	0		2
FASTCLAS	8		2
FASTCNTL	0	08	3
FASTENTP	4		2
FASTINST	18		2
FASTPARM	0		1
FASTREAD	0	02	3
FASTUPDT	0	04	2
FASTWKA	14		2

# ISP

	NOT programming interface information
The following fields:	
RACRTE	
RACRSE	
RACRNE	
	End of NOT programming interface information
Common Name:	RACF In-Storage Profile
Macro ID:	ICHPISP
DSECT Name:	RACRTE,RACRSE,RACRNE,RPEINSD, RACRPE,RPEACCLE
Owning Component:	Resource Access Control Facility (SC1BN)
Eye-Catcher ID:	None
Subpool and Key:	255 or subpool specified by issuer of RACLIST and key 0 (may reside above 16M)

Size:	1st Section: 32 bytes. 2nd Section: 8 bytes plus a variable of unknown length at offset 8. 3rd Section: 16 bytes plus a variable of unknown length at offset 16. 4th Section: 74 bytes. 5th Section: 1 bytes plus a variable of unknown length at offset 1. 6th Section: 1 bytes plus a variable of unknown length at offset 1. 7th Section: 9 bytes per entry in the access list. 8th Section: 2 bytes per category. 9th Section: 10 bytes plus 1 - 8 characters at offset 10. 10th Section: 31 bytes plus a variable of unknown length at offset 31. 11th Section: Variable. 12th Section: 1 byte.
Created by:	RACLIST processing
Pointed to by:	ACEECLCP field of the ACEE data area. On systems prior to MVS/ESA and on VM systems, also pointed to by CNSTRCLP. Individual profiles can be located in two ways: 1. RACROUTE REQUEST=AUTH with ENTITY=(,CSA or PRIVATE), which will return a copy of the profile mapped by ICHRRPF or 2. For a RACLIST tree pointed to from the ACEE using RACROUTE REQUEST= FASTAUTH, which will return a pointer to a profile that was used in word 14 of the work area pointed to by WKAREA.
Serialization:	None
Function:	This table contains profiles for general resources in a class plus control information for locating individual profiles.

Offsets					
Dec	Hex	Туре	Len	Name (Dim)	Description
0	(0)	STRUCTURE	32	RACRTE	RACLIST CLASS TREE ANCHOR ELEMENT
0	(0)	ADDRESS	4	RTENEXT	ADDRESS OF NEXT ANCHOR OR 0
4	(4)	ADDRESS	4	RTECLASS	ADDRESS OF CLASS DESCRIPTOR ENTRY FOR THIS CLASS
8	(8)	ADDRESS	4	RTETREE	ADDRESS OF TOP NODE IN TREE OR 0
12	(C)	ADDRESS	4	RTESTORE	ADDRESS OF STORAGE BLOCK LIST OR 0
16	(10)	CHARACTER	2	RTESPNS	PROFILE & NODE SUBPOOL NUMBERS
16	(10)	UNSIGNED	1	RTEPSPN	SUBPOOL NUMBER FOR PROFILES
17	(11)	UNSIGNED	1	RTENSPN	SUBPOOL NUMBER FOR TREE NODES
18	(12)	UNSIGNED	1	RTEASPN	SUBPOOL NUMBER OF THIS BLOCK
19	(13)	CHARACTER	1	*	RESERVED
20	(14)	ADDRESS	4	RTEGENL	ADDRESS OF GENERIC PROFILE LIST OR 0

Dec	Нех Туре	Len	Name (Dim)	Description
24	(18) SIGNED	4	RTESIZE	TOTAL STORAGE USED FOR RACLISTED PROFILES AND NODES
28	(1C) SIGNED	4	RTEGNUM	TOTAL NUMBER OF GROUPING PROFILES THAT CONTAIN MEMBERS

#### Offsets

Dec	Нех Туре		ame Dim)	Description
0	(0) STRUCTURE	* R.	ACRSE	RACLIST CLASS TREE STORAGE BLOCK
0	(0) ADDRESS	4 R	SENEXT	ADDRESS OF NEXT STORAGE BLOCK OR 0
4	(4) SIGNED	2 R	SESIZE	LENGTH OF STORAGE BLOCK
6	(6) UNSIGNED	1 R	SEPOOL	SUBPOOL NUMBER OF STORAGE BLOCK
7	(7) UNSIGNED	1 *		RESERVED
8	(8) CHARACTER	* R	SESTORE	USEABLE STORAGE (RSESIZE-4 BYTES)

Dec	Hex	Туре	Len	Name (Dim)	Description
0	(0)	STRUCTURE	*	RACRNE	RACLIST CLASS TREE NODE ELEMENT
0	(0)	ADDRESS	4	RNELEFT	ADDRESS OF LEFT DAUGHTER NODE OR 0
4	(4)	ADDRESS	4	RNEPROF	ADDRESS OF PROFILE FOR THIS NODE
8	(8)	ADDRESS	4	RNERIGHT	ADDRESS OF RIGHT DAUGHTER NODE OR 0
12	(C)	SIGNED	4	RNEBAL	TREE BALANCING FACTOR DURING TREE CREATION
12	(C)	ADDRESS	4	RNEUP	POINTER TO MOTHER NODE DURING TREE DELETION
16	(10)	CHARACTER	*	RNEKEY	KEY (LENGTH DETERMINED BY MAXIMUM NAME LENGTH FOR CLASS IN THE CLASS DESCRIPTOR ELEMENT)

Offsets					
Dec	Hex	Туре	Len	Name (Dim)	Description
0	(0)	STRUCTURE	78	RACRPE	RESOURCE PROFILE ELEMENT
0	(0)	UNSIGNED	2	RPEPLEN	PHYSICAL STORAGE LENGTH OF BLOCK
2	(2)	UNSIGNED	2	RPELLEN	LOGICAL LENGTH OF BLOCK
4	(4)	UNSIGNED	2	RPEUCNT	NUMBER OF RESOURCES SHARING THIS PROFILE
6	(6)	CHARACTER	4	RPEATTR	ATTRIBUTE FLAGS
6	(6)	BITSTRING	1	RPEUACC	UNIVERSAL ACCESS
7	(7)	BITSTRING	1	RPEAUDIT	AUDIT FLAGS
8	(8)	BITSTRING	1	RPEGAUD	GLOBAL AUDIT FLAGS
9	(9)	BITSTRING	1	RPELEVEL	RESOURCE LEVEL
10	(A)	UNSIGNED	2	RPEACCNO	NUMBER OF ENTRIES IN ACCESS LIST
12	(C)	UNSIGNED	2	RPEACCOF	OFFSET TO ACCESS LIST
14	(E)	UNSIGNED	2	RPEINSOF	OFFSET TO INSTALLATION DATA
16	(10)	UNSIGNED	2	RPEAPPOF	OFFSET TO APPLICATION DATA
18	(12)	CHARACTER	8	RPEOWNER	OWNER OF RESOURCE PROFILE
26	(1A)	SIGNED	2	RPENUMDP	NUMBER OF CATEGORIES IN LIST
28	(1C)	UNSIGNED	2	RPEDPTOF	OFFSET TO CATEGORY LIST
30	(1E)	BITSTRING	1	RPELDAYS	DAYS TERMINAL MAY NOT BE USED (BIT 0 - SUNDAY, BIT 1 - MONDAY,)
31	(1F)	UNSIGNED	1	RPESCLVL	RESOURCE SECURITY LEVEL
32	(20)	CHARACTER	3	RPELOGNT	EARLIEST TIME TERMINAL MAY BE USED (HHMM)
35	(23)	CHARACTER	3	RPELOGFT	LATEST TIME TERMINAL MAY BE USED (HHMM)
38	(26)	CHARACTER	8	RPENTFY	USERID TO NOTIFY WHEN THIS PROFILE DENIES ACCESS
46	(2E)	CHARACTER	3	RPETZONE	TIME OFFSET OF TERMINAL FROM CPU. + = EAST - = WEST.
49	(31)	BITSTRING	1	RPEFLAGS	FLAGS FOR IN STORE PROFILE

Dec	Hex	Туре	Len	Name (Dim)	Description
		1		RPEFWARN	WARN OPTION SPECIFIED?
		.111 1111		*	RESERVED
50	(32)	CHARACTER	8	RPESCLBL	SECLABEL
58	(3A)	UNSIGNED	2	RPESESOF	SESSION SEG DATA OFF
60	(3C)	UNSIGNED	2	RPESESLN	SESSION SEG DATA LEN
62	(3E)	UNSIGNED	2	RPEAC2NO	NUMBER OF OCCURRENCES
64	(40)	UNSIGNED	2	RPEAC2LN	CONDITIONAL ACCESS LIST LENGTH
66	(42)	UNSIGNED	2	RPEAC2OF	SECOND ACCESS LIST OFFSET
68	(44)	UNSIGNED	2	RPEMEMCT	NUMBER OF MEMBERS
70	(46)	UNSIGNED	2	RPEMEMLN	LENGTH OF MEMBER LIST
72	(48)	UNSIGNED	2	RPEMEMOF	OFFSET TO MEMBER LIST
74	(4A)	SIGNED	2	RPESE2LN	MORE SESSION DATA LENGTH
76	(4C)	SIGNED	2	RPESE2OF	MORE SESSION DATA OFFSET
78	(4E)	CHARACTER		RPEEND	END OF FIXED PART OF ELEMENT

### Offsets

Dec	Нех Туре	Len Name (Dim)	Description
0	(0) STRUCTURE	* RPEIN	ST INSTALLATION DATA VARIABLE LENGTH PORTION
0	(0) UNSIGNED	1 RPEIN	STL INSTALLATION DATA LENGTH
1	(1) CHARACTER	* RPEIN	STD INSTALLATION DATA STRING

Dec	Нех Туре	Len Name (Dim)	Description
0	(0) STRUCTURE	* RPEAPPI	L APPLICATION DATA VARIABLE LENGTH PORTION
0	(0) UNSIGNED	1 RPEAPP	LL APPLICATION DATA LENGTH
1	(1) CHARACTER	* RPEAPPI	LD APPLICATION DATA STRING

Unsets						
Dec	Hex	Туре	Len		Name (Dim)	Description
0	(0)	STRUCTURE		9	RPEACCLE (*)	ACCESS LIST
0	(0)	CHARACTER		8	RPEAUSR	USER/GROUP ID
8	(8)	BITSTRING		1	RPEACS	ACCESS AUTHORITY
Offsets						
Dec	Hex	Туре	Len		Name (Dim)	Description
0	(0)	STRUCTURE		2	RPEDPTD (*)	CATEGORY LIST
0	(0)	SIGNED		2	RPEDEPT	CATEGORY
Offsets						
Dec	Hex	Туре	Len		Name (Dim)	Description
0	(0)	STRUCTURE		*	RPESESSN	SESSION DATA
0	(0)	CHARACTER		10	RPESEFIX	FIXED LEN SESSION FIELDS
0	(0)	CHARACTER		4	RPEKYDAT	DATE KEY WAS LAST CHANGED
4	(4)	SIGNED		2	RPEKYINT	# DAYS UNTIL KEY EXPIRES
6	(6)	SIGNED		2	RPEMFAIL	MAX # OF FAILED ATTEMPTS
8	(8)	BITSTRING		1	RPESLSFG	SESSION FLAGS
9	(9)	UNSIGNED		1	RPESKYLN	LENGTH OF SESSION KEY
10	(A)	CHARACTER		*	RPESEVAR	VARIABLE LEN FIELDS
10	(A)	CHARACTER		*	RPESNKEY	SESSION KEY
Offsets						
Dec	Hex	Туре	Len		Name (Dim)	Description
0	(0)	STRUCTURE		*	RPEACL2	SECOND ACCESS LIST

0	(0)	CHARACTER	20	RPEA2FIX	FIXED LENGTH PORTION OF SECOND ACCESS LIST
0	(0)	CHARACTER	8	RPEA2PGM	PROGRAM NAME OR FLAGS
0	(0)	CHARACTER	1	RPEPGFLG	FLAG BYTE
1	(1)	CHARACTER	7	RPEA2RST	THE REST OF NAME OR FLAGS
8	(8)	CHARACTER	8	RPEA2USR	USERID
16	(10)	BITSTRING	1	RPEA2ACA	ACCESS AUTHORITY
17	(11)	UNSIGNED	2	RPEA2CNT	ACCESS COUNT FIELD

Dec	Нех Туре	Len	Name (Dim)	Description
19	(13) UNSIGNED	1	RPEA2VRL	VARIABLE AREA LENGTH
20	(14) CHARACTER	*	RPEA2VAR	VARIABLE AREA
20	(14) CHARACTER	8	RPEA2CLI	CLASS ID.
28	(1C) CHARACTER	2	RPEA2RSV	RESERVED.
30	(1E) UNSIGNED	1	RPEA2ELN	ENTITY LENGTH
31	(1F) CHARACTER	*	RPEA2ENT	ENTITY

### Offsets

ех Туре	Len	Name (Dim)	Description
) STRUCTURE	*	RPEMEM	MEMBER LIST
) UNSIGNED	1	RPEMEML	MEMBER LENGTH
1) CHARACTER	*	RPEMEMBR	MEMBER
-	)) STRUCTURE )) UNSIGNED	)) STRUCTURE * )) UNSIGNED 1	<ul> <li>Name (Dim)</li> <li>STRUCTURE * RPEMEM</li> <li>UNSIGNED 1 RPEMEML</li> </ul>

### Offsets

Dec	Нех Туре		ame im)	Description
0	(0) STRUCTURE	1 RF	PESESS2	MORE SESSION
0	(0) CHARACTER	1 RF	PESE2FX	MORE SESSION FIXED FIELDS
0	(0) BITSTRING	1 RF	PESCONV	CONVERSATION SECURITY

### Constants

Len	Туре	Value	Name	Description
1	DECIMAL	0	RPEA2DAT	FLAG DATA EQUATE

Name	Hex Offset	Hex Value	Level
RACRNE	0		1
RACRPE	0		1
RACRSE	0		1
RACRTE	0		1
RNEBAL	С		2
RNEKEY	10		2
RNELEFT	0		2

Name	Hex Offset	Hex Value	Level
RNEPROF	4		2
RNERIGHT	8		2
RNEUP	С		3
RPEACCLE	0		1
RPEACCNO	А		2
RPEACCOF	С		2
RPEACL2	0		1
RPEACS	8		2
RPEAC2LN	40		2
RPEAC2NO	3E		2
RPEAC2OF	42		2
RPEAPPL	0		1
RPEAPPLD	1		2
RPEAPPLL	0		2
RPEAPPOF	10		2
RPEATTR	6		2
RPEAUDIT	7		3
RPEAUSR	0		2
RPEA2ACA	10		3
RPEA2CLI	14		3
RPEA2CNT	11		3
RPEA2ELN	1E		3
RPEA2ENT	1F		3
RPEA2FIX	0		2
RPEA2PGM	0		3
RPEA2RST	1		4
RPEA2RSV	1C		3
RPEA2USR	8		3
RPEA2VAR	14		2
RPEA2VRL	13		3
RPEDEPT	0		2
RPEDPTD	0		1
RPEDPTOF	1C		2
RPEEND	4E		2
RPEFLAGS	31		2
RPEFWARN	31	80	3

Name	Hex Offset	Hex Value	Level
RPEGAUD	8		3
RPEINSOF	E		2
RPEINST	0		1
RPEINSTD	1		2
RPEINSTL	0		2
RPEKYDAT	0		3
RPEKYINT	4		3
RPELDAYS	1E		2
RPELEVEL	9		3
RPELLEN	2		2
RPELOGFT	23		2
RPELOGNT	20		2
RPEMEM	0		1
RPEMEMBR	1		2
RPEMEMCT	44		2
RPEMEML	0		2
RPEMEMLN	46		2
RPEMEMOF	48		2
RPEMFAIL	6		3
RPENTFY	26		2
RPENUMDP	1A		2
RPEOWNER	12		2
RPEPGFLG	0		4
RPEPLEN	0		2
RPESCLBL	32		2
RPESCLVL	1F		2
RPESCONV	0		3
RPESEFIX	0		2
RPESESLN	3C		2
RPESESOF	3A		2
RPESESSN	0		1
RPESESS2	0		1
RPESEVAR	A		2
RPESE2FX	0		2
RPESE2LN	4A		2
RPESE2OF	4C		2

Name	Hex Offset	Hex Value	Level
RPESKYLN	9		3
RPESLSFG	8		3
RPESNKEY	А		3
RPETZONE	2E		2
RPEUACC	6		3
RPEUCNT	4		2
RSENEXT	0		2
RSEPOOL	6		2
RSESIZE	4		2
RSESTORE	8		2
RTEASPN	12		2
RTECLASS	4		2
RTEGENL	14		2
RTEGNUM	1C		2
RTENEXT	0		2
RTENSPN	11		3
RTEPSPN	10		3
RTESIZE	18		2
RTESPNS	10		2
RTESTORE	С		2
RTETREE	8		2

## **RCVT**

NOT programming interface information

RCVT except for the following fields, which are general-use programming interface information

- RCVT
- RCVTAPTR
- RCVTDATP
- RCVTFLGS
- RCVTFLG1
- RCVTFRCP
- RCVTID
- RCVTISTL
- RCVTJALL
- RCVTJCHK
- RCVTJSYS
- RCVTJUND
- RCVTJXAL

- RCVTMFLG
- RCVTPNL0
- RCVTRELS
- RCVTREXP
- RCVTRNA
- RCVTROFF
- RCVTSTAT
- RCVTSTA1
- RCVTTAPE
- RCVTTDSN
- RCVTVERS
- RCVTVRMF
- RCVTVRN
- RCVTVRMN
- RCVTWUID

#### Note:

1. To Application Programmers: The RCVT fields listed above are general-use programming interfaces for input only, with the following exceptions:

RCVTISTL and RCVTAPTR can be both input and output RCVTREXP and RCVTFRCP are not part of the application programming interface.

2. To External Security Managers (ESM) (such as RACF or an ESM that is functionally compatible with RACF): The RCVT fields listed above are general-use programming interfaces for both input and output. The ESM is responsible for creating the RCVT, attaching it to the communication vector table (CVT), and putting appropriate data into these fields in order to be compatible with RACF and the way that IBM products use the RCVT.

End of NOT programming interface information			
Common Name:	RACF Communication Vector Table		
Macro ID:	ICHPRCVT		
DSECT Name:	RCVT		
Owning Component:	Resource Access Control Facility (SC1BN)		
Eye-Catcher ID:	RCVT Offset: 0 Length: 4		
Subpool and Key:	SQA and key 0		
Size:	768 bytes		
Created by:	RACF initialization or equivalent		
Pointed to by:	CVTRAC		
Serialization:	None		
Function:	Communication area for information global to RACF functions (or equivalent product functions).		

Offsets					
Dec	Hex	Туре	Len	Name (Dim)	Description
0	(0)	STRUCTURE	768	RCVT	LOCATED THROUGH CVT
0	(0)	CHARACTER	4	RCVTID	EBCDIC ID
4	(4)	ADDRESS	4	RCVTDCB	PTR DCB OF RACF DATA SET
8	(8)	ADDRESS	4	RCVTDEB	PTR DEB OF RACF DATA SET
12	(C)	ADDRESS	4	RCVTINDX	PTR RACF RESIDENT INDEX TABLE OR ZERO IF NO INDEX BLOCKS RESIDENT
16	(10)	ADDRESS	4	RCVTTEMP	PTR RACF INCORE TEMPLATE TABLE
20	(14)	ADDRESS	4	RCVTHDR	PTR RACF INCORE DS HEADER RECORD OR ZERO IF RACF DATA SET IS ON A SHARED DEVICE
24	(18)	ADDRESS	4	RCVTRIX	PTR RACINIT INSTALL. EXIT RTN
28	(1C)	ADDRESS	4	RCVTRCX	PTR RACCHK INSTALL. EXIT RTN
32	(20)	ADDRESS	4	RCVTRDX	PTR RACDEF INSTALL. EXIT RTN
36	(24)	ADDRESS	4	RCVTRUCB	PTR UCB OF RACF DATA SET
40	(28)	SIGNED	4	RCVTXLEN	LENGTH OF INCORE INDEX RELATED CONTROL BLOCKS
44	(2C)	ADDRESS	4	RCVTBAM	LOCATES INCORE BAM INFORMATION
48	(30)	ADDRESS	4	RCVTISTL	RESERVED FOR INSTALLATION
52	(34)	ADDRESS	1	RCVTDSNL	LENGTH OF RAC DATA SET NAME
53	(35)	BITSTRING	1	RCVTSTAT	STATUS
		1		RCVTRNA	RACF NOT ACTIVE
		.1		RCVTNLS	BYPASS RACINIT STATISTICS
		1		RCVTNDSS	BYPASS DATA SET STATISTICS
		1		RCVTNTVS	NO TAPE VOLUME STATISTICS
		1		RCVTNDVS	NO DIRECT ACCESS VOLUME STATISTICS
		1		RCVTNTMS	NO TERMINAL STATISTICS

Offsets					
Dec	Hex	Туре	Len	Name (Dim)	Description
		1.		RCVTNADS	NO ADSP PROTECTION
		1		RCVTEGN	EGN SUPPORT IN EFFECT
54	(36)	SIGNED	2	RCVTNREC	# RECORDS PER TRACK -RACF DS
56	(38)	CHARACTER	44	RCVTDSN	DSN OF RACF DATA SET
100	(64)	CHARACTER	44	RCVTUADS	DSN OF UADS DATA SET OR ZERO
144	(90)	CHARACTER	6	RCVTUVOL	VOLID OF UADS DATA SET OR ZERO
150	(96)	BITSTRING	1	RCVTSTA1	
		1		RCVTTAPE	TAPE VOLUME PROTECTION IN EFFECT
		.1		RCVTDASD	DASD VOLUME PROTECTION IN EFFECT
		1		RCVTDGEN	GENERIC PROFILE CHECKING IN EFFECT FOR DATASET CLASS
		1		RCVTDGCM	GENERIC COMMAND PROCESSING IN EFFECT FOR DATASET CLASS
		1		RCVTRDSN	INPUT DATA SET NAME WILL BE USED FOR LOGGING AND MESSAGES
		1		RCVTJXAL	JES-XBMALLRACF IN EFFECT
		1.		RCVTJCHK	JES-EARLYVERIFY IN EFFECT
		1		RCVTJALL	JES-BATCHALLRACF IN EFFECT
151	(97)	BITSTRING	1	RCVTAUOP	RACF AUDIT OPTIONS
		1		*	RESERVED
		.1		RCVTAGRO	AUDIT GROUP CLASS
		1		RCVTAUSE	AUDIT USER CLASS
		1		RCVTADAT	AUDIT DATASET CLASS
		1		RCVTADAS	AUDIT DASDVOL CLASS

Unsets					
Dec	Hex	Туре	Len	Name (Dim)	Description
		1		RCVTATAP	AUDIT TAPEVOL CLASS
		1.		RCVTATER	AUDIT TERMINAL CLASS
		1		RCVTAOPR	AUDIT OPERATIONS ATTRIBUTE
152	(98)	BITSTRING	1	RCVTAXTA	RESERVED
153	(99)	BITSTRING	1	RCVTFLGS	STATUS FLAGS
		1		RCVTROFF	RACF HAS BEEN DEACTIVATED BY THE RVARY COMMAND
		.1		RCVTRDHD	RACF HAS BEEN RE- ACTIVATED BY RVARY AND REFRESH OF THE RESIDENT ICB IS NECESSARY
		1		RCVTSHR	THE RACF DATA SET AT SOME POINT DURING THIS IPL, WAS ON A SHARED DASD DEVICE
		1		RCVTNDUP	NO DUPLICATE DATA SET NAMES TO BE DEFINED
		1		RCVT24MD	AT LEAST ONE INSTALLATION EXIT HAS AMODE=24
		1		RCVTRMSG	RACF MESSAGE ICH412I WAS ISSUED
		1.		RCVTWUID	RACF WORK UNIT IDENTITY SUPPORT EXISTS.
		1		*	RESERVED.
154	(9A)	BITSTRING	1	RCVTEROP	RACF TERMINAL OPTIONS
		1		RCVTTERP	TERMINAL AUTHORIZATION CHECKING
		.1		RCVTTUAC	DEFAULT UACC FOR TERMINALS NOT DEFINED TO RACF. IF ON - UACC = NONE, IF OFF - UACC = READ
		1		RCVTAVIO	DO NOT CREATE LOG RECORD FOR COMMAND VIOLATIONS ONLY
		1		RCVTSAUD	DO NOT AUDIT SPECIAL USER
		1111		*	RESERVED

Offsets					
Dec	Hex	Туре	Len	Name (Dim)	Description
155	(9B)	ADDRESS	1	RCVTPINV	GLOBAL MAX PASSWORD INTERVAL VALUE - VALID RANGE 1-254
156	(9C)	ADDRESS	4	RCVTRAU0	PTR TO AUDITING MODULE
160	(A0)	ADDRESS	4	RCVTRIXP	PTR TO RACINIT POST PROCESSING INSTALLATION EXIT
164	(A4)	ADDRESS	4	RCVTRCXP	PTR TO RACCHK POST PROCESSING INSTALLATION EXIT
168	(A8)	ADDRESS	4	RCVTRID0	PTR TO MSC VERIFY RTN
172	(AC)	ADDRESS	1	RCVTVERS	VERSION INDICATOR: HIGH NIBBLE IS THE VERSION NUMBER, (0=VERSION 1), AND THE LOW NIBBLE IS THE RELEASE NUMBER 0 - VERSION 1 RELEASE 1, 1 - VERSION 1 RELEASE 2, 2 - VERSION 1 RELEASE 2, 2 - VERSION 1 RELEASE 3, 4 - VERSION 1 RELEASE 3, 4 - VERSION 1 RELEASE 4, 5 - VERSION 1 RELEASE 4, 5 - VERSION 1 RELEASE 5 6 - VERSION 1 RELEASE 5 7 - VERSION 1 RELEASE 7 8 - VERSION 1 RELEASE 8
		1111		RCVTVRN	VERSION NUMBER IN HIGH NIBBLE
		1111		RCVTRELS	RELEASE NUMBER IN LOW NIBBLE
173	(AD)	CHARACTER	3	RCVTEXTA	RESERVED
176	(B0)	ADDRESS	4	RCVTAPTR	ADDRESS FIELD RESERVED FOR APPLICATION USE
180	(B4)	ADDRESS	4	RCVTNCX	PTR NAMING CONVENTION EXIT
184	(B8)	ADDRESS	4	RCVTNCDX	PTR NAMING CONVENTION EXIT FOR DELETE FUNCTION
188	(BC)	ADDRESS	4	RCVTCDTP	PTR TO CLASS DESC TABLE
192	(C0)	ADDRESS	4	RCVTREXP	PTR TO RACSTAT MODULE
196	(C4)	ADDRESS	4	RCVTFRCP	PTR TO FRACHECK MODULE
200	(C8)	ADDRESS	4	RCVTFRXP	PTR TO FRACHECK EXIT
204	(CC)	ADDRESS	4	RCVTRLX	PTR TO RACLIST PRE-EXIT
208	(D0)	ADDRESS	4	RCVTRLXP	PTR TO RACLIST SELECTION EXIT
212	(D4)	BITSTRING	4	RCVTCSTA	CLASS STATISTICS OPTION

Offsets					
Dec	Hex	Туре	Len	Name (Dim)	Description
216	(D8)	BITSTRING	4	RCVTCAUD	CLASS AUDITING OPTIONS
220	(DC)	BITSTRING	4	RCVTCPRO	CLASS PROTECTION OPTION
224	(E0)	ADDRESS	4	RCVTDSDT	PTR TO DATA SET DESCRIPTOR TABLE
228	(E4)	ADDRESS	4	RCVTRNGP	PTR TO RANGE TABLE
232	(E8)	ADDRESS	4	RCVTAUTP	PTR TO RACF AUTHORIZED CALLER TABLE ICHAUTAB
236	(EC)	ADDRESS	4	RCVTPWDX	PTR TO RACF PASSWORD EXIT.
240	(F0)	UNSIGNED	1	RCVTHIST	NUMBER OF PASSWORD GENERATIONS TO MAINTAIN AND CHECK AGAINST.
241	(F1)	UNSIGNED	1	RCVTRVOK	NUMBER OF CONSECUTIVE UNSUCCESSFUL ATTEMPTS BEFORE REVOKING A USERID.
242	(F2)	UNSIGNED	1	RCVTWARN	PASSWORD WARNING VALUE.
243	(F3)	UNSIGNED	1	RCVTINAC	INACTIVATE INTERVAL.
244	(F4)	CHARACTER	10	RCVTSNTX (8)	PASSWORD SYNTAX RULES.
244	(F4)	UNSIGNED	1	RCVTSLEN	STARTING LENGTH VALUE.
245	(F5)	UNSIGNED	1	RCVTELEN	ENDING LENGTH VALUE.
246	(F6)	CHARACTER	8	RCVTRULS	CONTENT RULES.
246	(F6)	CHARACTER	1	RCVTRUL1	CONTENT RULE.
247	(F7)	CHARACTER	1	RCVTRUL2	CONTENT RULE.
248	(F8)	CHARACTER	1	RCVTRUL3	CONTENT RULE.
249	(F9)	CHARACTER	1	RCVTRUL4	CONTENT RULE.
250	(FA)	CHARACTER	1	RCVTRUL5	CONTENT RULE.
251	(FB)	CHARACTER	1	RCVTRUL6	CONTENT RULE.
252	(FC)	CHARACTER	1	RCVTRUL7	CONTENT RULE.
253	(FD)	CHARACTER	1	RCVTRUL8	CONTENT RULE.
324	(144)	CHARACTER	4	RCVTMDEL	MODEL OPTIONS.
324	(144)	BITSTRING	1	*	OPTIONS.
		1		RCVTMGDG	MODEL-GDG IN EFFECT.
		.1		RCVTMUSR	MODEL-USER IN EFFECT.
		1		RCVTMGRP	MODEL-GROUP IN EFFECT.

Offsets					
Dec	Hex	Туре	Len	Name (Dim)	Description
		1 1111		*	RESERVED.
325	(145)	BITSTRING	1	*	RESERVED.
326	(146)	BITSTRING	1	*	RESERVED.
327	(147)	BITSTRING	1	*	RESERVED.
328	(148)	BITSTRING	1	RCVTWCNT	NUMBER OF VSL ENTRIES
329	(149)	BITSTRING	1	RCVTOPTX	OPTIONS.
		1		RCVTLGRP	LIST-OF-GRPS CHKING ACTIVE.
		.111 1111		*	RESERVED
330	(14A)	CHARACTER	2	* (2)	RESERVED.
332	(14C)	ADDRESS	4	RCVTDATP	PTR TO 4 BYTE DATE CONVERSION ROUTINE
336	(150)	CHARACTER	8	RCVTVSL (4)	VSL ENTRIES
368	(170)	SIGNED	4	RCVTCGSN	NUMBER OF CONNECT- REMOVE COMMANDS ISSUED THAT ALTERED A USER'S AUTHORITY.
372	(174)	BITSTRING	4	RCVTCGEN	CLASS MASK FOR GENERIC PROFILE CHECKING
376	(178)	BITSTRING	4	RCVTCGCM	CLASS MASK FOR GENERIC COMMAND PROCESSING
380	(17C)	ADDRESS	4	RCVTRDXP	PTR TO RACDEF POST PROCESSING INSTALLATION EXIT- ICHRDX02
384	(180)	ADDRESS	4	RCVTFPB	BASE FOR FASTPATH TABLE.
388	(184)	BITSTRING	4	RCVTFPTH	CLASS FASTPATH OPTIONS.
392	(188)	BITSTRING	4	RCVTFLG1	MISC. OPTIONS.
		1		RCVTFPDS	FASTPATH FOR DATASET CLASS
		.1		RCVTTDSN	TAPE DATA SET PROTECTION IN EFFECT
		11 1111		*	RESERVED.
		1		RCVTPRO	PROTECT-ALL IN EFFECT

Offsets					
Dec	Hex	Туре	Len	Name (Dim)	Description
		.1		RCVTPROF	1 - PROTECT-ALL WARNING IN EFFECT 0 - PROTECT- ALL FAILURE IN EFFECT (THIS FLAG IS IGNORED IF RCVTPRO HAS A VALUE OF'0'B)
		1		RCVTEOS	ERASE-ON-SCRATCH IN EFFECT
		1		RCVTEOSL	ERASE-ON-SCRATCH BY SECLEVEL IN EFFECT (THIS FLAG IS IGNORED IF RCVTEOS HAS A VALUE OF'0'B)
		1		RCVTEOSA	ERASE-ON-SCRATCH FOR ALL DATASETS IN EFFECT (THIS FLAG IGNORED IF RCVTEOS HAS A VALUE OF '0'B)
		111		*	RESERVED.
		1		RCVTPROG	ACCESS CONTROL BY PROGRAM IN EFFECT
394	(18A)	BITSTRING	1	*	RESERVED.
396	(18C)	UNSIGNED	2	RCVTRTPD	SYSTEM SECURITY RETENTION PERIOD
398	(18E)	UNSIGNED	1	RCVTSLVL	SECURITY LEVEL FOR ERASE- ON- SCRATCH
399	(18F)	UNSIGNED	1	RCVTQLLN	LENGTH OF SINGLE LEVEL DATASET NAME PREFIX
400	(190)	CHARACTER	9	RCVTQUAL	INSTALLATION CONTROLLED PREFIX FOR SINGLE LEVEL DATASET NAMES, PLUS PERIOD FOR LEVEL
409	(199)	UNSIGNED	1	RCVTSLAU	SECLEVEL TO AUDIT
410	(19A)	BITSTRING	1	RCVTMFLG	MISCELLANEOUS FLAGS
		1		RCVTVRMF	RACF VERSION, RELEASE, AND MODIFICATION FLAG FOR THE ICQ (TSO) SUPPORT IN 1.8.1
		.1		RCVT310U	RUNNING MVS/SP 3.1.0 OR UP
		1		RCVTD40K	DATE CONVERSION ROUTINE IS AVAILABLE

## 386 z/VM: 7.3 Security Server RACROUTE Macro Reference

Offsets					
Dec	Hex	Туре	Len	Name (Dim)	Description
		1.		RCVT4INF	SUPPORT FOR 4 BYTE DATES ON PROGRAMMING INTERFACES IS AVAILABLE
411	(19B)	CHARACTER	1	*	RESERVED.
412	(19C)	ADDRESS	4	RCVTSPT	POINTER TO THE STARTED PROCEDURES TABLE (ICHRIN03)
416	(1A0)	ADDRESS	4	RCVTDESX	POINTER TO THE PASSWORD ENCRYPTION INSTALLATION EXIT (ICHDEX01)
420	(1A4)	ADDRESS	4	RCVTNTAB	POINTER TO THE NAMING CONVENTION TABLE (ICHNCV00)
424	(1A8)	ADDRESS	4	RCVTNRTN	POINTER TO THE NAMING CONVENTION ROUTINE (ICHNRT00)
428	(1AC)	ADDRESS	4	RCVTFRX2	ADDRESS OF THE FRACHECK POST- PROCESSING INSTALLATION EXIT (ICHRFX02)
432	(1B0)	CHARACTER	8	RCVTPROB	ADDRESSES OF CONTROLLED PROGRAMS LIST ANCHOR BLOCKS
432	(1B0)	ADDRESS	4	RCVTCISP	ADDRESS OF CURRENT ANCHOR FOR CONTROLLED PROGRAMS LIST
436	(1B4)	ADDRESS	4	RCVTOISP	ADDRESS OF OLD ANCHOR FOR CONTROLLED PROGRAMS LIST
440	(1B8)	CHARACTER	8	RCVTSWPW	PASSWORD FOR RVARY SWITCH
448	(1C0)	CHARACTER	8	RCVTINPW	PASSWORD FOR RVARY STATUS
456	(1C8)	ADDRESS	4	RCVTLARP	PTR TO LINKAGE ASSIST ROUTINE FOR INSTAL EXITS (ICHLAR00)
460	(1CC)	ADDRESS	4	RCVTCTV0	ADDRESS OF TVTOC UTILITY (ICHCTV00)
464	(1D0)	ADDRESS	4	RCVTPNL0	POINTER TO PROFILE NAME LIST ROUTINE
468	(1D4)	BITSTRING	16	RCVTLRCL	CDT-ANCHORED RACLISTED PROFILE CLASS MASK, ON IF ACTIVE

Offsets					
Dec	Hex	Туре	Len	Name (Dim)	Description
484	(1E4)	BITSTRING	16	RCVTLGNL	CDT-ANCHORED GENLISTED PROFILE CLASS MASK, ON IF ACTIVE
500	(1F4)	BITSTRING	16	RCVTLCST	CLASS STATISTICS OPTION MASK LONG VERSION, ON IF ACTIVE
516	(204)	BITSTRING	16	RCVTLCAU	CLASS AUDITING OPTION MASK LONG VERSION, ON IF ACTIVE
532	(214)	BITSTRING	16	RCVTLCPR	CLASS PROTECTION OPTION MASK LONG VERSION, ON IF ACTIVE
548	(224)	BITSTRING	16	RCVTLCGE	CLASS MASK FOR GENERIC PROFILE CHECKING LONG VERSION, ON IF ACTIVE
564	(234)	BITSTRING	16	RCVTLCGC	CLASS MASK FOR GENERIC COMMAND CHECKING LONG VERSION, ON IF ACTIVE
580	(244)	BITSTRING	16	RCVTLFPT	CLASS FASTPATH OPTION MASK LONG VERSION, ON IF ACTIVE
596	(254)	ADDRESS	4	RCVTGLS1	ADDRESS OF GENLIST DELETE ROUTINE (ICHGLS01)
600	(258)	ADDRESS	4	RCVTRCVX	ADDRESS OF RCVT EXTENSION AREA
604	(25C)	ADDRESS	4	RCVTLAR2	ADDRESS OF ICHLAR02
608	(260)	ADDRESS	4	RCVTFLT0	ADDRESS OF IRRFLT00
612	(264)	ADDRESS	4	RCVTFLT1	ADDRESS OF IRRFLT01
616	(268)	CHARACTER	4	RCVTVRMN	RACF VERSION, RELEASE, AND MODIFICATION NUMBER (VRRM)
620	(26C)	SIGNED	4	RCVTVMSP	ICB SYNC COUNT VM 370
624	(270)	SIGNED	4	RCVTVMXA	ICB SYNC COUNT VM XA
628	(274)	BITSTRING	1	RCVTFLG2	RACF 1.9.0 SETROPTS OPTIONS
		1		RCVTSLCL	SETROPTS SECLABELCONTROL - ON if active
		.1		RCVTCATD	SETROPTS CATDSNS - ON if active
		1		RCVTMLQT	SETROPTS MLQUIET - ON if active

Offsets					
Dec	Hex	Туре	Len	Name (Dim)	Description
		1		RCVTMLST	SETROPTS MLSTABLE - ON if active
		1		RCVTMLS	SETROPTS MLS - ON if active
		1		RCVTMLAC	SETROPTS MLACTIVE - ON if active
		1.		RCVTGNOW	SETROPTS GENERICOWNER - ON if active
		1		RCVTAUSL	SETROPTS SECLABELAUDIT - ON if active
629	(275)	BITSTRING	1	RCVTLOGD	LOGOPTIONS FOR DATASET
		1		RCVTDLGA	LOGOPTIONS "ALWAYS" FOR THE DATASET CLASS
		.1		RCVTDLGN	LOGOPTIONS "NEVER" FOR THE DATASET CLASS
		1		RCVTDLGS	LOGOPTIONS "SUCCESSES" FOR THE DATASET CLASS
		1		RCVTDLGF	LOGOPTIONS "FAILURES" FOR THE DATASET CLASS
		1111		*	RESERVED
630	(276)	SIGNED	2	RCVTSINT	LU Session Interval
632	(278)	BITSTRING	16	RCVTLGAL	SETROPTS "LOGOPTIONS ALWAYS" Class Mask, ON if active
648	(288)	BITSTRING	16	RCVTLNVR	SETROPTS "LOGOPTIONS NEVER" Class Mask, ON if active
664	(298)	BITSTRING	16	RCVTLGSU	SETROPTS "LOGOPTIONS SUCCESSES" Class Mask, ON if active
680	(2A8)	BITSTRING	16	RCVTLGFL	SETROPTS "LOGOPTIONS FAILURES" Class Mask, ON if active
696	(2B8)	CHARACTER	8	RCVTJSYS	USER-ID from the SETROPTS command JES(NJEUSERID (user-id))
704	(2C0)	CHARACTER	8	RCVTJUND	USER-ID from the SETROPTS command JES(UNDEFINEDUSER (user- id))
712	(2C8)	ADDRESS	4	RCVTTMP2	ADDRESS OF RDS TEMPLATES
716	(2CC)	ADDRESS	4	RCVTRCK4	ADDRESS OF IRRRCK04

Offsets					
Dec	Hex	Туре	Len	Name (Dim)	Description
720	(2D0)	ADDRESS	4	RCVTSVC0	ADDRESS OF ICHSVC00
724	(2D4)	ADDRESS	4	*	RESERVED
728	(2D8)	ADDRESS	4	*	RESERVED
732	(2DC)	ADDRESS	4	RCVTDX11	ADDRESS OF ICHDEX11
736	(2E0)	ADDRESS	4	RCVTXLT0	ADDRESS OF IRRRXT02
740	(2E4)	ADDRESS	4	RCVTGLS6	ADDRESS OF ICHGLS06
744	(2E8)	ADDRESS	4	RCVTDPTB	ADDRESS OF DYNAMIC PARSE TABLE
748	(2EC)	ADDRESS	4	RCVTRCK2	ADDRESS OF IRRRCK02
752	(2F0)	ADDRESS	4	RCVTRX10	Address of IRRRXT10
756	(2F4)	ADDRESS	4	RCVTRX11	Address of IRRRXT11
760	(2F8)	ADDRESS	4	RCVTDSPC	Address of IRRDSP00
764 (2FC)	(2FC)	BITSTRING	1	RCVTFL2X	Extension of RACF 1.9.0 SETROPTS options
		1		RCVTCMPM	SETROPTS COMPATMODE - ON if active
		.1		RCVTMLSF	SETROPTS MLS FAILURES/ WARNING - FAILURES if "ON" - (1) - WARNING if "OFF" - (0)
		1		RCVTMLAF	SETROP MLACTIVE FAILURES/ WARNING - FAILURES if "ON" - (1) - WARNING if "OFF" - (0)
		1		RCVTCATF	SETROPT CATDSNS FAILURES/WARNING - FAILURES if "ON" - (1) - WARNING if "OFF" - (0)
		1111		*	Reserved
765	(2FD)	BITSTRING	1	RCVTNJEF	NJE Flags
		1		RCVTJWTO	Flag indicating WTO has been issued for NJE, if "ON" - (1)
		.111 1111		*	Reserved
766	(2FE)	CHARACTER	2	*	Reserved
768	(300)	CHARACTER		*	END OF RCVT

## Constants

Len	Туре	Value	Name	Description
1	DECIMAL	8	RCVTVERN	VERSION NUMBER VALUE: HIGH NIBBLE IS THE VERSION NUMBER, (0=VERSION 1), AND THE LOW NIBBLE IS THE RELEASE NUMBER
4	CHARACTER	5030	RCVTVRMC	RACF VERSION, RELEASE, AND MODIFICATION NUMBER
4	CHARACTER	1081	RCVTVR81	indicates RACF 1.8.1 (z/OS only)
4	CHARACTER	1090	RCVTVR19	indicates RACF 1.9.0
4	CHARACTER	1092	RCVTVR92	indicates RACF 1.9.2
4	CHARACTER	2010	RCVTVR21	indicates RACF 2.1.0 (z/OS only)
4	CHARACTER	2020	RCVTVR22	indicates RACF 2.2.0 (z/OS only)
4	CHARACTER	1100	RCVTV110	indicates RACF 1.10.0 (z/VM only)
4	CHARACTER	5030	RCVTV530	indicates RACF 5.30 (z/VM only)
4	CHARACTER	RCVT	RCVTIDC	EBCDIC RCVT ID, FOR THE RCVT CONTROL BLOCK

Name	Hex Offset	Hex Value	Level
RCVT	0		1
RCVTADAS	97	08	3
RCVTADAT	97	10	3
RCVTAGRO	97	40	3
RCVTAOPR	97	01	3
RCVTAPTR	B0		2
RCVTATAP	97	04	3
RCVTATER	97	02	3
RCVTAUOP	97		2
RCVTAUSE	97	20	3
RCVTAUSL	274	01	3
RCVTAUTP	E8		2
RCVTAVIO	9A	20	3
RCVTAXTA	98		2
RCVTBAM	2C		2
RCVTCATD	274	40	3
RCVTCATF	2FC	10	3
RCVTCAUD	D8		2

Name	Hex Offset	Hex Value	Level
RCVTCDTP	BC		2
RCVTCGCM	178		2
RCVTCGEN	174		2
RCVTCGSN	170		2
RCVTCISP	1B0		3
RCVTCMPM	2FC	80	3
RCVTCPRO	DC		2
RCVTCSTA	D4		2
RCVTCTV0	1CC		2
RCVTDASD	96	40	3
RCVTDATP	14C	' '2	
RCVTDCB	4		2
RCVTDEB	8		2
RCVTDESX	1A0		2
RCVTDGCM	96	10	3
RCVTDGEN	96	20	3
RCVTDLGA	275	80	3
RCVTDLGF	275	10	3
RCVTDLGN	275	40	3
RCVTDLGS	275	20	3
RCVTDPTB	2E8		2
RCVTDSDT	EO		2
RCVTDSN	38		2
RCVTDSNL	34		2
RCVTDSPC	2F8		2
RCVTDX11	2DC		2
RCVTD40K	19A	08	3
RCVTEGN	35	01	3
RCVTELEN	F5		3
RCVTEOS	189	20	3
RCVTEOSA	189	08	3
RCVTEOSL	189	10	3
RCVTEROP	9A		2
RCVTEXTA	AD		2
RCVTFLGS	99		2
RCVTFLG1	188		2

Name	Hex Offset	Hex Value	Level
RCVTFLG2	274		2
RCVTFLTO	260		2
RCVTFLT1	264		2
RCVTFL2X	2FC		2
RCVTFPB	180		2
RCVTFPDS	188	80	3
RCVTFPTH	184		2
RCVTFRCP	C4		2
RCVTFRXP	C8		2
RCVTFRX2	1AC		2
RCVTGLS1	254		2
RCVTGLS6	2E4		2
RCVTGNOW	274	02	3
RCVTHDR	14		2
RCVTHIST	FO		2
RCVTID	0		2
RCVTINAC	F3		2
RCVTINDX	С		2
RCVTINPW	1C0		2
RCVTISTL	30		2
RCVTJALL	96	01	3
RCVTJCHK	96	02	3
RCVTJSYS	2B8		2
RCVTJUND	2C0		2
RCVTJWTO	2FD	80	3
RCVTJXAL	96	04	3
RCVTLARP	1C8		2
RCVTLAR2	25C		2
RCVTLCAU	204		2
RCVTLCGC	234		2
RCVTLCGE	224		2
RCVTLCPR	214		2
RCVTLCST	1F4		2
RCVTLFPT	244		2
RCVTLGAL	278		2
RCVTLGFL	2A8		2

Name	Hex Offset	Hex Value	Level
RCVTLGNL	1E4		2
RCVTLGRP	149	80	3
RCVTLGSU	298		2
RCVTLNVR	288		2
RCVTLOGD	275		2
RCVTLRCL	1D4		2
RCVTMDEL	144		2
RCVTMFLG	19A		2
RCVTMGDG	144	80	4
RCVTMGRP	144	20	4
RCVTMLAC	274	04	3
RCVTMLAF	2FC	20	3
RCVTMLQT	274	20	3
RCVTMLS	274	08	3
RCVTMLSF	2FC	40	3
RCVTMLST	274	10	3
RCVTMUSR	144	40	4
RCVTNADS	35	02	3
RCVTNCDX	B8		2
RCVTNCX	B4		2
RCVTNDSS	35	20	3
RCVTNDUP	99	10	3
RCVTNDVS	35	08	3
RCVTNJEF	2FD		2
RCVTNLS	35	40	3
RCVTNREC	36		2
RCVTNRTN	1A8		2
RCVTNTAB	1A4		2
RCVTNTMS	35	04	3
RCVTNTVS	35	10	3
RCVTOISP	1B4		3
RCVTOPTX	149		2
RCVTPINV	9B		2
RCVTPNL0	1D0		2
RCVTPRO	189	80	3
RCVTPROB	1B0		2

Name	Hex Offset	Hex Value	Level
RCVTPROF	189	40	3
RCVTPROG	18A	80	3
RCVTPWDX	EC		2
RCVTQLLN	18F		2
RCVTQUAL	190		2
RCVTRAUO	9C		2
RCVTRCK2	2EC		2
RCVTRCK4	2CC		2
RCVTRCVX	258		2
RCVTRCX	1C		2
RCVTRCXP	A4		2
RCVTRDHD	99	40	3
RCVTRDSN	96	08	3
RCVTRDX	20		2
RCVTRDXP	17C		2
RCVTRELS	AC	08	3
RCVTREXP	C0		2
RCVTRIDO	A8		2
RCVTRIX	18		2
RCVTRIXP	A0		2
RCVTRLX	CC		2
RCVTRLXP	DO		2
RCVTRMSG	99	04	3
RCVTRNA	35	80	3
RCVTRNGP	E4		2
RCVTROFF	99	80	3
RCVTRTPD	18C		2
RCVTRUCB	24		2
RCVTRULS	F6		3
RCVTRUL1	F6		4
RCVTRUL2	F7		4
RCVTRUL3	F8		4
RCVTRUL4	F9		4
RCVTRUL5	FA		4
RCVTRUL6	FB		4
RCVTRUL7	FC		4

Name	Hex Offset	Hex Value	Level
RCVTRUL8	FD		4
RCVTRVOK	F1		2
RCVTRX10	2F0		2
RCVTRX11	2F4		2
RCVTSAUD	9A	10	3
RCVTSHR	99	20	3
RCVTSINT	276		2
RCVTSLAU	199		2
RCVTSLCL	274	80	3
RCVTSLEN	F4		3
RCVTSLVL	18E		2
RCVTSNTX	F4		2
RCVTSPT	19C		2
RCVTSTAT	35		2
RCVTSTA1	96		2
RCVTSVC0	2D0		2
RCVTSWPW	1B8		2
RCVTTAPE	96	80	3
RCVTTDSN	188	40	3
RCVTTEMP	10		2
RCVTTERP	9A	80	3
RCVTTMP2	2C8		2
RCVTTUAC	9A	40	3
RCVTUADS	64		2
RCVTUVOL	90		2
RCVTVERS	AC		2
RCVTVMSP	26C		2
RCVTVMXA	270		2
RCVTVRMF	19A	80	3
RCVTVRMN	268		2
RCVTVRN	AC	80	3
RCVTVSL	150		2
RCVTWARN	F2		2
RCVTWCNT	148		2
RCVTWUID	99	02	3
RCVTXLEN	28		2

Name	Hex Offset	Hex Value	Level
RCVTXLT0	2E0		2
RCVT24MD	99	08	3
RCVT310U	19A	40	3
RCVT4INF	19A	02	3

# RDDFL

Common Name:	Request-specific portion of the RACROUTE REQUEST=DEFINE parameter list
Macro ID:	ICHRDDFL
DSECT Name:	RDDFLIST
Owning Component:	Resource Access Control Facility (SC1BN)
Eye-Catcher ID:	None
Storage Attributes:	Subpool: Determined by caller Key: Determined by caller Residency: Determined by caller
Size:	Varies depending on release parameter specified
Created by:	RACROUTE REQUEST=DEFINE macro
Pointed to by:	Address of SAFP plus the offset in SAFPRACP
Serialization:	None
Function:	Maps the request-specific portion of the parameter list passed to the RACROUTE REQUEST=DEFINE routine.

Dec	Hex	Туре	Len	Name (Dim)	Description
0	(0)	STRUCTURE	48	RDDFLIST	RACDEF PARAMETER LIST
0	(0)	ADDRESS	4	RDDFINSW	ADDRESS OF INSTALLATION DATA
0	(0)	UNSIGNED	1	RDDFLENG	LENGTH OF PARAMETER LIST
1	(1)	ADDRESS	3	RDDFINST	INSTALLATION DATA
4	(4)	SIGNED	4	RDDFENTW	ENTITY NAME ADDRESS WORD
4	(4)	UNSIGNED	1	RDDFFLGS	FLAGS BYTE
		11		RDDFCHGV	TYPE=CHGVOL.
		1		RDDFTDEL	TYPE=DELETE
		.1		RDDFTADV	TYPE=ADDVOL

Unsets					
Dec	Hex	Туре	Len	Name (Dim)	Description
		1		RDDFOLDV	OLDVOL SPECIFIED
		1		RDDFNEWN	NEWNAME SPECIFIED
		1		RDDF31IN	31-BIT ADDRESS LIST INDICATOR
		1		RDDFDSTV	DSTYPE=V
		1.		RDDFMDEL	DSTYPE=M
		1		RDDFSPEC	SPECIAL=YES
5	(5)	ADDRESS	3	RDDFENT	ENTITY NAME ADDRESS
8	(8)	ADDRESS	4	RDDFOVOL	OLD VOLSER ADDR
8	(8)	ADDRESS	4	RDDFNNMX	NEWNAMX ADDRESS
8	(8)	ADDRESS	4	RDDFNNAM	NEWNAME ADDRESS
12	(C)	ADDRESS	4	RDDFVSER	NEW VOLSER ADDRESS
16	(10)	ADDRESS	4	RDDFCLNW	CLASS NAME ADDRESS
20	(14)	ADDRESS	4	RDDFMENX	MODEL ENTITYX ADDRESS
20	(14)	ADDRESS	4	RDDFMENT	MODEL ENTITY ADDRESS
24	(18)	ADDRESS	4	RDDFMVOL	MODEL VOLSER ADDRESS
28	(1C)	ADDRESS	4	RDDFACEE	ACEE ADDRESS
32	(20)	ADDRESS	4	RDDFUNIT	UNIT INFORMATION ADDRESS.
36	(24)	BITSTRING	1	RDDFUACC	UACC FLAGS.
		1		RDDFALTR	ALTER AUTHORITY.
		.1		RDDFCNTL	CONTROL AUTHORITY.
		1		RDDFUPD	UPDATE AUTHORITY.
		1		RDDFREAD	READ AUTHORITY.
		1		RDDFEXEC	EXEC AUTHORITY. (TURNED ON TOGETHER WITH NONE)
		11.		*	RESERVED.
		1		RDDFNONE	NONE AUTHORITY.
37	(25)	UNSIGNED	1	RDDFLVL	LEVEL VALUE. 00 TO 99.

Offsets						
Dec	Hex	Туре	Len		Name (Dim)	Description
38	(26)	BITSTRING		1	RDDFAUDT	AUDIT FLAGS.
		1			RDDFALL	AUDIT ALL ACCESSES.
		.1			RDDFSUCC	AUDIT SUCCESSFUL ACCESS.
		1			RDDFFAIL	AUDIT ACCESSES THAT FAIL.
		1			RDDFANON	NO AUDITING.
		11			RDDFQS	SUCCESS QUALIFIER
		11			RDDFQF	FAILURE QUALIFIER
39	(27)	BITSTRING		1	RDDFFLG2	2ND FLAG BYTE
		1			RDDFRFI	RACFIND PARAMETER GIVEN
		.1			RDDFRFIY	RACFIND=YES
		1			RDDFCHKA	CHKAUTH=YES
		1			RDDFTAPE	DSTYPE=T GIVEN
		1			RDDFEOS	ERASE=YES GIVEN
		1			RDDFMGEN	MGENER PARAMETER GIVEN B'0'=ASIS B'1'=YES
		1.			RDDFWARN	WARNING=YES GIVEN
		1			RDDFGEN	GENERIC=YES GIVEN
40	(28)	ADDRESS		4	RDDFOWNR	OWNER ADDRESS.
44	(2C)	ADDRESS		4	RDDFDATA	INSTALLATION DATA ADDRESS
48	(30)	CHARACTER			RDDFEND	END OF V1.4 LIST
Offsets						
Dec	Hex	Туре	Len		Name (Dim)	Description
48	(30)	STRUCTURE		8	RDDF31	31-BIT-ADDRESS SAF EXTENSION

Dec	Нех Туре	Len	Name (Dim)	Description
48	(30) ADDRESS	4	RDDFIN31	31-BIT INSTALLATION DATA ADDRESS
52	(34) ADDRESS	4	RDDFENTX	31-BIT ENTITYX NAME ADDRESS
52	(34) ADDRESS	4	RDDFEN31	31-BIT ENTITY NAME ADDRESS
56	(38) CHARACTER		RDD31END	END OF 31 BIT LIST

#### Offsets

Dec	Hex	Туре	Len	Name (Dim)	Description
8	(8)	STRUCTURE	48	RDDF17	RACF 1.7 PARAMETER LIST EXTENSION
8	(8)	ADDRESS	4	RDDFACC1	ADDR OF ACCLVL (1ST)
12	(C)	ADDRESS	4	RDDFACC2	ADDR OF ACCLVL (2ND)
16	(10)	ADDRESS	4	RDDFSLVL	ADDR OF SECLVL DATA
20	(14)	ADDRESS	4	RDDFCATG	ADDR OF CATEGORY DATA
24	(18)	ADDRESS	4	RDDFEXDT	ADDR OF EXPIR DATE
28	(1C)	SIGNED	2	RDDFFSEQ	FILESEQ VALUE
30	(1E)	BITSTRING	1	RDDFFLGT	TAPE FLAG BYTE
		11		RDDFTLBL	TAPELBL SPECIFIED NL=B'01' STD=B'00' BLP=B'10'

4 RDDFSTCL

...ı 11.. .... ..ı.

....1

1....

.111 1111

(1F) BITSTRING

(20) ADDRESS(24) ADDRESS

(28) ADDRESS

31

32

36

40

-		
2	RDDFFSEQ	FILESEQ VALUE
1	RDDFFLGT	TAPE FLAG BYTE
	RDDFTLBL	TAPELBL SPECIFIED NL=B'01' STD=B'00' BLP=B'10'
	*	RESERVED
	RDDFEXPX	EXTENDED EXPDT INDICATOR B'1'=EXTENDED EXPDT FORMAT (CCYYDDDF) B'0'=STANDARD EXPDT FORMAT (YYDDDF)
	RDDFEXP	EXPDT/RETPD VALUE B'1'=EXPDT B'0'=RETPD
1	RDDFISUR	RACDEF ISSUER FLAG BYTE
	RDDFISCM	B'1'=RACF COMMAND ISSUED RACDEF
	*	RESERVED
4	RDDFMCLS	ADDR OF MCLASS VALUE
	RDDFNOTF	ADDR OF NOTIFY ID
4	NUUINOII	

RESERVED

Dec	Hex	Туре	Len	Name (Dim)	Description
44	(2C)	ADDRESS	4	RDDFMGCL	RESERVED
48	(30)	ADDRESS	4	RDDFRSOW	RESERVED
52	(34)	BITSTRING	1	RDDFENV	RESERVED FLAGS
	1		RDDFVRFY	RESERVED	
	.1		RDDFIENX	ENTITYX SPECIFIED	
		1		RDDFIMEX	MENTX SPECIFIED
	1		RDDFINMX	NEWNAMX SPECIFIED	
53	(35)	UNSIGNED	1	* (3)	RESERVED
56	(38)	CHARACTER		RDD17END	END OF V1.7 LIST

Offsets

Dec	Hex	Туре	Len	Name (Dim)	Description
48	(30)	STRUCTURE	20	RDDF18X	RACF 1.8X PARAMETER LIST EXTENSION
48	(30)	ADDRESS	4	RDDFDDPR	DDNAME POINTER
52	(34)	ADDRESS	4	RDDFSLAB	POINTER TO SECLABEL
56	(38)	CHARACTER	12	*	UNSUED
68	(44)	CHARACTER		RDD8XEND	END OF V1.8X

Name	Hex Offset	Hex Value	Level
RDDFACC1	8		2
RDDFACC2	С		2
RDDFACEE	1C		2
RDDFALL	26	80	3
RDDFALTR	24	80	3
RDDFANON	26	10	3
RDDFAUDT	26		2
RDDFCATG	14		2
RDDFCHGV	4	80	4
RDDFCHKA	27	20	3

Name	Hex Offset	Hex Value	Level
RDDFCLNW	10		2
RDDFCNTL	24	40	3
RDDFDATA	2C		2
RDDFDDPR	30		2
RDDFDSTV	4	04	4
RDDFEND	30		2
RDDFENT	5		3
RDDFENTW	4		2
RDDFENTX	34		2
RDDFENV	34		2
RDDFEN31	34		3
RDDFEOS	27	08	3
RDDFEXDT	18		2
RDDFEXEC	24	08	3
RDDFEXP	1E	01	3
RDDFEXPX	1E	02	3
RDDFFAIL	26	20	3
RDDFFLGS	4		3
RDDFFLGT	1E		2
RDDFFLG2	27		2
RDDFFSEQ	1C		2
RDDFGEN	27	01	3
RDDFIENX	34	40	3
RDDFIMEX	34	20	3
RDDFINMX	34	10	3
RDDFINST	1		3
RDDFINSW	0		2
RDDFIN31	30		2
RDDFISCM	1F	80	3
RDDFISUR	1F		2
RDDFLENG	0		3
RDDFLIST	0		1
RDDFLVL	25		2
RDDFMCLS	20		2
RDDFMDEL	4	02	4
RDDFMENT	14		3

Name	Hex Offset	Hex Value	Level
RDDFMENX	14		2
RDDFMGCL	2C		2
RDDFMGEN	27	04	3
RDDFMVOL	18		2
RDDFNEWN	4	10	4
RDDFNNAM	8		4
RDDFNNMX	8		3
RDDFNONE	24	01	3
RDDFNOTF	24		2
RDDFOLDV	4	20	4
RDDFOVOL	8		2
RDDFOWNR	28		2
RDDFQF	26	02	3
RDDFQS	26	08	3
RDDFREAD	24	10	3
RDDFRFI	27	80	3
RDDFRFIY	27	40	3
RDDFRSOW	30		2
RDDFSLAB	34		2
RDDFSLVL	10		2
RDDFSPEC	4	01	4
RDDFSTCL	28		2
RDDFSUCC	26	40	3
RDDFTADV	4	40	5
RDDFTAPE	27	10	3
RDDFTDEL	4	80	5
RDDFTLBL	1E	80	3
RDDFUACC	24		2
RDDFUNIT	20		2
RDDFUPD	24	20	3
RDDFVRFY	34	80	3
RDDFVSER	С		2
RDDFWARN	27	02	3
RDDF17	8		1
RDDF18X	30		1
RDDF31	30		1

Name	Hex Offset	Hex Value	Level
RDDF31IN	4	08	4
RDD17END	38		2
RDD31END	38		2
RDD8XEND	44		2

# RIPL

Common Name:	Request-specific portion of the RACROUTE REQUEST=VERIFY, VERIFYX, or TOKENBLD parameter list
Macro ID:	IRRPRIPL
DSECT Name:	INITPARM
Owning Component:	Resource Access Control Facility (SC1BN)
Eye-Catcher ID:	None
Storage Attributes:	Subpool: Determined by caller Key: Determined by caller Residency: Determined by caller
Size:	Variable depending on release and function
Created by:	RACROUTE REQUEST=VERIFY, VERIFYX, or TOKENBLD macro
Pointed to by:	Address of SAFP plus offset in SAFPRACP
Serialization:	None
Function:	Maps the request-specific portion of the parameter list passed to the RACROUTE REQUEST=VERIFY, VERIFYX, or TOKENBLD routine.

Dec	Hex	Туре	Len	Name (Dim)	Description
0	(0)	STRUCTURE	28	INITPARM	
0	(0)	ADDRESS	1	INITLEN	PARM LIST LENGTH (28)
1	(1)	UNSIGNED	1	INITSUB#	SUBPOOL FOR ACEE STORAGE
2	(2)	BITSTRING	1	INITFLG0	FLAG BYTE 0
		1		INITBLW	1 => LOC=BELOW SPECIFIED
		.1		INITANY	1 => LOC=ANY SPECIFIED
		1		INITPRAL	VERIFYX INTERNAL PROPAGATION
		1		INITVFYX	RACINIT VERIFYX INDICATOR

United					
Dec	Нех	Туре	Len	Name (Dim)	Description
		1		INITSYSN	1 - PARAMETER SPECIFIED THAT IS NOT COMPATIBLE WITH SYSTEM=YES
		1		INITNLOG	1 - LOG=NONE SPECIFIED
		11		*	RESERVED
3	(3)	BITSTRING	1	INITFLG1	FLAG BYTE 1
		11		INITENVR	ENVIR - 00 CREATE, 01 CHANGE, 10 DELETE, 11 VERIFY
		1		INITNSMC	1 => NO STEP MUST COMPLETE
		1		INITSUBS	SUBPOOL VALUE SPECIFIED
		1		INITPCHK	1 => NO PASSWORD PROCESSING TO BE PERFORMED
		1		INITNSTA	1 => STAT=NO SPECIFIED
		1.		INITULOG	1 => LOG=ALL SPECIFIED
		1		INITENCR	1 => ENCRYPT=NO SPECIFIED
4	(4)	ADDRESS	4	INITUPTR	ADDR OF USERID BUFFER
8	(8)	ADDRESS	4	INITPPTR	ADDR OF PASSWORD BUFFER
12	(C)	ADDRESS	4	INITSPTR	ADDR OF START PROC NAME
16	(10)	ADDRESS	4	INITIPTR	ADDR OF INSTALLATION INFO
20	(14)	ADDRESS	4	INITGPTR	ADDR OF GROUP NAME BUFFER
24	(18)	ADDRESS	4	INITNPTR	ADDR OF NEW PASSWORD BUFFER
28	(1C)	CHARACTER		INITEND1	END PART1
Offsets					
Dec	Нех	Туре	Len	Name (Dim)	Description
28	(1C)	STRUCTURE	20	INITPRM2	VER 1 REL 2
28	(1C)	ADDRESS	4	INITPGRP	ADDR OF PROGRAMMER

NAME BUFFER

Dec	Нех Туре	Len	Name (Dim)	Description
32	(20) ADDRESS	4	INITACCP	ADDR OF ACCOUNT NUMBER BUFFER
36	(24) ADDRESS	4	INITOIDP	ADDR OF MAGNETIC STRIPE CARD BUFFER
40	(28) ADDRESS	4	INITTRMP	ADDR OF TERMINAL ID BUFFER
44	(2C) ADDRESS	4	INITJOBP	ADDR OF JOB NAME
48	(30) CHARACTER		INITEND2	END PART2

### Offsets

Dec	Нех Туре	Len Name (Dim)	Description
20	(14) STRUCTURE	8 INITPRM3	VER 1 REL 3
20	(14) ADDRESS	4 INITAPPP	ADDR APPLICATION NAME
24	(18) ADDRESS	4 INITACEP	ADDR ACEE ANCHOR
28	(1C) CHARACTER	INITEND3	END PART3

Dec	Hex	Туре	Len	Name (Dim)	Description
8	(8)	STRUCTURE	44	INITPRM4	RELEASE 1.9
8	(8)	UNSIGNED	1	INITSESN	SESSION TYPE - SEE TOKEN MAP FOR SPECIFIC VALUES
9	(9)	BITSTRING	1	INITFLG2	WORK UNIT IDENTITY FLAGS
		1		INITRS	PART OF TRUSTED COMP BASE
		.1		INITRMT	THIS JOB FROM REMOTE NODE
		1		INITRSSP	TRUSTED KEYWORD SPECIFIED
		1		INITRMSP	REMOTE KEYWORD SPECIFIED
		1111		*	RESERVED
10	(A)	SIGNED	2	*	RESERVED
12	(C)	ADDRESS	4	INITSLBP	SECLABL ADDRESS
16	(10)	ADDRESS	4	INITXNDP	EXENODE ADDRESS
20	(14)	ADDRESS	4	INITSIDP	SUSERID ADDRESS

Dec	Нех Туре	Len	Name (Dim)	Description
24	(18) ADDRESS	4	INITSNDP	SNODE ADDRESS
28	(1C) ADDRESS	4	INITSGPP	SGROUP ADDRESS
32	(20) ADDRESS	4	INITPOEP	POE ADDRESS
36	(24) ADDRESS	4	INITUTKP	INPUT TOKEN ADDRESS
40	(28) ADDRESS	4	INITSTKP	STOKEN ADDRESS
44	(2C) ADDRESS	4	INITLSRP	LOGSTR ADDRESS
48	(30) ADDRESS	4	INITOTKP	OUTPUT TOKEN ADDRESS
52	(34) CHARACTER		INITEND4	END OF 1.9 PLIST

Offsets

Dec	Нех Туре		Name (Dim)	Description
52	(34) STRUCTURE	8	INITPRM5	RELEASE 1.9.2
52	(34) ADDRESS	4	INITENVI	ENVRIN ADDRESS
56	(38) ADDRESS	4	INITENVO	ENVROUT ADDRESS
60	(3C) CHARACTER		INITEND5	END OF 1.9.2 PLIST

Offsets

Dec	Hex	Туре	Len	Name (Dim)	Description
0	(0)	STRUCTURE	9	INITUSR	USERID BUFFER
0	(0)	ADDRESS	1	INITUSRL	USERID LENGTH
1	(1)	CHARACTER	8	INITUSRI	USERID

Offsets

Dec	Нех Туре	-	Name (Dim)	Description
0	(0) STRUCTURE	9 ]	INITPAS	PASSWORD BUFFER
0	(0) ADDRESS	1 1	INITPASL	PASSWORD LENGTH
1	(1) CHARACTER	8 1	INITPASS	PASSWORD

Dec	Нех Туре	Len	Name (Dim)	Description
0	(0) STRUCTURE	9	INITGRP	GROUP NAME BUFFER
0	(0) ADDRESS	1	INITGRPL	GROUP NAME LENGTH

Offsets						
Dec	Hex	Туре	Len		Name (Dim)	Description
1	(1)	CHARACTER		8	INITGRPN	GROUP NAME
Offsets						
Dec	Hex	Туре	Len		Name (Dim)	Description
0	(0)	STRUCTURE		9	INITNPA	NEW PASSWORD BUFFER
0	(0)	ADDRESS		1	INITNPAL	NEW PASSWORD LENGTH
1	(1)	CHARACTER		8	INITNPAS	NEW PASSWORD
Offsets						
Dec	Hex	Туре	Len		Name (Dim)	Description
0	(0)	STRUCTURE		256	INITOIDB	OID BUFFER
0	(0)	ADDRESS		1	INITOIDL	OID LENGTH
1	(1)	CHARACTER		255	INITOID	OID VALUE
Offsets						
Dec	Hex	Туре	Len		Name (Dim)	Description
<b>Dec</b> 0		<b>Type</b> STRUCTURE	Len	9		Description EXECUTION NODE KEYWORD
	(0)		Len		(Dim)	
0	(0) (0)	STRUCTURE	Len	1	<b>(Dim)</b> INITENOD	EXECUTION NODE KEYWORD
0 0	(0) (0)	STRUCTURE	Len	1	<b>(Dim)</b> INITENOD INITENLN	EXECUTION NODE KEYWORD LENGTH OF EXEC NODE DATA
0 0 1	(0) (0) (1)	STRUCTURE	Len Len	1	<b>(Dim)</b> INITENOD INITENLN	EXECUTION NODE KEYWORD LENGTH OF EXEC NODE DATA
0 0 1 Offsets	(0) (0) (1) Hex	STRUCTURE UNSIGNED CHARACTER		1 8	(Dim) INITENOD INITENLN INITENNM	EXECUTION NODE KEYWORD LENGTH OF EXEC NODE DATA NAME OF EXECUTION NODE
0 0 1 Offsets Dec	(0) (0) (1) Hex (0)	STRUCTURE UNSIGNED CHARACTER Type		1 8 9	(Dim) INITENOD INITENLN INITENNM Name (Dim)	EXECUTION NODE KEYWORD LENGTH OF EXEC NODE DATA NAME OF EXECUTION NODE <b>Description</b>
0 0 1 <b>Offsets</b> <b>Dec</b> 0	(0) (0) (1) Hex (0) (0)	STRUCTURE UNSIGNED CHARACTER <b>Type</b> STRUCTURE		1 8 9 1	(Dim) INITENOD INITENLN INITENNM Name (Dim) INITSUID	EXECUTION NODE KEYWORD LENGTH OF EXEC NODE DATA NAME OF EXECUTION NODE <b>Description</b> SUBMITTERS USERID KEYWD
0 0 1 <b>Offsets Dec</b> 0 0	(0) (0) (1) Hex (0) (0)	STRUCTURE UNSIGNED CHARACTER <b>Type</b> STRUCTURE UNSIGNED		1 8 9 1	(Dim) INITENOD INITENLN INITENNM Name (Dim) INITSUID INITSUID INITSILN	EXECUTION NODE KEYWORD LENGTH OF EXEC NODE DATA NAME OF EXECUTION NODE Description SUBMITTERS USERID KEYWD LENGTH OF SUBMIT USERID
0 0 1 <b>Offsets</b> <b>Dec</b> 0 0 1	(0) (1) Hex (0) (0) (1)	STRUCTURE UNSIGNED CHARACTER <b>Type</b> STRUCTURE UNSIGNED		1 8 9 1	(Dim) INITENOD INITENLN INITENNM Name (Dim) INITSUID INITSUID INITSILN	EXECUTION NODE KEYWORD LENGTH OF EXEC NODE DATA NAME OF EXECUTION NODE Description SUBMITTERS USERID KEYWD LENGTH OF SUBMIT USERID
0 0 1 <b>Offsets</b> <b>Dec</b> 0 1 1 <b>Offsets</b>	(0) (1) Hex (0) (1) Hex	STRUCTURE UNSIGNED CHARACTER <b>Type</b> STRUCTURE UNSIGNED CHARACTER	Len	1 8 9 1 8	(Dim) INITENOD INITENLN INITENNM Name (Dim) INITSUID INITSILN INITSINM	EXECUTION NODE KEYWORD LENGTH OF EXEC NODE DATA NAME OF EXECUTION NODE Description SUBMITTERS USERID KEYWD LENGTH OF SUBMIT USERID NAME OF SUBMITTER'S ID

Offsets					
Dec	Hex	Туре	Len	Name (Dim)	Description
1	(1)	CHARACTER	8	INITSNNM	NAME OF SUBMITTER'S NODE
Offsets					
Dec	Hex	Туре	Len	Name (Dim)	Description
0	(0)	STRUCTURE	9	INITSGRP	SUBMITTER'S GROUP KEYWD
0	(0)	UNSIGNED	1	INITSGLN	SUBMIT GROUP DATA LENGTH
1	(1)	CHARACTER	8	INITSGNM	NAME OF SUBMIT GROUP
Offsets					
Dec	Hex	Туре	Len	Name (Dim)	Description
0	(0)	STRUCTURE	256	INITLGST	LOG STRING KEYWORD MAP
0	(0)	UNSIGNED	1	INITLSLN	LENGTH OF LOG STRNG DATA
1	(1)	CHARACTER	255	INITLGSD	LOG STRING DATA
Offsets					
Dec	Hex	Туре	Len	Name (Dim)	Description
0	(0)	STRUCTURE	14	INITENVD	ENVR OBJECT DATA STRUCTURE
0	(0)	UNSIGNED	4	INITELEN	ENVR OBJECT LENGTH
4	(4)	UNSIGNED	4	INITESLN	ENVR OBJECT STORAGE AREA LENGTH
8	(8)	ADDRESS	4	INITESAD	ENVR OBJECT STORAGE AREA ADDRESS
12	(C)	UNSIGNED	1	INITESSP	ENVR OBJECT STORAGE AREA SUBPOOL
13	(D)	UNSIGNED	1	INITESKY	ENVR OBJECT STORAGE AREA KEY

Name	Hex Offset	Hex Value	Level
INITACCP	20		2
INITACEP	18		2

Name	Hex Offset	Hex Value	Level
INITANY	2	40	3
INITAPPP	14		2
INITBLW	2	80	3
INITELEN	0		2
INITENCR	3	01	3
INITEND1	1C		2
INITEND2	30		2
INITEND3	1C		2
INITEND4	34		2
INITEND5	34		2
INITENLN	0		2
INITENNM	1		2
INITENOD	0		1
INITENVD	0		1
INITENVI	2C		2
INITENVO	30		2
INITENVR	3	80	3
INITESAD	8		2
INITESKY	D		2
INITESLN	4		2
INITESSP	С		2
INITFLG0	2		2
INITFLG1	3		2
INITFLG2	9		2
INITGPTR	14		2
INITGRP	0		1
INITGRPL	0		2
INITGRPN	1		2
INITIPTR	10		2
INITJOBP	2C		2
INITLEN	0		2
INITLGSD	1		2
INITLGST	0		1
INITLSLN	0		2
INITLSRP	2C		2
INITNLOG	2	04	3

Name	Hex Offset	Hex Value	Level
INITNPA	0		1
INITNPAL	0		2
INITNPAS	1		2
INITNPTR	18		2
INITNSMC	3	20	3
INITNSTA	3	04	3
INITOID	1		2
INITOIDB	0		1
INITOIDL	0		2
INITOIDP	24		2
INITOTKP	30		2
INITPARM	0		1
INITPAS	0		1
INITPASL	0		2
INITPASS	1		2
INITPCHK	3	08	3
INITPGRP	1C		2
INITPOEP	20		2
INITPPTR	8		2
INITPRAL	2	20	3
INITPRM2	1C		1
INITPRM3	14		1
INITPRM4	8		1
INITPRM5	2C		1
INITRMSP	9	10	3
INITRMT	9	40	3
INITRS	9	80	3
INITRSSP	9	20	3
INITSESN	8		2
INITSGLN	0		2
INITSGNM	1		2
INITSGPP	1C		2
INITSGRP	0		1
INITSIDP	14		2
INITSILN	0		2
INITSINM	1		2

Name	Hex Offset	Hex Value	Level
INITSLBP	С		2
INITSNDP	18		2
INITSNLN	0		2
INITSNNM	1		2
INITSNOD	0		1
INITSPTR	С		2
INITSTKP	28		2
INITSUB#	1		2
INITSUBS	3	10	3
INITSUID	0		1
INITSYSN	2	08	3
INITTRMP	28		2
INITULOG	3	02	3
INITUPTR	4		2
INITUSR	0		1
INITUSRI	1		2
INITUSRL	0		2
INITUTKP	24		2
INITVFYX	2	10	3
INITXNDP	10		2

# RLST

Common Name:	Request-specific portion of the RACROUTE REQUEST=LIST parameter list
Macro ID:	None
DSECT Name:	None
Owning Component:	Resource Access Control Facility (SC1BN)
Eye-Catcher ID:	None
Storage Attributes:	Subpool: Determined by caller Key: Determined by caller Residency: Determined by caller
Size:	Variable
Created by:	RACROUTE REQUEST=LIST macro
Pointed to by:	Address of SAFP plus offset in SAFPRACP
Serialization:	None
Function:	Maps the request-specific portion of the parameter list passed to the RACROUTE REQUEST=LIST routine.

Dec	Hex	Туре	Len	Name (Dim)	Description
0	(0)	STRUCTURE	28	RLSTPARM	LIST parameters
0	(0)	CHARACTER	2	RLSTSPNS	Subpool specifications
0	(0)	UNSIGNED	1	RLSTPSPN	Profile subpool number
1	(1)	UNSIGNED	1	RLSTNSPN	Tree node subpool number
2	(2)	UNSIGNED	1	RLSTCODE	Always set to 2
3	(3)	BITSTRING	1	RLSGFLAG	Flags:
		11		RLSTOPT	Type of request: '00'B for create, '10'B for delete
		.1		RLSTOWN	1 = add OWNER to access list with ALTER authority
		1		RLSTLOC	1 = LOC=ABOVE specified
		1		RLSTREL	1 = RELEASE=1.8 specified
		1		RLSTR19	1 = RELEASE=1.9 specified
		1.		RLSTR192	1 = RELEASE=1.9.2 specified
		1		*	Reserved
1	(1)	CHARACTER	3	*	Reserved
4	(4)	ADDRESS	4	RLSTLIST	Address of resource name list
8	(8)	ADDRESS	4	RLSTACEE	Address of ACEE to use
12	(C)	ADDRESS	4	RLSTINST	Address of installation exit data field
16	(10)	ADDRESS	4	RLSTAPPL	Address of application name
20	(14)	ADDRESS	4	RLSTCLAS	Address of class name
24	(18)	ADDRESS	4	RLSTFLTP	Address of filter string

Name	Hex Offset	Hex Value	Level
	2		2
RLSTFLAG	3		2
RLSTACEE	8		2
RLSTAPPL	10		2
RLSTCLAS	14		2
RLSTCODE	2		2
RLSTFLTP	18		2
RLSTINST	С		2
RLSTLIST	4		2
RLSTLOC	3	10	3

Name	Hex Offset	Hex Value	Level
RLSTNSPN	1		3
RLSTOPT	3	80	3
RLSTOWN	3	20	3
RLSTPARM	0		1
RLSTSPN	0		3
RLSTREL	3	08	3
RLSTR19	3	04	3
RLSTR192	3	02	3
RLSTSPNS	0		2

## **RRPF**

Common Name:	Resident Profile Map
Macro ID:	ICHRRPF
DSECT Name:	RRPF,DSPVOLS,DSPACCES,DSPINSTD, DSPDPTD,DSP2ACCS
Owning Component:	Resource Access Control Facility (SC1BN)
Eye-Catcher ID:	None
Subpool and Key:	Subpool 231 and key 0 when CSA profile requested; Subpool 229 and key 0 when private profile requested On VM, these subpools only apply within the RACFVM service machine.
Size:	1st Section: 136 bytes. 2nd Section: 2 bytes plus an unknown number of 6-byte fields at offset 2. 3rd Section: 2 bytes plus an unknown number of 9-byte fields at offset 2. 4th Section: 2 bytes plus a variable of unknown length at offset 2. 5th Section: 2 bytes plus an unknown number of 2-byte fields at offset 2. 6th Section: 35 bytes plus a variable of unknown length at offset 35. 7th Section: 2 bytes plus a variable of unknown length at offset 2. 8th Section: 2 bytes plus a variable of unknown length at offset 2. 8th Section: 2 bytes plus a variable of unknown length at offset 2. 8th Section: 2 bytes plus a variable of unknown length at offset 2.
Created by:	RACROUTE REQUEST=AUTH processing when CSA or private option is specified
Pointed to by:	ACEEAMP field of the ACEE data area, or returned in Register 1 after RACROUTE REQUEST=AUTH request
Serialization:	None
Function:	This area maps a profile for general resource used for authorization checking.

Dec	Нех Туре		Name (Dim)	Description
0	(0) STRUCTURE	136 F	RRPF	RESIDENT PROFILE MAP
0	(0) UNSIGNED	4 [	DSPCORE	

Unsets					
Dec	Hex	Туре	Len	Name (Dim)	Description
0	(0)	UNSIGNED	1	RRPSP	AREA SUBPOOL NUMBER
1	(1)	ADDRESS	3	RRPLEN	TOTAL AREA LENGTH
4	(4)	CHARACTER	132	RRPVDATA	PROFILE DATA
4	(4)	CHARACTER	132	DSPSUB	
4	(4)	CHARACTER	44	DSPDSNM	RESOURCE NAME This name is also located in new structure below. This mapping maintained for compatibility for earlier releases
48	(30)	BITSTRING	1	DSPUACC	UNIVERSAL ACCESS
49	(31)	BITSTRING	1	DSPAUDIT	AUDIT FLAGS
50	(32)	BITSTRING	1	DSPTYPE	D.S. TYPE FLAGS
		1		DSPTP	1 VSAM, 0 NON-VSAM
		.1		DSPMDL	1 - MODEL.
		1		DSPTAPE	1 - TAPE.
		1 1111		*	RESERVED
51	(33)	ADDRESS	1	DSPLEVEL	RESOURCE LEVEL
52	(34)	SIGNED	4	DSPVOLOF	OFFSET TO VOLSER LIST
56	(38)	SIGNED	4	DSPACCOF	OFFSET TO ACCESS LIST
60	(3C)	CHARACTER	8	DSPCLASS	RESOURCE CLASS
68	(44)	BITSTRING	1	DSPGAUD	GLOBAL AUDIT FLAG
69	(45)	UNSIGNED	1	DSPVRSN	VERSION = 1
70	(46)	BITSTRING	1	DSPWARN	WARNING FLAG BIT 7 = 1 - RESOURCE HAS WARNING ATTRIBUTE
71	(47)	BITSTRING	1	DSPEOS	ERASE-ON-SCRATCH FLAG BIT 0 = 1 - DATASET WILL BE ERASED WHEN SCRATCHED
72	(48)	SIGNED	4	DSPINST	OFFSET TO INSTALLATION DATA
76	(4C)	ADDRESS	4	DSPNEXTP	ADDR NEXT MODEL
80	(50)	BITSTRING	1	DSPFNF	MODEL FOUND INDICATOR 0,FD -1,NFD
81	(51)	UNSIGNED	1	DSPSLVL	RESOURCE SECURITY LEVEL
82	(52)	SIGNED	2	DSPRTPD	RETENTION PERIOD
84	(54)	CHARACTER	8	DSPOWNER	RESOURCE OWNER

Offsets					
Dec	Hex	Туре	Len	Name (Dim)	Description
92	(5C)	CHARACTER	8	3 DSPNOTFY	USERID TO NOTIFY WHEN THIS PROFILE DENIES ACCESS
100	(64)	SIGNED	Z	DSPDPTOF	OFFSET TO CATEGORY LIST
104	(68)	SIGNED	Z	DSPPGMOF	OFFSET TO CONDITIONAL ACCESS LIST
108	(6C)	BITSTRING	1	DSPRESF	RESOURCE FLAG (ONLY FOR TAPE VOLUMES - BIT 0 = 1 VOLUME MAY ONLY CONTAIN ONE DATA SET - BIT 1 = 1 VOLUME CAN CONTAIN A TVTOC)
109	(6D)	BITSTRING	1	DSPTDAYS	DAYS THAT THE TERMINAL MAY NOT BE USED (BIT 0 - SUNDAY, BIT 1 - MONDAY,
110	(6E)	CHARACTER	3	B DSPLOGNT	EARLIEST TIME THAT THE TERMINAL BE USED.(HHMM)
113	(71)	CHARACTER	3	B DSPLOGFT	LATEST TIME THAT THE TERMINAL BE USED.(HHMM)
116	(74)	CHARACTER	3	B DSPTZONE	TIME OFFSET OF TERMINAL FROM THE CPU. ( + = EAST, - = WEST)
119	(77)	CHARACTER	1	*	RESERVED
120	(78)	CHARACTER	8	B DSPSLABL	SECLABEL
128	(80)	CHARACTER	Z	DSPDSNBF	Character form of offset to resource
128	(80)	SIGNED	Z	DSPDSNOF	Offset to resource name in extended format
132	(84)	CHARACTER	Z	L DSPAPOFF	Offset to the application data.
132	(84)	SIGNED	Z	L DSPAPPOF	Offset to the application data.
Offsets					
Dec	He	ех Туре	Len	Name (Dim)	Description
0	((	D) STRUCTURE	*	DSPVOLS	VOLSER LIST
0	((	) UNSIGNED	2	DSPVOLCT	NUMBER OF ENTRIES
2	(2	2) CHARACTER	6	DSPVOLSR (*)	VOLSERS

Dec	Нех Туре	Len	Name (Dim)	Description
0	(0) STRUCTURE	ŕ	DSPACCES	ACCESS LIST
0	(0) UNSIGNED	2	DSPACT	NUMBER OF ENTRIES
2	(2) CHARACTER	ç	DSPACCLE (*)	ACCESS LIST ENTRIES
2	(2) CHARACTER	8	B DSPAUSER	USERID/GRPNAME
10	(A) BITSTRING	1	DSPACS	ACCESS AUTHORITY

Offsets

Dec	Hex	Туре	Len	Name (Dim)	Description
0	(0)	STRUCTURE	*	DSPINSTD	INSTALLATION DATA
0	(0)	SIGNED	2	DSPLINST	LENGTH OF INSTALLATION DATA
2	(2)	CHARACTER	*	DSPIDATA	INSTALLATION DATA

#### Offsets

Dec	Нех Туре	Len	Name (Dim)	Description
0	(0) STRUCTURE		* DSPDPTD	CATEGORY LIST
0	(0) SIGNED		2 DSPDPTCT	NUMBER OF CATEGORIES
2	(2) SIGNED		2 DSPDEPT (*)	CATEGORY LIST

Dec	Hex	Туре	Len	Name (Dim)	Description
0	(0)	STRUCTURE	*	DSP2ACCS	Second Access List
0	(0)	UNSIGNED	2	DSP2GCT	Entry count
2	(2)	UNSIGNED	2	DSP2GLN	Access List Length
4	(4)	CHARACTER	20	DSP2ACCL	Entry structure
4	(4)	CHARACTER	8	DSP2ENT	Program Name / Flags
4	(4)	CHARACTER	1	DSPPGFLG	Flag byte
5	(5)	CHARACTER	7	DSPA2RST	The rest of name or flags
12	(C)	CHARACTER	8	DSP2USR	User/Group Id
20	(14)	BITSTRING	1	DSP2ACS	Access authority
21	(15)	UNSIGNED	2	DSP2GACS	Access Count
23	(17)	UNSIGNED	1	DSP2GVRL	Variable entity length
24	(18)	CHARACTER	*	DSP2GVAR	Variable entity info

Dec	Нех Туре	Len Name (Dim)	Description
24	(18) CHARACTER	8 DSP2CLID	Class ID
32	(20) CHARACTER	2 DSP2RSVD	Reserved
34	(22) UNSIGNED	1 DSP2VENL	Variable Length
35	(23) CHARACTER	* DSP2VENT	Variable Entity

#### Offsets

Dec	Нех Туре	Len Name (Dim)	Description
0	(0) STRUCTURE	* DSPBUF	Resource name in extended format
0	(0) CHARACTER	2 DSPDLEN	Character form of resource name length
0	(0) SIGNED	2 DSPDSNML	Resource name length
2	(2) CHARACTER	* DSPDSNME	Resource name

#### Offsets

Dec	Нех Туре	Len	Name (Dim)	Description
0	(0) STRUCTURE	*	DSPAPPL	Structure of the application data.
0	(0) SIGNED	2	DSPAPPLN	Length of the application data.
2	(2) CHARACTER	*	DSPAPLDT	Application data.

### Constants

Description of constants.

Len	Туре	Value	Name	Description
1	DECIMAL	0	DSPA2DAT	Conditional data is present.
1	DECIMAL	0	DSPVR00	Version 0 profile present.
1	DECIMAL	1	DSPVR01	Version 1 profile present.
1	DECIMAL	1	DSPCURV	Version 1 profile is current version.

### **Cross Reference**

Name	Hex Offset	Hex Value	Level
DSPACCES	0		1

Name	Hex Offset	Hex Value	Level
DSPACCLE	2		2
DSPACCOF	38		4
DSPACS	А		3
DSPACT	0		2
DSPAPLDT	2		2
DSPAPOFF	84		4
DSPAPPL	0		1
DSPAPPLN	0		2
DSPAPPOF	84		5
DSPAUDIT	31		4
DSPAUSER	2		3
DSPA2RST	5		4
DSPBUF	0		1
DSPCLASS	3C		4
DSPCORE	0		2
DSPDEPT	2		2
DSPDLEN	0		2
DSPDPTCT	0		2
DSPDPTD	0		1
DSPDPTOF	64		4
DSPDSNBF	80		4
DSPDSNM	4		4
DSPDSNME	2		2
DSPDSNML	0		3
DSPDSNOF	80		5
DSPEOS	47		4
DSPFNF	50		4
DSPGAUD	44		4
DSPIDATA	2		2
DSPINST	48		4
DSPINSTD	0		1
DSPLEVEL	33		4
DSPLINST	0		2
DSPLOGFT	71		4
DSPLOGNT	6E		4
DSPMDL	32	40	5

Name	Hex Offset	Hex Value	Level
DSPNEXTP	4C		4
DSPNOTFY	5C		4
DSPOWNER	54		4
DSPPGFLG	4		4
DSPPGMOF	68		4
DSPRESF	6C		4
DSPRTPD	52		4
DSPSLABL	78		4
DSPSLVL	51		4
DSPSUB	4		3
DSPTAPE	32	20	5
DSPTDAYS	6D		4
DSPTP	32	80	5
DSPTYPE	32		4
DSPTZONE	74		4
DSPUACC	30		4
DSPVOLCT	0		2
DSPVOLOF	34		4
DSPVOLS	0		1
DSPVOLSR	2		2
DSPVRSN	45		4
DSPWARN	46		4
DSP2ACCL	4		2
DSP2ACCS	0		1
DSP2ACS	14		3
DSP2CLID	18		3
DSP2ENT	4		3
DSP2GACS	15		3
DSP2GCT	0		2
DSP2GLN	2		2
DSP2GVAR	18		2
DSP2GVRL	17		3
DSP2RSVD	20		3
DSP2USR	С		3
DSP2ENVL	22		3
DSP2VENT	23		3

Name	Hex Offset	Hex Value	Level
RRPF	0		1
RRPLEN	1		3
RRPSP	0		3
RRPVDATA	4		2

## **RUTKN**

Common Name:	User / Resource Security Token
Macro ID:	ICHRUTKN
DSECT Name:	TOKEN
Owning Component:	Resource Access Control Facility (SC1BN)
Eye-Catcher ID:	None
Storage Attributes:	Subpool, key, and residency are determined by user
Size:	80 bytes
Created by:	RACROUTE REQUEST=VERIFY, VERIFYX, or TOKENBLD
Pointed to by:	ACEETOKP and also returned as an output parameter from RACROUTE REQUEST=VERIFYX or TOKENBLD.
Serialization:	None
Function:	This mapping macro maps the RACF user security token and the RACF resource security token.

Dec	Hex	Туре	Len	Name (Dim)	Description
0	(0)	STRUCTURE	80	TOKEN	UTOKEN/RTOKEN mapping element
0	(0)	UNSIGNED	1	TOKLEN	UTOKEN / RTOKEN length
1	(1)	UNSIGNED	1	TOKVERS	UTOKEN / RTOKEN version #
2	(2)	BITSTRING	1	TOKFLG1	miscellaneous flags
		1		TOKENCR	Set to '1'B if the token is in an internal format (masked) and set to '0'B (external format) if it is not. TOKENCR must be set correctly regardless of the format of the token (internal or external).
		.1		*	reserved
		1		TOKLT19	Token created by pre-1.9 RACF call

/113013					
Dec	Нех	Туре	Len	Name (Dim)	Description
		1		TOKVXPRP	VERIFYX propagation flag
		1		TOKUNUSR	NJE unknown user
		1		TOKLOGU	log user indicator
		1.		TOKRSPEC	RACF special indicator
		1		*	reserved
3	(3)	UNSIGNED	1	TOKSTYP	session type, defined below
4	(4)	BITSTRING	1	TOKFLG2	miscellaneous flags
				TOKDFLT	default token
		1			
		.1		TOKUDUS	undefined user
		1		*	reserved
		1		TOKERR	token in error
		1		TOKTRST	part of trusted comp base
		1		TOKSUS	surrogate user ID
		1.		TOKREMOT	remote job indicator
		1		TOKPRIV	privileged indicator
5	(5)	UNSIGNED	1	TOKPOEX	port of entry class index
6	(6)	CHARACTER	2		reserved for expansion
8	(8)	CHARACTER	8	TOKSCL	SECLABL
16		CHARACTER	8	TOKXNOD	execution node
24		CHARACTER	8	TOKSUSR	submitting user IDD
32		CHARACTER	8	TOKSNOD	submitter node
40		CHARACTER	8	TOKSGRP	submitting group ID
			_		
48		CHARACTER	8	TOKPOE	port of entry (console ID, terminal ID)
56	(38)	CHARACTER	8	*	reserved for expansion
64	(40)	CHARACTER	8	TOKUSER	user ID
72	(48)	CHARACTER	8	TOKGRUP	group ID

### Constants

Len	Туре	Value	Name	Description

TOKSTYP SESSION TYPE DEFINITIONS

1	DECIMAL	1	TOKSAS	SYSTEM ADDRESS SPACE
1	DECIMAL	2	TOKCMND	COMMAND
1	DECIMAL	3	TOKCONS	CONSOLE OPERATOR
1	DECIMAL	4	TOKSTP	STARTED PROCEDURE
1	DECIMAL	5	TOKMNT	MOUNT
1	DECIMAL	6	TOKTSO	TSO LOGON
1	DECIMAL	7	ТОКВСН	INTERNAL READER BATCH JOB
1	DECIMAL	8	ТОКХВМ	INTERNAL READER EXECUTION BATCH MONITOR
1	DECIMAL	9	TOKRJE	RJE OPERATOR
1	DECIMAL	10	TOKNJE	NJE OPERATOR
1	DECIMAL	11	TOKNJEUS	VERIFYX UNKNOWN USER ID TOKEN
1	DECIMAL	12	ТОКЕВСН	EXTERNAL READER BATCH JOB
1	DECIMAL	13	TOKRBCH	RJE BATCH JOB
1	DECIMAL	14	TOKNBCH	NJE BATCH JOB
1	DECIMAL	15	TOKNSYS	NJE SYSOUT
1	DECIMAL	16	TOKEXBM	EXTERNAL XBM
1	DECIMAL	17	TOKRXBM	RJE XBM
1	DECIMAL	18	TOKNXBM	NJE XBM
1	DECIMAL	19	ТОКАРРС	APPC SESSION
1	DECIMAL	19	TOKLSESS	LAST CURRENTLY DEFINED SESSION

TOKPOEX CLASS INDEX DEFINITIONS SEE TOKCLTBL ARRAY BELOW

Len	Туре	Value	Name	Description
1	DECIMAL	1	TOKTERM	TERMINAL CLASS
1	DECIMAL	2	TOKCON	CONSOLE CLASS
1	DECIMAL	3	TOKJESI	JESINPUT CLASS
1	DECIMAL	4	TOKAPORT	APPCPORT CLASS
1	DECIMAL	4	TOKPLAST	LAST CLASS DEF

TOKVERS VERSION LEVEL DEFINITIONS

1	DECIMAL	1	TOKVER01	VERSION 1 TOKEN
1	DECIMAL	1	TOKCVER	LAST CURRENTLY DEFINED VERSION

## **Cross Reference**

Name	Hex Offset	Hex Value	Level
TOKDFLT	4	80	3
TOKEN	0		1
TOKENCR	2	80	3
TOKERR	4	10	3
TOKGLG1	2		2
TOKFLG2	4		2
TOKGRUP	48		2
TOKLEN	0		2
TOKLOGU	2	04	3
TOKLT19	2	20	3
TOKPOE	30		2
TOKPOEX	5		2
TOKPRIV	4	01	3
TOKREMOT	4	02	3

Name	Hex Offset	Hex Value	Level
TOKRSPEC	2	02	3
TOKSCL	8		2
TOKSGRP	28		2
TOKSNOD	20		2
TOKSTYP	3		2
TOKSUS	4	04	3
TOKSUSR	18		2
TOKTRST	4	08	3
TOKUDUS	4	40	3
TOKKUNUSR	2	08	3
TOKUSER	40		2
TOKVERS	1		2
TOKVXPRP	2	10	3
TOKXNOD	10		2

## RXTL

Common Name:	Request-specific portion of the RACROUTE REQUEST=EXTRACT parameter list
Macro ID:	None
DSECT Name:	None
Owning Component:	Resource Access Control Facility (SC1BN)
Eye-Catcher ID:	None
Storage Attributes:	Subpool: Determined by caller Key: Determined by caller Residency: Determined by caller
Size:	Variable
Created by:	RACROUTE REQUEST=EXTRACT macro
Pointed to by:	Address of SAFP plus offset in SAFPRACP
Serialization:	None
Function:	Maps the request-specific portion of the parameter list passed to the RACROUTE REQUEST=EXTRACT routine.

Dec	Нех Туре	Len	Name (Dim)	Description
0	(0) STRUCTURE	12	EXTLIST	EXTRACT parameter list
0	(0) SIGNED	2	EXTLEN	Parameter list length
2	(2) BITSTRING	1	EXTFUNCT	Function code = $x'82'$

#### Offsets Dec Description Hex Type Len Name (Dim) 3 (3) UNSIGNED 1 EXTTYPE Request type: 1=Extract, 2=Encrypt 3=Extractn 4=Replace 4 (4) UNSIGNED Version number 0 or 1 1 EXTVER 5 (5) BITSTRING 1 EXTFLAGS Flag byte Branch entry requested **EXTBRNCH** 1.... $0 \Rightarrow$ Entity is specified and 1EXTENX .1.. .... => Entityx is specified \* Reserved ..11 1111 6 (6) SIGNED 2 EXTOFF Offset to variable part of list 8 (8) ADDRESS 4 EXTENT Addr of ENTITY 8 (8) ADDRESS 4 EXTENTX Addr of ENTITYX 12 (C) CHARACTER End of fixed part of parm EXTEND

#### Offsets

Dec	Hex	Туре	Len	Name (Dim)	Description
12	(C)	STRUCTURE	12	EXTEXT	TYPE=Extract parm list for release 1.6 and 1.7
12	(C)	ADDRESS	4	EXTCLAS	Addr of CLASS
16	(10)	SIGNED	4	EXTSP	Subpool for workarea
20	(14)	ADDRESS	4	EXTFLDS	Addr of data to be extracted. Data prefixed by 4-byte length
24	(18)	CHARACTER		EXTEND1	End of fixed part of parm

Dec	Нех Туре	Len	Name (Dim)	Description
12	(C) STRUCTURE	20	EXTENB	
12	(C) ADDRESS	4	EXTSEGM	Addr of SEGMENT
16	(10) ADDRESS	4	EXTSEGDT	Addr of SEGDATA
20	(14) ADDRESS	4	EXTACEE	Addr of ACEE
24	(18) ADDRESS	4	EXTVOL	Addr of VOLSER
28	(1C) BITSTRING	4	EXTSPR	Special processing flags
28	(1C) BITSTRING	3	EXTRES1	Reserved

Dec	Hex	Туре	Len	Name (Dim)	Description
		1		EXTMATCH	Match entity to generic
		1		EXTGEN	GENERIC flag
		1.		EXTDRV	DFP flag
		1		EXTFLAC	FLDACC flag
32	(20)	CHARACTER		EXTENDX	End of fixed part of parm
Offsets					
Dec	Hex	Туре	Len	Name (Dim)	Description
12	(C)	STRUCTURE	8	B EXTENC	TYPE=ENCRYPT parameter list
12	(C)	ADDRESS	4	EXTDATA	Addr of data to be encrypted. Data prefixed by 1-byte length
16	(10)	SIGNED	4	EXTMETH	Encryption method: 1 =

Encryption method: 1 = RACF DES method, 2 = RACF hashing method, 3 = installation defined method, 4 = NBS DES method

#### Offsets

Dec	Нех Туре	Len Name (Dim)	Description
0	(0) STRUCTURE	* FIELDS	Map of FIELDS parameter
0	(0) SIGNED	4 FLDCNT	Number of field names
4	(4) CHARACTER	8 FLDNAME (*)	Individual field names

Dec	Нех Туре	Len Name (Dim)	Description
0	(0) STRUCTURE	* SEGDATS	Map segdata parameter
0	(0) SIGNED	4 SEGFLEN	Size of data
4	(4) CHARACTER	* SEGFDTA	Segment data

### Constants

Len	Туре	Value	Name	Description
2	DECIMAL	24	EXTEXTL	Length of release 1.6 or 1.7 parameters
2	DECIMAL	44	EXTRL	
2	DECIMAL	20	EXTENCL	Length of encrypt parameters

## **Cross Reference**

Name	Hex Offset	Hex Value	Level
EXTACEE	14		2
EXTBRNCH	5	80	3
EXTCLAS	С		2
EXTDATA	С		2
EXTDRV	1F	02	3
EXTENB	С		1
EXTENC	С		1
EXTEND	С		2
EXTENDX	20		2
EXTEND1	18		2
EXTENT	8		2
EXTENTX	8		3
EXTENX	5	40	3
EXTEXT	С		1
EXTFLAC	1F	01	3
EXTFLAGS	5		2
EXTFLDS	14		2
EXTFUNCT	2		2
EXTGEN	1F	04	3
EXTLEN	0		2
EXTLIST	0		1
EXTMATCH	1F	08	3
EXTMETH	10		2
EXTOFF	6		2
EXTRES1	1C		3
EXTSEGDT	10		2
EXTSEGM	С		2
EXTSP	10		2

Name	Hex Offset	Hex Value	Level
EXTSPR	1C		2
EXTTYPE	3		2
EXTVER	4		2
EXTVOL	18		2
FIELDS	0		1
FLDCNT	0		2
FLDNAME	4		2
SEGDATS	0		1
SEGFDTA	4		2
SEGFLEN	0		2

### **RXTW**

EXTWAS2, EXTWAS3, EXTWAS4, EXTWAACOwning Component:Resource Access Control Facility (SC1BN)Eye-Catcher ID:NoneStorage Attributes:Subpool: 229 or subpool supplied by issuer of RACROUTE REQUEST=EXTRACT Key: 0 or as determined by the subpool of the issuer of RACROUTE REQUEST=EXTRACTSize:1st Section: 72 bytes. 2nd Section: 8 bytes for Release 1.7; variab Release 1.8 and subsequent releases. 3rd through 11th section: V attributes data-4-byte field followed by variable data.Created by:RACROUTE REQUEST=EXTRACTPointed to by:Register 1 after RACROUTE REQUEST=EXTRACT has been issued Serialization:Function:This area maps the fixed portion of the results from RACROUTE		
DSECT Name:EXTWKEA, EXTWANM, EXTWABG, EXTWADP, EXTWARM, EXTWAS EXTWAS2, EXTWAS3, EXTWAS4, EXTWAACOwning Component:Resource Access Control Facility (SC1BN)Eye-Catcher ID:NoneStorage Attributes:Subpool: 229 or subpool supplied by issuer of RACROUTE REQUEST=EXTRACT Key: 0 or as determined by the subpool of the issuer of RACROUTE REQUEST=EXTRACTSize:1st Section: 72 bytes. 2nd Section: 8 bytes for Release 1.7; variab Release 1.8 and subsequent releases. 3rd through 11th section: V attributes data-4-byte field followed by variable data.Created by:RACROUTE REQUEST=EXTRACTPointed to by:Register 1 after RACROUTE REQUEST=EXTRACT has been issued NoneFunction:This area maps the fixed portion of the results from RACROUTE	Common Name:	RACROUTE REQUEST=EXTRACT result area mapping
EXTWAS2, EXTWAS3, EXTWAS4, EXTWAACOwning Component:Resource Access Control Facility (SC1BN)Eye-Catcher ID:NoneStorage Attributes:Subpool: 229 or subpool supplied by issuer of RACROUTE REQUEST=EXTRACT Key: 0 or as determined by the subpool of the issuer of RACROUTE REQUEST=EXTRACTSize:1st Section: 72 bytes. 2nd Section: 8 bytes for Release 1.7; variab Release 1.8 and subsequent releases. 3rd through 11th section: V attributes data-4-byte field followed by variable data.Created by:RACROUTE REQUEST=EXTRACTPointed to by:Register 1 after RACROUTE REQUEST=EXTRACT has been issued Serialization:Function:This area maps the fixed portion of the results from RACROUTE	Macro ID:	IRRPRXTW
Eye-Catcher ID:NoneStorage Attributes:Subpool: 229 or subpool supplied by issuer of RACROUTE REQUEST=EXTRACT Key: 0 or as determined by the subpool of the issuer of RACROUTE REQUEST=EXTRACTSize:1st Section: 72 bytes. 2nd Section: 8 bytes for Release 1.7; variab Release 1.8 and subsequent releases. 3rd through 11th section: V attributes data-4-byte field followed by variable data.Created by:RACROUTE REQUEST=EXTRACTPointed to by:Register 1 after RACROUTE REQUEST=EXTRACT has been issuedSerialization:NoneFunction:This area maps the fixed portion of the results from RACROUTE	DSECT Name:	EXTWKEA, EXTWANM, EXTWABG, EXTWADP, EXTWARM, EXTWAS1, EXTWAS2, EXTWAS3, EXTWAS4, EXTWAAC
Storage Attributes:Subpool: 229 or subpool supplied by issuer of RACROUTE REQUEST=EXTRACT Key: 0 or as determined by the subpool of the issuer of RACROUTE REQUEST=EXTRACTSize:1st Section: 72 bytes. 2nd Section: 8 bytes for Release 1.7; variab Release 1.8 and subsequent releases. 3rd through 11th section: V 	Owning Component:	Resource Access Control Facility (SC1BN)
REQUEST=EXTRACT Key: 0 or as determined by the subpool of the issuer of RACROUTE REQUEST=EXTRACTSize:1st Section: 72 bytes. 2nd Section: 8 bytes for Release 1.7; variab Release 1.8 and subsequent releases. 3rd through 11th section: V attributes data-4-byte field followed by variable data.Created by:RACROUTE REQUEST=EXTRACTPointed to by:Register 1 after RACROUTE REQUEST=EXTRACT has been issuedSerialization:NoneFunction:This area maps the fixed portion of the results from RACROUTE	Eye-Catcher ID:	None
Release 1.8 and subsequent releases. 3rd through 11th section: V attributes data-4-byte field followed by variable data.Created by:RACROUTE REQUEST=EXTRACTPointed to by:Register 1 after RACROUTE REQUEST=EXTRACT has been issuedSerialization:NoneFunction:This area maps the fixed portion of the results from RACROUTE	Storage Attributes:	REQUEST=EXTRACT Key: 0 or as determined by the subpool of the
Pointed to by:Register 1 after RACROUTE REQUEST=EXTRACT has been issuedSerialization:NoneFunction:This area maps the fixed portion of the results from RACROUTE	Size:	1st Section: 72 bytes. 2nd Section: 8 bytes for Release 1.7; variable for Release 1.8 and subsequent releases. 3rd through 11th section: Work attributes data–4-byte field followed by variable data.
Serialization:       None         Function:       This area maps the fixed portion of the results from RACROUTE	Created by:	RACROUTE REQUEST=EXTRACT
Function: This area maps the fixed portion of the results from RACROUTE	Pointed to by:	Register 1 after RACROUTE REQUEST=EXTRACT has been issued
	Serialization:	None
the ACEE.	Function:	REQUEST=EXTRACT and the work attributes data that is extracted from

Dec	Hex	Туре	Len	Name (Dim)	Description
0	(0)	STRUCTURE	72	EXTWKEA	
0	(0)	SIGNED	4	EXTWPLEN	
0	(0)	UNSIGNED	1	EXTWSP	Area subpool
1	(1)	UNSIGNED	3	EXTWLN	Area length

Offsets					
Dec	Hex	Туре	Len	Name (Dim)	Description
4	(4)	SIGNED	2	EXTWOFF	Offset from EXTWKEA to start of optional returned fields
6	(6)	CHARACTER	1	EXTFLAG	Flag Byte
		1		EXTGENRC	Generic profile retrieved for TYPE=EXTRACTN
		.111 1111		*	Reserved bits
7	(7)	UNSIGNED	1	EXTWVERS	Version of Result Area
8	(8)	SIGNED	2	EXTWAOFF	Offset from EXTWKEA to start of optional Work Attributes area when extracting from the ACEE
10	(A)	CHARACTER	6	*	Reserved
16	(10)	CHARACTER	3	EXTWPRLN	User's or default primary language
19	(13)	CHARACTER	3	EXTWSELN	User's or default secondary language
22	(16)	CHARACTER	1	EXTWPRUS	Whether the reported primary language is defined in the user profile (U) or is the installation default (S)
23	(17)	CHARACTER	1	EXTWSEUS	Whether the reported secondary language is defined in the user profile (U) or is the installation default (S)
24	(18)	CHARACTER	8	EXTWUID	Specified or current user's id
32	(20)	CHARACTER	8	EXTWGRP	Specified user's default group or current user's current connect group
40	(28)	CHARACTER	32	*	Reserved
72	(48)	CHARACTER		EXTWEND	End of fixed part
Offsets					
Dec	Hex	Туре	Len	Name (Dim)	Description
72	(48)	STRUCTURE	8	EXTWOPT	Optional fields for TYPE=EXTRACT or EXTRACTN and Release 1.8 or later
72	(48)	CHARACTER	8	EXTWPSWD	Encoded password for TYPE=EXTRACT and Release 1.7 or earlier

Unsets						
Dec	Hex	Туре	Len		Name (Dim)	Description
0	(0)	STRUCTURE		*	EXTWANM	WORKATTR - User name
0	(0)	SIGNED		4	EXTWNMLN	Length of user name
4	(4)	CHARACTER		*	EXTWNAME	User name for SYSOUT
Offsets						
Dec	Hex	Туре	Len		Name (Dim)	Description
0	(0)	STRUCTURE		*	EXTWABG	WORKATTR - Building name
0	(0)	SIGNED		4	EXTWBDLN	Length of building name
4	(4)	CHARACTER		*	EXTWBLDG	Building name for delivery
Offsets						
Dec	Hex	Туре	Len		Name (Dim)	Description
0	(0)	STRUCTURE		*	EXTWADP	WORKATTR - Department name
0	(0)	SIGNED		4	EXTWDTLN	Length of department name
4	(4)	CHARACTER		*	EXTWDEPT	Department name for delivery
Offsets						
Dec	Hex	Туре	Len		Name (Dim)	Description
0	(0)	STRUCTURE		*	EXTWARM	WORKATTR - Room name
0	(0)	SIGNED		4	EXTWRMLN	Length of room name
4	(4)	CHARACTER		*	EXTWROOM	Room for delivery
Offsets						
Dec	Hex	Туре	Len		Name (Dim)	Description
0	(0)	STRUCTURE		*	EXTWAS1	WORKATTR - SYSOUT line 1
0	(0)	SIGNED		4	EXTWS1LN	Length of SYSOUT line 1
4	(4)	CHARACTER		*	EXTWSYS1	SYSOUT delivery line 1

Unsels						
Dec	Нех	Туре	Len		Name (Dim)	Description
0	(0)	STRUCTURE		*	EXTWAS2	WORKATTR - SYSOUT line 2
0	(0)	SIGNED		4	EXTWS2LN	Length of SYSOUT line 2
4	(4)	CHARACTER		*	EXTWSYS2	SYSOUT delivery line 2
Offsets						
Dec	Нех	Туре	Len		Name (Dim)	Description
0	(0)	STRUCTURE		*	EXTWAS3	WORKATTR - SYSOUT line 3
0	(0)	SIGNED		4	EXTWS3LN	Length of SYSOUT line 3
4	(4)	CHARACTER		*	EXTWSYS3	SYSOUT delivery line 3
Offsets						
Dec	Hex	Туре	Len		Name (Dim)	Description
0	(0)	STRUCTURE		*	EXTWAS4	WORKATTR - SYSOUT line 4
0	(0)	SIGNED		4	EXTWS4LN	Length of SYSOUT line 4
4	(4)	CHARACTER		*	EXTWSYS4	SYSOUT delivery line 4
Offsets						
Dec	Нех	Туре	Len		Name (Dim)	Description
0	(0)	STRUCTURE		*	EXTWAAC	WORKATTR - Account number
0	(0)	SIGNED		4	EXTWATLN	Length of account number
4	(4)	CHARACTER		*	EXTWACCT	Account number

### **Cross Reference**

Name	Hex Offset	Hex Value	Level
EXTFLAG	6		2
EXTGENRC	6	80	3
EXTWAAC	0		1
EXTWABG	0		1
EXTWACCT	4		2
EXTWADP	0		1
EXTWANM	0		1
EXTWAOFF	8		2

Name	Hex Offset	Hex Value	Level
EXTWARM	0		1
EXTWAS1	0		1
EXTWAS2	0		1
EXTWAS3	0		1
EXTWAS4	0		1
EXTWATLN	0		2
EXTWBDLN	0		2
EXTWBLDG	4		2
EXTWDEPT	4		2
EXTWDTLN	0		2
EXTWEND	48		2
EXTWGRP	20		2
EXTWKEA	0		1
EXTWLN	1		3
EXTWNAME	4		2
EXTWNMLN	0		2
EXTWOFF	4		2
EXTWOPT	48		1
EXTWPLEN	0		2
EXTWPRLN	10		2
EXTWPRUS	16		2
EXTWPSWD	48		2
EXTWRMLN	0		2
EXTWROOM	4		2
EXTWSELN	13		2
EXTWSEUS	17		2
EXTWSP	0		3
EXTWSYS1	4		2
EXTWSYS2	4		2
EXTWSYS3	4		2
EXTWSYS4	4		2
EXTWS1LN	0		2
EXTWS2LN	0		2
EXTWS3LN	0		2
EXTWS4LN	0		2
EXTWUID	18		2

Name	Hex Offset	Hex Value	Level
EXTWVERS	7		2

### SAFP

System Authorization Facility (SAF) Router Parameter List
ICHSAFP
SAFP
Resource Access Control Facility (SC1BN)
None
Subpool: Determined by caller Key: Determined by caller Residency: Determined by caller
104 bytes
RACROUTE macro
RACROUTE MF=E or MF=S places the address into R1 before invoking SAF (MVS) or the external security product (VM).
None
This macro is the descriptor for data passed to the SAF router (MVS) or the external security product (VM) by the RACROUTE macro.

Offsets					
Dec	Hex	Туре	Len	Name (Dim)	Description
0	(0)	STRUCTURE	104	SAFP	
0	(0)	SIGNED	4	SAFPRRET	RACF or installation exit Return Code
4	(4)	SIGNED	4	SAFPRREA	RACF or installation exit Reason Code
8	(8)	SIGNED	2	SAFPPLN	Length of SAFP parameter list (in bytes)
10	(A)	UNSIGNED	1	SAFPVRRL	RACF Version/Release list indicator (values defined below)
11	(B)	CHARACTER	1	*	Reserved
12	(C)	SIGNED	2	SAFPREQT	Request number (values defined below)
14	(E)	BITSTRING	1	SAFPFLGS	Flags
		1		SAFPMSGR	1 - Message return requested
		.1		SAFPR18	1 - Release 1.8 or higher function was requested

Dec	Hex	Туре	Len	Name (Dim)	Description
		1		SAFPSUPP	1 - Message suppression on
		1		SAFPDCPL	1 - DECOUPL=yes
		1		SAFPSYST	1 - SYSTEM=yes
		111		*	RESERVED
15	(F)	UNSIGNED	1	SAFPMSPL	Subpool to be used for messages to be returned, if SAFPMSGR is on
16	(10)	ADDRESS	4	SAFPREQR	Requestor name address (points to an 8-byte character field)
20	(14)	ADDRESS	4	SAFPSUBS	Subsystem name address (points to an 8-byte character field)
24	(18)	ADDRESS	4	SAFPWA	SAF work area address
28	(1C)	ADDRESS	4	SAFPMSAD	Upon return, will contain the address of the message(s) returned from the invoked function (if SAFPMSGR is on), or zero if no message is returned
32	(20)	ADDRESS	4	*	RESERVED
36	(24)	SIGNED	4	SAFPRACP	Offset to RACF related parameter list from base address of SAFP
40	(28)	SIGNED	4	SAFPSFRC	SAF Return Code
44	(2C)	SIGNED	4	SAFPSFRS	SAF Reason Code
48	(30)	SIGNED	2	SAFPPLNX	Length of SAFP extension parameter list (in bytes)
50	(32)	SIGNED	2	SAFPOLEN	Length of Original Plist
52	(34)	ADDRESS	4	SAFPRETD	Address of returned data
56	(38)	ADDRESS	4	SAFPFLAT	Address of flat parameter
60	(3C)	ADDRESS	4	SAFPECB1	Address of ECB1
64	(40)	ADDRESS	4	SAFPECB2	Address of ECB1
68	(44)	ADDRESS	4	SAFPPREV	Address of previous flat list
72	(48)	ADDRESS	4	SAFPNEXT	Address of next flat list
76	(4C)	ADDRESS	4	SAFPORIG	Address of original list
80	(50)	SIGNED	4	SAFPFLEN	Flat parameter list length

Dec	Hex	Туре	Len	Name (Dim)	Description
84	(54)	SIGNED	4	SAFPUSRW	User Word - Identifier
88	(58)	ADDRESS	4	SAFPPREE	Address of Pre-Processing exit
92	(5C)	ADDRESS	4	SAFPPOST	Address of Post-Processing exit
96	(60)	ADDRESS	4	SAFPSYNC	Address of Synchronous ECB
100	(64)	UNSIGNED	1	SAFPSKEY	Requestors Storage Key
101	(65)	UNSIGNED	1	SAFPMODE	Requestors Addressing mode
102	(66)	UNSIGNED	1	SAFPSBYT	Status Byte
		1		SAFPGCS	1 - Request came from GCS
		.1		SAFPSFSU	1 - SFS user accessing own file or directory (used for SFSAUTOACCESS processing)
103	(67)	UNSIGNED	1	*	Reserved
104	(68)	CHARACTER		*	

### Constants

<b>Len</b> 4	<b>Type</b> DECIMAL	<b>Value</b> 104	<b>Name</b> SAFPLEN	Description
CONSTAI	NTS FOR REQUEST NUM	BER VALUES		
1	DECIMAL	1	SAFPAU	RACHECK - Authorization function
1	DECIMAL	2	SAFPFAU	FRACHECK - Fast authorization function
1	DECIMAL	3	SAFPLIS	RACLIST - In-storage list building function
1	DECIMAL	4	SAFPDEF	<b>RACDEF</b> - Definition function
1	DECIMAL	5	SAFPVER	<b>RACINIT - Verification function</b>
1	DECIMAL	6	SAFPEXT	RACXTRT - Extract function
1	DECIMAL	7	SAFPDIR	RACDAUTH - Directed Authorization function
1	DECIMAL	8	SAFPTKMP	RACTKSRV - Security Token services
1	DECIMAL	9	SAFPVERX	RACINIT - envir=verifyx
1	DECIMAL	10	SAFPTKXT	RACTKSRV - extract Token services
1	DECIMAL	11	SAFPTBLD	RACINIT - Token build services
1	DECIMAL	12	SAFPEXTB	RACXTRT - Branch Entry

Len	Туре	Value	Name	Description
1	DECIMAL	13	SAFPAUD	RACAUDIT - Audit Service
1	DECIMAL	14	SAFPSTAT	RACSTAT - Status Service
	Constants for SAFPRRET and the requests handled in SAF Constants for TOKENBLD req			
1	DECIMAL	8	SAFPTBRC	SAFPTBLD request SAF r.c
	The following reason codes	are used :		
1	DECIMAL	0	SAFPTBUT	TOKNOUT missing - 9C7 SAF abend
1	DECIMAL	4	SAFPTBUL	TOKNOUT length too small: on return the length field in the token has the correct length - 9C7 SAF abend
1	DECIMAL	8	SAFPTBTK	Invalid token data - 9C7 SAF abend
1	DECIMAL	12	SAFPTBSL	STOKEN length too small: on return the length field in the token has the correct length - 9C7 SAF abend
1	DECIMAL	16	SAFPTBUB	TOKNOUT length too large: on return the length field in the token has the correct length
1	DECIMAL	20	SAFPTBSB	STOKEN length too large: on return the length field in the token has the correct length
1	DECIMAL	24	SAFPTBV0	A token passed in did not have its version set - 9C7 SAF abend
1	DECIMAL	28	SAFPTBIL	TOKNIN length too small: on return the length field in the token has the correct length - 9C7 SAF abend
1	DECIMAL	28	SAFPTBIB	TOKNIN length too large: on return the length field in the token has the correct length
	Constants for VERIFYX reque	st		
1	DECIMAL	60	SAFPVXRC	SAFPVERX request SAF r.c
	The following reason codes	are used :		
1	DECIMAL	0	SAFPVXNR	RACF not available
1	DECIMAL	4	SAFPVXOP	Old Password required
1	DECIMAL	8	SAFPVXUS	Userid required
1	DECIMAL	12	SAFPVXEF	ESTAE failed

Len	Туре	Value	Name	Description
1	DECIMAL	16	SAFPVXUT	TOKNOUT keyword missing - 9C7 SAF abend
1	DECIMAL	20	SAFPVXUL	TOKNOUT length too small: on return the length field in the token has the right length - 9C7 SAF abend
1	DECIMAL	24	SAFPVXTK	Invalid token data - 9C7 SAF abend
1	DECIMAL	28	SAFPVXSL	STOKEN length too small: on return the length field in the token has the right length - 9C7 SAF abend
1	DECIMAL	32	SAFPVXUB	TOKNOUT length too large: on return the length field in the token has the right length
1	DECIMAL	36	SAFPVXSB	STOKEN length too large: on return the length field in the token has the right length
1	DECIMAL	40	SAFPVXV0	A token passed in did not have its version set - 9C7 SAF abend
1	DECIMAL	44	SAFPVXIL	TOKNIN length too small: on return the length field in the token has the correct length - 9C7 SAF abend
1	DECIMAL	48	SAFPVXIB	TOKNIN length too large: on return the length field in the token has the correct length
Constant	s for VERIFY request			
1	DECIMAL	64	SAFPVYRC	SAFPVER request SAF r.c
The follo	owing reason codes are	used :		
1	DECIMAL	0	SAFPVYTK	Invalid token data - 9C7 SAF abend
1	DECIMAL	4	SAFPVYUL	TOKNIN length too small: on return the length field in the token has the right length - 9C7 SAF abend
1	DECIMAL	8	SAFPVYSL	STOKEN length too small: on return the length field in the token has the right length - 9C7 SAF abend
1	DECIMAL	12	SAFPVYUB	TOKNIN length too large: on return the length field in the token has the right length
1	DECIMAL	16	SAFPVYSB	STOKEN length too large: on return the length field in the token has the right length

Len	Туре	Value	Name	Description
1	DECIMAL	20	SAFPVYV0	A token passed in did not have its version set - 9C7 SAF abend
Constant	s for Version/Release			
1	DECIMAL	16	SAFPCURR	Current level of RACF
1	DECIMAL	0	SAFPRL19	Indicates RACF 1.9.0
1	DECIMAL	2	SAFPR192	Indicates RACF 1.9.2
1	DECIMAL	16	SAFPR530	Indicates RACF 530

### **Cross Reference**

Name	Hex Offset	Hex Value	Level
SAFP	0		1
SAFPDCPL	E	10	3
SAFPECB1	3C		2
SAFPECB2	40		2
SAFPFLAT	38		2
SAFPFLEN	50		2
SAFPFLGS	E		2
SAFPGCS	66	80	3
SAFPMODE	65		2
SAFPMSAD	1C		2
SAFPMSGR	E	80	3
SAFPMSPL	F		2
SAFPNEXT	48		2
SAFPOLEN	32		2
SAFPORIG	4C		2
SAFPPLN	8		2
SAFPPLNX	30		2
SAFPPOST	5C		2
SAFPPREE	58		2
SAFPPREV	44		2
SAFPRACP	24		2
SAFPREQR	10		2
SAFPREQT	С		2
SAFPRETD	34		2
SAFPRREA	4		2
SAFPRRET	0		2

Name	Hex Offset	Hex Value	Level
SAFPR18	E	40	3
SAFPSBYT	66		2
SAFPSFRC	28		2
SAFPSFRS	2C		2
SAFPSFSU	66	40	3
SAFPSKEY	64		2
SAFPSUBS	14		2
SAFPSUPP	E	20	3
SAFPSYNC	60		2
SAFPSYST	E	08	3
SAFPUSRW	54		2
SAFPVRRL	А		2
SAFPWA	18		2

## SAFV

Common Name:	SAF Router Vector Table Map
Macro ID:	ICHSAFV
DSECT Name:	SAFV
Owning Component:	Resource Access Control Facility (SC1BN)
Eye-Catcher ID:	SAFV
	Offset 0
	Length 4
Storage Attributes:	Subpool: 245 Key: 0 Residency: below 16M
Size:	32 bytes
Created by:	External Security Manager Initialization (z/VM)
Pointed to by:	CVTSAF
Serialization:	None
Function:	Provides PL/S and BAL mapping of the SAF router vector table.

Dec	Нех Туре	Len	Name (Dim)	Description
0	(0) STRUCTURE	32	SAFV	SAF VECTOR TABLE
0	(0) CHARACTER	4	SAFVIDEN	IDENTIFYING LITERAL FOR DUMPS 'SAFV'
4	(4) UNSIGNED	1	SAFVVRSN	TABLE VERSION NUMBER - '00'X

Dec	Hex	Туре	Len	Name (Dim)	Description
5	(5)	CHARACTER	3	*	RESERVED
8	(8)	ADDRESS	4	*	RESERVED
12	(C)	ADDRESS	4	SAFVSAFR	ADDRESS OF THE RACROUTE support code
16	(10)	ADDRESS	4	*	RESERVED
20	(14)	ADDRESS	4	*	RESERVED
24	(18)	ADDRESS	4	*	RESERVED
28	(1C)	ADDRESS	4	SAFVRAC2	ADDRESS OF Callable Services Router
32	(20)	CHARACTER		*	ENSURE DOUBLE WORD LENGTH

### Constants

Len	Туре	Value	Name	Description
4	DECIMAL	32	SAFVLEN	LENGTH OF THE SAF ROUTER VECTOR TABLE
4	CHARACTER	SAFV	SAFVIDC	LITERAL VALUE TO BE STORED IN SAFVIDEN
1	DECIMAL	0	SAFVVNC	LITERAL VALUE OF SAF VERSION NUMBER STORED IN SAFVVRSN

### **Cross Reference**

Name	Hex Offset	Hex Value	Level
SAFV	0		1
SAFVEXIT	8		2
SAFVEXUS	18		2
SAFVIDEN	0		2
SAFVRACR	10		2
SAFVRACT	14		2
SAFVSAFR	С		2
SAFVCRSN	4		2

### **STAT**

Common Name:	Request-specific portion of the RACROUTE REQUEST=STAT parameter list
Macro ID:	None

#### TSRV

DSECT Name:	None
Owning Component:	Resource Access Control Facility (SC1BN)
Eye-Catcher ID:	None
Storage Attributes:	Subpool: Determined by caller Key: Determined by caller Residency: Determined by caller
Size:	Variable
Created by:	RACROUTE REQUEST=STAT macro
Pointed to by:	Address of SAFP plus offset in SAFPRACP
Serialization:	None
Function:	Maps the request-specific portion of the parameter list passed to RACROUTE REQUEST=STAT routine.

#### Offsets

Dec	Hex	Туре	Len	Name (Dim)	Description
0	(0)	STRUCTURE	12	STATPARM	STAT parameters
0	(0)	ADDRESS	4	STATCLAS	Address of class entry
4	(4)	ADDRESS	4	STATCDTP	Output: address of class entry in the CDT
8	(8)	SIGNED	4	*	Present only if RACROUTE is used
8	(8)	UNSIGNED	2	STATLEN	Length of this parameter list
10	(A)	CHARACTER	2	*	Reserved

### **Cross Reference**

Hex Offset	Hex Value	Level
4		2
0		2
8		3
0		1
	<b>Offset</b> 4 0 8	Offset Value 4 0 8

## **TSRV**

Common Name:	Request-specific portion of the RACROUTE REQUEST=TOKENMAP/ TOKENXTR parameter list (request section)
Macro ID:	None
DSECT Name:	None
Owning Component:	Resource Access Control Facility (SC1BN)
Eye-Catcher ID:	None

Storage Attributes:	Subpool Determined by caller
	Key Determined by caller
	Residency Determined by caller
Size:	Varies
Created by:	RACROUTE REQUEST=TOKENMAP/TOKENXTR macro
Pointed to by:	Address of SAFP plus offset in SAFPRACP
Serialization:	None
Function:	Maps the request-specific portion of the parameter list passed to the RACROUTE REQUEST=TOKENMAP/TOKENXTR routine

Dec	Hex	Туре	Len	Name (Dim)	Description
0	(0)	STRUCTURE	24	TSRVPARM	TOKENMAP/TOKENXTR parameters
0	(0)	ADDRESS	4	TSRVTKIN	TOKNIN pointer
4	(4)	ADDRESS	4	TSRVACEE	ACEE pointer
8	(8)	ADDRESS	4	TSRVTKOT	TOKNOUT pointer
12	(C)	BITSTRING	1	TSRVFLGS	Flag byte
		1		TSRVFMT	Format of output token for TOKENMAP: 1 = encrypt, 0 = decrypt
		.111 1111		*	Reserved
13	(D)	CHARACTER	1	*	Reserved
14	(E)	UNSIGNED	2	TSRVLEN	Length of this parameter list
16	(10)	CHARACTER	8	*	Reserved

### **Cross Reference**

Name	Hex Offset	Hex Value	Level
TSRVACEE	4		2
TSRVFLGS	С		2
TSRVFMT	С	80	3
TSRVLEN	E		2
TSRVPARM	0		1
TSRVTKIN	0		2
TSRVTKOT	8		2

TSRV

## **Notices**

This information was developed for products and services offered in the US. This material might be available from IBM in other languages. However, you may be required to own a copy of the product or product version in that language in order to access it.

IBM may not offer the products, services, or features discussed in this document in other countries. Consult your local IBM representative for information on the products and services currently available in your area. Any reference to an IBM product, program, or service is not intended to state or imply that only that IBM product, program, or service may be used. Any functionally equivalent product, program, or service that does not infringe any IBM intellectual property right may be used instead. However, it is the user's responsibility to evaluate and verify the operation of any non-IBM product, program, or service.

IBM may have patents or pending patent applications covering subject matter described in this document. The furnishing of this document does not grant you any license to these patents. You can send license inquiries, in writing, to:

IBM Director of Licensing IBM Corporation North Castle Drive, MD-NC119 Armonk, NY 10504-1785 US

For license inquiries regarding double-byte character set (DBCS) information, contact the IBM Intellectual Property Department in your country or send inquiries, in writing, to:

Intellectual Property Licensing Legal and Intellectual Property Law IBM Japan Ltd. 19-21, Nihonbashi-Hakozakicho, Chuo-ku Tokyo 103-8510, Japan

INTERNATIONAL BUSINESS MACHINES CORPORATION PROVIDES THIS PUBLICATION "AS IS" WITHOUT WARRANTY OF ANY KIND, EITHER EXPRESS OR IMPLIED, INCLUDING, BUT NOT LIMITED TO, THE IMPLIED WARRANTIES OF NON-INFRINGEMENT, MERCHANTABILITY OR FITNESS FOR A PARTICULAR PURPOSE. Some jurisdictions do not allow disclaimer of express or implied warranties in certain transactions, therefore, this statement may not apply to you.

This information could include technical inaccuracies or typographical errors. Changes are periodically made to the information herein; these changes will be incorporated in new editions of the publication. IBM may make improvements and/or changes in the product(s) and/or the program(s) described in this publication at any time without notice.

Any references in this information to non-IBM websites are provided for convenience only and do not in any manner serve as an endorsement of those websites. The materials at those websites are not part of the materials for this IBM product and use of those websites is at your own risk.

IBM may use or distribute any of the information you provide in any way it believes appropriate without incurring any obligation to you.

Licensees of this program who wish to have information about it for the purpose of enabling: (i) the exchange of information between independently created programs and other programs (including this one) and (ii) the mutual use of the information which has been exchanged, should contact:

IBM Director of Licensing IBM Corporation North Castle Drive, MD-NC119 Armonk, NY 10504-1785 US Such information may be available, subject to appropriate terms and conditions, including in some cases, payment of a fee.

The licensed program described in this document and all licensed material available for it are provided by IBM under terms of the IBM Customer Agreement, IBM International Program License Agreement or any equivalent agreement between us.

The performance data and client examples cited are presented for illustrative purposes only. Actual performance results may vary depending on specific configurations and operating conditions.

Information concerning non-IBM products was obtained from the suppliers of those products, their published announcements or other publicly available sources. IBM has not tested those products and cannot confirm the accuracy of performance, compatibility or any other claims related to non-IBM products. Questions on the capabilities of non-IBM products should be addressed to the suppliers of those products.

Statements regarding IBM's future direction or intent are subject to change or withdrawal without notice, and represent goals and objectives only.

This information may contain examples of data and reports used in daily business operations. To illustrate them as completely as possible, the examples include the names of individuals, companies, brands, and products. All of these names are fictitious and any similarity to actual people or business enterprises is entirely coincidental.

#### COPYRIGHT LICENSE:

This information may contain sample application programs in source language, which illustrate programming techniques on various operating platforms. You may copy, modify, and distribute these sample programs in any form without payment to IBM, for the purposes of developing, using, marketing or distributing application programs conforming to the application programming interface for the operating platform for which the sample programs are written. These examples have not been thoroughly tested under all conditions. IBM, therefore, cannot guarantee or imply reliability, serviceability, or function of these programs. The sample programs are provided "AS IS", without warranty of any kind. IBM shall not be liable for any damages arising out of your use of the sample programs.

### **Programming Interface Information**

This publication primarily documents intended programming interfaces that allow the customer to write programs to obtain services of an external security manager.

This document also contains information that is NOT intended to be used as programming interfaces. This information is identified where it occurs, either by an introductory statement to a chapter or section or by the following marking:

NOT programming interface information

End of NOT programming interface information

### **Trademarks**

IBM, the IBM logo, and ibm.com<sup>®</sup> are trademarks or registered trademarks of International Business Machines Corp., in the United States and/or other countries. Other product and service names might be trademarks of IBM or other companies. A current list of IBM trademarks is available on <u>IBM Copyright and</u> trademark information (https://www.ibm.com/legal/copytrade).

### **Terms and Conditions for Product Documentation**

Permissions for the use of these publications are granted subject to the following terms and conditions.

### Applicability

These terms and conditions are in addition to any terms of use for the IBM website.

#### **Personal Use**

You may reproduce these publications for your personal, noncommercial use provided that all proprietary notices are preserved. You may not distribute, display or make derivative work of these publications, or any portion thereof, without the express consent of IBM.

#### **Commercial Use**

You may reproduce, distribute and display these publications solely within your enterprise provided that all proprietary notices are preserved. You may not make derivative works of these publications, or reproduce, distribute or display these publications or any portion thereof outside your enterprise, without the express consent of IBM.

#### **Rights**

Except as expressly granted in this permission, no other permissions, licenses or rights are granted, either express or implied, to the publications or any information, data, software or other intellectual property contained therein.

IBM reserves the right to withdraw the permissions granted herein whenever, in its discretion, the use of the publications is detrimental to its interest or, as determined by IBM, the above instructions are not being properly followed.

You may not download, export or re-export this information except in full compliance with all applicable laws and regulations, including all United States export laws and regulations.

IBM MAKES NO GUARANTEE ABOUT THE CONTENT OF THESE PUBLICATIONS. THE PUBLICATIONS ARE PROVIDED "AS-IS" AND WITHOUT WARRANTY OF ANY KIND, EITHER EXPRESSED OR IMPLIED, INCLUDING BUT NOT LIMITED TO IMPLIED WARRANTIES OF MERCHANTABILITY, NON-INFRINGEMENT, AND FITNESS FOR A PARTICULAR PURPOSE.

## **IBM Online Privacy Statement**

IBM Software products, including software as a service solutions, ("Software Offerings") may use cookies or other technologies to collect product usage information, to help improve the end user experience, to tailor interactions with the end user, or for other purposes. In many cases no personally identifiable information is collected by the Software Offerings. Some of our Software Offerings can help enable you to collect personally identifiable information. If this Software Offering uses cookies to collect personally identifiable information about this offering's use of cookies is set forth below.

This Software Offering does not use cookies or other technologies to collect personally identifiable information.

If the configurations deployed for this Software Offering provide you as customer the ability to collect personally identifiable information from end users via cookies and other technologies, you should seek your own legal advice about any laws applicable to such data collection, including any requirements for notice and consent.

For more information about the use of various technologies, including cookies, for these purposes, see:

- The section entitled IBM Websites at IBM Privacy Statement (https://www.ibm.com/privacy)
- Cookies and Similar Technologies (https://www.ibm.com/privacy#Cookies\_and\_Similar\_Technologies)

448 z/VM: 7.3 Security Server RACROUTE Macro Reference

# Bibliography

This topic lists the publications in the z/VM library. For abstracts of the z/VM publications, see z/VM: General Information.

## Where to Get z/VM Information

The current z/VM product documentation is available in <u>IBM Documentation - z/VM (https://</u>www.ibm.com/docs/en/zvm).

## z/VM Base Library

#### **Overview**

- z/VM: License Information, GI13-4377
- z/VM: General Information, GC24-6286

#### Installation, Migration, and Service

- z/VM: Installation Guide, GC24-6292
- z/VM: Migration Guide, GC24-6294
- z/VM: Service Guide, GC24-6325
- z/VM: VMSES/E Introduction and Reference, GC24-6336

#### **Planning and Administration**

- z/VM: CMS File Pool Planning, Administration, and Operation, SC24-6261
- z/VM: CMS Planning and Administration, SC24-6264
- z/VM: Connectivity, SC24-6267
- z/VM: CP Planning and Administration, SC24-6271
- z/VM: Getting Started with Linux on IBM Z, SC24-6287
- z/VM: Group Control System, SC24-6289
- z/VM: I/O Configuration, SC24-6291
- z/VM: Running Guest Operating Systems, SC24-6321
- z/VM: Saved Segments Planning and Administration, SC24-6322
- z/VM: Secure Configuration Guide, SC24-6323

#### **Customization and Tuning**

- z/VM: CP Exit Customization, SC24-6269
- z/VM: Performance, SC24-6301

#### **Operation and Use**

- z/VM: CMS Commands and Utilities Reference, SC24-6260
- z/VM: CMS Primer, SC24-6265
- z/VM: CMS User's Guide, SC24-6266
- z/VM: CP Commands and Utilities Reference, SC24-6268

- *z/VM: System Operation*, SC24-6326
- z/VM: Virtual Machine Operation, SC24-6334
- z/VM: XEDIT Commands and Macros Reference, SC24-6337
- z/VM: XEDIT User's Guide, SC24-6338

#### **Application Programming**

- z/VM: CMS Application Development Guide, SC24-6256
- z/VM: CMS Application Development Guide for Assembler, SC24-6257
- z/VM: CMS Application Multitasking, SC24-6258
- z/VM: CMS Callable Services Reference, SC24-6259
- z/VM: CMS Macros and Functions Reference, SC24-6262
- z/VM: CMS Pipelines User's Guide and Reference, SC24-6252
- z/VM: CP Programming Services, SC24-6272
- z/VM: CPI Communications User's Guide, SC24-6273
- z/VM: ESA/XC Principles of Operation, SC24-6285
- z/VM: Language Environment User's Guide, SC24-6293
- z/VM: OpenExtensions Advanced Application Programming Tools, SC24-6295
- z/VM: OpenExtensions Callable Services Reference, SC24-6296
- z/VM: OpenExtensions Commands Reference, SC24-6297
- z/VM: OpenExtensions POSIX Conformance Document, GC24-6298
- z/VM: OpenExtensions User's Guide, SC24-6299
- *z/VM: Program Management Binder for CMS*, SC24-6304
- z/VM: Reusable Server Kernel Programmer's Guide and Reference, SC24-6313
- z/VM: REXX/VM Reference, SC24-6314
- z/VM: REXX/VM User's Guide, SC24-6315
- z/VM: Systems Management Application Programming, SC24-6327
- z/VM: z/Architecture Extended Configuration (z/XC) Principles of Operation, SC27-4940

#### Diagnosis

- z/VM: CMS and REXX/VM Messages and Codes, GC24-6255
- z/VM: CP Messages and Codes, GC24-6270
- z/VM: Diagnosis Guide, GC24-6280
- z/VM: Dump Viewing Facility, GC24-6284
- z/VM: Other Components Messages and Codes, GC24-6300
- z/VM: VM Dump Tool, GC24-6335

### z/VM Facilities and Features

#### Data Facility Storage Management Subsystem for z/VM

- z/VM: DFSMS/VM Customization, SC24-6274
- z/VM: DFSMS/VM Diagnosis Guide, GC24-6275
- z/VM: DFSMS/VM Messages and Codes, GC24-6276
- z/VM: DFSMS/VM Planning Guide, SC24-6277

- z/VM: DFSMS/VM Removable Media Services, SC24-6278
- z/VM: DFSMS/VM Storage Administration, SC24-6279

#### **Directory Maintenance Facility for z/VM**

- z/VM: Directory Maintenance Facility Commands Reference, SC24-6281
- z/VM: Directory Maintenance Facility Messages, GC24-6282
- z/VM: Directory Maintenance Facility Tailoring and Administration Guide, SC24-6283

#### **Open Systems Adapter**

- Open Systems Adapter-Express Customer's Guide and Reference (https://www.ibm.com/support/ pages/node/6019492), SA22-7935
- Open Systems Adapter-Express Integrated Console Controller User's Guide (https://www.ibm.com/ support/pages/node/6019810), SC27-9003
- Open Systems Adapter-Express Integrated Console Controller 3215 Support (https://www.ibm.com/ docs/en/SSLTBW\_2.1.0/com.ibm.zos.v2r1.ioa/ioa.htm), SA23-2247
- Open Systems Adapter/Support Facility on the Hardware Management Console (https://www.ibm.com/ docs/en/SSLTBW\_2.1.0/com.ibm.zos.v2r1.ioa/ioa.htm), SC14-7580

#### Performance Toolkit for z/VM

- z/VM: Performance Toolkit Guide, SC24-6302
- z/VM: Performance Toolkit Reference, SC24-6303

#### **RACF Security Server for z/VM**

- z/VM: RACF Security Server Auditor's Guide, SC24-6305
- z/VM: RACF Security Server Command Language Reference, SC24-6306
- z/VM: RACF Security Server Diagnosis Guide, GC24-6307
- z/VM: RACF Security Server General User's Guide, SC24-6308
- z/VM: RACF Security Server Macros and Interfaces, SC24-6309
- z/VM: RACF Security Server Messages and Codes, GC24-6310
- z/VM: RACF Security Server Security Administrator's Guide, SC24-6311
- z/VM: RACF Security Server System Programmer's Guide, SC24-6312
- z/VM: Security Server RACROUTE Macro Reference, SC24-6324

#### Remote Spooling Communications Subsystem Networking for z/VM

- z/VM: RSCS Networking Diagnosis, GC24-6316
- z/VM: RSCS Networking Exit Customization, SC24-6317
- z/VM: RSCS Networking Messages and Codes, GC24-6318
- z/VM: RSCS Networking Operation and Use, SC24-6319
- z/VM: RSCS Networking Planning and Configuration, SC24-6320

#### TCP/IP for z/VM

- z/VM: TCP/IP Diagnosis Guide, GC24-6328
- *z/VM: TCP/IP LDAP Administration Guide*, SC24-6329
- z/VM: TCP/IP Messages and Codes, GC24-6330

- z/VM: TCP/IP Planning and Customization, SC24-6331
- z/VM: TCP/IP Programmer's Reference, SC24-6332
- *z/VM: TCP/IP User's Guide*, SC24-6333

## **Prerequisite Products**

#### **Device Support Facilities**

• Device Support Facilities (ICKDSF): User's Guide and Reference (https://www.ibm.com/servers/ resourcelink/svc00100.nsf/pages/zosv2r5gc350033/\$file/ickug00\_v2r5.pdf), GC35-0033

#### **Environmental Record Editing and Printing Program**

- Environmental Record Editing and Printing Program (EREP): Reference (https://www.ibm.com/servers/ resourcelink/svc00100.nsf/pages/zosv2r5gc350152/\$file/ifc2000\_v2r5.pdf), GC35-0152
- Environmental Record Editing and Printing Program (EREP): User's Guide (https://www.ibm.com/ servers/resourcelink/svc00100.nsf/pages/zosv2r5gc350151/\$file/ifc1000\_v2r5.pdf), GC35-0151

### **Related Products**

#### z/0S

- <u>Common Programming Interface Communications Reference (https://publibfp.dhe.ibm.com/epubs/pdf/</u> c2643999.pdf), SC26-4399
- z/OS and z/VM: Hardware Configuration Definition Messages (https://www.ibm.com/servers/ resourcelink/svc00100.nsf/pages/zosv2r5sc342668/\$file/cbdm100\_v2r5.pdf), SC34-2668
- z/OS and z/VM: Hardware Configuration Manager User's Guide (https://www.ibm.com/servers/ resourcelink/svc00100.nsf/pages/zosv2r5sc342670/\$file/eequ100\_v2r5.pdf), SC34-2670
- <u>z/OS: Network Job Entry (NJE) Formats and Protocols (https://www.ibm.com/servers/resourcelink/</u> svc00100.nsf/pages/zosv2r5sa320988/\$file/hasa600\_v2r5.pdf), SA32-0988
- z/OS: IBM Tivoli Directory Server Plug-in Reference for z/OS (https://www.ibm.com/servers/ resourcelink/svc00100.nsf/pages/zosv2r5sa760169/\$file/glpa300\_v2r5.pdf), SA76-0169
- z/OS: Language Environment Concepts Guide (https://www.ibm.com/servers/resourcelink/ svc00100.nsf/pages/zosv2r5sa380687/\$file/ceea800\_v2r5.pdf), SA38-0687
- z/OS: Language Environment Debugging Guide (https://www.ibm.com/servers/resourcelink/ svc00100.nsf/pages/zosv2r5ga320908/\$file/ceea100\_v2r5.pdf), GA32-0908
- z/OS: Language Environment Programming Guide (https://www.ibm.com/servers/resourcelink/ svc00100.nsf/pages/zosv2r5sa380682/\$file/ceea200\_v2r5.pdf), SA38-0682
- z/OS: Language Environment Programming Reference (https://www.ibm.com/servers/resourcelink/ svc00100.nsf/pages/zosv2r5sa380683/\$file/ceea300\_v2r5.pdf), SA38-0683
- z/OS: Language Environment Runtime Messages (https://www.ibm.com/servers/resourcelink/ svc00100.nsf/pages/zosv2r5sa380686/\$file/ceea900\_v2r5.pdf), SA38-0686
- z/OS: Language Environment Writing Interlanguage Communication Applications (https:// www.ibm.com/servers/resourcelink/svc00100.nsf/pages/zosv2r5sa380684/\$file/ceea400\_v2r5.pdf), SA38-0684
- z/OS: MVS Program Management Advanced Facilities (https://www.ibm.com/servers/resourcelink/ svc00100.nsf/pages/zosv2r5sa231392/\$file/ieab200\_v2r5.pdf), SA23-1392
- z/OS: MVS Program Management User's Guide and Reference (https://www.ibm.com/servers/ resourcelink/svc00100.nsf/pages/zosv2r5sa231393/\$file/ieab100\_v2r5.pdf), SA23-1393

### XL C++ for z/VM

- XL C/C++ for z/VM: Runtime Library Reference, SC09-7624
- XL C/C++ for z/VM: User's Guide, SC09-7625

454 z/VM: 7.3 Security Server RACROUTE Macro Reference

## Index

### A

ACEE data area changing <u>255</u> creating with RACROUTE REQUEST=VERIFY macro <u>162</u>

#### С

coding macros <u>3</u> combination field definitions format of <u>295</u> combination field definitions (RACF database) definition <u>295</u> connect template contents of <u>315</u> continuation coding example <u>5</u> continuation lines <u>5</u> control from external security manager to RACROUTE support code through BALR <u>339</u>

#### D

data areas TSRV <u>442</u> data set template contents of <u>317</u> database profiles, storage requirements <u>295</u>

### E

example of continuation coding <u>5</u> External Security Manager (ESM) non-RACF 337

#### F

FACILITY class activating <u>13</u> creating the ICHCONN profile <u>12</u> fields character <u>295</u> date <u>294</u> integer <u>295</u> time <u>295</u> FRACHECK macro chart of parameters by release <u>210</u> description <u>208</u> list form <u>211</u> used to check a user's authorization to a resource 208

#### G

general resource

general resource (continued) fields in the profile 322 general template contents of 322 General-Use Mappings for RACROUTE 347 group template for database 298 group profile description of the fields 298 group template contents 298

### I

ICHCONN profile in the FACILITY class creating <u>12</u> ICHRFX02 exit routine reason codes <u>124</u>, <u>125</u>, <u>211</u> Initializing modules RPIATGCS <u>337</u> RPIUCMS <u>337</u>

#### L

Limited function RACROUTE macro on z/VM <u>267</u> list parameter passed to RACROUTE REQUEST=TOKENMAP routine <u>442</u> passed to RACROUTE REQUEST=TOKENXTR routine <u>442</u>

#### Μ

macro forms what they mean 1 macros description (on z/VM prior to Release 1.9) 267 list of 7 RACDEF macro 214 RACHECK macro 234 **RACINIT** macro 249 **RACLIST Macro 261 RACROUTE macro 8** RACROUTE macro on z/OS 273 RACROUTE macro on z/VM 267 RACROUTE REQUEST=AUDIT 27 RACROUTE REQUEST=AUTH macro 35 RACROUTE REQUEST=DEFINE macro 55 RACROUTE REQUEST=DIRAUTH 86 RACROUTE REQUEST=EXTRACT macro 92 RACROUTE REQUEST=FASTAUTH 121 RACROUTE REQUEST=LIST Macro 128 RACROUTE REQUEST=STAT 141, 143

macros (continued) RACROUTE REQUEST=STAT macro 138 RACROUTE REQUEST=TOKENBLD macro 144 RACROUTE REQUEST=TOKENMAP macro 153 RACROUTE REQUEST=TOKENXTR 158 RACROUTE REQUEST=VERIFY macro 162 RACROUTE REQUEST=VERIFYX macro 185 RACSTAT 276 RACSTAT macro 273 RACXTRT macro 277 that invoke RACF 7

#### Ρ

parameter list passed to RACROUTE REQUEST= **TOKENMAP** routine 442 TOKENXTR routine 442 postprocessing exit routines FRACHECK macro reason codes 211 RACROUTE REQUEST=FASTAUTH macro reason codes 124, 125 profile contents of a data set profile on MVS 317 contents of a general resource profile 322 contents of a group profile 298 contents of a user profile 301 profile (RACF database) repeat groups 294 profile checking 50, 53, 247

#### R

RACDFF macro chart of parameters by release 224 description 214 example 227, 228 execute form 231 list form 228 return codes 225 standard form 214 syntax 214, 231 used to define, modify, or delete resource profiles 214 RACF system macros 7, 207 **RACF** database general template 322 group template 298 reserved templates 335 user template 301 RACF database, restructured connect template 315 **RACF** macros coding 3 FRACHECK macro 208 list of 207 RACSYNC macro on z/VM syntax 204 sample 4 that invoke RACF 207 **RACF** system macros forms of the macro 1

**RACHECK** macro chart of parameters by release 242 description 234 example 243 execute form 247 list form 245 profile checking 247 return codes 242 standard form 235 syntax 235, 245, 247 used to provide authorization checking 234 **RACINIT** macro chart of parameters by release 254 description 249 example 133, 134, 256, 257, 264, 265 execute form 259 list form 257 return codes 255 standard form 249 syntax 249 used to provide user identification and verification 249 **RACLIST** macro chart of parameters by release 263 description 261 example 264 execute form 266 list form 265 return codes 263 standard form 261 syntax 261 used to build in-storage profiles 261 RACROUTE sample program for shared user IDs 345 RACROUTE Interface on z/VM to non-RACF ESM 337 **RACROUTE** macro chart of parameters by RACROUTE keywords 9 chart of RACROUTE keywords by parameters 9 description 8 description (on z/OS prior to Release 1.9) 273 examples 22 execute form 24 list form 23 modify form 26 return codes 20 return codes - z/VM only 21 standard form 16 syntax 16 used to invoke SAF 8 **RACROUTE** parameter list ICHSAFP 341 RACROUTE REQUEST= TOKENMAP macro 442 routine 442 TOKENXTR macro 442 routine 442 RACROUTE REQUEST=AUDIT macro description 27 execute form 33 list form 32 modify form 34

return codes 30

RACROUTE REQUEST=AUDIT macro (continued) standard form 28 syntax 28, 32-34 RACROUTE REQUEST=AUTH macro description 35 execute form 50 list form 47 modify form 53 profile checking 50, 53 return codes 44 return codes (CDT-default) 47 standard form 35 syntax 35, 47, 50, 53 used to provide authorization checking 35 RACROUTE REQUEST=DEFINE macro description 55 example 73, 74 execute form 78 list form 74 modify form 82 standard form 56 syntax 56, 78, 82 used to define, modify, or delete resource profiles 55 RACROUTE REQUEST=DIRAUTH macro examples 89 execute form 90 list form 89 modify form 91 return codes 88 standard form 86 syntax 86, 89-91 RACROUTE REQUEST=DIRAUTH Macro description 86 used to 86 RACROUTE REQUEST=EXTRACT macro description 92 example 109, 110, 112 execute form 116 list form 113 modify form 118 return codes 106 standard form 93 syntax 93, 113, 116, 118 used to retrieve fields from user profile 92 RACROUTE REQUEST=FASTAUTH macro description 121 execute form 126 list form 125 used to check a user's authorization to a resource 121 RACROUTE REQUEST=LIST macro description 128 example 133 execute form 135 list form 134 modify form 137 return codes 132 standard form 128 syntax 128 used to build in-storage profiles 128 RACROUTE REQUEST=STAT return codes 140 RACROUTE REQUEST=STAT macro description 138 execute form 141

RACROUTE REQUEST=STAT macro (continued) list form 141 modify form 143 used to determine if RACF is active 138 RACROUTE REQUEST=TOKENBLD macro description 144 example 148 execute form 150 list form 148 modify form 152 return codes 147 standard form 144 syntax 144 used to build a UTOKEN 144 RACROUTE REQUEST=TOKENMAP macro description 153 examples 155 execute form 156 list form 155 modify form 157 return codes 155 standard form 153 syntax 153, 155–157 used to access token fields 153 RACROUTE REQUEST=TOKENXTR macro description 158 examples 160 execute form 161 list form 160 modify form 162 return codes 159 standard form 158 syntax 158, 160–162 used to extract a token 158 RACROUTE REQUEST=VERIFY macro description 162 example 176 execute form 179 list form 176 modify form 182 return codes 173 standard form 163 syntax 163, 176, 179, 182 used to provide user identification and verification 162 RACROUTE REQUEST=VERIFYX macro description 185 example 196 execute form 199 list form 196 modify form 201 return codes 193 standard form 185 syntax 185, 196, 199, 201 used to build a UTOKEN 185 **RACROUTE** requests authorizing virtual machines to issue RACROUTE reauests 12 controlling use by virtual machines on z/VM 12 **RACSTAT** macro chart of parameters by release 274 description 273 execute form 276 list form 275 used to determine if RACF is active 273

RACSYNC macro on z/VM accesses returned parameter lists and loads registers 204 description of 204 syntax 204 **RACXTRT** macro chart of parameters by release 286 description 277 execute form 290 list form 288 return codes 286 standard form 277 syntax 277, 288, 290 used to retrieve fields from user profile 277 reason codes from ICHRFX02 exit routine 124, 125, 211 repeat groups (RACF database) 294 requests passed to RACROUTE REQUEST= TOKENMAP routine 442 TOKENXTR routine 442 resowner field, DFP 96 return codes from FRACHECK macro 211 from RACDEF macro 225 from RACHECK macro 242 from RACINIT macro 255 from RACLIST macro 263 from RACROUTE macro 20 from RACROUTE macro on z/VM 21, 270 from RACROUTE REQUEST=AUTH macro 44 from RACROUTE REQUEST=AUTH macro (CDT-related) 47 from RACROUTE REQUEST=DEFINE macro 70 from RACROUTE REQUEST=DIRAUTH macro 87 from RACROUTE REQUEST=EXTRACT macro 106 from RACROUTE REQUEST=FASTAUTH macro 124 from RACROUTE REQUEST=LIST macro 131 from RACROUTE REQUEST=STAT 140 from RACROUTE REQUEST=TOKENBLD macro 147 from RACROUTE REQUEST=TOKENMAP macro 155 from RACROUTE REQUEST=TOKENXTR macro 159 from RACROUTE REQUEST=VERIFYX macro 193 from RACXTRT macro 286 from SAF 20 unique to z/VM 21 routines RACROUTE REQUEST= TOKENMAP 442 **TOKENXTR 442** RPIATGCS requirements for providing 338 **RPIGCS LOADLIB** requirements for providing 338 RPIUCMS requirements for providing 337

#### S

SAF return codes <u>20</u> sample RACROUTE program for shared user IDs <u>345</u> STOKEN values overridden by UTOKEN <u>144</u>, <u>185</u> storage requirements, profiles  $\frac{295}{295}$ system macros what the forms mean  $\underline{1}$ 

#### Т

```
templates

connect <u>315</u>

data set <u>317</u>

general <u>322</u>

group <u>298</u>

reserved <u>335</u>

user <u>301</u>

templates (RACF database)

combination field definitions <u>295</u>

format of field definitions <u>293</u>

repeat groups <u>294</u>

TSRV data area 442
```

#### U

unit of work security information propagated from use session <u>162</u> user identification and verification using RACROUTE REQUEST=VERIFY macro <u>162</u> user profile description of the fields <u>301</u> user template contents of <u>301</u> UTOKEN building <u>144</u>, <u>185</u>



Product Number: 5741-A09

Printed in USA

SC24-6324-73

