

z/VM 6.4: Preparation & Use

June 25, 2017 Version 13

Bill Bitner z/VM Dev Lab Client Focus & Care bitnerb@us.ibm.com



© 2016, 2017 IBM Corporation

Trademarks

The following are trademarks of the International Business Machines Corporation in the United States and/or other countries.

BladeCenter* DB2* DS6000* DS8000* ECKD	FICON* GDPS* HiperSockets HyperSwap IBM z13*	OMEGAMON* Performance Toolkit for VM Power* PowerVM PR/SM	RACF* Storwize* System Storage* System x* System z*	System z9* System z10* Tivoli* zEnterprise* z/OS*	zSecure z/VM* z Systems*
* Pogistarad tradomarka	of IRM Corporation		Oyotoni 2		

* Registered trademarks of IBM Corporation

The following are trademarks or registered trademarks of other companies.

Adobe, the Adobe logo, PostScript, and the PostScript logo are either registered trademarks or trademarks of Adobe Systems Incorporated in the United States, and/or other countries.

Cell Broadband Engine is a trademark of Sony Computer Entertainment, Inc. in the United States, other countries, or both and is used under license therefrom.

Intel, Intel logo, Intel Inside, Intel Inside logo, Intel Centrino, Intel Centrino logo, Celeron, Intel Xeon, Intel SpeedStep, Itanium, and Pentium are trademarks or registered trademarks of Intel Corporation or its subsidiaries in the United States and other countries.

IT Infrastructure Library is a registered trademark of the Central Computer and Telecommunications Agency which is now part of the Office of Government Commerce.

ITIL is a registered trademark, and a registered community trademark of the Office of Government Commerce, and is registered in the U.S. Patent and Trademark Office.

Java and all Java based trademarks and logos are trademarks or registered trademarks of Oracle and/or its affiliates.

Linear Tape-Open, LTO, the LTO Logo, Ultrium, and the Ultrium logo are trademarks of HP, IBM Corp. and Quantum in the U.S. and

Linux is a registered trademark of Linus Torvalds in the United States, other countries, or both.

Microsoft, Windows, Windows NT, and the Windows logo are trademarks of Microsoft Corporation in the United States, other countries, or both.

OpenStack is a trademark of OpenStack LLC. The OpenStack trademark policy is available on the OpenStack website.

TEALEAF is a registered trademark of Tealeaf, an IBM Company.

Windows Server and the Windows logo are trademarks of the Microsoft group of countries.

Worklight is a trademark or registered trademark of Worklight, an IBM Company.

UNIX is a registered trademark of The Open Group in the United States and other countries.

* Other product and service names might be trademarks of IBM or other companies.

Notes:

Performance is in Internal Throughput Rate (ITR) ratio based on measurements and projections using standard IBM benchmarks in a controlled environment. The actual throughput that any user will experience will vary depending upon considerations such as the amount of multiprogramming in the user's job stream, the I/O configuration, the storage configuration, and the workload processed. Therefore, no assurance can be given that an individual user will achieve throughput improvements equivalent to the performance ratios stated here.

IBM hardware products are manufactured from new parts, or new and serviceable used parts. Regardless, our warranty terms apply.

All customer examples cited or described in this presentation are presented as illustrations of the manner in which some customers have used IBM products and the results they may have achieved. Actual environmental costs and performance characteristics will vary depending on individual customer configurations and conditions.

This publication was produced in the United States. IBM may not offer the products, services or features discussed in this document in other countries, and the information may be subject to change without notice. Consult your local IBM business contact for information on the product or services available in your area.

All statements regarding IBM's future direction and intent are subject to change or withdrawal without notice, and represent goals and objectives only.

Information about non-IBM products is obtained from the manufacturers of those products or their published announcements. IBM has not tested those products and cannot confirm the performance, compatibility, or any other claims related to non-IBM products. Questions on the capabilities of non-IBM products should be addressed to the suppliers of those products.

Prices subject to change without notice. Contact your IBM representative or Business Partner for the most current pricing in your geography.

This information provides only general descriptions of the types and portions of workloads that are eligible for execution on Specialty Engines (e.g., zIIPs, zAAPs, and IFLs) ("SEs"). IBM authorizes customers to use IBM SE only to execute the processing of Eligible Workloads of specific Programs expressly authorized by IBM as specified in the "Authorized Use Table for IBM Machines" provided at www.ibm.com/systems/support/machine_warranties/machine_code/aut.html ("AUT"). No other workload processing is authorized for execution on an SE. IBM offers SE at a lower price than General Processors/Central Processors because customers are authorized to use SEs only to process certain types and/or amounts of workloads as specified by IBM in the AUT.

Notice Regarding Specialty Engines (e.g., zIIPs, zAAPs and IFLs):

Any information contained in this document regarding Specialty Engines ("SEs") and SE eligible workloads provides only general descriptions of the types and portions of workloads that are eligible for execution on Specialty Engines (e.g., zIIPs, zAAPs, and IFLs). IBM authorizes customers to use IBM SE only to execute the processing of Eligible Workloads of specific Programs expressly authorized by IBM as specified in the "Authorized Use Table for IBM Machines" provided at

www.ibm.com/systems/support/machine_warranties/machine_code/aut.html ("AUT").

No other workload processing is authorized for execution on an SE.

IBM offers SEs at a lower price than General Processors/Central Processors because customers are authorized to use SEs only to process certain types and/or amounts of workloads as specified by IBM in the AUT.



Abstract

z/VM 6.4 was generally available on November 11, 2016 and brought a lot of new capability to the z/VM environment. This presentation reviews some of the key changes in the release. First we'll look at your existing system and discuss what will be different when you go to z/VM 6.4. Next we'll look at what you should change prior to IPLing z/VM 6.4, things like expanded storage or changes for HyperPAV paging. We'll wrap things up with a discussion of how you exploit some of the new features after you are running z/VM 6.4.



Agenda

- z/VM 6.4 Release Notes
- Things you need to look at or do while on older system for a smooth transition and to avoid problems
- Things to do as you bring up z/VM 6.4
- Things you need to look at to get the most out of z/VM 6.4 after it is up and running



Release Status and Information



z/VM Release Status Summary

z/VM Level	GA	End of Service	End of Marketing	Minimum Processor Level	Maximum Processor Level	Security Level
6.4	11/2016			IBM System z196 & z114 [®]	-	Statement of Direction
6.3	7/2013	12/2017 ^[1]	11/2016	IBM System z10 [®]	-	EAL 4+ OSPP-LS
6.2	12/2011	6/2017 ^[2]	7/2013	IBM System z10 [®]	z13	-
5.4	9/2008	12/2017 ^[3]	3/2012	IBM eServer zSeries 800& 900	zEC12	-

Announced February 3, 2015
Announced February 2, 2016
Announced August 2, 2016



z/VM 6.4

- General Availability November 11, 2016
- A release born from customer feedback

Survey: V Excellent: V Fair: Poor:

- Key components:
 - Enhanced technology for improved scaling and total cost of ownership
 - Increased system programmer and management capabilities
- New Architecture Level Set (ALS) of z196 and higher



z/VM 6.4 Supported Hardware

- Following z Systems servers:
 - -z13
 - -z13s
 - -LinuxONE Emperor
 - -LinuxONE Rockhopper
 - -IBM zEnterprise EC12
 - –IBM zEnterprise BC12
 - -IBM zEnterprise 196
 - -IBM zEnterprise 114
- Electronic and DVD install
 No tapes



Upgrade In Place

- Enables a smoother upgrade of existing z/VM 6.2 and z/VM 6.3 systems to z/VM 6.4, especially in a Single System Image (SSI) environment, and avoids a full and fresh install
- Includes Processes to:
 - Apply vendor and customer modifications
 - -Back out upgrade changes
- Requires appropriate service on the old z/VM level
- See the Install Guide for the complete list of pre-requisites
- Unlike z/VM 6.3, z/VM 6.4 requires TCP/IP machine to be shutdown at one point, so will need alternate method to get to z/VM
- See Live Virtual Class for session on Upgrade in Place May 31st, 2017 – <u>http://www.vm.ibm.com/education/lvc/</u>



Fresh Install Considerations

- Supports 3390 mod-27 DASD (32760 cylinders)
- Default location for components is now SFS instead of minidisks
 - -Minimizes future disruption for increasing minidisks
 - -Can select to use minidisks instead
 - -Different component names (e.g. dirmsfs instead of dirm)
- Installing to almost full pack minidisks (n-1 cylinders) not possible

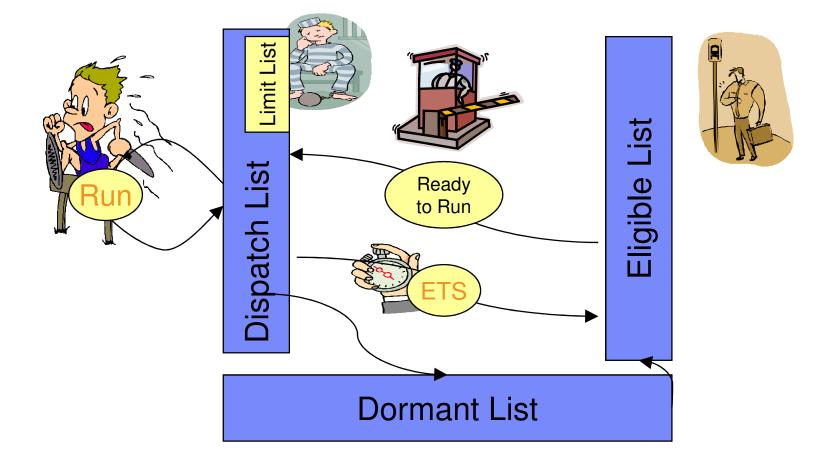
 3390 mod-3 minimum install size changed to 3339 cylinders from 3338
 3390 mod-9 minimum install size changed to 10017 cylinders from 10016
 IBM may be able to change mod-9 back to 10016 at a later time.

Expanded Storage

- z/VM 6.4 fulfills Statement of Direction to drop support for all use of Expanded Storage
- Convert any expanded storage to central storage (real memory) when bringing up z/VM 6.4 or 6.3
- The memory management changes made in z/VM 6.3 made expanded storage obsolete



Scheduler Lists





Eligible List

- z/VM 6.4 no longer places virtual machines into the eligible list. The eligible list is still defined and is displayed in various commands.
 - In the past, the wrong virtual machines went into the eligible list for too long
 - No longer need to worry about SET SRM STORBUF and LDUBUF settings
 - Need to ensure that you have sufficient system resources to avoid thrashing scenarios
- Check to see if you have had eligible lists forming in a case where they were needed.
 - Performance Toolkit SCHEDLOG report can show this
 - If you have had these scenarios, contact IBM to discuss options
- The QUICKDSP option on a virtual machine was used in past to ensure critical virtual machines always bypassed the eligible list.
 - Current recommendation is to not remove this option from machines where it is currently set.



Scheduler Changes

- z/VM 6.4 improves the accuracy in the distribution of processor power
 - Existing problem where surplus 'share' is not distributed appropriately has been addressed
- The algorithms were changed to help accommodate this fix resulting in share values being normalized differently
 - All virtual machines factored into the normalization, not just virtual machines in the dispatch and eligible lists.



Surplus Share Distribution: Background

- Shares are relative to other users that want to run (in dispatch and eligible lists)
- Example:
 - Four compute-bound virtual machines on a real 1-way:
 - LINUX01 Relative 100 = 17%
 - LINUX02 Relative 100 = 17%
 - LINUX03 Relative 200 = 33%
 - LINUX04 Relative 200 = 33%
 - Total Shares = 600
 - What happens if LINUX04 wants to use only 3%?



z/VM

Excess Share Distribution Problem

			z/VM 6.4	Prior
			Correct	Problem
User ID	Share	Normalize	Distribution	Scenario
LINUX01	100	17%	24.5%	17%
LINUX02	100	17%	24.5%	17%
LINUX03	200	33%	48%	63 %
LINUX04	200	33%	3%	3%



Normalization Change

- z/VM 6.3 and earlier normalization
 - z/VM kept accumulated share values for virtual machines in the dispatch and eligible lists; one for absolute shares and one for relative shares
 - For absolute share:
 - If sum of absolute shares of virtual machines > 99%, prorate to 99%
 - Else absolute share \rightarrow normalized share
 - For relative share:
 - Determine what is left over from absolute shares (always at least 1%)

normalized share = $(100 - \sum absolute_share_disp_list) \times \frac{relative_share}{\sum relative_share_disp_list}$

In z/VM 6.4 the sums include all users, not just those in the dispatch and eligible lists

```
- Watch for systems where:
```

```
\label{eq:list_share_share_disp_list} \ensuremath{\Sigma}\ensuremath{relative\_share\_disp_list}
```

In all releases, this is done for each processor type in all releases



Security Changes

- z/VM SSL Server
 - Default in z/VM 6.4 is TLS 1.2, with TLS 1.0 disabled
- System Config file
 - Passwords_on_cmds feature now defaults to "No"
- Logon error message
 - If an incorrect password is given for a valid userid, the error message no longer indicates that the userid was valid
 - If invalid userid is entered without password, we still prompt for password
 - -Meant to prevent phishing

HCPLGA050E LOGON unsuccessful - incorrect userid and/or password



TCP/IP IPWIZARD Utility

- Need to circumvent a problem before running IPWIZARD on a newly-installed z/VM 6.4 system
 - -TCPIP DATA file needs to be created
- See <u>http://www.vm.ibm.com/related/tcpip/tcpipwiz.html</u> for details

Using FlashSystems for z/VM system volumes

- Prior to z/VM 6.4, you needed a San Volume Controller (SVC) to use FlashSystems for z/VM volumes
 - Could be connected to Linux guests without the SVC
- New device attribute (driver) for **EDEVICE** statement or **SET EDEVICE** command
- System configuration file:

EDEVICE edev TYPE FBA ATTRIBUTES FLASH FCP_DEVICE rdev WWPN wwpn LUN lun



New Query Info for Disk Devices

- Extended Information on QUERY commands
 - Query EDEV nnnn details added LUN serial number
 - Query DASD nnnn details added serial number

Query edev 1111 details EDEV 1111 TYPE FBA ATTRIBUTES 2105 VENDOR: IBM PRODUCT: 2105F20 REVISION: .293 BLOCKSIZE: 512 NUMBER OF BLOCKS: 390656 PATHS: FCP_DEV: B908 WWPN: 5005076300CD04DA LUN: 51440000000000 CONNECTION TYPE: POINT_TO_POINT STATUS: ONLINE EQID: ABCDEFGH SERIAL NUMBER: 2146561344562



New Query Info for Disk Devices

- Extended Information on QUERY EDEVICE
 - New inquiry option to provide data from the device: Standard Inquiry Info and Vital Product Data

```
q edev 111 inquiry
- Begin - EDEV 0111 - Standard Inquiry Page -
00000532 9F101002 49424D20 20202020 32313037 39303020 20202020 20202020
2E323034 37353034 31393131 34303020 20202020 20202020 00600DA0 0A000300
00080000
- End - EDEV 0111 - Standard Inquiry Page -
q edev 111 inquiry page 83
- Begin - EDEV 0111 - Vital Product Data Page 83 -
00830024 01030010 60050763 03FFC09C 00000000 00001400 01140004 00000032
01150004 00000000
- End - EDEV 0111 - Vital Product Data Page 83 -
```



Additional Information on DASD

- For ECKD disks get Read Device Characteristics (RDC) and Read Configuration Data (RCD)
 - QUERY DASD with CHARACTERISTICS option



IOEXPLOR Exec – FCP Example

Used to format new output.

_052a62e2052a-0000002a-00002c
000b/00h
IBM
FlashSystem-9840
_ 1217
SAM-3 (no version)
FC-PH-3 (no version)
FC-AL-2 (no version)
FCP-3 (no version)
SPC-3 (no version)
SBC-2 (no version) (cont'd)
-



Device Identification	
Cluster Identification	052a62e2052a
IO Group	0000
Vdisk Number	002a
LUN Identification	00002c
	005076
Cluster Alias	12A62E2052A
Slot Number	0C
Channel Number	01
Device Characteristics	
Device class code	21
Unit type	11
Bytes per track	56832
Bytes per cylinder	397824
Bytes per block	512
Device size	2097152 blocks
-End: Characteristics Data for device 7FFF	
Ready; T=0.01/0.01 21:20:09	



IOEXPLOR 19E CHAR		
-Begin: Characteristics Data for device 19E		
I/O Device Information		
Device type-model	2107-900	
Device manufacturer	IBM	
Serial number (plant-seq#)	75-Y5811	
Logical Volume Number	1040	
Control Unit Information		
Device type-model	2107-932	
Serial number (plant-seq#)	75-Y5811	
Logical Subsystem Number	10	
Additional Device Information		
Device manufacturer	IBM	
Device type-model	2107-932	
Serial number (plant-seq#)	75-Y5810	
Logical Subsystem Number	10	
Additional Device Information		
Device manufacturer	IBM	
Device type-model	2107-900	
Serial number (plant-seq#)	75-Y5811	
Logical Subsystem Number	10	(cont'd)

IBM z Systems



General NEQ		
Interface id	0230	
Missing Interrupt Timer Interval	30 seconds	
Secondary Missing Interrupt Timer Interval	0 seconds	
Controller System Adapter ID (SAID)	0230	
Logical paths supported	61952	
Device		
Host CU type-model	2107-E8	
Device type-model		
Storage Directory Facilities		
VM non-full pack minidisk	Yes	
MIDAW Capability supported	No	
Parallel Access Vol. state	HyperPAV Enabled	
XRC Functions		
Peer-to-Peer Remote Copy		
Striping and Compaction	Supported	
Locate Record Erase	Supported	
Cache Fast Write	Supported	
Multi-Path Lock	Supported	
Track Cache	Supported	(cont'd)



DASD Fast Write	Supported
24 Byte Compatibility sense	Yes
Device class code	
Device type code	
Primary cylinders	500
Tracks per cylinder	15
Number of Sectors	224
Track length	58786
HA + R0 length	1428
Capacity formula	2
Capacity factors F1-F6	34 19 9 6 116 6
MDR Record ID	24
OBR Record ID	24
Storage director Type	1F
Read Trackset length	2
Max Record zero length	57326 (cont'd)

IBM z Systems



Storage Class	
Data Encrypted device	No
Solid State drive	No
Enterprise Disk	No
SATA Disk	No
Flash Storage	No
Tiered Storage Pool	No
Track Set Size	
Concurrent Copy Lower	0F
Concurrent Copy Upper	7F
Generic Device / CU functions	
Mirrored Device	No
RAID Device	Yes
Transparent subsystem cache	No
Split CE/DE	
Device capable of Mirroring	
XRC Device Management enabled	
RVA Snapshot supported	
Real Control Unit code	00
Real Device Code	3C
-End: Characteristics Data for device 19E	



FCP Problem Determination

- New CP Command EXPLORE FCP allows for testing
 - ADD: adds FCP subchannel and WWPN to list of devices to be tested
 - (can also **REMOVE**)
 - START: activates FCP subchannels and opens WWPN ports in list of SCSI devices to be tested
 - (can also **STOP**)
 - QUERY: displays the FCP subchannels and WWPN ports in the list of SCSI devices to be tested and their current activation status



Performance Toolkit

- Performance Toolkit for z/VM now runs in a z/CMS virtual machine
 - Allows exploitation of
 - · more memory for processing large amounts of data
 - z/Architecture instructions for performance benefits
- Ensure virtual machines that utilize Performance Toolkit can run in z/CMS
 - z/CMS and XC mode virtual machines are incompatible
 - No exploitation of z/VM data spaces
 - SFS dircontrol file directories



2 TB Real Memory Support

- z/VM 6.4 increases supported real memory from 1 TB to 2 TB
- Virtual machine limit remains at 1TB
- If exploiting, ensure
 - Sufficient dump space
 - Sufficient paging space
- Even if not increasing memory used, a good time to double check space guidelines

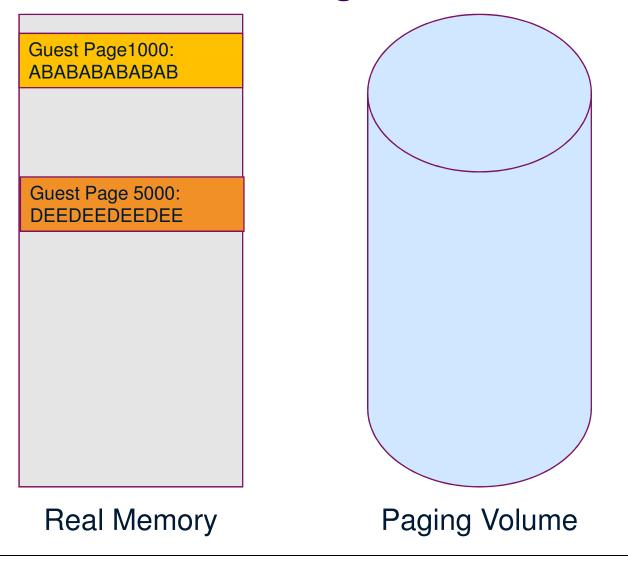


Guest Large Page

- z/VM 6.4 adds guest support for Enhanced DAT, providing 1 MB pages for guest.
 - Continue to be managed as 4 KB pages at the z/VM host level
 - Reduces memory requirements for guest
- To use this from Linux:
 - Build a kernel containing large page exploitation (this is the default build)
 - Add hugepages=<n> kernel parameter (number of large pages to be allocated at boot time)
 - If desired, set sysctl variable to enable allocating large pages from moveable memory



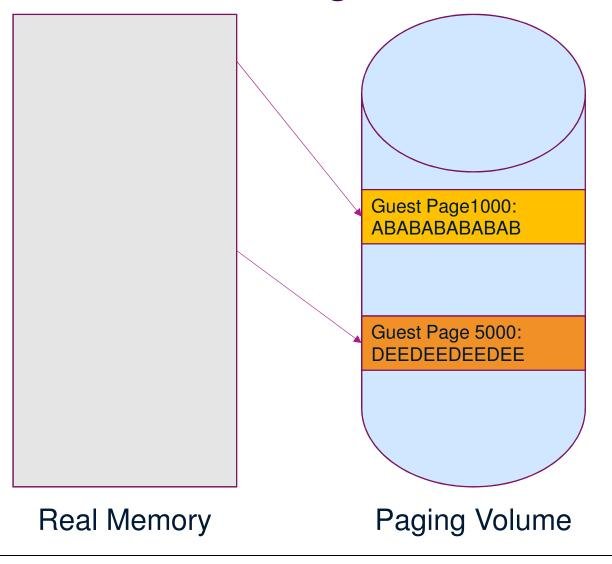
KEEPSLOT - Background



z/VM determines it needs to page out Guest Pages 1000 and 5000



KEEPSLOT - Background

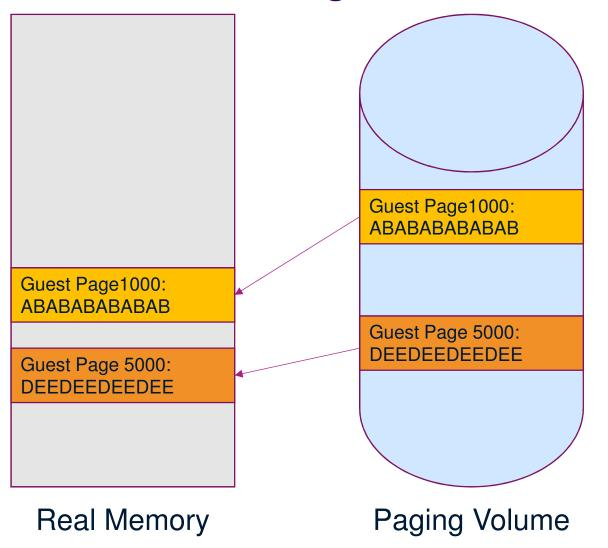


z/VM will select slots on a paging volume and write out the page.

(Actually it writes out a "set" of pages with this I/O).



KEEPSLOT - Background

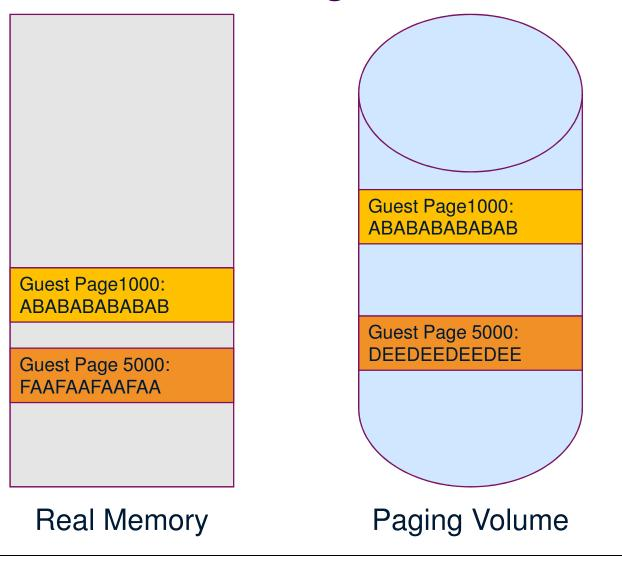


At some future time, the guest may reference the page that was paged out and z/VM page it back into real memory. But we leave the page in the disk slot as well.

This means we actually have two copies of the guest pages at this time.



KEEPSLOT - Background

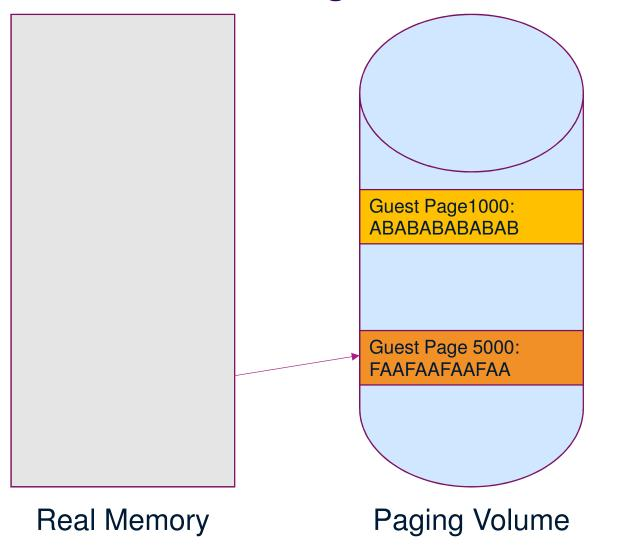


Over time, lets assume that Page 5000 is changed.

Now the copy on disk doesn't match what's in memory.



KEEPSLOT - Background



When we have to steal frames again, we do not need to write out page 1000 because that has not change.

Page 5000 will be re-written because it changed since it was paged in.



KEEPSLOT

- z/VM does not remove guest pages from disk when they are paged in ("keeps the slots")
 Avoids the need to re-write pages that have not changed
- Downside this can result in larger paging space requirements

 Especially after z/VM 6.3, where early writes were introduced

- z/VM 6.4 introduces a new AGELIST option to disable this
 - For environments where the overcommit level is low and large amounts of real memory are being used, you will want to consider disabling early writes and keeping disk slots
 - Command

SET AGELIST EARLYWRITES NO KEEPSLOT NO

• System configuration file:

STORAGE AGELIST EARLYWRITES NO KEEPSLOT NO



Paging Use of HyperPAV

- Applies to paging I/O to ECKD volumes on storage servers that support HyperPAV
 - Allows a pool of alias volumes to be associated with base volumes, allowing z/VM to start more than one I/O at a time.
- On existing systems check for queuing on z/VM paging volumes
 - Performance Toolkit FCX109 DEVICE CPOWN report
 - Page queues not reflected on the FCX108 DEVICE report
- On existing systems check for impact to virtual machines of queuing
 - Performance Toolkit FCX114 User State Sampling report shows page wait in %PGW and %PGA columns
- Set up HyperPAV paging
 - Recommend enabling via command and if no surprises, update system configuration file
 - Command: SET PAGING ALIAS ON
 - Configuration file: FEATURES ENABLE PAGING_ALIAS
 - Can also be controlled at control unit level



Paging Use of HyperPAV

- Recommend using a single logical control unit (LCU) for paging and other z/VM system volumes
- If you mix user volumes and paging volumes that exploit HyperPAV in the same LCU there can be contention
- Controls added to help influence bias for alias use between minidisk and paging usage – Configuration file:

CU HYPERPAV ssid ALIAS MDISK_SHARE nnnnn PAGING_SHARE nnnnn

- Command: SET CU ALIAS MDISK_SHARE nnnnn PAGING_SHARE nnnnn ssid
- Exploitation of HyperPAV makes use of larger paging volumes more feasible
- Still recommend having at least as many paging volumes as you have logical processors for the z/VM system

Paging Use of High Performance FICON (zHPF)

- z/VM 6.4 introduced use of zHPF, transport mode, for z/VM system I/O (paging) for ECKD devices on storage servers that support zHPF
- Set up paging with zHPF
 - Recommend enabling via command and if no surprises, update system configuration file
 - Command: SET PAGING HPF ON
 - Configuration file: FEATURES ENABLE PAGING_HPF

Dynamic SMT

- z/VM 6.4 allows one to dynamically change the number of active threads per core when SMT has been enabled in the system configuration file.
- Requires z13, z13s, LinuxONE Emperor or LinuxONE Rockhopper
- Decide if more than 32 cores are required, if so cannot use SMT even with one active thread per core
- System configuration file statement enables SMT-1 (1 thread per core)

MULTITHREADING ENABLE TYPE ALL 1

• Once z/VM has started, toggle between 1 and 2 threads via CP command:

SET MT TYPE ALL 2

– May take a few seconds to transition.



Dynamic SMT

 With SMT-1, the real processor addresses will all be even, skipping the 2nd processor that would be shown with SMT-2

- SMT-1

Query processor PROCESSOR 00 MASTER IFL PROCESSOR 02 ALTERNATE IFL PROCESSOR 04 ALTERNATE IFL

– SMT-2

Query processor PROCESSOR 00 MASTER IFL PROCESSOR 01 ALTERNATE IFL PROCESSOR 02 ALTERNATE IFL PROCESSOR 03 ALTERNATE IFL PROCESSOR 04 ALTERNATE IFL



Live Guest Relocation

- Live Guest Relocation (LGR) supports relocation domains
 - Which allows for relocation across SSI cluster members which do not have identical configurations/capabilities.
- z/VM 6.4 introduces two additional scenarios where architectures, from the guest perspective, may appear incompatible when the cluster includes z/VM 6.4 and 6.3 systems:
 - Enhanced DAT (large page)
 - Transactional Execution Facility
- If guests are in relocation domains that span members with z/VM 6.4 and older z/VM releases, realize the guests will not see the new capabilities.

- SET VMRELOCATE USER userid DOMAIN ssi_member_name



CP Environment Variables

- z/VM 6.4 introduces a framework to handle meta data
 - Limit of 1000 variables
 - Variables starting with 'CP.' are reserved for IBM use
- System programmers with class B privilege can set variables
 - Additionally, one can be passed in via IPLPARMS on the SAPL screen
 - IPLVAR=variable on SAPL screen
 - CP.IPLPARMS.IPLVAR is the environment variable
 - Command or system configuration file statement:

SET VARIABLE SYSTEM name string

Read the fields via query command from any class G virtual machine:

QUERY VARIABLE ALL QUERY VARIABLE NAME variable_name



Setting the IPLVAR Environment Variable

cp.iplparms.iplvar \leftarrow PRODUCTION



Query CP Service

- Very simple QUERY CPSERVICE
 - Options to limit output to local mods, PTFs, APARs
 - Option to ask for a particular update
 - Wildcards with '*'
- Shows service for the CPLOAD module that is currently running.
 - Does not show service for standalone utilities and other CP parts
- May want to use with CMS Pipelines if you use the default "ALL" option – PIPE CP QUERY SERVICE | > cpservice output a
- Checking for a specific APAR

QUERY CPSERVICE APAR VM65371

 APAR
 PTF

 VM65371
 UM34046



Orderly Shut Down of Guests

Guests can be enabled to receive a signal to shut down

– For Linux guests, put the following in the *etc/inittab* file:

z/VM or LPAR is shutting down
ca:12345:ctrlaltdel:/sbin/shutdown -h now

```
(make sure you issue -h instead of -r)
```

Specify time interval allowed for guests that receive the signal to shut themselves down

 In your system configuration file:

```
Set ,
Signal ShutdownTime 500,
ShutdownTime 30 /* amount of time reserved for z/VM shutdown
```

- Can also be set or changed with **SET SIGNAL** and **SET SHUTDOWNTIME** commands

- z/VM does not shut down until either:
 - All signaled guests indicate that they have shut down
 - The specified time interval expires

Shutdown Enhancements

- New QUERY SHUTDOWN command
 - Provides information about shutdown time and status of a pending shutdown
 - Class G guests and service virtual machines can obtain shutdown status information
 - Can help automate an orderly shutdown of the z/VM system and guests

```
query shutdown
System shutdown time: 30 seconds; previous shutdown duration: 9 seconds
SHUTDOWN initiated at 2017-02-27 14:58:33 by MAINT
Signaled users have 490 seconds left to shut down
```

SHUTDOWN sends a message to the operator console when shutdown is started or cancelled

HCPSHU2116I SHUTDOWN issued at 2017-02-27 14:43:54 by MAINT

- SIGNAL SHUTDOWN ALL or SIGNAL SHUTDOWN <userid> sends a message to the operator console
 HCPSIG2118I SIGNAL SHUTDOWN ALL issued at 2017-02-27 14:51:50 by MAINT
- **FORCE** sends a message to the operator console when the forced-off user is enabled for signals

HCP2118I Shutdown signal sent to USER1 because a FORCE was issued at 2017-02-27 15:05:40 by MAINT



IBM Tape Manager for z/VM

- Tape Manager for z/VM V1.3 supports z/VM 6.4
- In shared catalog environment that mixes z/VM 6.3 and z/VM 6.4
 - Communications error possible
 - Apply PTF UI45318 for Tape Manager V1.3
 - APAR PI77465 fixes the problem with Pipelines stage conflicts

How do you know what to expect in z/VM 6.4?

- New VMREVIEW utility on z/VM download page
 - Run on existing z/VM 5.4, 6.1, 6.2, or 6.3 systems
 - Will highlight:
 - Things that should be changed prior to going to z/VM 6.4
 - Value that could be gained by going to z/VM 6.4
 - Other interesting things in regard to this environment being on z/VM 6.4
 - Envision this being a work in progress
 - · Interested in feedback for other things it should do
- Started as an extra project by some of the newer members of the z/VM team
- http://www.vm.ibm.com/perf/tips/vmreview.html



VMREVIEW Output

GDLVM7 - [40 x 132]	and los per		
<u>Edit View Communicat</u>	on <u>Actions Window H</u> elp		
	line	s 1 - 35	of
*****	***************************************		
к	VMREVIEW Verson 1.0	ж	
<		ж	
ĸ	(c) Copyright International Business Machines Corporation	ж	
	2016. All Rights Reserved.	*	
ĸ	This is a migration check of what could affect you by moving to 6.4.0	*	
` кжжжжжжжжжжж	This is a migration check of what could affect you by moving to 5.4.0	***	
This check pe	rformed on: 4 Jan 2017 at 15:08:07 by BITNER @ GDLVM7		
System Level			
Output file ı	ill be: VMREVIEW LISTING A		
Ean mana inf.	mention on the changes in 6.4.0 and recourses to sid in		
	rmation on the changes in 6.4.0 and resources to aid in to: http://www.vm.ibm.com/perf/tips/vmreview.html		
ingration go			
No XSTORE for	nd. This is going away in 6.4.0		
Most of your	virtual machines are not staying in the dispatch list.		
Total: (340		
Dispatched: (
Percent: (0.09%		
In 6.4.0 the virtual mach	e are scheduler changes to include share settings of all nes.		
	w have no active users on the Eligible list. The Eligible away in 6.4.0		
It appears yo	u have a lot of small volumes for paging:		
	Press PF7 to scroll up and PF8 to scroll down. Any other PFkey will exit		
===> 5:11: 3 9	Enter a command or pres	s a PF or	PA
С	201000		
	39/008		



VMREVIEW highlights considerations

Edit View Communication Actions Window Help		
Eair view Communication Actions Window Help		
It appears you have a lot of		Lines 35 - 61 of 61
	1E, 271D, 271C, 271B, 271A, 2719, 2718,	Columns 1 - 129 of 132
2717, 2716, 2715, 2714, 27	13, 2712, 2711, 2710, 270F, 270E, 270D, 08, 2707, 2706, 2705, 2704, 2703, 2702,	
2701, 2700, are all less		
zior, zioo, are att tess		
With HyperPAV support for p	aging which is added in 6.4.0 you will not need so many	small paging volumes
t does not appear that you Janagement Queries.	have SCSI EDEVS. In 6.4.0 there are new SCSI	
t appears you are not curre n 6.4.0 tapes can no longer	ntly using tapes. Just as a note: be used for installation and service.	
e disabled.	ulti-threading yet it appears to	
.4.⊍ supports dynamic SMI.	You should consider enabling it.	
2	one VSwitch. A new feature of 6.4.0 is the	
(t appears you have at least addition of a reset_counters Your system currently has 4	one VSwitch. A new feature of 6.4.0 is the function.	
(t appears you have at least addition of a reset_counters Your system currently has 4	one VSwitch. A new feature of 6.4.0 is the function. 0G of storage configured.	
t appears you have at least addition of a reset_counters Your system currently has 4 Please be aware that 6.4.0 i	one VSwitch. A new feature of 6.4.0 is the function. OG of storage configured. ncreases the storage limit to 2TB. Press PF7 to scroll up and PF8 to scroll do	
t appears you have at least addition of a reset_counters Your system currently has 4 Please be aware that 6.4.0 i	one VSwitch. A new feature of 6.4.0 is the function. OG of storage configured. ncreases the storage limit to 2TB. Press PF7 to scroll up and PF8 to scroll do	
t appears you have at least addition of a reset_counters Your system currently has 4	one VSwitch. A new feature of 6.4.0 is the function. OG of storage configured. ncreases the storage limit to 2TB. Press PF7 to scroll up and PF8 to scroll do	own. Enter a command or press a PF or PA k



Summary



Summary - Checklist

- Before you go to z/VM 6.4
 - Check service for z/VM Upgrade in Place if you plan to use it
 - Check for formation of eligible list
 - □ If planning to use additional memory, plan for additional dump and paging space
 - □ Acquire a z196, z114 or newer machine
 - Check for queues on paging devices
 - Download and run VMREVIEW utility
 - Collect Monwrite performance data
- When you bring up z/VM 6.4
 - □ Configure expanded storage as central storage
 - □ To prepare for Dynamic SMT, enable multithreading with 1 thread per core
 - Check Relocation Domain considerations
 - Collect Monwrite performance data
- To exploit capabilities with z/VM 6.4
 - □ Ensure guest configured to use large page as appropriate
 - □ If memory rich, consider using KEEPSLOT
 - □ Enable HyperPAV for paging if appropriate
 - □ Enable zHPF for paging
 - Investigate uses for environment variables
 - Collect Monwrite performance data