## Virtualization Basics

Jacob Gagnon
CP development
z/VM Development Lab
Endicott, NY

built on IBM Virtualization Technology



#### Agenda:

Virtualization (As told from the view of z/VM)

- What is it
- A brief history
- How it's used today

What is a virtual machine?

Introduction to basic concepts

Processor, Memory, I/O, etc...

Overcommitment of resources
How do you build z/VM?
Dynamic resource management
Monitoring your system
What happens when things go wrong?

```
vvv
                                               MMM
 ZZZZZZ
                   ٧V
                            VVV
                                    MMMM
                                            MMMM
    ZZ
                          VVV
   ZZ
                       VVV
                                 ΜМ
                   VVVVV
                                ММ
                                           ММ
                   VVV
                               ΜМ
                                          ММ
                              MM
ZZZZZZ
                                        ΜМ
```

built on IBM Virtualization Technology


#### IBM Z Nomenclature

Intel, System p, etc.	IBM Z
Memory	Storage (central storage)
Disk Storage	DASD (Direct Access Storage Device) FCP (Fibre Channel Protocol)
Computer Host System	CEC (Central Electronics Complex) CPC (Central Processor Complex) Server
Socket Slot	Book, drawer or node
Chip (e.g., multiple cores on a chip)	Core (e.g., multiple processors on a core)
CPU GPU Processor Core HT Core	Processor or Engine CPU or PU CP (Central Processor) IFL (Integrated Facility for Linux) zIIP (zSeries Integrated Information Processor) ICF (Integrated Coupling Feature) SAP (System Assist Processor) IOP (I/O Processor)
Boot	IPL (initial program load)

# Why Virtualize?



#### Why Virtualize?



**Virtualization** is the creation of substitutes for real resources.



#### Benefits:

- Consolidation of physical resources reduces hardware cost
- Optimization of workloads that run near each other
- IT flexibility and responsiveness make changes without a hardware outage!

#### Are we there yet?

1964

1972

1984

2001

2013

CP-40 development begun, this will be the predecessor of today's z/VM.

the first in the VM product line from IBM.

In 1972, VM/370 is launched, In 1984, Amdahl introduces MDF (multiple domain feature) to partition the real device into several separate machines. IBM releases LPAR technology in 1988


VMware ESX Server is launched, marking the start of a new wave of virtualization. z/VM, the latest version of the VM operating system, debuted in 2000.

The first release of Docker, a containerization technology, released to open source.





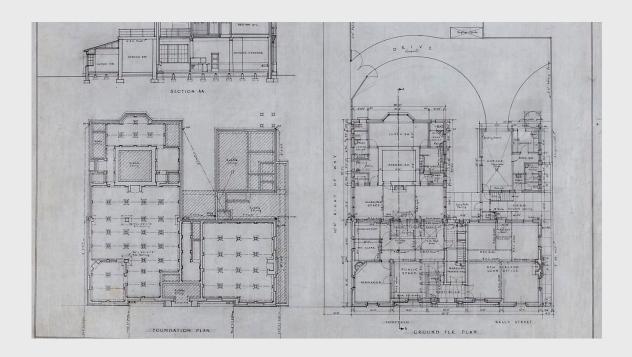






#### What are we virtualizing? z/Architecture

- Every computer system has an architecture
  - It's the specs for how to build software on the system
  - Defined in z/Architecture Principles of Operation
  - z/VM must both follow and implement
     z/Architecture



### What does virtualization mean on IBM Z?

z/VM allows the **sharing** of the mainframe's physical resources such as

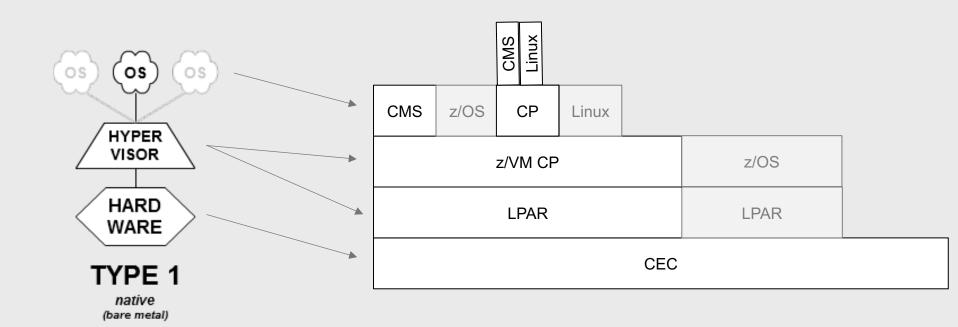
- Disk
- Memory
- Network adapters
- CPUs

These resources are managed by a hypervisor.

#### Virtualization enables four fundamental capabilities:

- resource sharing
- resource aggregation
- emulation of function
- insulation

#### What does Virtualization look like on IBM Z?



#### Real, Logical, & Virtual



#### It's important that everyone understands which view YOU are talking about!

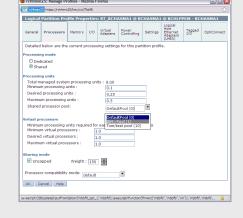




What the accounting team sees (REAL)

What the system programmer sees (LOGICAL)









What the application developer sees (VIRTUAL)

#### Why z/VM?



z/VM has an awesome community.

World-class clustering and mobility, allowing virtual machines to move to new hardware without an outage.

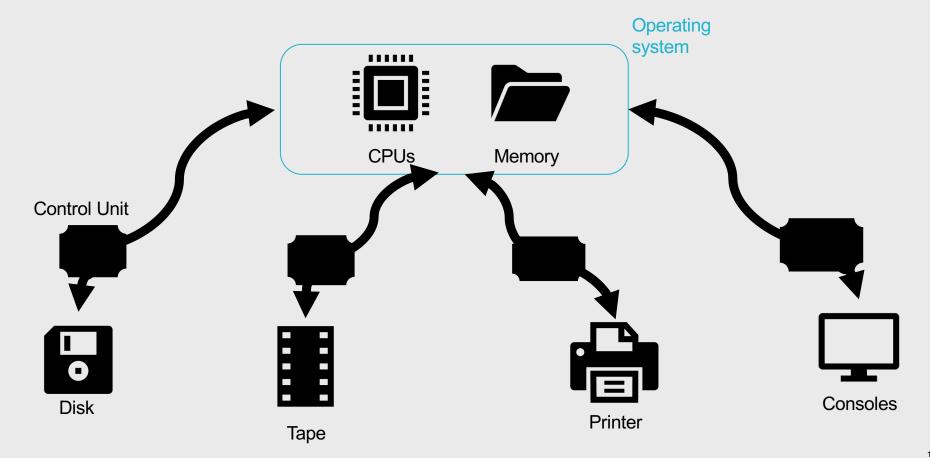
**Scale** – not just large machines, but fully utilized large machines

Resource **management** facilities for large and diverse workloads.

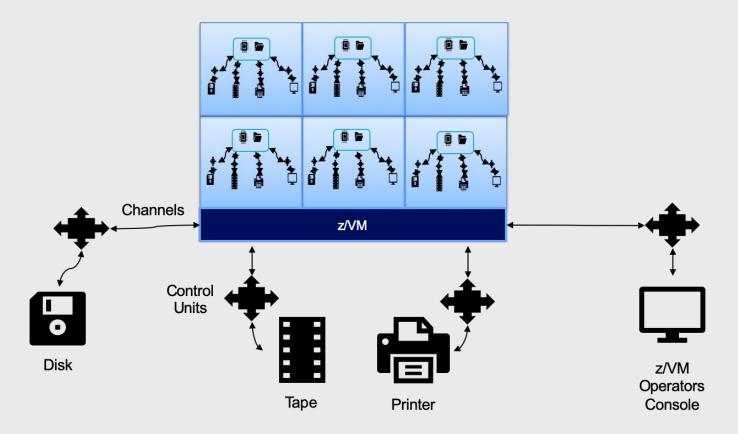
IBM has the **entire IBM Z stack**, with special assists that bring the hardware and software closer together.

# Virtual Machines

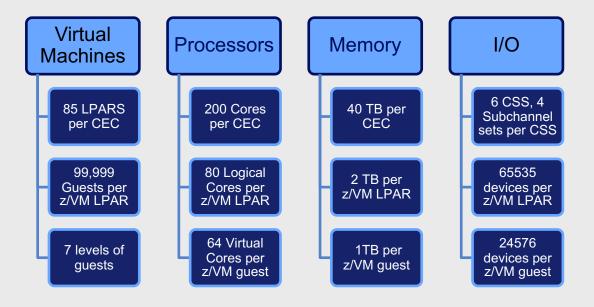
#### Just like the real thing, we have



#### Just lots of them!




#### Testing the Limits (z16)



#### Intro to Processors and z/VM

Running CPUs 90% busy doesn't scare us. We want you to get what you pay for!




z/VM supports **logical** processors

z/VM as a Hypervisor Z/VM faithfully replicates **virtual** processors

z/VM as a guest





#### Intro to Memory and z/VM

Fully utilizing your memory is not a bad thing - z/VM expects to have to move some memory to paging media.



#### Flexibility to grow or shrink your memory



#### Strength to handle many VMs



#### Intro to I/O and z/VM

z/VM can accommodate an extremely large variety of I/O devices, allowing for incredible flexibility









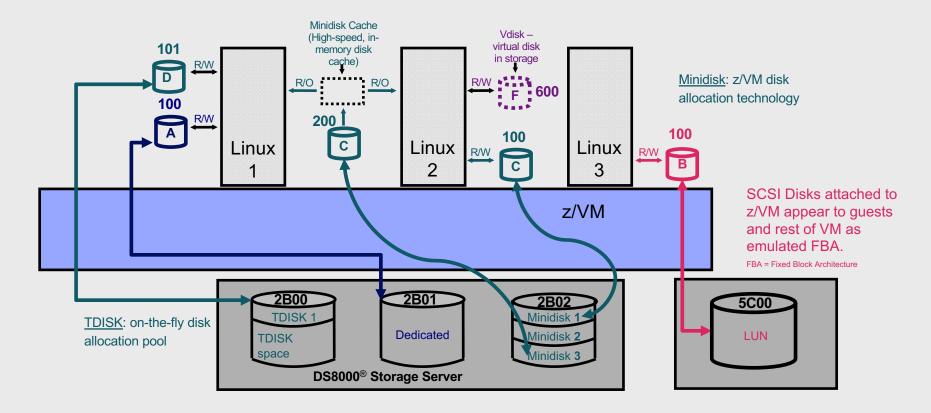
#### **Device Management Concepts**



#### How can I get from my house to the mall?

- Dedicated or attached
  - My parents give me my own car to go to the mall
- Virtualized
  - I have to share the car keys with my whole family, so I can go to the mall sometimes
- Simulated
  - I shop online so I don't have to go anywhere physically
- Emulated
  - I take the bus to the mall

#### **Device Management Concepts**



#### FICON vs FCP vs PCle

What's right for you?





#### Fiber Connection (FICON)

- Fiber-optic channel technology
- Well established on IBM Z
- Command driven

#### Fiber Channel Protocol (FCP)

- Small Computer
   System Interface
   (SCSI) protocol
- Utilizes Fiber channel connection

#### Peripheral Component Interconnect Express (PCIe)


- PCI standard used to connect high-speed devices
- New kid on the block

#### Intro to Networking and z/VM

Users have many options for networking connections on z/VM

Virtualizing network infrastructure saves complexity and time

#### From this



To virtual!





#### Intro to SPOOL in z/VM

- z/VM simulates unit-record devices for virtual machines
  - Simulated reader, punch, printer, console for every virtual machine
- Simulated UR devices are still widely used on z/VM; upcycled to
  - Exchange application data
  - Share data files among multiple virtual machines
  - Collect console output
  - Store data collected by various system functions
- "Intermediary" between information in memory and information that you might devote long term storage to



Card Reader



**Printer** 



Card Punch



Console

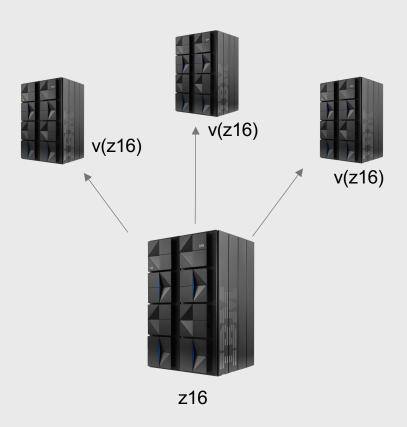
#### Intro to Security and z/VM



## Overcommitment

Doing more with less

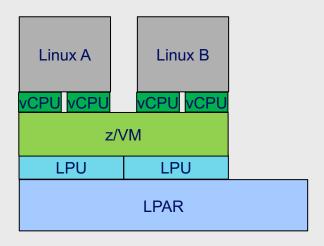
#### Resource Overcommitment



#### What is it?

- When the virtual resources defined to an OS (Or multiple OS's) exceed the physical resources of the machine
- Fundamental to the idea of virtualization
- Possible because a virtual resource will not need 100% of the physical resource 100% of the time
- What things can be overcommitted? CPU, Memory, I/O, Networking, Crypto

#### Overcommitting CPU



- When vCPUs need to run they must be dispatched onto the logical processor
- Hypervisor must manage vCPU access to the LPU

#### Determining "Who's on first?!"



#### Gather Partition Information:

- Processor Topology
- LPAR weights
- Processor Utilization

#### Gather Hypervisor Information:

- Share Settings
  - Absolute/Relative
  - Hard/Soft
- Resource Pool Information
- Processor Affinity

### Schedule vCPU based on relative priority:

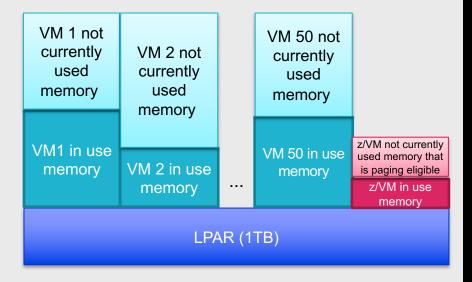
 Use partition and Hypervisor information to choose the best logical processor to run on.

#### Dispatch vCPU onto Logical Processor:

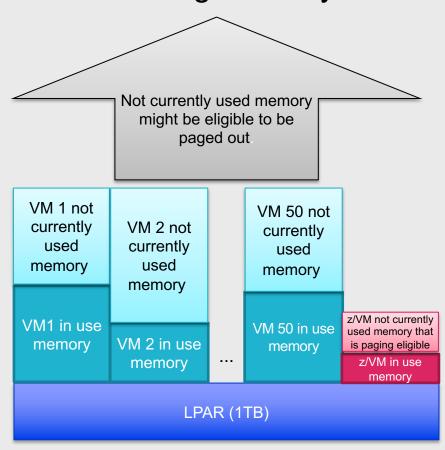
- Run CPU under
   SIE
- Let vCPU run for AT LEAST a Minor Time Slice.
- Compete with other vCPUs for unused or until Elapsed Time Slice.



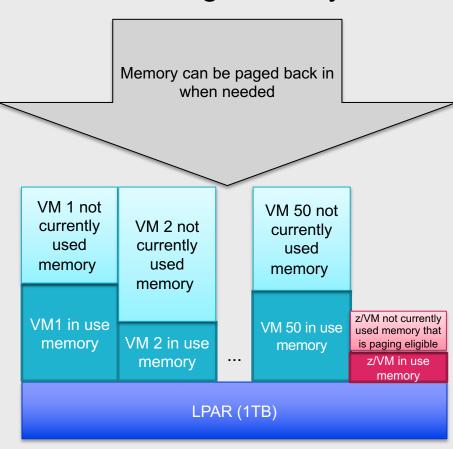
- We can only keep so much in memory
  - •The 1TB must have z/VM's own structures and memory as well as guest memory
- So we choose some memory to page out to disk



- We can only keep so much in memory
  - •The 1TB must have z/VM's own structures and memory as well as guest memory
- So we choose some memory to page out to disk

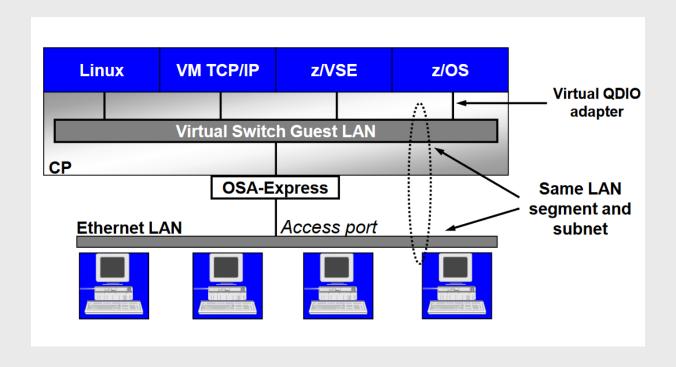


- We can only keep so much in memory
  - •The 1TB must have z/VM's own structures and memory as well as guest memory
- So we choose some memory to page out to disk



- We can only keep so much in memory
  - •The 1TB must have z/VM's own structures and memory as well as guest memory
- So we choose some memory to page out to disk

#### Overcommitting network with a VSWITCH



# How do you Build z/VM?

#### What do you need?

- LPAR definition HMC/SE, what PR/SM controls
- IOCDS I/O definition or use DPM to give you both IOCDS & PR/SM
- System Config What's defined to the z/VM system
- User Directory What's defined to the z/VM users

# System Config: What makes up my system?

# What is defined in the system configuration file?

- Operator\_Consoles statement to find a console
- vSWITCH statements to define our virtual network
- CP\_Owned statements to define the residence volume
- And so much more!!!

```
′* Set up Console
operator consoles 01F 009 3E0 500
   ******************
 Set up VSWITCHES
DEFINE VSWITCH VSWITCH1 RDEV 7080 CONNECT CONTR DTCVSW1 ETH
MODIFY VSWITCH VSWITCH1 GRANT TCPIP
MODIFY VSWITCH VSWITCH1 GRANT LINUX01
DEFINE VSWITCH VSWITCH2 RDEV 6240 CONNECT CONTR DTCVSW1 ETH
′* Set up CP Volumes
CP owned slot 001 2ND600
CP owned slot 002 2ND601
CP_owned slot 003 2ND603
```

CP owned slot 004 2ND604

# User Directory: What Does a Virtual Machine Definition Look Like?

## What is defined in a directory entry?

- Login credentials
- Authorizations
  - Access to system resources
  - Command privileges
- Virtual machine characteristics


## Tools to help you

- DIRECTXA creates and compiles your user directory
- Directory manager Does this work for you!

```
USER LINUX01 MYPASS 512M 1024M
                                 G
         PARM AUTOCR
CONSOLE 01F 3270
SPOOL
        00C 2540
                   READER *
SPOOL
            2540
                   PUNCH A
SPOOL
            1403
SPECIAL
             ODIO 3 SYSTEM MYLAN
        500
LINK
                   190 RR
LINK
LINK
MDISK
            3390 012 001
                            ONEBIT MW
MDISK
        200
            3390 050
                     100
                            TSOBIT MR
```

# Dynamic Resource Management

# Dynamic **Processor**Management



#### **VARY PROC/CORE**

**DYNAMIC SMT** 

SMT Enabled – CORE SMT Disabled – PROC

**HIPERDISPATCH (Park/Unpark)** 

Adjustable via: CP SET SRM UNPARKING

# Dynamic **Memory** Management



#### **DEFINE STORAGE**

Used to change the memory on a guest.

#### chmem

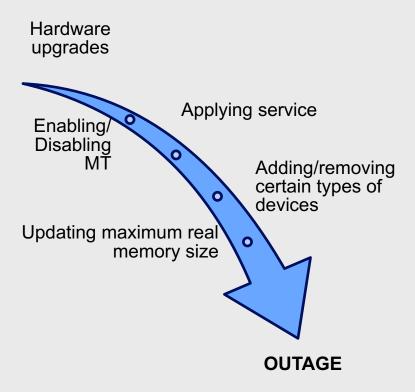
Linux commands are provided to bring more memory online, or take memory offline to the Linux OS.

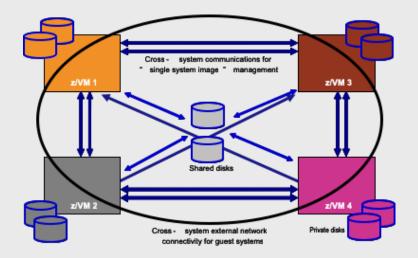
#### **SET STORAGE**

Use to add more memory to your z/VM system.

On the z14 and later machines, use this command to remove memory.

# What needs a planned outage?







z/VM SSI



z/OS Parallel Sysplex

# Single Systems Image (SSI) Feature

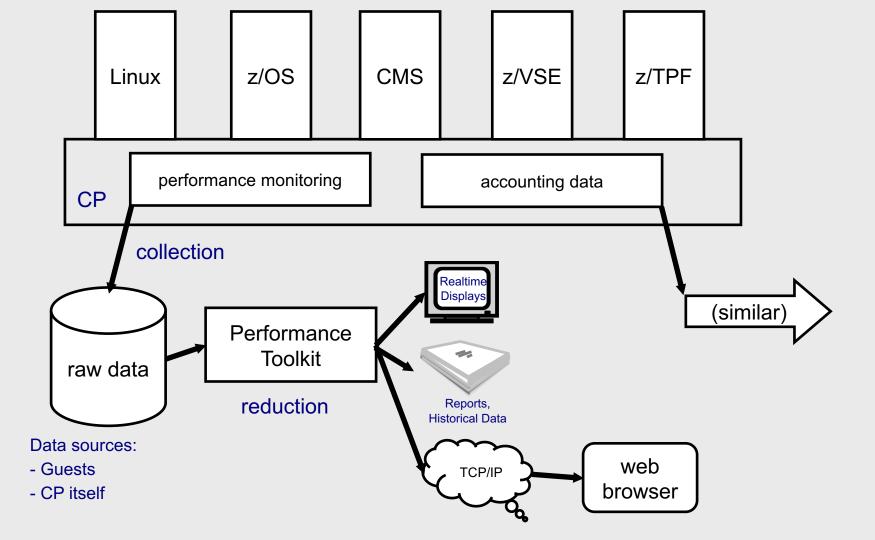
- 1. Manage a single user directory
- 2. Cluster management from any member
  - Apply maintenance to **all members** in the cluster from **one location!**
  - Issue commands from one member to operate another!
- 3. Built-in cross-member capabilities
- Resource coordination and protection of network and disks
- Relocate a running Linux guest from one system to another

FREE in z/VM 7.1

# System services



There are ways to connect into the system to monitor what's going on at a deeper level, or to issue commands to the hardware.



# Houston...we have a problem

## What happened?

#### **Soft ABEND**

- Something went wrong in the program, but CP is ok.
- System stays up,
   Virtual Machine may terminate.

#### **Hard ABEND**

- Something went wrong with the control program.
- The entire system terminates.

### **Hung User**

- A specific user is stuck in CP and cannot continue.
- The rest of the system continues operation.

## **Hung System**

- The entire system is stuck in CP and cannot continue.

## **Determining Why**



CP will dump system storage to aid debug for a hard or soft abend.


**SNAPDUMP** or **RESTART** dumps help gather information for system or user hangs.

**IMPORTANT**: configuring your system with adequate dump space will reduce headaches should you need to use it!

Dumping z/VM is not instantaneous and can take on the order of minutes depending on the size of your system. The longer you wait, the more information you'll have.

# If you stay ready, you don't have to get ready

# Installing z/VM



# Installing z/VM

Have your device information ready before you start installation: Disk, Networking for the z/VM TCPIP stack, CTCs if you're using SSI

Pictures help! As much as you can, make layouts of your device configurations, networking layouts, and SSIs.

- z/VM install guide has worksheets to help you gather the information you need, fill these out first!
- Many shops install z/VM second level to try out the process and test new levels

### **Optional Features**

If you've purchased DirMaint, Perfkit, RACF or any additional paid features, have their Program Directories available when you install.

There are special codes necessary to enable these.

# Servicing z/VM



## Servicing z/VM

- Every 2 years, in the 3rd quarter, z/VM releases a new level of the product.
  - We'll always have one "stable" and one "new function" release in service
  - Releases will be out of service 6 months after the N+2 release comes out (e.g., z/VM 7.1 would end service 6 months after z/VM 7.3 was available)
- z/VM 7.2 is our current stable release
- z/VM 7.3 is our current new function release
- In between releases, new function and fixes are shipped via APARs.

#### PMR

Problem Management Report what you open when you find a problem, e.g., 65118,442,000

#### **APAR**

Authorized Program Analysis Report for new function and problem fixes between releases, e.g., VM66209

#### PTF

Program Temporary Fix actual code for the APAR, e.g., UM35371

#### RSU

Recommended Service Upgrade group of PTFs we think all customers should apply, e.g., z/VM 7.1 RSU 1901

# Where to go when you're stuck

#### **Community Forums**

- IBMVM Listserv
   (z/VM community)
   http://listserv.uark.e
   du/cgi bin/wa?A0=IBMVM
- LINUX 390 Listserv (Linux on Z) <a href="http://www.cavmen.org/list390.html">http://www.cavmen.org/list390.html</a>
- Additional Listserv can be found here <a href="https://www.vm.ibm">https://www.vm.ibm</a>
   .com/techinfo/listse
   rv.html

# Technical Publications

- VM Library <a href="https://www.vm.ibm">https://www.vm.ibm</a>.com/library/
- IBM Knowledge
  Center
  https://www.ibm.co
  m/support/knowled
  gecenter/en/

#### Redbooks

IBM Z Redbooks

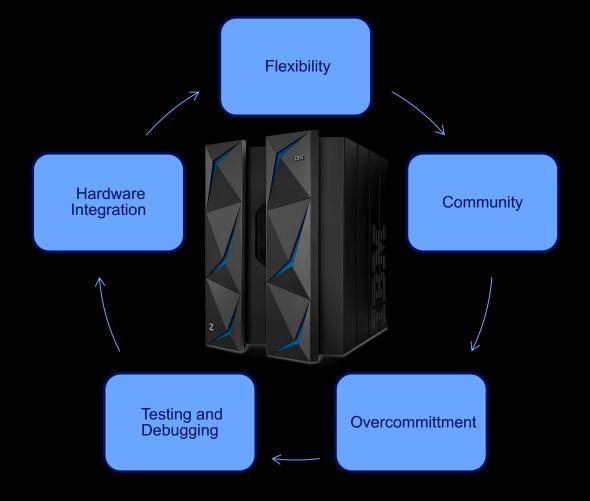
 http://www.redbook
 s.ibm.com/redbook
 s.nsf/domains/zsys
 tems

#### Ask an IBMer

- Attend Conferences
- Engage User Groups
- Contact the z/VM experts!

<u>https://www.vm.ibm.com/ forms/</u>

# Conclusion



# BACKUP